### **Historic, Archive Document**

Do not assume content reflects current scientific knowledge, policies, or practices.

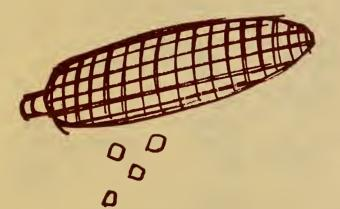




# ENRICHED CORN GRITS

a good choice for the thrifty family

## An Energy Food



Grits are made from corn. They may be white or yellow

U. S. DEPT. OF AGRICULTURE NATIONAL AGRICULTURAL LIBRARY RECEIVED

SED 23 1971

PROCUREMENT SECTION

## Serve grits hot with butter or margarine




aTX353

. 115



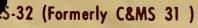
Serve grits--



•As a side dish with eggs, meat or cheese



As a cereal



U.S. Department of Agriculture • Food and Nutrition Service • Agricultural Research Service

#### COOKED CORN GRITS

1 teaspoon salt

4 cups water

1 cup uncooked corn grits

Heat salt and water to boiling. Slowly pour and stir corn grits into boiling water.


Lower heat and stir until thickened. Cover and cook slowly 15 minutes, stirring as needed to keep from sticking.

Makes about 4 cups cooked grits.

#### FRIED CORN GRITS

Put thick, cooked corn grits in a loaf pan. Chill.

Remove grits from pan and cut in slices. Put slices of corn grits in heated, greased fry pan and brown on both sides.



SLICE

#### CHILI GRITS

1 small onion

- <sup>1</sup>/<sub>4</sub> green pepper
- 2 tablespoons fat (margarine or butter)
- 4 cups water
- i teaspoon salt
- 1 tablespoon chili powder
- 1 cup uncooked corn grits
- 1 cup cut-up, canned chopped meat or cooked or canned beef

Slice the onion. Cut up green pepper. Cook onion and green pepper in a saucepan with the fat until lightly browned.

Add water, salt, and chili powder. Bring to boiling.

Stir in grits. Lower heat.

Cook 10 to 15 minutes until thick, stirring as needed to keep from sticking. Add a little water if grits get too thick before 10 minutes of cooking.

Stir in meat and heat.

### Makes 6 servings, about 3/4, cup each.

### 2 cups water

BAKED CORN GRITS AND CHEESE

cup uncooked corn grits
1/2 cup evaporated milk (see Note)
2 tablespoons fat (margarine or butter)
1 1/2 cups cut-up cheese
3/4 teaspoon salt
2 eggs

Heat water to boiling. Slowly stir in corn grits. Cook and stir 1 or 2 minutes until thick.

Stir milk, fat, most of cheese, and salt into grits.

Beat eggs and stir into grits.

Pour grits in a greased baking pan.

Sprinkle rest of cheese on top of grits.

Bake at 375° F (moderate oven) about 35 minutes until knife stuck in center comes out clean.

Makes 6 servings,  $\frac{2}{3}$  cup each.

Note: Fluid milk made from nonfat dry milk may be used in place of evaporated milk.

#### CORN GRITS SPOONBREAD

 $\frac{1}{2}$  cup corn grits

1 cup uncooked cornmeal

2 teaspoons salt

3 tablespoons fat (margarine or butter)

- $2\frac{1}{2}$  cups water
- 2 cups fluid milk
- 4 eggs

Mix grits, cornmeal, and salt. Add fat. Stir in water and milk.

Cook and stir until mixture thickens a little.

Beat eggs in a large bowl. Stir cooked mixture slowly into eggs.

Pour in greased baking pan.

Bake at  $400^{\circ}$  F (hot oven) about 45 minutes until firm.

Makes 6 servings, 1 cup each.

\* U.S. GOVERNMENT PRINTING OFFICE : 1971 0-387-866

For sale by the Superintendent of Documents, U.S. Government Printing Office Washington, D.C. 20402 - Price 5 cents