INDIX



Monthly Review of Credit and Business Conditions, January, 1922 - December, 1922.


	Page
ACCEPTANCES	a Com U
Broadening market for bankers accept Regulations, April	
AUTOMOBILES	
Production, July	
SILL MARKET	
Monthly beginning January BOND MARKET	
Monthly beginning February BUILDING	
Contracts let, 27 Northeastern state	s. October 11
Costs, and apartment rents in New Yo November, p.9.	
Volume	
New York and Northern New Jerse	
November, January	
27 Northeastern states, monthly	, July-November, July 8
BUSINESS FAILURES	
(See Failures)	
CHAIN STORES	
(See Retail trade)	
CHARTS	
Acceptances	
Open market rate, compared with	
	21-22, July 1
Bank deposits	
(See Deposits) Bank loans	1 . ~
(See Loans)	
Bank note circulation	88. 34.00.F
(See Note circulation)	884
Bonds	33
(See Securities)	0
Building	
Cost, compared with rents of ap since, 1917, March, p.11; June	partments in New York City
Second Federal Reserve District	
first four months of 1922, Ju	
Volume, New York and Northern N	
May	12
Car loadings	
On railroads of the United Stat	es, since 1919,
July, p.11; November, p.8.	
Weekly, January-September, 1921	-22, October 2

LIBRARY

MAY 2 8 1923


PEDERAL RESERVE BANK

77.7	DMC (COMMINICAD)	Page
h.Mi	RTS (CONTINUED)	
	Checks	
	Checks drawn, compared with commercial loans, 1920-	1
	Drawn in 140 centers outside New York, 1921 to August,	L
	1922, October	2
	Coal	20 2
	Loadings, 1921-22, September, p.8; October, p.8.	
	Commercial paper	
	Monthly beginning with January	4
	Open market rates, compared with discount rate of	•
	Federal Reserve Bank of New York, 1921-June, 1922,	
	July	1
	Commodities	
	Production in basic industries, April, p.9; May; p.9: July,	
	p.7; August, p.9; October, p.2; December, p.9.	
	Crops	
	Estimated value, 1922 compared with 1921, October	- 11
	Deposits	
	Reporting banks, since 1918, May	- 2
	Savings banks, since 1918, February, p.2; March, p.2;	~
	June, p.2; September, p.2.	
	Turnover, annual rate in different cities since 1919, April	
	p.2; October, p.3.	,
	Earnings	
	New York State factories, 1914-21, February	- 8
	Employment	
	New York State and New York City, since 1918, September	7
	New York State factories, 1921-August, 1922, October	
	New York State, December	8
	Second Federal Reserve District, May	
	United States, industrial establishments, April	
	Wage payments and number of workers in New York State	
	factories, since 1918, August	8
	Exchange	
	Foreign, Depreciation of, since 1919, April, p.5;	
	August, p.5; September, p.4; December, p.6.	
	Failures	
	Compared with changes in wholesale prices, 1857-1921,	
	February	11
	Percentage of, to the number of firms in business,	
	1866-1921, February	- 11
	1915-1922, September, p.11; November, p.11.	
	Federal Reserve Bank of New York	
	Discount rates, compared with open market rates on differ-	
	ent kinds of paper, 1921, January	- 2
	Earning assets, 1920-1922, March	- 1
	Federal Reserve Banks	
	Earning assets,	
	1917-1921, January	- 1
	1920-1922, March	- 1
	Reserves, 1917-21, January	- 1
	Federal Reserve notes	
	Circulation, 1916-22, September, p.1; October, p.1.	



CMARTS (CAMPINITAL)	age
CHARTS (CONTINUED)	
Federal Reserve System Member banks' borrowings, loans on stocks and bonds, and	
holdings of United States securities, in Second Dis-	
trict, 1921-22, April	1
Reserve ratios, 1921, March	12
Financing, Foreign	
United States and United Kingdom, by quarters, 1921-April,	
1922, June, p.4; October, p.4.	
Freight cars	
Net surplus or shortage, 1907-22, November	2
Gold	
Reserves of central banks, Ratio to paper currency, June -	5
Stocks, 1920-1922, December	
Government debt, 1917422, December	4
Changes in type of short-dated debt outstanding, 1917-22,	
December	4
Months of maturity of the short-dated debt	
1922-25, March	4
1921-26, July	
Grain	•
Loadings, weekly, 1921-22, September	9
Interest rates	
Call loans, 1919-22, May	3
Compared with a count rates of Federal Reserve Bank of	
New York, 1921, January	2
4-6 months commercial paper and 90-day bankers' accept-	~
ances, 1921-22, October,	1
90-day bankers' acceptances and 4-6 months Treasury cer-	+
tificates, compared with commercial bank discount rate	
on commercial paper, 1919-22, May	1
Open market rate	-
Compared with commercial bank discount rate, 1919-22,	
May we was a second of the sec	7
On prime 4-6 months commercial paper, November	
Typical seasonal changes in 1890-1908 and 1917-1921,	+
February	1
Loans	+
Commercial, compared with checks drawn 1920-22, June	1
Federal Reserve Banks to member banks, 1921-22, October	
Reporting banks, 1918-22, May	
Loans and investments	٠- ش
Commercial loans and total investments, reporting member	
banks in the United States and New York City, 1921-22,	
· · · · · · · · · · · · · · · · · · ·	
August, p.1; September, p.1; October, p.1.	3
Federal Reserve Banks, 1920-22, December	T
Member banks' borrowings, loans on stocks and bonds, and	
holdings of United States securities, in Second Federal	-
Reserve District, 1921-22, April	1
Member banks in principal cities, 1920-22, December	1


		Page
CHARTS (CONTINUED)		
	duction in the United States each month in	
	80	8
Note circulation		
	on and prices, three countries, 1922,	6
Pig iron	9. 40 M0 40 9. 9. 90 90 90 90 91 9. 90 90 M1 M0 00 M0	O
9	ited States, 1885-1921, March	8
irices	Look Oskidos, Loosessas, maron de de de de	
	e circulation, three countries, 1922,	
_	as a	6
	dities, 1919-22, November	1
	with cost of living, 1915-22, Nay	7
	with Department of Labor index, 1916-22,	
		7
Wholesale, (Der	partment of Labor index) 1921-22, October	- 2
4 countrie	98	
1915.	-22, January, p.7; April, p.6: June, p.6.	
	-22, August, p.6.	
	ted States, according to two indices, 1921-	•
	6; September, p.7.	
Wholesale		
	ates and England, weekly, 1922, October	
	industries, april, p.9; May, p.9; July, p.7;	
Railroads	ber, p.2; December, p.9.	
	ed States, in first six months of 1913-22,	9
Rents		
	New York City, since 1917, March p.11; ovember, p.9.	
Retail trade		
Chain shoe ston	res, 1919-22, June	10
Compared with	wholesale sales, Second Federal Reserve Dis-	
trict, 1919-	22, May	11
	apparel stores, and mail order houses and	
	, 1919-21, February	10
	res, 1920-21, January	11
	res in Second Federal Reserve District and	
	ouses, 1919-22, April, p.11; May, p.10;	
June, p.9; Ju		30
	res, seasonal variation, 1919-21, February -	TC
	res, Second District	
	larch, p.10; September, p.10. August, p.11; October, p.10; November, p.10.	
	res, United States, and mail order houses,	
	ember	11
Securities	midd:	
Bonds, prices		
	January w	5
1921-22, 3	July main and an	3
1912-22, 3	September	3




	age
CHARTS (CONTINUED)	
40 stocks and 50 bonds, prices, 1920-21, January Liberty and corporation bonds, and British war loans,	5
prices, 1919-22, May, p.4; December, p.3.	
Railroad bonds and representative stocks, Prices of, and sale	
DI COUNT, INTEREST	3
Stocks, prices and transactions, 1919-22, May	3
Trade	
Foreign	
United States and British, 1919-22, April, p.6;	
August, p.5.	
Wages	7
Compared with prices, 1916-22, August Hiring rate for unskilled labor, Second District, 1919-22,	1
November	1
New York State	
Hiring wage for unskilled labor, 1918-22, May Payments compared with number of workers employed,	8
1918-22, May, p.8; November p.7.	
wholesale trade	
Compared with retail, 1919-22, May	11
Diamond cutters and jewelry manufacturers in Second Dis-	
trict, 1919-21, January	10
Second Feders.1 Reserve District, January, p.10; February,	
p.9; June, p.8; July, p.9; September, p.10; November,	
p.10.	
	9
Second Federal Reserve District, price changes, and esti-	
mated physical volume, 1919-22, December	10
Weighted index, 1919-22, March, p.9; April, p.10.	
CLEARING	
Stock clearing operations by the Stock Clearing Corporation,	
June . The second of the se	3
COAL	
Bituminous coal production, total for first nine months of	
1919 to 1922, November	7
CONMERCIAL PAPER	
Monthly beginning January	4
COMMODITIES	
Production of basic commodities, United States, monthly beginning	
January	8
Stocks, United States, January, p.8; February-May; August, p.9;	
October, p.8.	
CONSTRUCTION	
(See Building)	
COST OF LIVING .	
January, p.8; February, p.6; March, p.7; June, p.7; July,	
p.7; August, p.7; October, p.7; November, p.6; December,	
p.7.	
Compared with wholesale prices, May	7
CREDIT	
Conditions, monthly beginning January	1
Demands in 1921, March	12

the same and the The state of the s 11: 5 . . . The state of the s

	Pag
CREDIT (CONTINUED)	
Sources of the demand for loans and currency (extract address by W. P. G. Harding on "The Federal Reserve as related to American Fusiness") January	System
CROPS	
Condition, June, p.11; July, p.11; September, p.9; Oct p.10; November, p.11.	tober,
Defects before the Federal Reserve Act, June Replacing worn currency through the Reserve Banks, Aug	
DEPARTMENT STORES	
(See Retail trade) DEPOSITS	
Savings banks, monthly (except October) beginning January Turnover	uary 5
October, p.2; December, p.2. In different cities, 1919-22, April	2
EMPLO YMENT	
Monthly beginning January	9
Foreign, monthly beginning January	6
FAILURES	
Business failures, monthly, January-June, January, p.	11; July,
p.11; September, p.11; November, p.11. FEDERAL RESERVE BANK OF ME. YORK	
Operations during 1921, February FEDERAL RESERVE BANKS	
Banking agents for the Government, September FEDERAL RESERVE NOTES	
Security behind, April FEDERAL RESLRYE SYSTEM (SERIES)	12
The broadening market for bankers' acceptances, July	
Course of credit demands in 1921, March	
Currency defects before the Federal Reserve Act, June Federal Roserve Banks as banking agents for the Govern	
September	
Membership in the Federal Reserve System, November -	
New York Reserve Bank operations during 1921, February	
The relation of gold movements to the Reserve Banks, (Replacing worn currency through the Reserve Banks, Aug	
Security behind Federal Reserve notes, April	
Sources of the demand for loans and currency (extract	
address by W. P. G. Harding, on "The Federal Reserve	
System as related to American Business") January -	
What the recerve ratio means, December FINANCING	12
Foreign, New York and London, half yearly, 1921-22, A	ugust 4
New issues, monthly beginning February FOREIGN EXCHANGE	4
(See Erchange)	



Index to Monthly Review, etc.	January,	1922-December, 1922.	
FOREIGN TRADE			Page
(See Trade)			-
FREIGHT		•	
(See Railroads)			
GOLD			
Movements, monthly beginning Janu	ary		6
Relation of gold movements to the			12
Reserves, and exchange rates, Jun			5
GOVERNMENT FINANCE			
November, *p.2; December, p.4.		•	
HARDING, W. P. G.			
Address before Washington, D. C.,	Chamber	of Commerce, Ex-	
tracts from, January			12
IMM IGRATION			
August	p= ps qs 01 01) so on ad go so ad an an 40 an ad	8
Stock market money rates, monthly	beginnin	g January	4
LIBERTY BONDS			
(See Securities)			
MEMBERSHIP			
In the Federal Reserve System, No	vember -	00 00 00 00 00 00 00 00 00 00	12
MONEY RATES (See Interest rates)			
·			
PIG IRON			0
Production, March PRICES	0 00 00 00	Q. a. b.	8
Wholesale			
Domestic, monthly beginning	January -	9 90 00 00 00 00 00 00 00 00 00	8
World, monthly beginning Jan			
World, and note circulation, Dece PRODUCTION OF BASIC COMMODITIES, UNITE		0+ 00 0+ 0+ 0+ 0+ 0+ 00 00 00 00	6
Monthly beginning January		00 00 00 00 nd 00 00 00 00 00 00 00	8
RAILROADS			
Earnings, September			9
Freight traffic, February, p.11; p.11; September, p.8; November,			
RENTS			
Apartment, in New York City, Marc	ch, p.11;	June, p.7; November,	
RESERVE RATIOS			
What the reserve ratio means, Dec	ember		12
RETAIL TRADE Chain shoe stores, June			10
Chain stores, monthly beginning A			10
Department stores, monthly beginn			



January, 1922-December, 1922.

	i'agu
SECURITIES	
Redemption of Victory notes and war-savings certificates,	- 5
United States Government, monthly beginning January	
Victory notes, redemption January	5
War-savings cortificates, redemption, December	5
SECURITIES - NEW ISSUES	
(See Financing)	
SHIPPING	
World's sea-going, September	- 5
STOCK MARKET	- 3
	- 3
Monthly beginning February	- 5
(See Interest rates)	
STOCKS	
(See Securities)	
(See Securities)	
TRADE	
Balance, 1921-22, May, p.6; September, p.5.	
Foreign, monthly beginning January	6
Retail	
(See Retail trade)	
Wholesale	
(See wholesale trade)	
UNITED STATES SECURITIES	
(See Sacurities)	
VICTORY NOTES	
(See Securities)	
•	
WAGES	
Changes in rates, monthly beginning with January	- 9
Railroad, and freight rates, July	- 11
WAR SAVINGS CERTIFICATES	
(See Securities)	
WHOLESALE PRICES	
(See Prices)	
WHOLESALE TRADE	
Monthly beginning January	9

