ROYAL SOCIETY OPEN SCIENCE

royalsocietypublishing.org/journal/rsos

Research



Cite this article: Courel B *et al.* 2020 Organic residue analysis shows sub-regional patterns in the use of pottery by Northern European hunter–gatherers. *R. Soc. Open Sci.* **7**: 192016. http://dx.doi.org/10.1098/rsos.192016

Received: 18 November 2019 Accepted: 27 March 2020

Subject Category:

Earth and environmental science

Subject Areas: evolution/environmental science

Keywords:

cooking pottery, hunter-gatherers, organic residue analysis, circum-Baltic area, Late Mesolithic, Early Neolithic

Authors for correspondence:

Blandine Courel e-mail: bcourel@britishmuseum.org Oliver E. Craig e-mail: oliver.craig@york.ac.uk

[†]These authors contributed equally to this work.

Electronic supplementary material is available online at https://doi.org/10.6084/m9.figshare.c. 4938162.

THE ROYAL SOCIETY PUBLISHING Organic residue analysis shows sub-regional patterns in the use of pottery by Northern European hunter—gatherers

Blandine Courel^{1,†}, Harry K. Robson^{2,†}, Alexandre Lucquin^{2,†}, Ekaterina Dolbunova^{1,3}, Ester Oras⁴, Kamil Adamczak⁵, Søren H. Andersen⁶, Peter Moe Astrup⁶, Maxim Charniauski⁷, Agnieszka Czekaj-Zastawny⁸, Igor Ezepenko⁷, Sönke Hartz⁹, Jacek Kabaciński¹⁰, Andreas Kotula¹¹, Stanisław Kukawka⁵, Ilze Loze¹², Andrey Mazurkevich³, Henny Piezonka¹³, Gytis Piličiauskas¹⁴, Søren A. Sørensen¹⁵, Helen M. Talbot², Aleh Tkachou⁷, Maryia Tkachova⁷, Adam Wawrusiewicz¹⁶, John Meadows¹⁷, Carl P. Heron¹ and Oliver E. Craig²

¹Department of Scientific Research, The British Museum, London WC1B 3DG, UK ²BioArCh, Department of Archaeology, University of York, York YO10 5DD, UK ³The State Hermitage Museum, 34 Dvortsovaya Embankment, Saint Petersburg 190000, **Russian Federation** ⁴Institute of Chemistry, University of Tartu, Ravila 14A, 50411 Tartu, Estonia ⁵Institute of Archaeology, Nicolaus Copernicus University, Szosa Bydgoska 44/48, 87-100 Toruń, Poland ⁶Moesgård Museum, Moesgård Alle 15, Højbjerg 8270, Denmark ⁷Department of Archaeology of Prehistoric Society, Institute of History, National Academy of Sciences of Belarus, Academic St 1, 220072 Minsk, Belarus ⁸Institute of Archaeology and Ethnology, Polish Academy of Science, Sławkowska 17, 31-016 Krakow, Poland ⁹Stiftung Schleswig-Holsteinische Landesmuseen, Schloss Gottorf, 24837 Schleswig, Germany ¹⁰Institute of Archaeology and Ethnology Polish Academy of Science, 31-016 Kraków, Poland ¹¹Seminar für Ur- und Frühgeschichte, Georg-August-Universität Göttingen, Nikolausberger Weg 15, 37073 Göttingen, Germany ¹²Institute of Latvian History, University of Latvia, Rīga 1050, Latvia

 $\hfill \odot$ 2020 The Authors. Published by the Royal Society under the terms of the Creative Commons Attribution License http://creativecommons.org/licenses/by/4.0/, which permits unrestricted use, provided the original author and source are credited.

¹³Institut für Ur- und Frühgeschichte, Christian-Albrechts-Universität zu Kiel, Johanna-Mestorf-Straße 2-6, 24118 Kiel, Germany

¹⁴Lithuanian Institute of History, Kražių st. 5, Vilnius 01108, Lithuania

¹⁵Museum Lolland-Falster, Frisegade 40, 4800 Nykøbing Falster, Denmark

¹⁶Muzeum Podlaskie w Białymstoku, Ratusz, Rynek Kościuszki 10, 15-426 Białystok, Poland

¹⁷Centre for Baltic and Scandinavian Archaeology (ZBSA), Schleswig-Holstein State Museums Foundation, Schloss Gottorf, Schlossinsel 1, 24837 Schleswig, Germany

BC, 0000-0002-2622-1376; HKR, 0000-0002-4850-692X; AL, 0000-0003-4892-6323; ED, 0000-0003-1843-9620;
EO, 0000-0002-7212-629X; KA, 0000-0002-8847-5670; PMA, 0000-0002-7538-7014; MC, 0000-0002-5953-6550;
AC-Z, 0000-0001-6171-9930; JK, 0000-0002-2118-2005; SK, 0000-0001-7531-0933; HP, 0000-0002-5854-1323;
GP, 0000-0002-4591-8822; SAS, 0000-0003-2685-1527; AT, 0000-0002-5727-7364; MT, 0000-0002-4247-3370;
AW, 0000-0002-2887-387X; JM, 0000-0002-4346-5591; CPH, 0000-0002-5206-7464; OEC, 0000-0002-4296-8402

The introduction of pottery vessels to Europe has long been seen as closely linked with the spread of agriculture and pastoralism from the Near East. The adoption of pottery technology by hunter-gatherers in Northern and Eastern Europe does not fit this paradigm, and its role within these communities is so far unresolved. To investigate the motivations for hunter-gatherer pottery use, here, we present the systematic analysis of the contents of 528 early vessels from the Baltic Sea region, mostly dating to the late 6th–5th millennium cal BC, using molecular and isotopic characterization techniques. The results demonstrate clear sub-regional trends in the use of ceramics by hunter-gatherers; aquatic resources in the Eastern Baltic, non-ruminant animal fats in the Southeastern Baltic, and a more variable use, including ruminant animal products, in the Western Baltic, potentially including dairy. We found surprisingly little evidence for the use of ceramics for non-culinary activities, such as the production of resins. We attribute the emergence of these sub-regional cuisines to the diffusion of new culinary ideas afforded by the adoption of pottery, e.g. cooking and combining foods, but culturally contextualized and influenced by traditional practices.

1. Introduction

In Western European archaeological literature, the production of pottery for processing and storing foods has long been regarded as the inevitable consequence of prehistoric farming [1]. Indeed, in most of Europe, early ceramic technology appears in association with the first agricultural and pastoral societies. However, in many other parts of the world, pottery was produced and used by hunter-gatherers [2]. This technological development among hunter-gatherer communities has often been construed as the result of influence from neighbouring farming societies or non-agricultural communities [3]. However, in East Asia, the wider use of scientific dating methods, notably Accelerator Mass Spectrometry (AMS) radiocarbon (14C), has completely decoupled pottery use and agriculture, with the former emerging in the Late Pleistocene, many millennia before the introduction of domesticated plants and animals [4]. In Eastern Europe and Western Siberia, the use of pottery among hunter-gatherer societies, established along major river basins (e.g. the Ob', Volga and Don rivers) [5–7], is well attested, and here, in contrast to the Western conception, is regarded as the innovation that defined the start of the Neolithic itself. Indeed, these Eastern 'Neolithic' hunter-gatherer ceramic traditions might have influenced prehistoric hunter-gatherers in present-day Estonia, Latvia, Lithuania and Belarus (including the Narva and Neman cultures) who began producing pottery by the mid-6th millennium cal BC [8-10]. Other evidence of prehistoric pottery use by huntergatherers is attested worldwide such as in the Americas and in Africa (e.g. [2,11–13]).

In Northwestern Europe, where the earliest pottery emerged in hunter–gatherer societies during the 5th millennium cal BC (Ertebølle culture in the Southwest Baltic and Swifterbant culture in The Netherlands), the adoption of pottery has been variously attributed to local innovation, cultural transmission from other ceramic-using hunter–gatherers (e.g. [14,15]) or adoption from Neolithic farmers [16]. Indeed, there is evidence of contact, through artefact exchange, between hunter–gatherers of the Baltic and *Linearbandkeramik* (LBK) as well as post-LBK (e.g. Rössen and Stichbandkeramik) farming communities already established to the south and east of the Elbe River [17–19], which may have led to the uptake of ceramics either through direct transmission or through a process of creolization [16].

It is clear that new approaches, both theoretical and methodological, are required to explain the motivations behind the origins and development of ceramic technology [3]. Measuring the degree of shared technological or stylistic features is the obvious approach to track the dispersal of hunter–gatherer pottery. Similarly, AMS dating is required to assess the speed and tempo of dispersal. Here, however, we focus on the functional analysis of hunter–gatherer vessels in order to understand the motivation(s) for

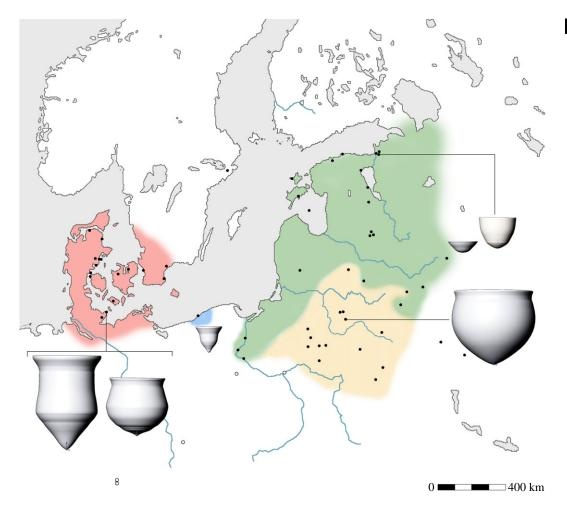


Figure 1. Map showing locations of hunter–gatherer (filled circles) and early agricultural sites (open circles) discussed in the text. Also shown is the extent of different hunter–gatherer cultural groups (red, Ertebølle; blue, Dąbki; yellow, Southeastern Baltic and Neman; green, Narva). Individual site names are listed in electronic supplementary material, table S1 and figure S1.

their initial adoption and subsequent use. This is a key question that has received relatively little attention compared to studies of early agriculture pottery use. Focusing on a region at the heart of the debate, the circum-Baltic, here, we explore sub-regional patterns of pottery use by hunter–gatherers in an attempt to directly assess differences and similarities in their need for pottery. A further goal was to trace potential contacts with nearby farming populations that might be manifested through residues derived from domesticated animals or plants. In total, we compared the function of over 500 hunter–gatherer ceramic containers across an E–W transect of the region (figure 1; electronic supplementary material, figure S1) using molecular and isotopic characterization methods to investigate vessel use.

Our study, the largest and most detailed of its kind for the Baltic region, encompasses the earliest Narva ceramics of the Eastern Baltic and Northwest Russia, early pottery in Southern Lithuania, Northern Belarus and Eastern Poland including, Dubičiai, Sokołówek and Neman-Lysaya Gora wares, the Mesolithic ceramics from Dąbki, Poland, and lastly the Ertebølle culture of Denmark, Northern Germany, and Southern Sweden. Although large uncertainties exist regarding when pottery first emerged in these regions, the vessels investigated here mostly date to the late 6th–5th millennium cal BC for the Narva culture in the Eastern Baltic, and the 5th millennium cal BC in the Western Baltic [10,20–22].

Lipids, derived from a range of plant and animal species, accumulate during pottery use and are preserved in the ceramic fabric or within charred surface deposits (foodcrusts or sooted deposits). Individual lipids were separated and their structure determined by Gas Chromatography-Mass Spectrometry (GC-MS). Further information relating to their biological source was gained by measuring their carbon isotope values (Gas Chromatography-Combustion-Isotope Ratio Mass Spectrometry, GC-C-IRMS). This approach has been widely applied to European Neolithic pottery [22–29], and is increasingly being applied to hunter–gatherer pottery throughout the circum-Baltic region [22,30–32]. Here, we report the outcome of organic residue analysis undertaken on 416 new

samples which, with previously reported data, constitute a set of 667 analyses, including 467 ceramic sherds and 200 charred surface deposits from 528 pottery vessels from hunter–gatherer sites across the study region (electronic supplementary material, dataset 1).

2. Material and methods

2.1. Materials

The results undertaken on 416 samples (ceramic potsherds as well as interior and exterior charred surface deposits) are presented here for the first time, complementing existing data on 251 samples available in the literature (electronic supplementary material, table S1, dataset 1). This represents 528 cooking vessels from 61 early pottery sites located in the circum-Baltic region from the late 6th to the beginning of the 4th millennium cal BC (figure 1; electronic supplementary material, figures S1 and S2). The results obtained on shallow elongated oval bowls, assumed to be lamps, from Narva and Ertebølle cultural contexts as well as at Dąbki, were deliberately excluded from the study as their use is probably not associated with food preparation and/or consumption [33]. Archaeological sites associated with the earliest stages of pottery formed the majority of the analysed samples.

In the Western Baltic region, pottery was adopted at Grube-Rosenhof at *ca* 4600 cal BC making this coastal site one of the earliest yielding Ertebølle pottery [34]. An extensive study of this assemblage (59 vessels) was undertaken alongside the analyses of pottery (188 vessels) from the Ertebølle sites of Bjørnsholm, Flynderhage, Gamborg Fjord, Havnø, Hjarnø, Neustadt, Ringkloster, Ronæs Skov, Stenø, Syltholm (Rødbyhavn; MLF906-I/906-II/939-I), Tybrind Vig, Åkonge and Åle (some data reported in [22,32,35,36]). While we targeted pottery from some of the earliest Ertebølle sites in the region (e.g. Grube-Rosenhof), we also sampled Ertebølle vessels from younger sites. These data were supplemented by 60 pointed-based vessels sampled from the site of Dabki (site 9) located on the Pomeranian coast, Poland. Occupied from *ca* 5200–3700 cal BC, the long depositional sequence includes locally made Mesolithic pottery and Early Neolithic Funnel Beakers (TRB), as well as pottery imports from farming societies to the south, predominantly dating to the later 5th millennium cal BC [37,38]. This unique ceramic assemblage makes Dabki key for understanding dispersal patterns and cultural exchange between hunter-gatherers of the Baltic region and neighbouring LBK and post-LBK farmers as well as far-reaching contacts with the Hungarian Plain [39]. The proposed appearance of Mesolithic pottery at Dabki as early as ca 4850/4700 cal BC [40] is difficult to sustain, given the results of organic residue analysis presented in this paper, which shows that most of the foodcrusts at Dabki are composed of carbon from an aquatic source and therefore subject to a significant reservoir effect; most, if not all of the material sampled may date to the second half of the 5th millennium BC.

Early pottery found in the Southeastern Baltic and adjacent regions (Southern Lithuania, Northern Belarus and Eastern Poland) has not been investigated previously using organic residue analysis. Consequently, knowledge regarding the function and use of these ceramic vessels remains limited, and the material dated up to now is extremely scarce. For the present research, vessels of the Dubičiai type (18 vessels), defined as the earliest stage of the Neman culture or as a separate cultural type predating the Neman culture [41,42], of the Sokołówek type (six vessels), chronologically and culturally very close to Dubičiai [43,44], and of the Lysaya Gora phase (middle stage of the Neman culture, 15 vessels) were sampled. In addition, Early Neolithic pottery vessels from Northern Belarus were analysed (nine vessels). They represent other possibly synchronous or slightly older cultural traditions dating back to at least the end of the 6th millennium cal BC as demonstrated by a new AMS radiocarbon (¹⁴C) date obtained on a charred surface residue from Lučyn Barok Siamionaŭski $(6152 \pm 28 \text{ BP}; \text{OxA-38706}; \text{ electronic supplementary material, figure S3}), \text{ and which may be connected}$ with a wider early ceramic distribution area further to the east [45]. All these vessels were derived from a total of 18 sites located in Northern Belarus (Drazdy 12, Dubovy Loh 5, Kamen' 6, Lučyn Barok Siamionaŭski, Rusakova, Sien'čycy 3), Northeast Poland (Bransk-site 22, Grady-Woniecko, site 1, Jeroniki, Krzemienne, Sośnia-site 1, Stacze-site 1) and Southern Lithuania (Dubičiai 3, Glūkas 3, Gribaša 4, Jara 2, Karaviškės 6, Varėnė 10). To address the issue of an overall lack of ¹⁴C dates for the cultural groups in question, ceramics of the early phases were selected based, mostly, on their technological features (type of paste recipes, modelling technique and surface treatment), and by their stratigraphic context (where possible). Consequently, only ceramic fragments that were attributed with a high degree of certainty to a specific pottery stage were considered for the present study.

Moreover, Narva pottery from 24 sites located in Northern Belarus, Estonia, Latvia, Lithuania, Northeast Poland and Northwest Russia were sampled and are considered as a whole for the first time (some data reported in [30,46]). Since Narva pottery from present-day Estonia has already been extensively studied [30], a particular emphasis was placed on material from sites in Latvia (Iča, Osa, Zvidze) and Lithuania (Daktariškė 5, Kretuonas 1). Because the sites of Osa (24 vessels) and Zvidze (31 vessels) have yielded the oldest direct dates on Narva pottery (*ca* 5500 cal BC, see electronic supplementary material, figure S3 and comments) [20,21] in the region, they were of particular interest in order to understand the dynamics behind the emergence of pottery in the Eastern Baltic. In addition, pottery recovered from sites located on the margin of the Narva culture were included (Serteya X, XIV, Rudnya Serteyskaya in Northwest Russia and Asaviec 4, Biarešča 4, Zacennie in Northern Belarus). These data were supplemented by five imported or imitation Narva vessels from three sites in Eastern Poland (Kaldus, site 3, Sasieczno, site 4 and Welcz Wielki, site 10A).

2.2. Lipid extraction

Prior to lipid extraction, the external layer of each potsherd was removed in order to reduce the potential for contamination from the burial environment or during post-excavation. Moreover, a method blank and standard were extracted alongside each batch of samples to identify any contaminants introduced during the extraction. The direct *in situ* transesterification, or acidified methanol, extraction method was applied to 1 g of ceramic powder and *ca* 20 mg of charred surface deposits following a routine procedure [47]. Briefly, methanol and sulfuric acid were added to the sample prior to a heating step (70°C, 4 h), three successive extractions with *n*-hexane and neutralization with potassium carbonate. The hexane phases were combined into vials, and copper turnings added in order to remove cyclic octaatomic sulfur that was present in many of the samples. Finally, the extracts were dissolved in hexane and analysed by GC-MS. Internal standards (10 µg, alkanes C_{34} and C_{36}) were added at the beginning and end of the extraction procedure, respectively.

Solvent extraction was undertaken on 12 selected samples from Grube-Rosenhof and Neustadt to investigate either the presence and distribution of triacylglycerols (TAGs) or the presence of other intact lipids (e.g. wax esters). The samples were selected since they either had Δ^{13} C (C_{18:0}-C_{16:0}) values indicating the presence of dairy products (see Results and discussion) or had significant quantities of *n*-alkyl lipids in the acidified methanol extract indicating the potential presence of plant products or beeswax. Dichloromethane-methanol (4 ml) mixture (2:1, v/v) was added to 1 g of ceramic powder. Then, the solution was ultrasonicated for 15 min and centrifuged for 10 min. The supernatant was transferred to a clean tube. Two additional solvent extraction steps were performed and the three extracts were combined. When required, a filtration step with glass wool was added and the samples were dried under N₂. Prior to GC-MS analysis, 100 µl of BSFTA-1% TMCS was added to the lipid extracts, which were heated at 70°C for 1 h.

2.3. Gas Chromatography-Mass Spectrometry

GC-MS analysis of the acidified methanol extracts was undertaken using an Agilent 7890B series gas chromatograph coupled to an Agilent 5977B mass spectrometer equipped with a quadrupole mass analyser (Agilent Technologies, Cheadle, Cheshire, UK). A split/splitless injector (used in splitless mode) was maintained at 300°C and a HP-5MS or DB-5MS column (30 m × 250 μ m × 0.25 μ m; Agilent Technologies, Cheadle, Cheshire, UK) was used. Helium was the carrier gas (3 ml min⁻¹). The oven temperature was set at 50°C for 2 min, then raised by 10°C min⁻¹ until 325°C was reached, where it was held for 15 min. The ionization energy of the mass spectrometer was 70 eV and spectra were obtained in scanning mode between *m*/*z* 50 and 800.

Subsequently, the lipid extracts were analysed using a GC-MS equipped with a DB-23 (50%cyanopropyl)-methylpolysiloxane column (60 m × 0.250 mm × 0.25 µm; J&W Scientific, Folsom, CA, USA). The oven temperature was set at 50°C for 2 min before increasing to 100°C (10°C min⁻¹). The temperature was then raised by 4°C min⁻¹ to 140°C, then by 0.5°C min⁻¹ to 160°C and, finally, by 20°C min⁻¹ to 250°C where it was maintained for 10 min. The SIM (selected ion monitoring) mode was used in order to target the specific markers of aquatic resources using characteristic ions groups: m/z 74, 87, 213, 270 for 4,8,12-trimethyltridecanoic acid (TMTD), m/z 74, 88, 101, 312 for pristanic acid, m/z 74, 101, 171, 326 for phytanic acid and m/z 74, 105, 262, 290, 318, 346 for the detection of ω -(oalkylphenyl)alkanoic acids of carbon lengths C₁₆ to C₂₂ (APAA₁₆₋₂₂). In addition, separation of the two phytanic acid diastereomers (3S,7R,11R,15-phytanic acid or SRR and 3R,7R,11R,15-phytanic acid or RRR) was obtained, which enabled the calculation of the percentage of SRR in total phytanic acid (SRR %) by integrating the m/z 101 ion [48]. The carrier gas used was helium with a flow rate of 1.5 ml min⁻¹.

GC-MS analysis of the solvent extracts was performed using an Agilent 6890 N series gas chromatograph coupled to an Agilent 5975C mass spectrometer equipped with a quadrupole mass analyser and EI source (Agilent Technologies, Santa Clara, CA, USA). The solvent extracts (1 µl) were injected into a PTV injector with on column adaptor connected to an SGE HT-5 column (12 m × $0.22 \text{ mm} \times 0.1 \text{ µm}$; Tragan, Ringwood, Victoria, Australia). Helium was used as the carrier gas (1.1 ml min⁻¹). Separation was conducted using a GC oven temperature programme consisting of an initial temperature of 50°C, which was held for 2 min, followed by a 10°C min⁻¹ ramp to 370°C; the oven was held at 370°C for a further 15 min. Spectra were obtained in full scan mode (*m*/*z* 50 to 1000).

2.4. Gas Chromatography-Combustion-Isotope Ratio Mass Spectrometry

GC-C-IRMS measurements of the main fatty acid methyl esters ($C_{16:0}$ and $C_{18:0}$) were undertaken using a Delta V Advantage isotope ratio mass spectrometer (Thermo Fisher, Bremen, Germany) linked to a Trace Ultra gas chromatograph (Thermo Fisher) with a GC Isolink II interface (Cu/Ni combustion reactor held at 1000°C; or CuO combustion reactor held at 850°C). Ultra high-purity-grade helium with a flow rate of 2 ml min⁻¹ was used as the carrier gas, and parallel acquisition of the molecular data was achieved by deriving a small part of the flow to an ISQ mass spectrometer (Thermo Fisher). Hexane was used to dilute the samples, and 1 µl of each sample was injected into a DB-5MS ultra-inert fused-silica column (60 m × 0.25 mm × 0.25 µm; J&W Scientific). The temperature was set at 50°C for 0.5 min and raised by 25° C min⁻¹ to 175° C, then raised by 8° C min⁻¹ to 325° C, where it was held for 20 min. A clear resolution and a baseline separation of the analysed peaks was achieved.

Eluted products were combusted to CO_2 and ionized in the mass spectrometer by electron impact. Ion intensities of m/z 44, 45 and 46 were monitored in order to automatically compute the ${}^{13}C/{}^{12}C$ ratio of each peak in the extracts. Computations were made with Isodat (v. 3.0; Thermo Fisher) and IonOS Software (Isoprime, Cheadle, UK), and were based on comparisons with a repeatedly measured standard reference gas (CO_2). The results from the analysis are reported in parts per mil (∞) relative to an international standard (V-PDB). Each batch of samples was calibrated using a calibration curve (average $R^2 = 0.996 \pm 0.007$ in 32 batches) based on expected versus measured δ^{13} C values of *n*-alkanes and n-alkanoic acid esters international standards (Indiana A6 and F8-3 mixture). More precisely, the accuracy of the instrument was determined on *n*-alkanoic acid ester standards of known isotopic composition (Indiana standard F8-3, 76 measurements). The mean \pm s.d. values of these were $-29.93 \pm$ 0.11% and $-23.22 \pm 0.08\%$ for the methyl ester of C_{16:0} (reported mean value versus V-PDB $-29.90 \pm$ 0.03‰) and $C_{18:0}$ (reported mean value versus V-PDB $-23.24 \pm 0.01\%$), respectively. Precision was determined on a laboratory standard mixture that was injected regularly between samples (426 measurements). The mean \pm s.d. values of *n*-alkanoic acid esters were $-30.79 \pm 0.16\%$ for the methyl ester of $C_{16:0}$ and $-26.31 \pm 0.23\%$ for the methyl ester of $C_{18:0}$. Values were corrected subsequent to analysis to account for the methylation of the carboxyl group, using a mass balance formula. Corrections were based on comparisons with a standard mixture of C_{16:0} and C_{18:0} fatty acids of known isotopic composition, processed in each batch under identical conditions. Each sample was measured at least twice, while the standard deviation provided takes into account the propagation of uncertainties between the replicate measurement of: (i) the sample, (ii) the methylated standard and (iii) the C_{16:0} and C_{18:0} fatty acid standard measured offline.

2.5. Mixing models (FRUITS)

A Bayesian approach was adopted in order to evaluate the probability of mixing different food resources in the investigated hunter–gatherer pottery as well as published LBK pottery [49–52]. This was achieved using the 3.0 Beta version (http://sourceforge.net/projects/fruits/) of the Bayesian mixing model FRUITS [53] by applying concentration-dependent models that used $\delta^{13}C_{16:0}$ and $\delta^{13}C_{18:0}$ values as proxies (see electronic supplementary material, table S2). The first model (Model A) considered four potential food resources (ruminant, porcine, marine and freshwater) established from the $\delta^{13}C$ values of new (electronic supplementary material, table S3, dataset 2) and published authentic reference animal tissues [22,24,48,54–58]. Uncertainties were derived using a covariance matrix and standard errors of the mean $\delta^{13}C$ values for each food source, assuming a multivariate normal distribution and that the vessels were used repeatedly. Palmitic and stearic acid concentration values were based on the USDA Food Composition Databases (electronic supplementary material, table S3) with uncertainties expressed by their standard deviations. The concentrations and model outputs are expressed as percentage of total lipid by weight. Numerical Bayesian inference was performed using the BUGS software, a Markov chain Monte Carlo (MCMC) method that employs Gibbs sampling and the Metropolis–Hastings algorithm. The first 5000 iterations of the MCMC chains were discarded (burn-in steps) and these were then run for an additional 10 000 iterations. Model convergence was checked by inspecting if the trace plots of the respective posterior chains exhibited an asymptotic behaviour. Trace autocorrelation plots were also inspected to assess convergence. A second model (Model B), including five resources (ruminant adipose, ruminant dairy, porcine, marine and freshwater), was applied to 15 samples given their large isotopic discrepancy between the main fatty acids characteristic of ruminants ($\Delta^{13}C < -4.3\%$) using the same parameters as above.

2.6. Spatial modelling of the estimated contribution of different food resources to pottery

A local average model (AverageR) available in the IsoMemo app v. 1.4.6 (https://www.isomemoapp. com/), developed within the IsoMemo and Pandora initiative, was used to generate spatial estimates of the contribution of aquatic products, ruminant and porcine fats based on the FRUITS outputs (described above). AverageR is a generalized additive mixed model that uses a thin plate regression spline [59]. The model used the average percentage contribution of each product to the total lipid in each vessel, and its respective standard deviation. In the case of freshwater and marine resources, these values were summed in order to evaluate the total contribution of aquatic resources.

3. Results and discussion

3.1. Evidence for the processing of aquatic resources

Overall, 84% of the samples yielded interpretable amounts of lipids (i.e. greater than 5 μ g g⁻¹ for potsherds and greater than 100 μ g g⁻¹ for charred surface deposits; [60]; electronic supplementary material, dataset 1), with lipids particularly well preserved in charred surface deposits especially those from waterlogged sites (median_{FC} = 1072 μ g g⁻¹, median_{FC-waterlogged sites} = 1371 μ g g⁻¹, median_{sherds} = 50 μ g g⁻¹). Many of the vessels had clear evidence for the processing of aquatic resources, i.e. fish, birds, aquatic mammals (seals as well as beaver), and/or shellfish. Distinctive arrays of ω -(ω -alkylphenyl)alkanoic acids (APAAs), with 18, 20 and/or 22 carbon atoms, produced by heat alteration of polyunsaturated fatty acids in tissues of these animals [61,62], were present in a substantial proportion of the majority of the samples: Dąbki (66%), Ertebølle (55%) and Narva (50%). Other compounds consistent with aquatic resources, including isoprenoid fatty acids, were frequently identified (electronic supplementary material, dataset 1). The ratio of the two diastereomers (SRR/RRR) of phytanic acid provided a confirmatory proxy [48] for the presence of aquatic foods in many of the analysed samples.

Similar frequencies of compounds derived from aquatic organisms have been reported in other huntergatherer vessels from East Asia, North America and the Arctic [12,47,63–67] but are virtually absent in agricultural Neolithic pottery [24,27,29], with the exception of some sites that have earlier Mesolithic occupation [22,26,68]. APAAs were particularly prevalent in charred surface deposits (92% contained at least one APAA, electronic supplementary material, figure S4), most likely through protracted heating. An alternative explanation is that charred surface deposits form more readily when cooking tissues with a high polyunsaturated fatty acid content, such as fish or aquatic mammal oils. Interestingly, APAAs were almost absent in the early pottery of the Southeastern Baltic region, which also had very few charred surface deposits (n = 1). While the presence of aquatic biomarkers across all assemblages analysed was comparatively high, their absence is difficult to interpret but could indicate either differences in use or, most likely, conditions less favourable for preservation.

To investigate differences across the region further, we examined the stable carbon isotope values of the individual mid-chain length fatty acids, stearic ($C_{16:0}$) and palmitic ($C_{18:0}$) acid, extracted from the samples (figure 2). As most of the samples yielded high quantities of these compounds, this approach avoids biases associated with differential formation and preservation of biomarkers permitting a more robust statistical approach. Striking contrasts between cultural groups were apparent when the stable carbon isotope (δ^{13} C) value of C_{16:0} was plotted against the value for C_{18:0} (figure 2). Much of this isotopic variation, however, can be explained by the location of the sites in different ecological settings. Lipids extracted from pottery from inland and estuarine/lagoonal hunter–gatherer sites (Dabki, majority of the Narva sites) are depleted in ¹³C compared to those from coastal sites (majority

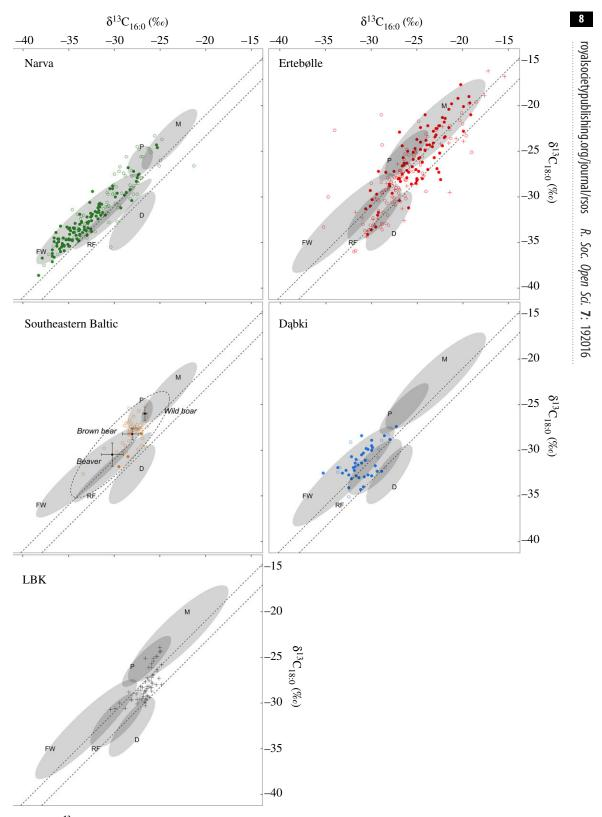


Figure 2. δ^{13} C values of C_{16:0} and C_{18:0} fatty acids from circum-Baltic hunter–gatherer pottery belonging to the Narva, Ertebølle and early pottery cultures of the Southeastern Baltic, as well as the Mesolithic ceramic culture at Dąbki. Published values from early agricultural LBK sites are presented for comparison. The presence of APAA C₂₀ (aquatic biomarker) is indicated by a filled circle, while its absence is noted by an open circle (cross when it is undetermined). Ninety-five per cent confidence ellipses were created taking into account values obtained from modern animals [22,24,48,54–58] (electronic supplementary material, dataset 3). M, marine products; FW, freshwater resources; P, porcine; RF, ruminant adipose; D, dairy products.

of the Ertebølle sites), consistent with a freshwater (and/or terrestrial) rather than marine origin. At the coastal sites, fatty acid δ^{13} C values are positively correlated with the phytanic acid SRR/RRR ratio ($R_{coastal} = 0.6$; electronic supplementary material, figure S5) and the presence of APAAs, while a negative correlation between these criteria was observed at the inland sites (R = -0.3; electronic supplementary material, figure S5). These independent proxies provide compelling evidence that aquatic organisms were widely processed in hunter–gatherer pottery from the region, especially in Narva pottery, although variation in the isotopic data show that in some cases they were mixed with the fats and oils from other, terrestrial products. Numerous fish remains (electronic supplementary material, table S4; [69–72]), a variety of fishing implements (e.g. weirs, traps, spears, leisters, hooks, nets; [34,73,74]) as well as several hundred coastal sites, including in the case of the Ertebølle culture, shell middens [75,76], corroborate the prominent role of aquatic resources within Ertebølle and Narva communities. In that context, pottery is likely to have constituted a valuable asset for processing and managing abundant aquatic resources.

3.2. Pottery used to process ruminant animal products in the Western Baltic

At Dabki and the Ertebølle sites, a significant proportion (29% and 50%, respectively) of the samples had relatively lower $\delta^{13}C_{18:0}$ compared to $\delta^{13}C_{16:0}$ values (i.e. $\Delta^{13}C$ lower than -1%; electronic supplementary material, figure S6), a well-established proxy reflecting the unique metabolic physiology of ruminant animals [77–79]. But, recent research suggests that the utility of this proxy is compromised in regions where marine/C₄ and terrestrial C₃ foods are mixed, especially when the fatty acid concentrations vary between food sources [80]. To quantify the potential food source contributions more accurately, we used a mixing model (Model A) that takes into account the relative concentration of C_{16:0} and C_{18:0} in each source as well as their respective $\delta^{13}C$ values and associated uncertainties [53,81]. Data on source food values were obtained from modern authentic fats and oils (n = 269, Western Baltic, n = 135, Eastern Baltic, electronic supplementary material, dataset 2) with an appropriate correction for the Suess effect [82].

In agreement with the GC-MS data, the summed density distributions obtained from the mixing model (Model A, electronic supplementary material, dataset 3) show that freshwater resources are a major contributor to the residues in Narva pottery as well as at the site of Dabki, while marine resources predominated in Ertebølle pottery, consistent with their general, coastal location. Despite a high degree of equifinality, a higher percentage of ruminant products is noticeable at Dabki (figures 3 and 4) while the isotope data show that Ertebølle vessels were used for processing a wider range of foods, including meat from terrestrial animals. These clear differences in the use of pottery may reflect distinct cultural traditions and practices, ranging from a dedicated technology for processing aquatic foods in the Eastern Baltic to a more general, multi-source food processing technology in the Central and Western Baltic sites [32]. This variability cannot be attributed to broader differences in the subsistence economy of Baltic hunter-gatherers. Comparing faunal assemblages is hampered by interregional differences in preservation and excavation methods but on a general level it is clear that wild ruminants were commonly hunted throughout the Baltic region (electronic supplementary material, table S4; [70,71]). In the Eastern Baltic, bones of aurochs (Bos primigenius), deer (Cervus elaphus and Capreolus capreolus) and elk (Alces alces) are commonly recovered. Elk, for instance, are known to have been hunted en masse both by ceramic-using and earlier aceramic hunter-gatherers of this sub-region (e.g. [71]). Yet, there is very little evidence of these animal products in the pottery residues from the Eastern Baltic even accounting for mixing. Conversely, we found ruminant fats in pottery recovered from coastal Ertebølle sites (e.g. Grube-Rosenhof, Neustadt and Tybrind Vig), including shell middens, composed predominantly of marine taxa (e.g. Frederiksodde and Havnø).

Out of the entire sample set (n = 528), 15 vessels have Δ^{13} C values that fall below the limit for wild ruminant carcass fats (-4.3‰; [54]). These vessels, the majority (n = 13) from Ertebølle sites, meet the widely accepted criteria for prehistoric dairy fats [27,77,83]. As the presence of domesticated animals, apart from dogs, at Ertebølle sites is disputed [84], these data must be examined critically. Theoretically, Δ^{13} C values within the dairy range can be produced by mixing aquatic oils with terrestrial products due to the higher relative concentration of C_{18:0} in the latter (electronic supplementary material, figure S7). In order to investigate this issue further, we deployed a separate concentration-dependent mixing model (Model B) that included 'dairy' as a separate group to 'ruminant' and used conservative assumptions regarding dispersal of the source data (Model B, electronic supplementary material, dataset 3). With this model, the number of hunter–gatherer ceramics where dairy credibly made a significant contribution (i.e. where lowest estimation is above

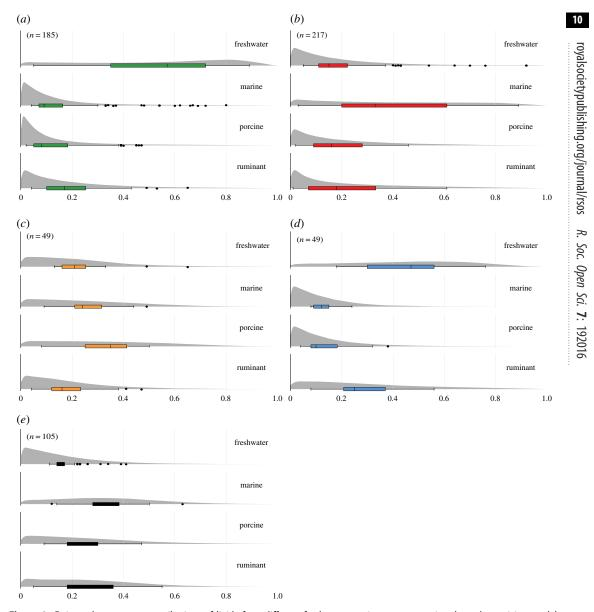


Figure 3. Estimated percentage contributions of lipids from different food sources using a concentration-dependent mixing model (Model A): (*a*) Narva, (*b*) Ertebølle, (*c*) Southeastern Baltic and adjacent regions, (*d*) Dąbki Mesolithic and (*e*) LBK. Box plots show the range of mean percentage contributions estimated from each pot for each food source. The model parameters are described in the electronic supplementary material. The summed probability density distributions (grey) show the relative likelihood of the contribution of each food resource summed across the sample groups and normalized to account for differences in sample size. Brackets denote the number of samples analysed.

5% of the total fatty acid) is reduced significantly. Nevertheless, for five hunter–gatherer vessels, four securely assigned to the Ertebølle culture (2 × Grube-Rosenhof, 2 × Neustadt) and one as an imported Narva sherd or imitation (Kaldus, electronic supplementary material figure S8), the probability density distributions show that dairy foods cannot be ruled out considering the lower bounds of the 95% credible interval (electronic supplementary material, table S5). None of these vessels contained molecular evidence of aquatic oils (electronic supplementary material, dataset 1). The poor preservation of acyl lipids in these vessels, however, precludes supporting molecular evidence of dairy products, such as lower molecular weight triacylglycerols [79].

Two hypotheses can be posited to explain the potential presence of dairy products in the Ertebølle vessels. The first assumes the possible management of domesticated animals (at *ca* 4500 cal BC; 5658 ± 23 BP; SUERC-89944; electronic supplementary material, figure S3) well before the generally accepted date for the inception of agriculture and pastoralism some 500 years later. While ancient

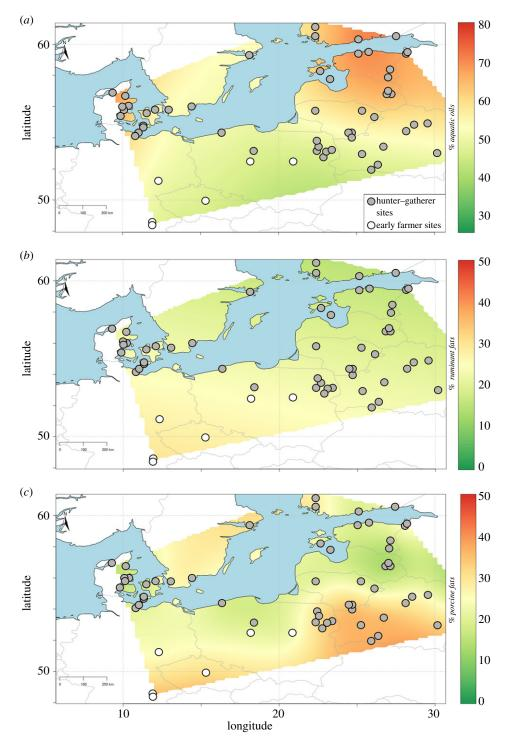


Figure 4. Output of AverageR model showing spatial estimates of % product contribution to total fatty acid by weight in hunter– gatherer (filled circle) and farmer (open circle) cooking vessels. (*a*) Aquatic products (marine and freshwater resources); (*b*) ruminant fat (adipose tissue and, potentially, dairy products); and (*c*) porcine fat. Maps created with IsoMemoapp 1.4.3 (see Material and methods).

DNA analysis and morphometrics have suggested that a small number of pig remains from huntergatherer sites, including Grube-Rosenhof, are from Near Eastern domesticated stocks [85], and that Mesolithic people managed these animals, their domestic status has been disputed [84,86,87]. In addition, there is no firm osteological evidence for the presence of domesticated ruminant animals prior to *ca* 4000 cal BC [88]. An alternative explanation is that dairy and domestic animal products were exchanged with adjacent LBK and post-LBK farmers for other goods. The Northern German

11

sites Grube-Rosenhof and Neustadt are located close to the boundary (*ca* 150 km), which divided post-LBK and Ertebølle territories for over 1000 years [89]. Indeed, exchange between hunter–gatherers and farmers in this region is not a new concept [90]. Imported goods such as shoe-last axes are known from many Ertebølle sites [17,34,91,92], while LBK and post-LBK ceramics [92] are present in fewer numbers. If dairy products were exchanged between LBK/post-LBK and Ertebølle hunter–gatherers, the way these were processed most likely differed in the sense that no dairy fats have so far been identified in LBK cooking pots (figure 2; [49–52]), although other ceramic implements (e.g. sieves) have been implicated in the production of fermented dairy products [51].

3.3. Non-ruminant terrestrial animals in Southeastern Baltic pottery

The analysis of hunter–gatherer pottery from Southern Lithuania, Northern Belarus and Eastern Poland, including the Neman and other possibly synchronous early ceramic traditions, presents a different use pattern compared to the Ertebølle and Narva pottery. Here, very few aquatic derived lipids were identified, and the δ^{13} C values of the fatty acids match those of non-ruminant animals (electronic supplementary material, table S6), including wild boar and brown bear (figure 2). It is important to stress that, in more than half of the vessels, pig fat may have contributed to more than 30% (median = 0.34), and up to 50% of the fatty acid content (figures 2 and 3). Associated faunal remains are rare due to the acidic nature of the soils where the sites are located. Nevertheless, wild boar, elk and red deer have been routinely identified in Mesolithic faunal assemblages throughout the region [93], thus it seems reasonable to assume that similar species were present at the time when early pottery groups emerged. More recently, the consumption of terrestrial game was elucidated by the isotopic compositions of charred surface deposits adhering to Neman-type pottery [41,94]. Yet such studies are still very limited for ceramic-using hunter–gatherers in the Southeastern Baltic and adjacent areas. Although the results need to be cautiously interpreted due to the small number of vessels per site that have been investigated, our residue data provide a first glimpse into the cuisine and consumption practices of the region.

3.4. Evidence for plant and insect products

The presence of plants in pottery is difficult to assess, due to the fact that they generally have a lower lipid content compared to animal products, often lack specific biomarkers and are characterized by a broad range of isotopic values [7,95,96]. For this reason, the contribution of plant resources to circum-Baltic pottery cannot be excluded. Indeed, plant-derived compounds including pentacyclic triterpenes (e.g. amyrin derivatives), plant sterols (β-sitosterol) and long-chain odd-numbered alkanes (including the predominant *n*-nonacosane) were identified in some samples (electronic supplementary material, dataset 1). Several vessels from Grube-Rosenhof were characterized by long-chain even-numbered fatty acids and alcohols indicative of degraded plant waxes. Some of these do not necessarily derive from the processing of edible plants. Lupane and abietic acid derivatives, commonly regarded as molecular proxies for birch (Betulus sp.) and pine (Pinus sp.) products (e.g. tar and pitch), were detected in several samples. The molecular approach deployed, unfortunately, does not enable taxonomic identification; consequently we can only speculate on the types of plants processed, which based on archaeobotanical evidence and complementary micro- and macroscopic analysis is very broad (e.g. grasses (Gramineae), plantains (Plantago lanceolata and Plantago major), hazelnuts (Corylus sp.), acorns (Quercus sp.), mistletoe (Santalaceae) wild berries and spices among others; [97-100]). Furthermore, the presence of long-chain palmitic wax esters alongside *n*-alkyl lipids, which are characteristic of beeswax [101]), were identified in one vessel from Grube-Rosenhof (ROS 8.32-I; electronic supplementary material, figure S9) supplementing existing evidence of beeswax in Ertebølle pottery [102].

4. Conclusion

Explaining the uptake of pottery by hunter–gatherers globally is not straightforward and overall we show that the motivations are more varied and complex than previously thought. In the circum-Baltic, organic residue analysis confirms that food preparation was indeed the main function of vessels designated as 'cooking pots'. Mixtures of foodstuffs were identified in the majority of vessels. Resins, tars and pitches, as well as beeswax, were comparatively rare despite the fact that these products are readily identifiable in archaeological pottery [101,103]. Across the region, pots of variable sizes were

produced in large numbers and deposited alongside domestic food waste, implying that they mainly had a utilitarian function. The presence of charred surface deposits and heat transformation products in many of these vessels suggests that cooking was the principal techno-functional driver for their adoption. Remarkably, however, analysis of their contents revealed broad trends between sub-regions and cultural groupings; aquatic resources in the Eastern Baltic, non-ruminant animal fats in the Southeastern Baltic, and a more variable use, including ruminant animal products and plants, in the Western Baltic.

We argue that the observed sub-regional variation in pottery use cannot simply be explained by differences in the environmental settings and resource availability. For example, while faunal assemblages from Narva culture sites demonstrate that both terrestrial and aquatic ecotones were exploited [71,104–106], pottery appears to have been almost exclusively used for the processing of aquatic resources. Instead hunter–gatherer pottery use was under strong cultural control. These differences can, therefore, be crudely described as sub-regional 'cuisines'. From an anthropological perspective, this observation is perhaps of no surprise, as all documented hunter–gatherers practice some form of culturally specific custom for food preparation and consumption, often deploying specific material culture for defined tasks [107–109]. Whether such 'culinary traits' can be used to help understand the dispersal dynamics of pottery technology is debatable. Only through detailed analysis of the raw materials and manufacturing techniques can we test whether ceramic form follows function.

Perhaps a more productive interpretive approach is to situate pottery use in a broader culinary historical context that must have included other food preparation methods such as roasting, grilling, drying and fermenting. Mid-Holocene hunter–gatherers were influenced both by their own 'traditional' aceramic culinary practices and through interaction with other ceramic using groups they came into contact with. So while there is scant evidence that the environment or food procurement strategies changed with the advent of pottery, culinary ideas for combining and cooking foodstuffs in ceramic vessels were undoubtedly mutable with adoption motivated by prior beliefs, for example, concerning cooking performance and efficacy or equally notions of novelty and prestige. Following the widespread uptake of ceramic production among aceramic hunter–gatherers, the use of the new technology remained, at a sub-regional scale, strongly influenced by the surrounding foodscape and pre-existing culinary practices.

A good example is the interaction between Ertebølle hunter–gatherers and LBK/post-LBK farmers. Compared to the Eastern Baltic Narva culture and nearly all other hunter–gatherer groups where organic residue analysis has been conducted, the presence of ruminant animal carcass fats in Ertebølle pottery stands out. It is, therefore, tempting to suggest that the tradition of cooking meat in Ertebølle vessels was acquired from agro-pastoralists they came into contact with, but that domesticated ruminant products were substituted by auroch and deer. Similarly, dairy products may have been exchanged with farmers, initiating the first steps toward the Neolithization process in the southwest Baltic [110]. At the same time, the Eastern Baltic tradition of cooking aquatic foods in pottery continued to be practiced by Ertebølle hunter–gatherers. Remarkably this tradition persisted through further disruptive cultural and economic change following the introduction of agriculture at *ca* 4000 cal BC [22]. Therefore, although technologically and economically grounded, cuisine is most usefully viewed as 'dynamic cultural phenomena embedded in social action, worldviews, and social reproduction' [111]. Discerning pottery function, however crudely, provides important insight into how hunter–gatherers valued food, and in turn how they viewed the world around them.

Data accessibility. Additional information pertaining to this article can be found in the electronic supplementary material. Authors' contributions. C.P.H. and O.E.C. conceived the study. B.C., H.K.R., A.L., E.D., C.P.H. and O.E.C. participated in the design of the study. B.C., H.K.R., A.L., E.D., E.O., C.P.H. and O.E.C. carried out the laboratory work and data analyses. B.C., H.K.R., A.L., E.D., J.M., C.P.H. and O.E.C. drafted the manuscript, with input from all co-authors. All authors gave their final approval for publication.

Competing interests. We declare we have no competing interests.

Funding. This project was supported by the European Research Council (ERC) under the European Union's Horizon 2020 research and innovation programme (grant agreement no. 695539) to C.P.H.; a postdoctoral fellowship from the British Academy to H.K.R.; the Estonian Research Council funding schemes IUT20-7, MOBERC14 and PSG492 to E.O.; and the National Science Centre, Poland to J.K. (grant number: NCN 2017/27/B/HS3/00478).

Acknowledgements. We thank Marise Gorton (University of Bradford) and Matthew von Tersch (University of York) for undertaking the bulk EA-IRMS analyses, and Antony Simpson (The British Museum) for producing the maps.

References

- Fuller DQ, Kingwell-Banham E, Lucas L, Murphy C, Stevens CJ. 2015 Comparing pathways to agriculture. *Archaeol. Int.* 18, 61. (doi:10.5334/ai.1808)
- Jordan P, Zvelebil M. 2009 Ceramics before farming: the dispersal of pottery among prehistoric Eurasian hunter-gatherers. Walnut Creek, CA: Left Coast Press.
- Hommel P. 2017 What's the point? Globalization and the emergence of ceramicusing hunter-gatherers in Northern Eurasia. In *Globalization in prehistory: contact, exchange, and the 'people without history'* (eds N Boivin, MD Frachetti), pp. 15–42. Cambridge, UK: Cambridge University Press.
- Cohen DJ. 2013 The advent and spread of early pottery in East Asia: new dates and new considerations for the world's earliest ceramic vessels. J. Austronesian Stud. 4, 55–92.
- Dolukhanov PM, Mazurkevich AN, Shukurov A. 2009 Early pottery makers in Eastern Europe: centres of origins, subsistence and dispersal. In *Ceramics before farming* (eds P Jordan, M Zvelebil), pp. 237–254. Walnut Creek, CA: Left Coast Press.
- Kulkova MA, Mazurkevich AN, Dolbunova EV, Lozovsky VM. 2015 The 8200 calBP climate event and the spread of the Neolithic in Eastern Europe. *Doc. Praehistorica* 42, 77–92. (doi:10. 4312/dp.42.4)
- Bondetti M, Scott S, Lucquin A, Meadows J, Lozovskaya O, Dolbunova E, Jordan P, Craig OE. 2019 Fruits, fish and the introduction of pottery in the Eastern European plain: lipid residue analysis of ceramic vessels from Zamostje 2. *Quat. Int.* (doi:10.1016/j.quaint.2019.05.008)
- Piezonka H. 2015 Jäger, Fischer, Töpfer: Wildbeutergruppen mit früher Keramik in Nordosteuropa im 6. und 5. Jahrtausend v. Chr. Bonn, Germany: Hebert-Verlag.
- Timofeev V. 1998 The beginning of the Neolithic in the Eastern Baltic. In *Harvesting the sea, farming the forest* (eds M Zvelebil, L Domańska, R Dennell), pp. 225–236. Sheffield, UK: Sheffield Academic Press.
- Kriiska A, Oras E, Lõugas L, Meadows J, Lucquin A, Craig OE. 2017 Late Mesolithic Narva stage in Estonia: pottery, settlement types and chronology. *Estonian J. Archaeol.* **21**, 52. (doi:10.3176/arch.2017.1.03)
- Dunne J, Mercuri AM, Evershed RP, Bruni S, Di Lernia S. 2016 Earliest direct evidence of plant processing in prehistoric Saharan pottery. *Nat. Plants* 3, 1–6. (doi:10.1038/nplants.2016.194)
- Taché K, Craig OE. 2015 Cooperative harvesting of aquatic resources and the beginning of pottery production in north-eastern North America. Antiquity 89, 177–190. (doi:10.15184/ aqy.2014.36)
- Eerkens JW, Neff H, Glascock MD. 2002 Ceramic production among small-scale and mobile hunters and gatherers: a case study from the Southwestern Great Basin. J. Anthropol. Archaeol. 21, 200–229. (doi:10.1006/jaar.2001. 0393)
- 14. Gronenborn D. 2011 Early pottery in Afroeurasia – origins and possible routes of

dispersal. In *Early pottery in the Baltic – dating, origin and social context* (eds S Hartz, F Lüth, T Terberger), pp. 59–88. Frankfurt, Germany: Bericht der Römisch-Germanischen Kommission.

- Andersen SH. 2011 Kitchen middens and the early pottery of Denmark. In *Early pottery in the Baltic – dating, origin and social context* (eds S Hartz, F Lüth, T Terberger), pp. 193–215. Frankfurt, Germany: Bericht der Römisch-Germanischen Kommission.
- Povlsen K. 2013 The introduction of ceramics in the Ertebølle culture. *Danish J. Archaeol.* 2, 146–163. (doi:10.1080/21662282.2013.904127)
- Terberger T, Hartz S, Kabaciński J. 2009 Late hunter-gatherer and early farmer contacts in the southern Baltic – a discussion. In *Neolithisation* as if history mattered: process of neolithisation in North-Western Europe (eds H Glørstad, C Prescott), pp. 257–298. Uddevalla, Sweden: Bricoleur Press.
- Sørensen L, Karg S. 2014 The expansion of agrarian societies towards the North – new evidence for agriculture during the Mesolithic/ Neolithic transition in southern Scandinavia. *J. Archaeol. Sci.* **51**, 98–114. (doi:10.1016/j.jas. 2012.08.042)
- Fischer A. 1982 Trade in Danubian shaft-hole axes and the introduction of Neolithic economy in Denmark. J. Danish Archaeol. 1, 7–12. (doi:10.1080/0108464X.1982.10589868)
- Liiva A, Loze I. 1993 Mesolithic and Neolithic habitation of the eastern Baltic. *Radiocarbon* 35, 503–506. (doi:10.1017/S0033822200060537)
- Piezonka H. 2011 The earliest pottery east of the Baltic Sea. In *Early pottery in the Baltic – dating, origin and social context* (eds S Hartz, F Lüth, T Terberger), pp. 301–346. Frankfurt, Germany: Bericht der Römisch-Germanischen Kommission.
- Craig OE *et al.* 2011 Ancient lipids reveal continuity in culinary practices across the transition to agriculture in Northern Europe. *Proc. Natl Acad. Sci. USA* **108**, 17 910–17 915. (doi:10.1073/pnas.1107202108)
- Craig OE, Chapman J, Heron CP, Willis LH, Bartosiewicz L, Taylor G, Whittle A, Collins M. 2005 Did the first farmers of central and Eastern Europe produce dairy foods? *Antiquity* **79**, 882–894. (doi:10.1017/S0003598X00115017)
- Cramp L *et al.* 2014 Neolithic dairy farming at the extreme of agriculture in northern Europe. *Proc. R. Soc. B* 281, 20140819. (doi:10.1098/ rspb.2014.0819)
- Cramp LJE *et al.* 2019 Regional diversity in subsistence among early farmers in Southeast Europe revealed by archaeological organic residues. *Proc. R. Soc. B* 286, 20182347. (doi:10. 1098/rspb.2018.2347)
- Heron CP, Craig OE, Lucquin A, Steele VJ, Thompson A, Piličiauskas G. 2015 Cooking fish and drinking milk? Patterns in pottery use in the southeastern Baltic, 3300–2400 cal BC. J. Archaeol. Sci. 63, 33–43. (doi:10.1016/j.jas. 2015.08.002)
- 27. Debono Spiteri C *et al.* 2016 Regional asynchronicity in dairy production and

processing in early farming communities of the northern Mediterranean. *Proc. Natl Acad. Sci. USA* **113**, 13 594–13 599. (doi:10.1073/pnas. 1607810113)

- Robson HK, Skipitytě R, Piličiauskieně G, Lucquin A, Heron CP, Craig OE, Piličiauskas G. 2019 Diet, cuisine and consumption practices of the first farmers in the southeastern Baltic. *Archaeol. Anthropol. Sci.* **11**, 4011–4024. (doi:10.1007/s12520-019-00804-9)
- Copley MS, Berstan R, Dudd SN, Aillaud S, Mukherjee AJ, Straker V, Payne S, Evershed RP. 2005 Processing of milk products in pottery vessels through British prehistory. *Antiquity* **79**, 895–908. (doi:10.1017/S0003598X00115029)
- Oras E, Lucquin A, Lõugas L, Tõrv M, Kriiska A, Craig OE. 2017 The adoption of pottery by north-east European hunter-gatherers: evidence from lipid residue analysis. J. Archaeol. Sci. 78, 112–119. (doi:10.1016/j.jas.2016.11.010)
- Papakosta V, Pesonen P. 2019 Lipid residues in early hunter-gatherer ceramics from Finland. In 11th Nordic Conf. on the Application of Scientific Methods in Archaeology, Helsinki, Finland, 20– 23 October 2015, pp. 32–47. Suomen arkeologinen seura.
- Papakosta V, Oras E, Isaksson S. 2019 Early pottery use across the Baltic – a comparative lipid residue study on Ertebølle and Narva ceramics from coastal hunter-gatherer sites in southern Scandinavia, northern Germany and Estonia. J. Archaeol. Sci. Rep. 24, 142–151. (doi:10.1016/j.jasrep.2019.01.003)
- Heron CP, Andersen S, Fischer A, Glykou A, Hartz S, Saul H, Steele V, Craig OE. 2013 Illuminating the Late Mesolithic: residue analysis of 'blubber' lamps from Northern Europe. Antiquity 87, 178–188. (doi:10.1017/ S0003598X00048705)
- Hartz S, Jöns H, Lübke H, Schmölcke U, Carnap-Bornheim (von) C, Heinrich D, Klooss S, Lüth F, Wolters S. 2014 Prehistoric settlements in the south-western Baltic sea and development of the regional Stone Age economy. Final report of the SINCOS-II-subproject 4. Bericht der Römisch-Germanischen Kommission 92, 77–210.
- Craig OE, Forster M, Andersen SH, Koch E, Crombé P, Milner NJ, Stern B, Bailey GN, Heron CP. 2007 Molecular and isotopic demonstration of the processing of aquatic products in northern European prehistoric pottery. *Archaeometry* 49, 135–152. (doi:10.1111/j. 1475-4754.2007.00292.x)
- Robson HK. 2015 Evaluating the change of consumption and culinary practices at the transition to agriculture: a multi-disciplinary approach from a Danish kitchen midden. York, UK: University of York.
- Kabaciński J, Terberger T. 2011 Pots and pikes at Dąbki 9, Koszalin district (Poland) – the early pottery on the Pomeranian coast. In *Early pottery in the Baltic – dating, origin and social context* (eds S Hartz, F Lüth, T Terberger), pp. 361–392. Frankfurt, Germany: Bericht der Römisch-Germanischen Kommission.

- Czekaj-Zastawny A, Kabaciński J, Terberger T, Ilkiewicz J. 2013 Relations of Mesolithic huntergatherers of Pomerania (Poland) with Neolithic cultures of central Europe. J. Field Archaeol. 38, 195–209. (doi:10.1179/0093469013Z. 00000000059)
- Czekaj-Zastawny A. 2015 Imported Danubian pottery in the Late Mesolithic context in Dąbki. In *The Dąbki site in Pomerania and the Neolithisation of the North European Iowlands* (c. 5000–3000 calBC) (eds J Kabaciński, S Hartz, DCM Raemaekers, T Terberger), pp. 219–231. Leidorf, Germany: Archäologie und Geschichte im Ostseeraum, Band 8. Rahden/ Westfälische.
- 40. Kotula A. 2015 Contacts and adaptation the early local pottery at Dąbki and its relation to neighbouring hunter-gatherer ceramics. In *The Dąbki site in Pomerania and the Neolithisation of the North European Lowlands (c. 5000–3000 calBC)* (eds J Kabaciński, S Hartz, DCM Raemaekers, T Terberger), pp. 175–202. Leidorf, Germany: Archäologie und Geschichte im Ostseeraum, Band 8. Rahden/Westfälische.
- Piličiauskas G, Skipitytė R, Heron CP. 2018 Mityba Lietuvoje 4500–1200 cal BC maisto liekanų keramikoje bendrųjų mėginių izotopinių tyrimų duomenimis. *Lietuvos Archeologija* 44, 9–37. (doi:10.33918/25386514-045011)
- Piličiauskas G. 2002 Dubičių tipo gyvenvietės ir Neolitinė nemuno Kultūra pietų Lietuvoje. Lietuvos Archeologija 23, 107–136.
- Tkachou A. 2018 Early Neolithic pottery from western Belarus. Archaeologia BALTICA 25, 82–99. (doi:10.15181/ab.v25i0.1832)
- 44. Wawrusiewicz A. 2013 Ceramika typu Sokołówek na Podlasiu i jej znaczenie w rozwoju społeczności subneolitycznych Polski północno-wschodniej. *Studia i Materiały do Badań nad Neolitem i Wczesną Epoką Brązu na Mazowszu i Podlasiu* **III**, 5–24.
- Yazepenka IM. 2014 Pasieliščy niealitu i ranniaha pieryjadu epochi bronzy mižrečča Biarezinyi Dniapra. Mogilev, Belarus.
- Piličiauskas G *et al.* 2018 The Corded Ware culture in the Eastern Baltic: new evidence on chronology, diet, beaker, bone and flint tool function. *J. Archaeol. Sci. Rep.* 21, 538–552. (doi:10.1016/j.jasrep.2018.08.023)
- Craig OE *et al.* 2013 Earliest evidence for the use of pottery. *Nature* **496**, 351–354. (doi:10.1038/ nature12109)
- Lucquin A, Colonese AC, Farrell TFG, Craig OE. 2016 Utilising phytanic acid diastereomers for the characterisation of archaeological lipid residues in pottery samples. *Tetrahedron Lett.* 57, 703–707. (doi:10.1016/j.tetlet.2016.01.011)
- Matlova V, Roffet-Salque M, Pavlu I, Kyselka J, Sedlarova I, Filip V, Evershed RP. 2017 Defining pottery use and animal management at the Neolithic site of Bylany (Czech Republic). J. Archaeol. Sci. Rep. 14, 262–274. (doi:10.1016/ j.jasrep.2017.05.028)
- Salque M et al. 2012 New insights into the Early Neolithic economy and management of animals in Southern and Central Europe revealed using lipid residue analyses of pottery vessels. Anthropozoologica 47, 45–62. (doi:10. 5252/az2012n2a4)

- Salque M, Bogucki PI, Pyzel J, Sobkowiak-Tabaka I, Grygiel R, Szmyt M, Evershed RP. 2013 Earliest evidence for cheese making in the sixth millennium BC in Northern Europe. *Nature* 493, 522–525. (doi:10.1038/nature11698)
- 52. Roffet-Salque M, Evershed R. 2015 Shifting pottery use and animal management at Kopydłowo (Poland) traced through lipid residue analyses of pottery vessels. In Kopydłowo, stanowisko 6 Osady neolityczne z pogranicza Kujaw i Wielkopolski (eds A Marciniak, I Sobkowiak-Tabaka, M Bartkowiak, M Lisowski), pp. 133–142. Kraków, Poland: Wydawnictwo i Pracownia Archeologiczna Profil-Archeo.
- Fernandes R, Millard AR, Brabec M, Nadeau MJ, Grootes P. 2014 Food reconstruction using isotopic transferred signals (FRUITS): a Bayesian model for diet reconstruction. *PLoS ONE* 9, e87436. (doi:10.1371/journal.pone. 0087436)
- Craig OE, Allen RB, Thompson A, Stevens RE, Steele VJ, Heron CP. 2012 Distinguishing wild ruminant lipids by gas chromatography/ combustion/ isotope ratio mass spectrometry. *Rapid Commun. Mass Spectrom.* 26, 2359–2364. (doi:10.1002/rcm.6349)
- Dudd SN. 1999 Molecular and isotopic characterisation of animal fats in archaeological pottery. Bristol, UK: University of Bristol.
- Spangenberg JE, Jacomet S, Schibler J. 2006 Chemical analyses of organic residues in archaeological pottery from Arbon Bleiche 3, Switzerland – evidence for dairying in the late Neolithic. J. Archaeol. Sci. 33, 1–13. (doi:10. 1016/j.jas.2005.05.013)
- Spiteri CD. 2012 Pottery use at the transition to agriculture in the western Mediterranean: evidence from biomolecular and isotopic characterisation of organic residues in impressed/ Cardial ware vessels. York, UK: University of York.
- 58. Pääkkönen M, Evershed RP, Asplund H. In press. Compound-specific stable carbon isotope values of modern terrestrial and aquatic animals from the Baltic Sea and Finland as an aid to interpretations of the origins of fatty acids preserved in archaeological pottery. J. Nordic Archaeol. Sci.
- Wood SN. 2003 Thin plate regression splines. J. R. Stat. Soc. Series B Stat. Methodol. 65, 95–114.
- Evershed RP. 2008 Organic residue analysis in archaeology: the archaeological biomarker revolution. *Archaeometry* 50, 895–924. (doi:10. 1111/j.1475-4754.2008.00446.x)
- Cramp L, Evershed RP. 2014 Reconstructing aquatic resource exploitation in human prehistory using lipid biomarkers and stable isotopes. In *Treatise on Geochemistry, 2nd edition, volume 14* (eds HD Holland, KK Turekian), pp. 319–339. Oxford, UK: Elsevier.
- Hansel FA, Copley MS, Madureira LAS, Evershed RP. 2004 Thermally produced ω-(oalkylphenyl)alkanoic acids provide evidence for the processing of marine products in archaeological pottery vessels. *Tetrahedron Lett.* 45, 2999–3002. (doi:10.1016/j.tetlet.2004. 01.111)

- Admiraal M, Lucquin A, Tersch MV, Jordan PD, Craig OE. 2018 Investigating the function of prehistoric stone bowls and griddle stones in the Aleutian Islands by lipid residue analysis. *Quat. Res.* 91, 1–13. (doi:10.1017/qua.2018.83)
- Lucquin A et al. 2016 Ancient lipids document continuity in the use of early hunter–gatherer pottery through 9,000 years of Japanese prehistory. Proc. Natl Acad. Sci. USA 113, 3991–3996. (doi:10.1073/pnas.1522908113)
- Lucquin A et al. 2018 The impact of environmental change on the use of early pottery by East Asian hunter-gatherers. Proc. Natl Acad. Sci. USA 115, 7931–7936. (doi:10. 1073/pnas.1803782115)
- Gibbs K et al. 2017 Exploring the emergence of an 'aquatic' Neolithic in the Russian Far East: organic residue analysis of early hunter-gatherer pottery from Sakhalin Island. Antiquity 91, 1484–1500. (doi:10.15184/aqy.2017.183)
- Shoda S, Lucquin A, Ahn Jho, Hwang CJ, Craig OE. 2017 Pottery use by early Holocene huntergatherers of the Korean peninsula closely linked with the exploitation of marine resources. *Quat. Sci. Rev.* **170**, 164–173. (doi:10.1016/j. quascirev.2017.06.032)
- Cramp LJE, Jones J, Sheridan A, Smyth J, Whelton H, Mulville J, Sharples N, Evershed RP. 2014 Immediate replacement of fishing with dairying by the earliest farmers of the Northeast Atlantic archipelagos. *Proc. R. Soc. B* 281, 20132372. (doi:10.1098/rspb.2013.2372)
- Enghoff IB. 1994 Fishing in Denmark during the Ertebølle period. *Int. J. Osteoarchaeol.* 4, 65–96. (doi:10.1002/oa.1390040203)
- Enghoff IB. 2011 Regionality and biotope exploitation in Danish Ertebølle and adjoining periods. Copenhagen, Denmark: Det Kongelige Danske Videnskabernes Selskab.
- Lõugas L. 2017 Mesolithic hunting and fishing in the coastal and terrestrial environments of the Eastern Baltic. In *The Oxford handbook of zooarchaeology* (eds U Albarella, H Russ, K Vickers, S Viner-Daniels), pp. 52–68. Oxford, UK: Oxford University Press.
- Ritchie KC. 2010 The Ertebølle Fisheries of Denmark, 5400–4000 BC. Madison, WI: University of Wisconsin–Madison. See http:// www.academia.edu/download/36149195/ KCRitchieDissertation.pdf.
- Bērziņš V. 2016 Fishing seasonality and techniques in Prehistory: why freshwater fish are special. *Archaeol. Baltica* 13, 37–42.
- Andersen SH. 2013 Tybrind Vig. Submerged Mesolithic settlements in Denmark. Moesgaard, Denmark: Jysk Arkæologisk Selskab.
- Andersen SH. 2000 'Køkkenmøddinger'(shell middens) in Denmark: a survey. Proc. Prehist. Soc. 66, 361–384. Cambridge, UK: Cambridge University Press. (doi:10.1017/ S0079497X00001857)
- Andersen SH. 2008 Shell middens («Køkkenmøddinger»): the Danish evidence. In *Early human impact on megamolluscs* (eds AT Antczak, R Cipriani), pp. 135–156. Oxford, UK: British Archaeological Reports.
- Copley MS, Berstan R, Dudd SN, Docherty G, Mukherjee AJ, Straker V, Payne S, Evershed RP. 2003 Direct chemical evidence for widespread

royalsocietypublishing.org/journal/rsos R. Soc. Open Sci. 7: 192016

dairying in prehistoric Britain. *Proc. Natl Acad. Sci. USA* **100**, 1524–1529. (doi:10.1073/pnas. 0335955100)

- Evershed RP, Dudd SN, Copley MS, Mutherjee A. 1993 Identification of animal fats via compound specific. *Documenta Praehistorica* 29, 73–96. (doi:10.4312/dp.29.7)
- Dudd SN, Evershed RP. 1998 Direct demonstration of milk as an element of archaeological economies. *Science* 282, 1478–1481. (doi:10. 1126/science.282.5393.1478)
- Hendy J *et al.* 2018 Ancient proteins from ceramic vessels at Çatalhöyük West reveal the hidden cuisine of early farmers. *Nat. Commun.* 9, 4064. (doi:10.1038/s41467-018-06335-6)
- Fernandes R, Eley Y, Brabec M, Lucquin A, Millard A, Craig OE. 2017 Reconstruction of prehistoric pottery use from fatty acid carbon isotope signatures using Bayesian inference. *Org. Geochem.* **117**, 31–42. (doi:10.1016/j. orggeochem.2017.11.014)
- Hellevang H, Aagaard P. 2015 Constraints on natural global atmospheric CO₂ fluxes from 1860 to 2010 using a simplified explicit forward model. *Sci. Rep.* 5, 17352. (doi:10.1038/ srep17352)
- Evershed RP *et al.* 2008 Earliest date for milk use in the Near East and southeastern Europe linked to cattle herding. *Nature* 455, 528–531. (doi:10.1038/nature07180)
- Rowley-Conwy P, Zeder M. 2014 Mesolithic domestic pigs at Rosenhof – or wild boar? A critical re-appraisal of ancient DNA and geometric morphometrics. *World Archaeol.* 46, 813–824. (doi:10.1080/00438243.2014.953704)
- Krause-Kyora B *et al.* 2013 Use of domesticated pigs by Mesolithic hunter-gatherers in northwestern Europe. *Nat. Commun.* 4, 2348. (doi:10.1038/ncomms3348)
- Evin A et al. 2014 Exploring the complexity of domestication: a response to Rowley-Conwy and Zeder. World Archaeol. 46, 825–834. (doi:10. 1080/00438243.2014.953711)
- Rowley-Conwy P, Zeder M. 2014 Wild boar or domestic pigs? Response to Evin *et al. World Archaeol.* 46, 835–840. (doi:10.1080/00438243. 2014.953712)
- Scheu A, Hartz S, Schmölcke U, Tresset A, Burger J, Bollongino R. 2008 Ancient DNA provides no evidence for independent domestication of cattle in Mesolithic Rosenhof, Northern Germany. J. Archaeol. Sci. 35, 1257–1264. (doi:10.1016/j.jas. 2007.08.012)

- Zvelebil M. 2006 Mobility, contact, and exchange in the Baltic Sea basin 6000–2000 BC. *J. Anthropol. Archaeol.* 25, 178–192. (doi:10. 1016/j.jaa.2005.11.003)
- Zvelebil M. 1998 Agricultural frontiers, Neolithic origins, and the transition to farming in the Baltic Basin. In *Harvesting the sea, farming the forest: the emergence of Neolithic societies in the Baltic region* (eds M Zvelebil, L Domańska, R Dennell), pp. 9–27. Sheffield, UK: Sheffield Academic Press.
- Hartz S, Heinrich D, Lübke H. 2002 Coastal farmers – the neolithisation of northernmost Germany. In *The Neolithisation of Denmark* (eds A Fischer, K Kristiansen), pp. 321–340. Sheffield, UK: Equinox.
- Hartz S, Lübke H, Terberger T. 2007 From fish and seal to sheep and cattle: new research into the process of neolithisation in northern Germany. Proc. Br. Acad. 144, 567–594. (doi:10.5871/bacad/9780197264140.003.0027)
- Dolukhanov PM. 1997 The Pleistocene-Holocene transition in Northern Eurasia: environmental changes and human adaptations. *Quat. Int.* 41/ 42, 181–191. (doi:10.1016/S1040-6182(96)00051-1)
- Piličiauskas G, Jankauskas R, Piličiauskienė G, Craig OE, Charlton S, Dupras T. 2017 The transition from foraging to farming (7000–500 cal BC) in the SE Baltic: a re-evaluation of chronological and palaeodietary evidence from human remains. J. Archaeol. Sci. Rep. 14, 530–542. (doi:10.1016/j.jasrep.2017.06.004)
- Colonese AC *et al.* 2017 New criteria for the molecular identification of cereal grains associated with archaeological artefacts. *Sci. Rep.* 7, 6633. (doi:10.1038/s41598-017-06390-x)
- Drieu L. 2017 Fabrication et usages des poteries durant le néolithique et la protohistoire en Europe: les apports de l'archéologie biomoléculaire. Nice, France: University Côte d'Azur.
- Zvelebil M. 1994 Plant use in the Mesolithic and its role in the transition to farming. *Proc. Prehistory Soc.* 60, 35–74. (doi:10.1017/ S0079497X00003388)
- Saul H, Madella M, Fischer A, Glykou A, Hartz S, Craig OE. 2013 Phytoliths in pottery reveal the use of spice in European prehistoric cuisine. *PLoS ONE* 8, e70583. (doi:1371/journal.pone. 0070583)
- Andersen SH. 2009 Ronæs Skov: Marinarkæologiske undersøgelser af en kystboplads fra Ertebølletid. Moesgaard, Denmark: Jysk Arkæologisk Selskab.

- Andersen SH, Malmros C. 1985 Madskorpe på ertebøllekar fra Tybrind Vig. Aarbøger for nordisk Oldkyndighed og Historie 1984, 78–95.
- Roffett-Salque M et al. 2015 Widespread exploitation of the honeybee by early Neolithic farmers. Nature 527, 226–230. (doi:10.1038/ nature15757)
- 102. Heron C, Craig OE, Forster M, Stern B, Andersen SH. 2007 Residue analysis of ceramics from prehistoric shell middens: initial investigations at Norsminde and Bjørnsholm. In *Shell middens in Atlantic Europe* (eds N Milner, OE Craig, GN Bailey), pp. 78–85. Oxford, UK: Oxbow.
- Drieu L, Peche-Quilichini K, Lachenal T, Regert M. 2018 Domestic activities and pottery use in the Iron Age Corsican settlement of Cuciurpula revealed by organic residue analysis. J. Archaeol. Sci. Rep. 19, 213–223. (doi:10.1016/j.jasrep. 2018.02.032)
- Eriksson G, Lõugas L, Zagorska I. 2003 Stone age hunter–fisher–gatherers at Zvejnieki, northern Latvia. *Before Farming* **2003**, 1–25. (doi:10.3828/bfarm.2003.1.2)
- Rosentau A *et al.* 2013 Stone Age settlement and Holocene shore displacement in the Narva-Luga Klint Bay area, eastern Gulf of Finland. *Boreas* 42, 912–931. (doi:10.1002/ rcm.6349)
- 106. Loze I. 1993 The Early Neolithic in Latvia: the Narva culture. *Acta Archaeol.* **63**, 119–140.
- Dunne J, Grillo KM, Casanova E, Whelton HL. 2018 Pastoralist foodways recorded in organic residues from pottery vessels of modern communities in Samburu, Kenya. J. Archaeol. Method Theory 26, 619–642. (doi:10.1007/ s10816-018-9384-0)
- Kelly RL. 2013 The lifeways of hunter-gatherers: the foraging spectrum. Cambridge, UK: Cambridge University Press.
- 109. Anderson SL. 2019 Ethnographic and archaeological perspectives on the use life of northwest Alaskan pottery. In *Ceramics in circumpolar prehistory: technology, lifeways and cuisine* (eds P Jordan, K Gibbs), pp. 128–151. Cambridge, UK: Cambridge University Press.
- Gron KJ, Sørensen L. 2018 Cultural and economic negotiation: a new perspective on the Neolithic transition of Southern Scandinavia. *Antiquity* 92, 958–974. (doi:10.15184/agy.2018.71)
- Dobres M-A, Hoffman CR. 1994 Social agency and the dynamics of prehistoric technology. J. Archaeol. Method Theory 1, 211–258. (doi:10. 1007/BF02231876)