
8b NK 3649.55 .M4 M3 1908



40016

TH CEE4

Digitized by the Internet Archive in 2016

# VOCABULARY OF MALAYSIAN BASKET-WORK: A STUDY IN THE W. L. ABBOTT COLLECTIONS

BY

### OTIS T. MASON


Head Curator, Department of Anthropology, U. S. National Museum

No. 1631.—From the Proceedings of the United States National Museum, Vol. XXXV, pages 1-51, with Plates I-XVII

Published November 7, 1908



Washington
Government Printing Office
1908



## VOCABULARY OF MALAYSIAN BASKET-WORK: A STUDY IN THE W. L. ABBOTT COLLECTIONS

BY

### OTIS T. MASON

Head Curator, Department of Anthropology, U. S. National Museum

No. 1631.—From the Proceedings of the United States National Museum, Vol. XXXV, pages 1-51, with Plates I-XVII

Published November 7, 1908



Washington Government Printing Office 1908

# VOCABULARY OF MALAYSIAN BASKETWORK: A STUDY IN THE W. L. ABBOTT COLLECTIONS.

#### By Otis T. Mason,

Head Curator, Department of Anthropology, U. S. National Museum.

#### INTRODUCTION.

This vocabulary is the result of studies in large collections of basketwork from the Andamans and Nicobars, the Peninsula of Malacca, Sumatra and the islands thereabout, and Borneo south of Sarawak, with the view of having a lucid nomenclature in describing the Abbott specimens more at length in a larger work. The collections were personally gathered and presented to the United States National Museum by Dr. William L. Abbott, of Philadelphia.

The Abbott collections are of greatest scientific value as types, because after studying the wants of the Museum he labeled each specimen carefully according to the latest requirements, and they come in the most opportune time to compare with the vast material now being sent from the Philippines. The Abbott collections also ally themselves with the textile handicrafts of Japan, China, the southeastern Asiatic states, and the islands of the Pacific.

The terms "basketry" and basketwork" are here taken to embrace all handicrafts used in the manufacture of Malaysian baskets proper and in other industries as well, in which the same technical processes occur. Later will be shown the varied and wide application of the terms.

The word Malaysia is preferred to Malaya, since the latter, as commonly used, is more restricted. The term also leaves room for the racial diversities known to exist from the Philippines to the Sunda Islands.

Plate I shows how different in form, structure, and technic the Malaysian basketwork is. The figures on the plate, beginning at the left, are first, a carrying basket (Cat. No. 232633, U.S.N.M.), in close oblique checker weaving, of pandanus. At the border the elements are turned down over a hoop and inwoven. The carrying zone is bound by two small stems run through the texture, forming a band

Malays: General brown people, in many subdivisions, ethnic and cultural.

Mincopi: Aborigines of Andaman Islands. Niasese: Of Nias Island, west of Sumatra.

Nicobarese. (See Shompeng.) Sakais: On the Malay Peninsula.

Sellungs: In Mergui Archipelago, west of Malay Peninsula. Semangs: An aboriginal people of Malacca Peninsula.

Shompeng: Aborigines of the Nicobar Islands.

#### VOCABULARY.

Abbreviations.—If they are to be used, the following rules are suggested: In bibliography, those adopted for the International Catalogue would be the best. For special basketry expedients the letter x may stand for an indefinite number, as in the sentence, "At the upsett, about the carrying band, and on the borders of burden baskets, x rows of close work are added for additional strength."

There would be no obscurity in putting ver., hor., dex., and sin. for vertical, horizontal, dextral, and sinistral, in describing the intricate technic of certain classes of basketwork. Also, in describing twilled work, the fractional formula may be employed, for example,

"under-two-over-one," could be  $\frac{2}{1}$ ; or hor.  $=\frac{\text{dex.}}{\sin}$  would mean "the horizontal splits all pass under the dextral and over the sinistral splits." Care should be taken to explain what is meant by an ab-

breviation and to have it signify always the same idea.

Dr. J. Lehmann reduces the whole nomenclature of loomless textiles (Geflechtsarten) to formulæ, in which Roman and Arabic numerals, capitals, and lower-case type, and Greek letters are employed to show at a glance the most intricate textures.

Added parts.—Include all attachments for adapting baskets to their specialties. The betel basket will have pockets for the different substances; at the bottom of the bolo basket will be a block of spongy wood to receive the point; the bird cage, the fish basket, the protector for hot food, will all be fitted for their several functions.

Ambong.—General Malay name for a carrying or burden basket. Awl.—The Malaysian basket-makers practice something like sewing and make hundreds of fine holes for the rattan filaments that do the work of thread. The holes are made with piercers (see Pierced work), but as the effect is produced by a thrust, with revolutions, the instruments will be described and illustrated under Drill. (See Plate IV.)

Backpad.—A smooth piece of spathe or bark sewed on the side of a burden basket that is worn against the naked back of the carrier. Though this type of basket has rounded body, the squared foot and

5

framework and the fixed backpad make it proper to speak of sides. (See Plate III.)

Bajus.—In Nias, jackets made of bark cloth, which see.

Bamboo skin.—The outer skin of young bamboo stems, when peeled off and properly cured, is used like spathe and bast for making hats and for other smooth textures.

Bamboo work.—To the natives of Malaysia, bamboo stems serve the double use of receptacles and as the basis and material for much basketry technic. Bamboo is the common name for the large tree-like grasses belonging to the genus Bambusa, of which more than thirty species are known. Some send up canes from their rhizomes 50 to 60 feet high in a single season. In others, one of the hollow internodes may reach a foot in diameter and more than 3 feet in length. The bamboo canes are employed for no end of uses in Malaysia, both whole and split. Masts, sails, mats, roofs, walls, floors, furniture, and the finest baskets are made from stems, leaves, and finely-shredded outer skin.

Bark cloth.—The bast, or inner bark, of Ficus bicuspis and other exogens is beaten into tapa, narrow strips of which form the harness for attaching the burden basket to the body of the carrier.

Barkwork.—The various uses of bark in the basket-making art—outer bark and inner bark of exogens, both natural and textilized. The large bracts of leaves and spathes of flowers and the green skin of bamboo stems do most excellent service in the making and fitting of receptacles. (See Tapa.) These substances are rounded with the grain as they grew on the plant or across the grain and wrapped about a mold. They are cut into large pieces, to be made into hats or into strips to be woven. (See Plate I.)

Basketwork.—The basket, in Malaysia as elsewhere, is a receptacle and a vehicle. The myriad utensils there performing these functions go by the general name of basketry. The numberless varieties of loomless handicrafts in flexile materials to be found in and on baskets may be grouped under the word "basketwork." These same processes in other associations may bear different names. In materials, Malaysian peoples would have barkwork, canework, leafwork, rootwork, spathework, and stemwork. Or, if necessary, one could speak of bamboo work, "ejoo" work (meaning the long, black, tough hairs on the wine palm), palm-leaf work, pandanus work, rattan work, and as many more kinds as there might be substances furnishing the chief material.

In all these operations there is the attempt to produce a utensil or to imitate its processes on or in something else. Looked at from the naturalist's point of view, all the things here in mind have structures and functions, and may be studied as specimens for scientific investigation. In structure, the objects are made of flexile, or flexible materials, into this, that, or the other; but one characteristic remains—the material is pliant and pliable and is used by bending it into place.

Another step in the structural history of textiles before reaching the functional stage, may be called the "technic," under which the material becomes a knot, a braid, a chain, a twine, a weft, a coil, a lacing—all done by hand, without loom or other substitute for handwork, and all assembled as contributors in that intricate composition called basketwork.

Under function, two things come to pass: The true basketwork multiplies its offices and becomes walls, floor, matting, and roof for the house; hat, shoe, garment, and adornment for the body; covering and offering for the dead; the minister of industries and decorative arts, where it is no longer receptacle nor vehicle. (See *Uses.*)

It is in this broad acceptation that the word basketwork is here used. Whatever processes have been absorbed by the basket-maker will be taken into consideration, no matter if they be employed elsewhere. Indeed, some of the prettiest examples of basketwork are to be found on shields, shafts of spears, hilts of edged weapons, and in personal ornaments. They also furnish motives for the carver and painter.

The term "Malaysian basketwork" will be made comprehensive enough to cover all textile work that is loomless. As one example among many, the bamboo stem is not basketwork, but (1) its joints are made into receptacles and vehicles; (2) basketwork will be put on them before they can be useful; and (3) the tough and flexible and beautiful outer surface renders a wide range of textile services. The same may be said of the pandanus and other leaves, which lend themselves to basketry, so everything made of them may be studied in basketwork.

Marsden (p. 55) says that baskets, "bronong baccole," are a considerable part of the furniture of a Sumatran house and the number is the token of the owner's wealth. In them his harvests of rice or pepper are gathered and brought home. They are made of slices of bamboo connected by means of split rattans, and are carried chiefly by the women, on the back, supported by a string or band across the forehead.

Bastwork.—(See Barkwork.)

Beading.—Ribbon-like strips of pretty material run into open basketwork, for decoration.

Bejuco.—Also Behuco. (See Calamus.)

Belaying.—The process thus named by sailors is used by the Abbott peoples as an ornamental knotwork on the borders of baskets, which seems to be the original meaning of overlaying. The Dyak basketmakers tuck the moving part under the passive parts in passing and

make a kind of false braid or knotwork. (See also Figure-of-8 work.) Captain Tozier calls it "overhand-knot in single strand."

Betel basket.—One of the forms of basketry on which the Malaysian craftswoman expends her utmost skill. Betel is chewed universally after the manner of tobacco. The quid is made up of betel nut, pepper leaf, and dry slaked lime. Marsden says (p. 74) that the "penang," or betel-nut tree, is in growth and appearance not unlike the cocoanut. The betel is the astringent seed of this palm (Areca catechu), about as large as a nutmeg. Large plantations are made of the "siri" (Piper betel), a creeping plant, whose leaf, of astrong aromatic flavor, they wrap about the nut, dip in powdered lime, and put into the mouth. The basket for holding all these and the utensils that belong with them is quite an exquisite affair, hung to the belt. (See figs. 31, 32.)

Bird Cage.—See Technic.

Body.—The part of a basket above the bottom, for which all other parts exist and to which they are attached. The materials, shapes, structural parts and their relations, technics, attachments, and decorations demand the closest study, inasmuch as they furnish the best means for classification. Okey speaks of the body as "sides." This is quite proper in Malaysia, since a large proportion of the baskets are attached to the person and have back and front and sides differentiated. Especial notice should be taken of the relations which added parts bear to the body. In some examples they are worked in when the body is forming; in others they are added afterwards. (See Carrying basket, Cover, Framework, Ornamentation, Rim, Technic, Upsett, Warp, Weaving, Weft.)

Cat. No. 221534, U.S.N.M., Plate II, is a burden basket from Siaba Bay, Nias Island, west of Sumatra, illustrating in an excellent man-

ner the diversified technic that may be connected with it.

1. The body is a cylinder of rattan in three forms and woven in three directions. The horizontal elements are thin hoops; the right obliques are slender splits latticed on the hoops half an inch apart and slightly inclined; the left obliques are the active uniting elements, being also slender splits, going inside the hoops and outside the right obliques, lying flat against the former and making a twist or curl around the latter each time one is passed. The lower portion of the body is in quite open work, but above the strengthening hoop the technic is as close as possible.

2. The attachments and accessory technics to the body of this specimen are many. (a) The foot is a hoop, whose overlapping ends are joined by wrapping and which is held on by a sewing in long stitches. (b) The framework consists of uprights of rattan splits doubled over the hoop of the carrying zone, lashed to the body and to the bottom by a series of Malay knotwork.

- 3. Carrying parts are the stout hoop on the body a few inches from the top, answering to a hoop on the inside, for backing, and all held to the body technic by a series of knots. On the two uprights that limit the back of the body are knotted loops, or grommets, for the carrying band of soft bark cloth.
- 4. Borderwork will always be a chief point of interest. In this example it consists of two half hoops of rattan fitted against the upper rim of the body, a thin piece of rattan laid over the joint, and all neatly bound with two sets of knots close together, their connecting splits prettily interwoven. In other examples three or more sets of knots produce broad bands of ornamental work by their interweaving.

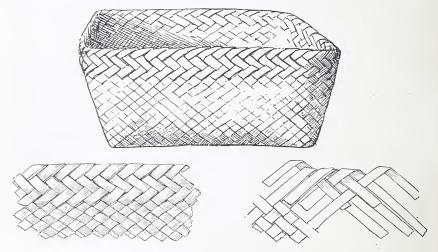


Fig. 1.—Close, oblique checkerwork with inwoven border, showing finished basket and detail of border.

Borderwork.—If the upper margin of the body technic in a basket be called "rim," borderwork will apply to that great variety of treatment bestowed by Malaysian basket-makers upon the margin, or rim. Some of the American Indian women were not far behind them.<sup>a</sup> It is the part receiving the most scrupulous care on account of strain and stress, but it offered to decorative motives their best opportunities. Here will be found braidwork, coiledwork, hoopwork, knotwork, and twinedwork. All at once the basket-maker is thinking how best to fasten off body technic at the rim; what technic shall the distinctive borderwork receive. Here terminates also the framework, here rests the cover, and how shall they all be harmonized. Practically, borders are checker, double-hoop, two-hoop, thin hoop, sloping shoulder, wrapped, moused, interlocking helical, and inwoven.

<sup>&</sup>lt;sup>a</sup> See Emmons, Mem. Amer. Mus. Nat. Hist., New York, 1903, III, Pt. 2.

Cat. No. 232672, U.S.N.M. (fig. 1.), is an example of oblique checkerwork in pandanus leaf, and the accompanying drawings show the detail of bending downward and tuck-in at the border.

The basket-maker has achieved two good results; she has given a neat and safe finish and, by turning checker into  $\frac{2}{2}$  twill, adds the ornamental feature of variety. There is no end of the ways in which the Malaysian basket-makers do their tucked borders. (See also Plates I, XVII, and figs. 2–6.

Cat. No. 244280, U.S.N.M. (fig. 2), shows an example of figure-of-8 borderwork on plain checker or in wicker. The borderwork movement of each split is seen in the upper drawing (a). The result

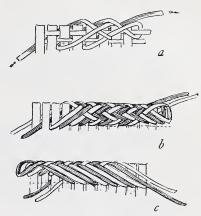


Fig. 2.—Figure-of-8 borderwork.

of using two splits of different colors is given in front (b) and back (c) view in the drawings.

Cat. No. 221538, U.S.N.M. (fig. 3), illustrates borderwork in which are combined a pretty braided effect on the upper margin with loops

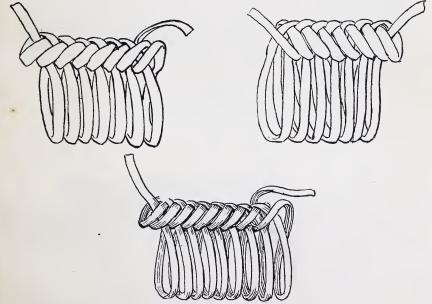


FIG. 3.-LOOPED AND BRAIDED BORDERWORK.

deep enough to take in several rows of body technic. This is often necessary not only for strength, but to cover up stiff, unsightly ends ever obtruding themselves in the bamboo and rattan country.

Cat. No. 232630, U.S.N.M. (fig. 4), is borderwork in which a row of stiff warps are turned down between two half hoops of rattan, the whole bound together by two series of Malay knotwork and the

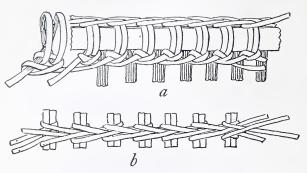


Fig. 4.—Borderwork concealing rough ends with hoops and knotwork.

ugly gap between the hoops covered by three rows of wrapped weft done in the tops of the turns in the Malay knots. The upper drawing (a) shows side view of the warps, hoops, knot series, and the covering of

the space between hoops. The lower (b) gives a top view of the three wrapped wefts so interlaced as to produce a three-strand braid

effect on the upper turns of the knots.

Cat. Nos. 221510, 221523, and 221513, U. S. N. M., brought together (fig. 5) to show the procedure from a simple turn in border to more complex forms without recourse to knotwork of any kind. It is wickerwork on warps in pairs. The borderwork in the upper drawing shows the bending down of one each pair to the right, the other to the left, skipping neighboring

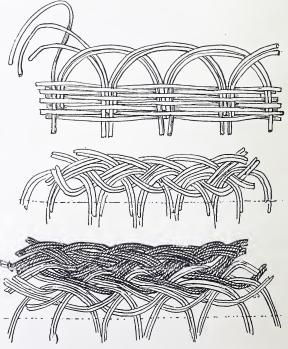


FIG. 5.—ENDS OF WARPS TURNED DOWN FOR BORDERWORK.

pair in each case and thrusting the ends into the wickerwork two warps away.

In the middle drawing this border serves as the basis of twined work among the bends of the warps, the separate elements of the twine being stems in pairs.

In the lower drawing it is braidwork among the bends and the stems are in twos and fours.

Cat. No. 221516, U.S.N.M., gives a border in braidwork without knotwork (fig. 6), in which three stems of rattan braid together in pairs, ab, ac, bc, over the bends of warps. Such combinations are found on ornamental baskets in wickerwork.

Bottomwork.—Malaysian basketry, though it varies greatly, finds its prime motive in the bottomwork, especially the burden baskets,

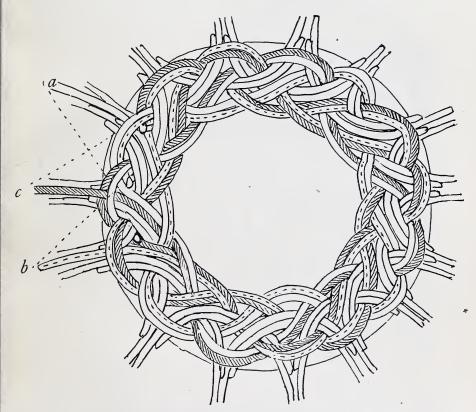


FIG. 6.—RATTAN STEMS BRAIDED IN PAIRS OVER BENT-DOWN WARPS.

with their square footing and framework for cylindrical and conical bodies. A deal of bottomwork is simplest checker or twilled work in what will be the stakes, the warp, the active elements in forming the body. Added to these will be the stiffening parts, the footing, the knotting, the sewing, and the staying parts, or accessories. The following varieties are easily distinguished:

- 1. Bottom and body in one indistinguishable.
- 2. Bottom in similar technic, much plainer.
- 3. Bottom elements all warps of sides.

- 4. Bottom bounded by upsett in different technic.
- 5. Bottom with foot.
- 6. Bottom separate and set in.
- 7. Bottom entirely movable.

Cat. No. 232636, U.S.N.M., is a type of bottom seen in a great number of Malaysian baskets (fig. 7). It consists of two series of thin splits latticed at right angles in their middles. They are held securely in place by a double row of boustrophic twinedwork forming the upsett, and also braced by single rows of twining crossed diagonally. The splits are then all bent up at right angles to become the warps

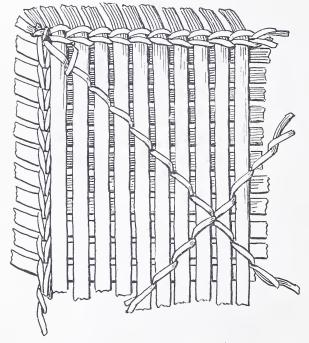


FIG. 7.—LATTICE BOTTOM, WITH TWINED UPSETT IN BOUSTROPH.

of the body, which is built up by various technics over a mold. (See *Molding*.)

Fig. 8 (Cat. No. 221513, U.S.N.M.) shows the bottom of a globular wicker basket. Fifteen rattan stems in groups of fives laid side by side are bent and laid on and under one another so that each stem will cross one from another group, all in place resembling curved spokes of an iron wheel. In this position they are held

together in pairs by two rows of wrapping about alternate crossings. Adjacent stems are then brought together in pairs and fastened with another double row of wrapping. Just outside of this the regular wickerwork begins, forming the upsett. The pairs of stems continue as warp up to the rim.

Boustrophic.—Applied to twined or other technic that does not pass round and round spirally, but back and forth dextrally and

sinistrally.

Braidwork.—Narrow fabric, in which three or more elements are interwoven, but there is no distinction between passive and active parts; all are pliant and active. The Malaysian women are wonderfully adept in making and applying it. Braidwork may be flat, like sennit, or round, or square. Braiding may be a part of general

technic, as in borders, or ready-made sennit or other braid may be an element in different kinds of weaving. (See figs. 9, 10, 11, 12.)

Brooms.—Made from fiber of coco palm by basket-making processes.

Bumban batu ("bemban," Skeat).—A large tough reed of dark color, growing on the hills of West Borneo. Used much in basket-making.

Burden basket.—A carrying basket for heavy loads. Usually supported on the body by means of a bark cloth band over the shoulders, like a knaps a ck. Sometimes the band goes across the breast and occasionally across the forehead. The burden baskets are the acme of the maker's art.

Calamus.—A genus of palms having over 80 species, in Asia, some in Australia and Africa. Slender, solid stems, sometimes 1 to 2 inches in diameter, growing to great lengths, clambering among the branches of trees by means of the hooked prickles on the stalks of their pinnate leaves. C. rotang, C. rudentum, C. verus, C. viminalis, and probably other Indian and Malaysian species are the source of the largely imported rattan canes used for the seats of chairs, and in

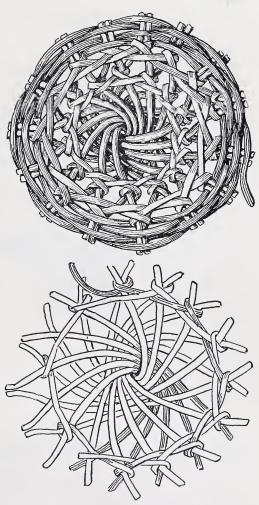


FIG. 8.—BOTTOM OF GLOBULAR WICKER BASKET,

their native countries for cables and a variety of other purposes. *C. montanus* is twisted into suspension bridges over the river Sikkim. *C. scipionum* is the thicker Malacca cane, imported from Singapore for walking sticks, and *C. australis* is the Loya cane, from Australia.

In the Abbott collections its versatility seems to have no limit. A basket with no rattan in its make-up is a rarity. Hoopwork, footing,

framework, borders, knotwork, and body technic are dependent on it. Its tough, glossy surface is split into delicate filaments to serve as thread for sewing borders, into active elements in weaving, like the "cane" for chair seats, and the carrying parts of baskets. From the study of Malaysian textiles, rattan will never be absent.



Fig. 9.—Braidwork in carrying zone of burden basket.

Carrying basket.—A name borne by a multitude of basket forms in Malaysia. Owing to the hot climate little clothing is worn, so special provision must be made for everything that is borne about—from the siri quid to the heaviest burden—including food and drink, clothing, implements,

weapons, and articles of commerce. For these, the burden basket must have capacity, strength, carrying parts, comfort, and resting parts. Maxima and minima—the greatest strength and room with

the least weight—seem to have been worked out by these primitive engineers. The abundant use of the triangle, the placing of a support where it is immediately needed, and protection of the

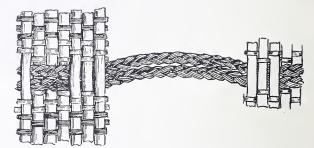


FIG. 10.—BRAIDWORK LOOPS FOR CARRYING BAND.

naked body could not be better looked after. Besides all the technic of ordinary baskets, there must be shoulder, head, and breast bands, backpads, framework, footing, strengthening parts, and stays. In

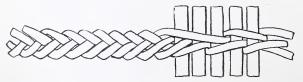


FIG. 11.—FOUR-STRAND BRAID IN CARRYING ZONE.

weaving the body of the burden basket the woman has this fact of carrying in mind. A few inches below the border she

makes the technic stronger on both sides of the space where the carrying band and strengthening parts go around. A wale of stouter material is inserted, the courses are forced closer together, more strands are added in the technic, and half hoops with proper backing are knotted on. In this glossary the space thus guarded and strengthened is spoken of as the "carrying zone" and the structural parts added, with the burden function in mind as the "carrying parts."

Fig. 11, from Cat. No. 244267, U.S.N.M., shows the common openwork of a rattan basket and the insertion in the carrying zone of four rows of twined weaving in twilled, boustrophic technic.

Fig. 13, from Cat. No. 232630, U.S.N.M., illustrates the strengthening of the carrying zone by hoops fastened on with cross-wrapping single knots. Above and below the hoops two rows of half hitches over alternate warps are intertwined.

Figs. 9-12 (Cat. Nos. 244284, 244267, 244286, U.S.N.M.), illus-

trate the ingenious ways in which the strengthening technic in the carrying zone may, when new duties demand, be braided away

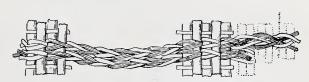


Fig. 12.—Braids in two colors in carrying zone.

from the texture to form handles or to become loops about the carrying bands. In fig. 10 there are two rows of 3-strand braid which form the loops. In fig. 11 is a compact single 4-strand braid. In fig. 12 there are two rows of 4-strand braid. All of these are designed to function in the same way.

Plate III represents a six-sided carrying basket (Cat. No. 221504, U.S.N.M.) from Pagi Islands, Mentawi Group, west of Sumatra. It shows the smooth pad of bast for the carrier's naked back; the headband of soft bark for supporting the load; the zone of strong, double hoopwork, to strengthen the basket at its point of greatest strain. In

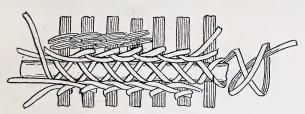


FIG. 13.—CARRYING ZONE STRENGTHENED BY HOOPWORK.

other baskets there is a great diversity of expedients to accomplish this end. In this specimen no sling of split passes from the carrying loops to be knotted under

the bottom, that strain being relieved by the six uprights bounding the sides and brought together to form the foot. This is a fine specimen of hexagon weave and of a hoopwork border.

Carrying parts, carrying zone.—(See Carrying basket.)

Chainwork.—A technic in a single element, resembling chain stitching in needlework. It finds its nearest relative with wrapped weaving.

Check.—Where two elements cross each other. (See also Decussation.)

Checkerwork.—Basketwork in which the crossing elements are equally flexible and the checks are rectangular. It may be open or

close, vertical, or oblique. (See figs. 1, 7, 14, 16.)

Fig. 14, from Rumpin River, Pahang (Cat. No. 219966, U.S.N.M.), and Plate I make plain what is meant by the term "close checkerwork," both in upright and oblique technic. The only difference between them and open checkerwork is in spacing and not in method. In the Malaysian area the basket-makers produce all sorts of fanciful shapes in checker by folding back the strips.

Chevron.—V-shape technic in which two or more colored lines meet

at an angle. (Compare *Herringbone* and *Zigzag*.)

Chinking.—Soft materials between hard stems and soft technic. Seen in the bottoms and upsetting of many Abbott baskets, to protect delicate work.




FIG 14.—UPRIGHT (a) AND OBLIQUE (b) CHECKERWORK.

Classification.—(See Structural parts and Technic.) The parts of basketwork in Malaysia are so numerous and varied, their technical processes so diversified and associated, and the uses of the products are so multiplied, that classification is difficult for the whole fabric. A division by materials, function, bottom, body, framework, carrying parts, decoration, or technical processes must end there. A bark gutta tub will be a regular museum of added knotwork and a paddy basket a wonderful study in braiding.

Coiled basketry.—Basketwork in which a foundation of hard or soft material, arranged in a flat, cylindrical, or conic spiral, is held together by means of over-and-over sewing or wrapping. In the Abbott collections, owing to the abundance and fitness of rattan, the single-rod foundation is far the most common kind, and beautiful examples are seen. The fineness of close coiling depends on the

number of turns to the inch.

Fig. 15 (Cat. No. 216279, U.S.N.M.) illustrates the most popular method of coiled work in Malaysian basketry. The rattan and its allies are so abundant and so well adapted that there is no need of the many kinds of coiled work seen in America. The upper drawing (a) shows a portion of a coiled basket near the rim; the middle drawing (b) is a diagram of the technic; the lower figure (c) explains the beginning at the bottom. It is the single-rod coil throughout and the border is finished off with a single split wound on the rim between the turns of the active part.

Color.—Malaysian basketry does not abound in bright colors. Living on the shady side of the forests, the women's textile work is not brilliant. Beautiful effects come from different woods, from aging, from native dyes, and from trade colors. It may be also that the motives for color are lacking. (See Jernung.)

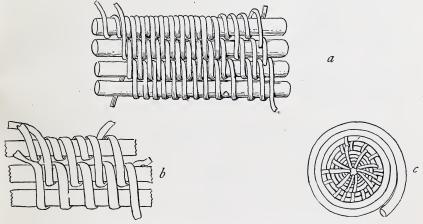


FIG. 15.—Coiled basket, single-rod foundation, spiral bottom.

Cover.—That part of the basket which closes the receptacle. What might be termed coverwork is here in mind, and the crude, primitive ways of building up a shoulder and fitting the cap are interesting. (See Plates I, V, VI, XII, XIV.)

Crossed warp.—Two sets of passive parts cross each other at an angle, as in hexagonal technic. They may be latticed or intertwined. Examples will show.

Curlwork.—Especially in pandanus leafwork, the overlying strips are curled, to produce relief effects. (See fig. 16, and Plate II.)

Cycloidwork.—One or more stems bent round and round by cycloidal movement. The separate turns may be free or interlocked. Used in decorative foots, borders, covers, etc. (See fig. 33, and Plate XIV.)

Decoration.—(See Ornamentation.)

Decussation.—Crossing of warps at an acute angle. (See Check.) Design.—Figure or pattern in the ornamentation of basketry. Not to be confounded with symbol.

Dextral.—Applied to the elements of basketwork that lean toward the right. (See Horizontal, Sinistral, and Vertical.) Common in Malaysian basketry.

Diagonalwork.—Passing the active elements over two or more warps, but not the same in adjoining rows. (See Twilledwork.)

Diaper.—A surface decoration produced by the technic showing a pattern by the crossing of the elements. The refinement of twilledwork.

Drill.—For the delicate sewing which is seen most abundantly on the borders of carrying baskets, the very fine holes are made through




FIG. 16.—CURLED WORK IN PANDANUS LEAF.

bamboo, rattan, and other hard materials with long pointed drills made from old files. The point of the drill is drawn out almost needle-like, while the angular form of body is preserved. Plate IV shows a few varieties and also blunt prickers in monkey bone and in iron. (See *Pricker*.)

On the top row of Plate IV are basket-makers' drills, or awls (Cat. Nos. 249051–249054, U.S.N.M.), "simbal," of the Dyaks of Bayu and

Gray, Sempang River, West Borneo. In sewing the borders, footings, and other parts of baskets with finely split rattan, holes must be drilled through hoops and other woodwork. The "simbal" is just the tool, not a needle nor an awl precisely, but a very fine drill, the blade made of an old file usually, and quadrilateral to the very tip.

On the lower part of Plate IV are the so-called prickers (Cat. Nos. 249049, 249050, U.S.N.M.), "pemudat," of the Dyaks of Bayu, Sempang River, West Borneo. The first specimen is made of iron; the latter of orang bone. This implement is used to pass between the elements of a finished texture, in order to open the way for weaving backward or overlaying as in the "mad weave."

Plate V shows an elegant old piece of twilled basketwork (Cat. No. 249413, U.S.N.M.) from Dyaks of Gray, West Borneo, introduced here to illustrate the use of the fine drills, but possessing many noteworthy characters. Among them especial attention is called to the

arabesque ornament in red diaper twill all over the body and the cover; the "hook-and-eye" work, the broad shoulder, the fine sewing, and the neat hoopwork at the border; and the same processes in the margin of the cover.

Ejoo.—A fiber compassing the stems of the kabun palm in Sumatra and seemingly bound on by thicker fiber or twigs, of which the Malays make pens for writing. It resembles coarse black horsehair and is used, among other purposes, for making ropes and mixing with mortar. (Marsden, p. 77.)

Embroidery.—Textile ornament added to the surface after the basket technic is finished. Usually it is false embroidery, which ap-

pears to have been added, but is really done with the weaving.

Ends.—On the rim of a basket the fastening of the ends of technic elements receives a vast deal of attention. They are cut off flush, merely turned back and inwoven, or, to give finish, change the technic altogether. It is a part that must never be overlooked. (See also Borderwork and Rim.)

Fagoting.—Same as hemstitching, or the gathering two or more warp threads into a bundle by wrapping.

False braid.—An appearance of braidwork very common in basketwork, made with a single strand or split, in what is called ball stitch, or racking seizing. (See Seizing.)

False embroidery.—An appearance given in basket-making by wrapping the strands that show on the outside of the structure with colored material.

Fiber.—Any flexible substance composed of filaments. Malaysia abounds in such material of the best quality.

Figure-of-8.—One of the technic movements in Malaysian basketwork by which the active element, either as principal or as bond, resembles at each bout the figure 8. In uniting coiledwork it may be clear, hitched above, hitched below, or twisted.

Filament.—Any delicate fiber used in basketwork. The sewing on the borders of Dyak burden baskets is done with filaments of rattan.

Fire fan.—The Nicobarese produce fans for fire-making from the sheathing petioles of palm trees. (Kloss, Andamans and Nicobars, p. 48.)

Flat spiral.—The form of coiled work seen in basket covers, wherein the result is a flat surface.

Folding.—In pandanus and other soft leafwork the Malaysian basket-makers produce ornamental effects on the surface by folding back the strips or by curling the edges, making the checks stand up.

Fig. 16 (Cat. No. 219975, U.S.N.M.) is a good example of what, for a better term, is here called "folding," and sometimes "curling" or "twisting." In pandanus leafwork it is often desirable to have the inside and the outside of a basket both smooth; then the strips

are doubled, just as they are in the basketwork of our southern Indians. In such baskets, for pretty effects, the Malaysian women, at the proper intervals fold back the active pandanus strips like a coat collar. In some examples of the mad weave (Plate XII) the patterns are quite intricate. (See *Curlwork* and *Twistwork*.)

Foot.—The part of a basket for resting on the ground. The foot may be, as in the baskets of commerce, a part of the body technic or something quite different. In the latter case it is usually hoopwork, angular or rounded. It is really interesting to note how the makers have struggled with this problem of footings. They are in rattan, bamboo, or hardwood. The rattan stem is soft inside and tough as

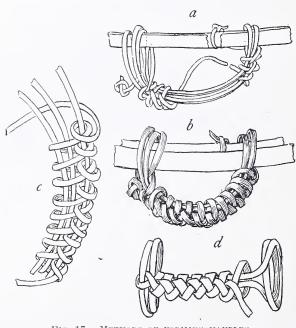


FIG. 17.—METHODS OF FORMING HANDLES.

leather on the outside. You have merely to cut out a miter and bend the stem at the proper place and the thing is done. (See Plates I, II.)

Form.—This has reference to outer shape of the finished basket or other product of basketwork. The clear and ready comprehension the reader is the safest guide giving names forms in basketry. Malaysian The women excel in

both the practical and ornamental forms of their baskets. Economy has been worked out especially in the shapes of the burden baskets.

Framework.—Malaysian baskets are often made of such thin materials that additional support has to be given by framework. This consists of foot, uprights, and borderwork, which will be separately described. An interesting fact in the study of the division of labor is that the soft, textile parts of the basket are said to be made by women; the framework falls to the men.

Plate VI shows a basket from the Dyaks, West Borneo, which may be called a perfect specimen (Cat. No. 249407, U.S.N.M.) of Malaysian basket, on account of the framework and its relations with other parts. If it were removed it is doubtful whether the basket would

stand alone. Its capacity is almost that of half a flour barrel. Everywhere proportion and beauty are united with strength and utility.

Frap.—To bind parts of a basket together, in order to strengthen the structure.

Furcated.—Said of the elements of basketry that are intentionally and symmetrically split a part of their length. The rattan lends itself willingly to such treatment.

Fyke.—An ever-set, detaining trap; a cage-pound for fish. (See Hugh M. Smith on The Fyke Nets, etc.)

Grommet.—A ring of stem or split made by crossing it and then laying or twisting the long end round the ring three times and neatly tucking in the end.

Handle.—Part of basket employed in carrying it in the hands. This is not common. In going through the jungle the hands are needed for other purposes. The basket is supported from the belt, the breast, the shoulders, or from the front of the head. Modern influences are creeping in and putting bails of rattan on some specimens. (See Carrying parts.)

Fig. 17 (Cat. No. 221534, U.S.N.M.) shows the ease with which a long thin split may become a grommet, a loop, a handle. Drawing a would be the coarsest form of loop for suspending a basket or guiding a carrying strap, the split being wrapped a few times back and forth and bound by half hitches. It might be on a border or on an upright, vertical, or horizontal. Drawings




FIG. 18.—PLAIN HEXAGONAL TECHNIC AND BORDER.

b and c are similar, but more neatly finished. Drawing d is in imitation of borderwork of the coiled type, the split at the same time forming chainstitchwork for a handle.

Helical coil.—That form of coil that would result from wrapping a wire about a cylinder. This is the method of coiled basket building in America, but it is greatly modified in Malaysia, as will appear in description.

Hemstitch.—Drawing warps together in groups of two or more and holding them by twined weaving.

Hens' nests.—Baskets, bag-shape and wide-meshed, for the hens to lay in, hang from the piles under Nicobarese houses. (Kloss, Andamans and Nicobars, p. 48.)

Herringbone.—Basketry technic in which chevron patterns are in parallel series.

Hexagonal work.—Basketwork in which dextral, sinistral, and horizontal splits or strips of equal width and flexibility are so intertwined as to produce hexagons in the checks. (See Plates III, VII, figs. 18, 19, 20, and Lehmann, figs. 48, 53, 54, 55.)

Cat. No. 221524, U.S.N.M., is an excellent specimen of hexagonal work. (Plate VII.) The plate shows a burden crate reminding one impressively of the California Indian cradles. Noteworthy are (a) the light, strong framework and border of rattan half stems bound together over the rim of the weaving all around and having the gap on the margin covered with a thin split; (b) the rhomb and triangle

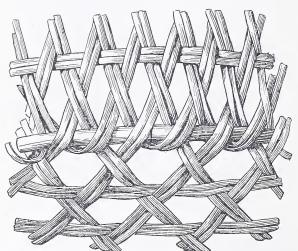


FIG. 19.—HEXAGONAL ELEMENTS IN PAIRS.

work in the footing, produced by different technic of the three elements; (c) the broad backing of bark; (d)strengthening the carrying parts with additional half stems, and (e) the head strap of tough bast. The multiplystructural ing of parts in Malaysian basketry and the diversity of technical process as compared with American bas-

kets are well illustrated in this specimen. If the horizontal splits be removed the other elements are latticed, the dextrals being outside. The horizontals bind all by passing outside of dextrals and inside of sinistrals. The obliques on the footing are not latticed, but closely woven, the horizontals crossing the intersections in pairs.

Cat. No. 237121, U.S.N.M., explains the crossing of parts in hexagon weaving (fig. 19). In this example the textile elements are in pairs. The introduction of a hoop for a horizontal split and doubling the number of uprights produces oblong pentagons.

Fig. 20, Cat. No. 221563, U.S.N.M., from an Abbott basket of Siaba Bay, Nias Island, illustrates another type of the hexagonal work, differing from Cat. No. 221524, Plate VII, in having the horizontals wide and thin hoops, while the obliques are slender splits.

Hitched work.—Technic in which the process called hitching is used. The brown race are the masters of it. The Malay knot, which

takes the place of nails, screws, pegs, etc., in holding the parts together, plays the whole gamut of uniting and decoration. (See *Knot*.)

Hook-and-eyework.—An ingenious method of uniting joints and fastening off ends in rattan, specially useful in making hoops and in fixing heavy borders. The rattan is whittled away, like the point of a quill pen, often many inches long, giving also a convenient shoulder. The thin point is drawn through a hole or about a border and caught down on the other side in the textile work. (See Plates II, III, V, VI, VII.)

Hoopwork.—The part played by hoops of wood in Malaysian basketwork is of great importance to the student of technology. In America it played a minor part with the Indians, but, on the other side of the Pacific, it entered into the bottom, body, stayings and strengthenings, footing, framework, carrying parts, and covers of baskets. Strictly speaking, a hoop is round, but, in this area, precisely the same technic is so often employed on angular forms that one may be pardoned for speaking of triangular, quadrangular,

hexagonal, and octagonal hoops, or of their incurved sides and pinched corners.

Hoops in the Abbott basketwork are in the whole stems, sliped stems, half stems, splits, strips of different thickness, in rattan or other tough elastic wood, as the exigencies demand. The joinings of the ends may be splicing of most kinds known to mechanics, though the hooked splice of common barrels does not ap-

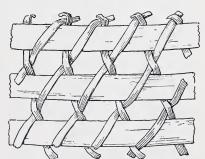


Fig. 20.—Hexagonal technic with wide Horizontals.

pear. But there are others quite to the manner born, such as hook-andeye splice, knotted, sewed, and pegged splices. The figures and plates will show how ingenious these practical basket-makers have been in putting their hoops at the right places to strengthen the basket without greatly increasing the weight; in combining angular bottoms with rounded bodies; in providing stable attachments for the loops, knotwork, strengthenings, and headbands of the carrying parts.

Plate VIII shows several structural and technical characters (Cat. No. 221546, U.S.N.M.) of hoopwork and reveals a diversity in other forms of handiwork worth noticing, such as the square bottom becoming the rounded body, the mixture of twined and wicker weaving, the strengthening of the texture at the carrying zone, the multiplication of hoops about the border, the shaping, splicing, adjusting, drilling and attaching of hoops, the loops and adjustments of the carrying band. (See *Joinerwork*.)

Horizontal.—Term applied to the level elements in hexagonal and other technic lying in three or more directions.

Hurdle.—A very coarse form of basketwork in brush and cane fences, on land or in water, for hunting or fishing.

Impacted.—Driven close together. Not common in Abbott baskets. Inset.—A structural part made separately and set into the structure. The funnels of fish traps and the ends of cylindrical baskets are so treated.

Interlacing.—The crossing and twining of parts.

Interrupted coil.—Work in which the active split is wrapped about the passive part for a space and then caught under the foundation below. Decorative figures are made in this manner. (See fig. 26.)

Interstices.—Open spaces left in basketwork.

Inweave.—To weave a pattern into the texture of a basket, to interweave, intertwine. Ends are bent down and inwoven.

Jernung.—Red stain resembling lacquer, applied to Dyak baskets, sword-sheaths, blowgun-dart cases, etc., in West Borneo. It is made by boiling the fruit of a small species of rattan and smearing the jelly on the surface, where it dries with a smooth finish.

Joinerwork.—That portion of basketwork which deals with solid wood and is done with tools. Usually wrought by men. It includes making hoops, uprights, solid rims, covers, staying, and bracing. Miters, kerfs, carving, and whittling demand the joiner's skill. The American craftswoman gives strength and rigidity to her texture in the weaving; but here lightness is most desirable and strength comes through wise joinerwork. In making joints with his somewhat intractable materials and most primitive tools the artisan is not able to conceal his work and leaves ugly gaps. To remedy this is the motive of much ingenious knotwork and braidwork. (See Plates I, II, III, V, VI, VII, VIII, XIV.)

Kabun palm.—The wine palm of the coast. The black, hairlike fiber, "ejoo," is used for string on Banka Islands.

Kain.—Cloth passed around the loins and between the legs. Worn by Indonesians of Malaysia and Malays.

Kajang.—Pandanus roof-mat. Every Malay boat and every Chinese sampan uses them. One of the most widely spread and useful things in Malaysia.

Kawin.—Rotan kawin. A small, very flexible rattan, growing in the hills of West Borneo, of which one of the weaves in the trident spear heads, serapang, is done.

Kerf.—A notch cut out of rattan or other stem so as to permit it to bend at an angle. In footing on burden baskets, the corners, made of rattan stem, have kerfed miters. The material is then bent to form triangles, rectangles, or polygons.

Keyed lattice.—Latticework in which the crossed passive parts are held in place by bending in and out between them stiff strips. (See Lehmann, figs. 65-68.)

Knives.—(See Tools.)

Knotwork.—The structure, successions, and series of knots are of immense account to the student of Malaysian basketwork. In speaking of them the illustrations and names given under the word "knot" in the Standard Dictionary should be used. In some cases the native

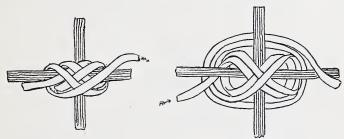


FIG. 21.—OVERHAND KNOT IN SINGLE STRAND.

name would be desirable.<sup>a</sup> The knots found on basketwork by Lehmann are: Overhand, simple knot, in several variations; weaver's knot, several positions; single bow knot; double bow knot; carrick bend; square knot; slip knot, Flemish bend; figure-of-8 knot; and clove hitch. The two-round turn and two-half-hitch knot, extremely

common in Malaysia, and here called Malay knot, or hitch, must be added.

Knots may be named after their technic and after their functions. There are single knots of any kind or series of knots or knots in a single series; they may be in the texture or superadded; for use or for ornamentation; in the middle of a strand, at the ends of a strand, the tying together of the two ends, or the joining of an end to a bend or middle; there are binding knots, sewing knots, slip knots, nooses, snares, trap knots, net knots, and covering knots to hide ugly splices, corners, rims,

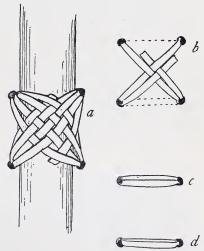


Fig. 22.—Ornamental knotwork on shields,

and joints. Of the covering variety, the overhand knot in single strand, hiding the tops of the little posts at the margin of carrying baskets, deserves special notice. (See fig. 21.)

Fig. 22 shows a species of knotwork, in single splits, seen on shields as well as baskets, to hold parts together and be ornamental. Four

<sup>&</sup>lt;sup>a</sup> See Stokes, in Mem. Bernice Pauahi Bishop Museum, 11, pp. 105-162.

holes are bored in the cover of the shield beside the frame, and the binding material is passed back and forth through them, crossing the frame piece diagonally on the outside, so as to form plain weav-

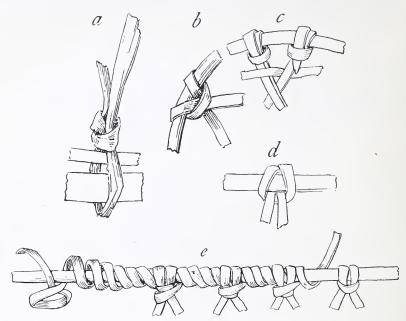


FIG. 23.—SINGLE KNOTS IN MALAYSIAN BASKETWORK.

ing (a and b). On the back, the binding passes horizontally (c and d).

Fig. 23, a (Cat. No. 221563, U.S.N.M.), illustrates how the single bowknot is often used in attaching the ends of the bark headband to the carrying parts of a burden basket; while b, c, and d illustrate

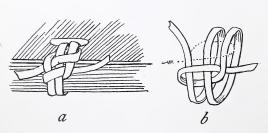


FIG. 24.—ROUND TURNS AND HALF HITCHES IN A WOODEN CRADLE.

the appearance of the double half hitch on borders. In drawing e (Cat. No. 221504, U.S.N.M.) the loops in d are finished off by a single wrapping of the whole border with splits.

Fig. 24, *a* (Cat. No. 221524, U.S.N.M.), is made up of two round

turns and two half hitches, as the knot appears in joining the parts of a wooden cradle, the active part working toward the right. In b the knot is dissected.

Fig. 25, a, b, c, d (Cat. No. 221504, U.S.N.M.), illustrates the tying of far the most common knot in all Malaysia. Inasmuch as

industrial products there are usually made up and are scarcely ever in the whole piece, and, moreover, since nails, screws, and rivets and the like are not suitable to bamboo and rattan, the importance of this particular knot will be realized. Only the free end is needed in tying it. Usually it is found in sets or series, and in some cases four or five sets are woven into intricate and decorative effects. The first

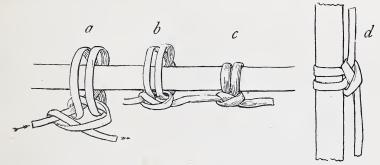


FIG. 25.—MALAY KNOTS-THE MOST COMMON IN BASKETRY OF MALAYSIA.

drawing (a) is the knot in the process of forming; in b the parts are drawn together; in c all is made fast, and in d a vertical example is shown, the active end of the split working downward.

Fig. 26, a and d (Cat. No. 237089, U.S.N.M.) and b and c (Cat. No. 237078, U.S.N.M.), illustrates a knotwork very common in the Abbott

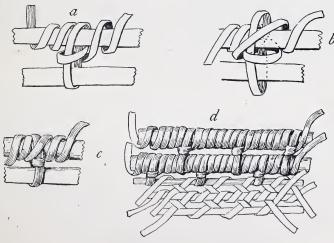


Fig. 26.—Mousing knots on borders.

Malaysian baskets, especially on borders. It is in the nature of what the sailors call "mousing," and reminds one of the script lower case "f." The process is susceptible of several varieties in the upright as well as in the horizontal portion of the knot. Lehmann's figs. 38, 39, and 44, Plate I, present three of these. In the drawings here shown the knots belong in a series of border wrappings, every seventh one

becoming a single mousing. In the drawings of fig. 26, a is the mousing knot in forming; b is another form; c shows the knot drawn tight, and d a section of the finished border of a basket in double lacing. (See Borderwork, Lacing, and Mousing.)

Fig. 27 (Cat. No. 237063, U.S.N.M.), a and b give two varieties of quite similar knotwork uniting two parts of a shield and to give orna-

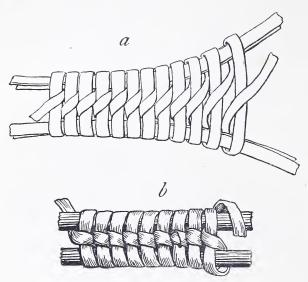


FIG. 27.—KNOTWORK ON MALAYSIAN SHIELDS.

ment. It is scarcely knotwork, since, if the passive parts were slipped out, the active part would no longer be tied. In the drawing a the active split passes (1) beupper hind the frame piece and forward, (2) downward in front of both, (3) around behind the lower frame piece leftward of (2), movement (4) is across (2) rightward and

backward to the starting point. In drawing b the movements of (1) and (2) are the same, but in (3) the active part is moved rightward and then leftward around to starting point.

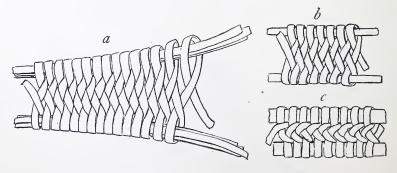


FIG. 28.—KNOTWORK AND BRAIDWORK UNITED.

Fig. 28, a, b, c are processes also on the shield (Cat. No. 237063, U.S.N.M.). The knotwork combines two movements, both half hitches, making pretty braid between. Drawing a should be compared with the same letter in fig. 27. The moving split makes a half hitch over the upper, then beneath the under warp, and moves up-

ward to repeat the process. Drawing b is the same over parallel warps and e is the same process over closely approaching warps.

Fig. 21 is the overhand knot in single strand, seen in wrapping kite strings on their sticks and the belaying of ropes on vessels. The simple form here shown will be seen in the slings that attach small bowlders to nets as weights. More complicated and ornate examples will be seen on the borders of burden baskets at the tops of the uprights which are a part of the framework.

Lacework.—The technic of both point and bobbin lace occurs in Eastern basketry. With a single element there may be two or more splits or stems moving side by side and these may at any moment become braidwork. The single-element type is found in cycloid

work.

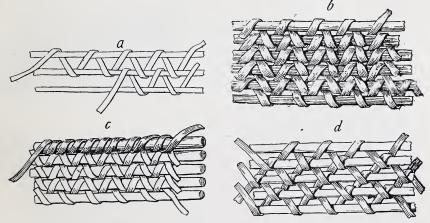


FIG. 29.—SINGLE LACING IN ENGANO BASKETWORK.

Lacing.—Coiled basketwork on the island of Engano imitates the technic often seen in the lining of hats throughout Malaysia. It is here called lacing, and may be single, as with one end of a shoe string, or double, as with both ends. In both cases the active part passes by a figure-of-8 movement. Fig. 29, a, b, c, d (Cat. Nos. 237079 and 237103, U.S.N.M.), show the single lacing. Drawing a gives the variety in which the zigzag movements of the active splits in adjoining rows are parallel; drawing b is the same finished; drawing c adds the wrapped border. In drawing d another variety of technic appears—the active split passes through the angles of the lacing below, the lacings from row to row interlocking at right angles.

Fig. 30, a, b, c, d (Cat. Nos. 237084, 237112, and 237081, U.S.N.M.), shows the double lacing. Drawing a gives the process, b is close double lacing, c is openwork with wrapped border, and d a closer example of the same. All of them give hexagonal effects in the meshes, the active parts going through the angles underneath.

Lattice.—Basketry technic in which the parts cross, but do not interlace. They are held in place by further treatment. The dextral and sinistral elements in hexagonal weaving may be latticed or interlaced. (See fig. 7.) Latticework may also be named from the ways of fastening it together, as twined lattice, wrapped lattice, etc.

Lay.—To cover by wrapping or winding. The sailor lays a rope with yarn. The Malay basket-maker often lays a grommet loop,

handle, or border neatly with fine splits.

Leafwork.—Includes products made from the whole leaf or the spathe and those from pandanus and other long, textile leaves cut into strips. The former serve as handy improvised vessels; the latter are wrought into endless varieties of form and technic.

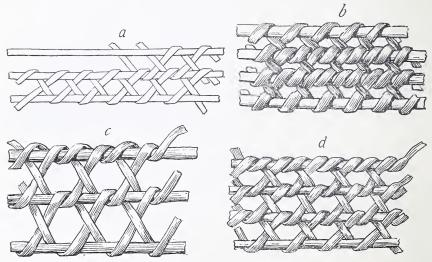


FIG. 30.—Double Lacing in Engano basketwork.

Plate XI (upper figure) is a basket (Cat. No. 211801, U.S.N.M.) of the Shompen tribe, Pulo Kunyi, west coast of Great Nicobar Island. It is 8 inches square and 6 inches high.

A single long palm leaf is wrapped on itself three-fold, to form square sides. Two small vines are run in and out through the leaf to hold the parts together and to form handles. The ends, which are joined underneath, support a large deciduous leaf which serves for the bottom of the basket. This is a rude and most primitive form of receptacle.

The lower figure on Plate XI is a boat-bailer (Cat. No. 176038, U.S.N.M.), from Trong, Lower Siam, made from a spathe, or leaf sheath, by folding the ends together, as in wrapping a bundle, and rolling up another part of the leaf to form a handle. The parts are joined together, as seen in the example, by sewing with a split of rat-

tan. Height, 9 inches. See also Plates IX, X, and XIV.

Left oblique.—Applied to textiles leaning toward the left hand from below upward. Seen in checker, twill, hexagon, octagon, and rhomb technic. Also called Sinistral.

Lengkar banon buoy.—Native name in Simalur of a basket for suspending a water vessel. (Cat. No. 216307, U.S.N.M.)

Loomless.—Name adopted for textile processes not carried on in looms. It includes awlwork, bark- and bastwork, basketwork, braidwork, featherwork, hoopwork, knitting, knotwork, lacework, leafwork, matwork, needlework, network, osierwork, quillwork, rattanwork, ropework, spathework, splitwork, stringwork, and threadwork.

The primitive hand, or loomless, textiles are at the foundation of artwork in several varieties, for example: Fingerwork, producing basketry and matting; stilettowork, producing embroidery; knotwork, producing netting; bobbinwork, producing pillow lace; crochetwork, producing hook fabrics; needlework, producing sewing, embroidery, and point lace; needles in sets, producing knitting; shuttlework leads to weaving on the loomwork series.

Luting.—The Malaysians lute their carved wooden buckets with gutta when they become cracked. The Jakuns employ also the wax from the honey of the wild bee.

Mad weave (Anyam gila).—A technic in strips of pandanus leaf worked in pairs, in three directions, so as to present the appearance of rhomb, cubes, and six-pointed stars in different lights. The work begins at the center of the bottom, proceeds outward to the border and upward to the rim, where the strips are turned back and worked under to the place of starting by means of a dull bodkin, called a pricker. Plate XII shows the bottom and the top of the mad weave—the rhomb decussations, the six-pointed stars, the cubic forms, the turning back at the borders for the double weave and figures made by curling are all shown. Some of the Sempang Malay mats appear to be thus woven; the prepared leaf strips are doubled over lengthwise and alternately inclose and go between the corresponding opposite double strip in the weave, instead of going first to one side and then the other—that is, in and out over the opposite strands.

Manila hemp.—(See Poolay.)

Mat.—A convenient name for basketwork not made into receptacles. From pandanus and like materials the Malaysian peoples make all sorts of things for household use. A mat acquires a multitude of names from its uses. (Kloss, Andamans and Nicobars, p. 48.)

Materials—This term includes all the substances that enter into Malaysian basketwork in its most liberal acceptation—mineral, vegetal, and animal; raw and prepared; native and commercial; root, stem, and leaves; filaments, strips, splits, half stems; "cane pith," spathes, and joints.

Miter.—To give angular forms to rattan hoops, they are kerfed at the proper places. More than that, though the people in their primitive state know not the use of the saw, still they manage to produce angular parts, even from hard woods, and cover ugly joints with knotwork. (See Kerf.)

Molding.—In the unfinished baskets sent by Doctor Abbott for study the body is being molded over a form. In the cylindrical pieces



FIG. 31.—PROCESS OF MAKING A BASKET OVER A WOODEN MOLD.

this may be a coil of bark or a round stick of wood to the outside of which four sharp strips of bamboo are lashed for shaping the bottom and starting the round body. For two conical specimens from West Borneo the molds are old baskets with a number of bamboo sticks lashed about them.

Fig. 31. (Cat. No. 244347, U.S. N.M.) shows the method of setting up the mold and beginning the work on a small, pretty siribasket from Lower Sakaiam River, Borneo. The interior mold is a cylindrical block of

wood, not necessarily perfect in form, since outer wrappings will remedy defects. At what are to be the angles of the bottom, strips of bamboo are set, the pointed ends being downward, and leaf or bast is tied about the outside. Before the mold is applied, the bottom is woven in checker or twill, from fine strips, all of which turn up for warps. The upsett is the connection between the square base and the

cylindrical mold. The body may be then completed in any style of technic.

Fig. 32. (Cat. No. 244354, U.S.N.M.) is a nearly completed siri basket in which the mold is based on a roll of very tough and rigid bark and the corners of the bottom are established on four strips of bamboo, the glossy sides outward. The elements of the bottom are turned up for warps and, in this specimen, the cylinder was but partly achieved, the corners only being rounded. The upsett is distinctly

patterned and the process of figuring the body is shown. The plain weaving might be replaced by endless varieties of technic.

Mousing.—In coiled basketwork, a double wrapping of the active part, resembling the sailor acceptation of the term. In its simplest forms it looks like the script letter f. (See fig. 26 and Lehmann, figs. 38, 39, 44.)

Movements.—The active parts of a technical process of the Malaysians move in general from left toward the right, while the civilized woman works toward the left. In this general process toward the right the Malaysian woman

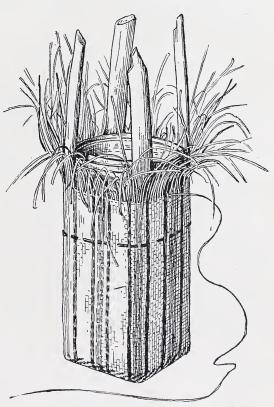


Fig. 32.—Process of making a basket over a mold of stiff bark.

makes subsidiary movements for each check or unit in the work. These may be spoken of as up or down, in or out (toward the worker or on the side away from the worker), inside or outside (referring to a receptacle), right side or wrong side (referring to the fabric); right or left, if horizontal, and right oblique or left oblique, if inclined; under, over, around, or through, to suit each case.

Needle.—The needle with an eye is not known in Malaysian basketwork, but needlework, or something resembling it, is very common and quite ornamental on basket borders. Holes are drilled through

the hoops and the sewing is done with fine filaments of rattan. (See *Drill*.)

Nibong.—A palm whose leaf sewed with rattan serves for a boat bailer. (Cat. No. 232680, U.S.N.M.)

Nipa.—A palm Nypa fruticans whose leaves are made by the Malays into coarse, strong "bikars," or sleeping mats.

Oblique technic.—A process that begins at one corner of a mat or other structure. In twills, hexagons, octagons, the elements that lean to the right are dextral, or right oblique; to the left, are sinistral, or left oblique.

Openwork.—Technics in which the parts are not close together. The results are slits, triangles, rectangles, rhombs, pentagons, octa-

gons, and irregular open spaces.

Ornamentation.—Artistic effects in basketwork. It includes the choice and association of a great variety of materials; the adoption of correct shapes and colors in the things made and their parts; in the refinement of technical processes—checker, twine, coil; diamond and scroll patterns in twill and color; in knotwork and braiding; in carving, overlaying, and embroidery. The body is the foundation and background of ornamentation.

Overhand.—The knotwork at the tops of uprights on basket borders covering the rim stays are in sailor language called overhand weaving in single strand. The strand may be stem, split, strip, string, or filament.

Overlaying.—In American basketry the term is applied to the process of laying a pretty straw on a tough fiber; but the Eastern women hide unattractive features with a charming variety in knotwork, braidwork, and sewings. Overlaying in Malaysia occurs rarely in the American sense.

Packing, or padding.—The insertion of soft material between hard joinerwork and delicate textile, to equalize the strain.

Pandanus.—Of many uses in Malaysian basketry. (See Haeckel, India and Ceylon, N. Y., 1883, p. 99.)

The pandanus (Pandanus odoratissimus) belongs to the most singular character of plants of the Tropics. It is closely allied to the palms, and is also called screw-palm, or, more improperly, screw-pine. The low cylindrical stem, which grows from 20 to 40 feet high, is twisted, and branched like a candelabrum; at the extremity of every branch grows a thick tuft of large sword-shape leaves similar to those of the dracena and the yucca. Some of the leaves are a light green, others a much darker hue; they are gracefully twisted, and their spiral arrangement around the stem gives it the appearance of a perfectly regular screw. From the base of every tuft hangs a cluster of white, deliciously fragrant flowers, or a large red fruit like the anona. But the plant's most remarkable feature is the slender adventitious roots, which give it the appearance of walking on stilts. A clump of pandanus trees offers a fantastic sight as the stems rise on their stilts above the lower shrubbery or stalk about over the rocks along the shore.

Parts of baskets.—Malaysian baskets are much more broken up into parts than American. In both areas there will be, in the plainest structures, such as mats, wallets, and checkerwork baskets, wrong side and right side, outside and inside, top, bottom, and sides. But the full-fledged carrying basket is a bewildering association of parts. A technic part or unit is the full movement of the active parts once. The result is one check, decussation, twill, stitch, twist, curl, bend, bight, hitch, coil, or knot. (See also under Structural parts.)

Pierced work.—Applied to all uses of the awl, or piercer, in basketwork. The abundant employment of wood brings sewing into this art, which is not done with the needle, but after the shoemaker's fashion, with a sharpened filament of rattan through holes pierced

with metal tools. (See Drill.)

Piña.—Delicate texture from pineapple leaf, Ananas ananas.

*Pinned work.*—The joining of palm, pandanus, and other leaves by pinning them with splinters of rigid material run in and out through them. (See Plates IX, X, XI.)

Plaiting.—Folding leaves like the plaiting in garments. To be

distinguished from braiding.

Plants.—The plants used in the Malaysian basketwork have not all been studied for native or scientific names. The best known are the bamboos, rattans, palms, and climbing ferns. (For Borneo, see Beccari, pp. 507-636; for the Philippines, E. D. Merrill.)

Ply.—To be used in speaking of flat surfaces, as 2-ply, 3-ply, and so on. Work in pandanus leaf, palm leaf, bamboo skin, spathe, or

bast may be thus made. Not to be confounded with Strand.

Poolay.—Filament of the pesang (Musa textilis). (Marsden's Sumatra, p. 146.) A tall perennial herb of the same genus as the banana. Manila hemp. When dressed it is of two qualities, finer for shawls, coarser for rope.

Pricker.—A tapering bone or piece of metal used in mad weave and other basketwork for inserting ends into the existing texture. (See Plate IV.)

Processes.—There are certain processes in basketwork that may be described, whose procedures are quite independent of the result. Among them are braiding, coiling, knotting, looming, matting, netting, omitting, sewing, spinning, twilling, and wrapping. These combine in all possible ways to their results.

Products.—The products of basketwork will be found under Uses of basketwork.

Rattan.—(See Calamus.)

Rhomboidal work.—Basketwork in pandanus leaf and other thin material in which the surface is made up of a series of rhombs or diamonds. Called also "Mad weave," which see.

Right oblique.—Same as dextral. Applied to the textile elements that lean to the right looking upward. Seen in twills, hexagonal, octagonal, and rhomb weaves.

Rim.—As distinguished from the added border, the rim of a basket is the upper edge of the special technic which constitutes the body. The ways in which the body elements are cut off, turned down and plicated, wrapped and fastened off give names to rims, their nature resulting from the work on the body—checker, twill, twine, etc.

Fig. 18 (Cat. No. 221521, U.S.N.M.) gives an idea of the way in which the long ends of oblique stems in hexagonal work are turned back and invoven to give variety to the texture.

Rotan sega.—The toughest of all rattans for basketwork—borders, carrying parts, sewing, strengthening, supporting. Planted extensively by Dyaks.

Sago palm.—Midribs are stripped and bolted together for shields in Nias. (Cat. No. 237214.)

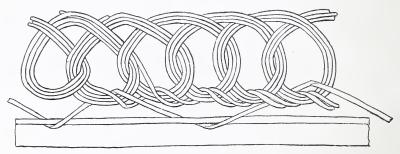


FIG. 33.—ACTIVE ELEMENTS IN SETS.

Sand paper.—Applied to various species of plants whose leaves have a siliceous surface and are used in polishing.

Sarong.—In Malaysia, a piece of woven stuff enveloping the body. Worn by both sexes.

Seizing.—The process or result of lashing the parts of basketwork together by turns of flexible material. To the sailor terms "round seizing," "throat seizing," and "racking seizing" the Abbott baskets add many other puzzling ways of joining the textile parts.

Sennit.—A convenient name to retain for flat braidwork, which may be used apart or worked into other technic. (See Braidwork.)

Serapang.—Trident fish spear, West Borneo. There are four sorts of "anyi" (weaving or braiding) on each serapang properly made and three kinds of rattan.

Sets.—The cycloidal curling of a single element is very common in Malaysia; but this element may be two, three, or more stems, splits, etc., that lie parallel in the work. They should be spoken of as single, double, triple, quadruple. In knotwork double or triple

sets of elements may all be functioned alike, or the knotworks may be in sets, as about the border of a siri basket. (See fig. 33.)

Sewing.—A convenient name for technic in basketry in which holes are pierced and slender filaments of rattan are used singly or in series for joining and for ornament. Seen on shields as well as baskets. On the latter it serves to hold the foot, the uprights, the border hoops together and in place. Many examples in the Abbott collection, especially from Borneo.

Fig. 34 (Cat. No. 221625, U.S.N.M.) illustrates the double sewing associated with imitation of twined weaving done on Malaysian

shields. In the drawing the dark split or stem is doubled in the middle and passed through the first hole in the shield. The two ends are then laced through the other holes, making a twine at each stitch. At the same time each end is twined a few times with another split that does not go through the holes in the shield excepting the first one.

Fig. 35 (Cat. No. 237061, U.S.N.M.) is of the same type, but two outside splits are twisted in, making a three-strand twine.

Shoulder.—The rim of a basket fitted to receive a close cover. (See Cover.)

Sides.—The English and American makers call the body of a basket "sides." The sides of a Malaysian basket may be quite distinct or all alike. The latter may be three-sided, four-sided, or many-sided, depending on the shape of the framework.

Single.—Term applied to that variety of technic in which there is no passive part or foundation, and one active, moving element or set of elements. Examples of such basketwork are to be seen in America, but they are not

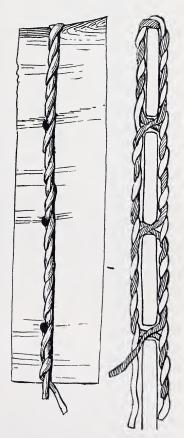


FIG. 34.—DOUBLE SEWING ON SHIELD.

classed apart. (See figs. 42 and 100 of Aboriginal American Basketry.) In Malaysia the long, rigid, and elastic stems render it possible to make wider excursions of technic. The word "single" does not necessarily mean one stem, for there may be several side by side, as shown in the illustrations; but they are all doing active service and all performing the self-same motions, curving and interlocking. (See Plate XIII.)

Plate XIV (Cat. No. 221525, U.S.N.M.) is a good example of the interlocking cycloid, with three stems cooperating, the dropping out of a stem and another taking the place while the motive goes on. This plate shows the technic in position. It is a carrying basket from Sikakap Strait, Pagi Islands, west of Sumatra. The body is a single piece of spathe or inner bark rolled into the form of an inverted cone. On the top the technic shown in the drawing is in place. It was made independently of the basket and sewed on afterwards with

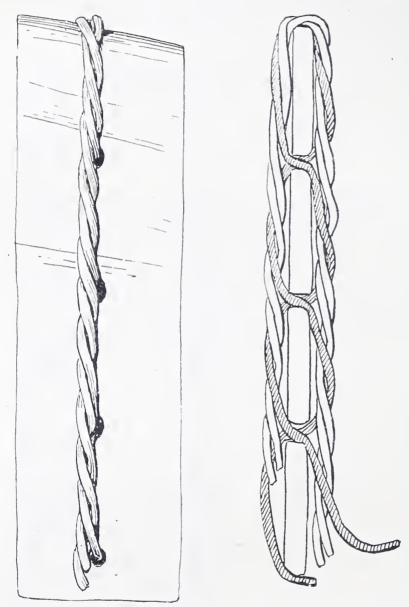


FIG. 35.—SEWING FORMING 3-STRAND TWINE.

a split of the same material. The bottom is of wood, set in. The hoops at the top and bottom are in pairs and are held in place by single rows of the Malay knotwork. The running of splits in and out and the knots tied on the edges of the bark are to be noted.

Cat. No. 247749, U.S.N.M., Plate XIII, may be called a burden crate, with bowed framework, back of bast and sides of rattan in single technic element, one-stem and two-stem, forming interlocking cycloids. The shape should be compared with that of California cradles. Sinistral.—See (Left oblique.)

Skewer.—A strip of bamboo or hardwood sharpened at both ends and thrust into a texture to stiffen it.

Slath.—In English basketwork, two rods or splits used to hold together and in place the bottom sticks at the beginning of a round basket (Okey). Malaysian baskets start differently. (See Bottomwork.)

Spathework.—(See Leafwork.)

Spiral.—This term may be used in describing much Malaysian textile work, for ornamentation as well as for use. There may be flat, conical, or cylindrical spiral.

Splicework.—Methods employed in Malaysian basketwork for uniting the ends of two pieces of wood or the two ends of a hoop. Where applicable the usual names of splices given by mechanics may serve, as halving, lap splice, dovetail, scarfed joint, fished joint, ship lap. The hook splice of the barrel hoop does not appear; but, owing to the wonderful qualities of rattan, some new forms occur, as the hookand-eye splice, loop splice, sewed splice, pinned splice.

Split.—One of the parts into which a rattan or other stem is divided for textile work after it has been gauged and shaved. Preferred to splint. Splitwork will be any kind of technic in which splits are

the materials.

Stay.—In Malaysian basketwork, something on the inside of a basket, as a strip or split of rattan, to keep knotwork from pulling through the delicate textile, as bottom stay, upright stay, border or rim stay.

Stitches.—On fine borders, footing, and elsewhere, small holes are bored and delicate fibers of rattan and other plants are passed through and around, as in sewing. No needle is used, but in this way parts are "whipped" together. The separate rounds may be called stitches. (See also Drill.)

Strand.—One of the elements of thread, twine, rope, or braid. These are spoken of as 1-strand, 2-strand, etc., and may themselves become the elements of textile fabrics.

Strengthening parts.—Term applied to the framework and other parts of basketwork put in the right place to effect the purpose and add little to the weight. These natives are past masters in economic use of such structures. They are worked in or added on. Hoops, single or in pairs; additional wales in the weaving; splits wrapped about a structure; woodwork, braces, stays—all give strength, with the minimum of material.

Strip.—A ribbon-like section cut from a leaf or other thin substance and used in checker or other flat technic.

Structural parts.—The complete Malaysian burden basket (Plates II, III, V, VI, VII, VIII, XIII) has many structural parts, while the American Indian makes hers almost in one piece. There will be a little special treatment at the start, more about the border, but practically her work is a unit. The possible parts of a Malaysian basket are bottom, braces and stays, foot, upsett, body, border, cover, framework, carrying parts, ornaments, and accessories. Of these it is possible to note the presence or absence; the materials in their variety, preparation, and combinations; shape, technic, and quality of each part. In some Malaysian baskets the structural parts are all merged, as in the American. In others these parts have different methods of expression and degrees of independence. The many possible ways of effecting these combinations give unlimited scope to

the imagination of the artist. The term structural part as applied to materials includes stems, half stems, splits, strips, fibers, filaments, leaves, roots, and whatever other parts of a plant enters in. Cat. No. 221504, U.S.N.M., Plate III, is a graceful burden basket in hexagonal technic, six-sided, pointed at the bottom, with abundance of hoopwork at the carrying zone and on the border.

Symbolism.—Upon this word American and Malaysian basketwork part company. In America the spirit world lives and has its being on basketry and pottery; but Malaysian textiles of every sort, even the most adorned, are as mute on religion "as though that soul were

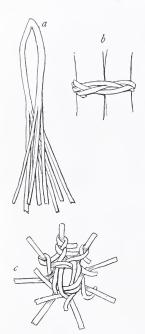


FIG. 36. — BEGINNING OF SINGLE-STEM BASKET.

dead." Of a pictorial epoch or stage there are no survivals in the fictile or textile art. If one ever existed, hundreds of years under Buddhistic and then Mohammedan power have obliterated every trace.

Tapa.—Original clothing of the Sumatrans, still used among the Rejangs for their working dress. It is the inner bark of the "calawee," a bastard breadfruit, beat out to the fineness required. (Marsden, p. 43.) It is sometimes dyed yellow, but usually remains the natural light brown color. Occurs practically all over the islands.

Technic (technique).—All the textile processes employed in basketwork and other handicrafts. It embraces the preparation of materials and all the methods of putting them together, as well as the results of those processes. Baskets and basketwork may be classified by the technic. This was done for the American ware (Aboriginal American Basketry, Report U. S. National Museum, 1902, p. 190), and is here attempted for the Malay-

sian. Many of the American processes will appear in Malaysia and will receive the same names; other processes and variants will require additional terms.

In the Abbott collections from his areas in Malacca, Sumatra, Borneo, and vicinity, one is struck with the numberless variations in each class of technic and with their combinations.

1. For example, from the single-element technic, which consists of the bending, winding, and interlocking of the most simply curved, sinuous, spiral figure-of-8 movement of a single rattan stem or other long element, the weaver multiplies her stems and proceeds to work with two or more laid side by side to create new artistic patterns.

Figs. 36-38 (Cat. No. 216305, U.S.N.M.) show a single-stem basket from Simalur Island, northwest of Sumatra. It is a wonder how a savage woman ever thought of so intricate a thing. The handle is a rod or stem of rattan doubled in the middle. After being clasped together with a ring of braidwork, each end is split into four parts, making eight warp stems, which are knotted at the bottom and from that point become wrapped weft. See drawings a, b, c, fig. 36, showing the doubled and split stem, the attachment of braidwork, the

knotting of the warps at the bottom, and the commencement of the wrapped weaving. Each split makes a turn or half hitch around a warp, passes the next one, and continues to make a half hitch around every alternate warp until exhausted. About half way up, the ends of these are tied to additional splits of rattan, continuing the process of half hitches; but, the spaces between the warps being wider, the wefts form plaits. See drawings d, e, f, g, figs. 37, 38, for the finishing processes. the rim the ends are fastened off by simply passing into the old knots.

2. Checkerwork. close and open, erect and oblique, abounds in the Abbott Malaysian collections. If made in strips of soft material, like pan-

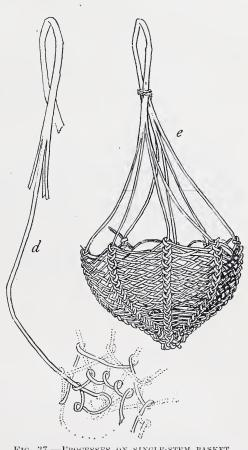


Fig. 37.—Processes on single-stem basket.

danus leaf, this technic lends itself ever for both useful and decorative work-for matting, baskets, wallets, reticules, and so on. In more delicate fibers it leads up to the finest loomwork, while in rigid materials it gives itself most readily to the fabric of bottoms, the elements becoming spokes or warps of the body of the basket. (Figs. 1, 14.)

3. Twillwork, in which all elements are active and pass under and over different numbers of strands, two or more, or not the same strands from one course to another, is at home all over Malaysia, owing to the abundance of materials everywhere for such technic. It may be divided into erect and oblique, plain and diagonal, and great differences are possible through varying thickness, width, color, and number in crossing. These in many examples produce artistic effects of great beauty. (See Plates V, VI, and fig. 1.)

4. Wicker is basket technic, in which rigid passive elements, or stakes, are crossed regularly, over and under, by active elements that are flexible. Rattan and like plants are specially adapted to wickerwork, which in its coarest forms, such as game fences and fish weirs, must have furnished the earliest types of basketwork. Wicker, in its finest specimens, may be made ornate; it runs easily into twillwork and twinework. (See Plates I, XVI, and figs. 5, 8.)

5. Wrapped work includes all hand textiles in which the passive parts are held together by a flexible active part which at regular places is wrapped about them. I have elsewhere called this "bird-

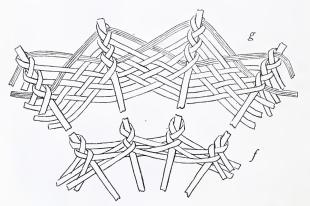


FIG. 38.—FINISHING PROCESSES ON SINGLE-STEM BASKET.

cage" technic, referring to the wire cages wherein the stiff wires cross at right angles and the intersections are wrapped about with fine wire. Many varieties of the wrappedwork exist in Malaysia, and they will be illustrated under special examples.

The passive parts are not always weft, but latticed foundations are encircled by the active running up and down, in and out, like clinging vines. (See figs. 40, 41.)

6. Twinedwork includes those hand textiles in which the passive parts, called "stakes" by English basket-makers, are held together and in place by twine of two or more strands. The technic is called 2-strand, 3-strand, and so on, according to the number of strands in the active part. Associated with twined work is braidwork, in which the active elements are braided in and out among the passive, but the appearance is quite the same.

Twinedwork may be wicker or twilled, open or close, fine or coarse, and by making one of its elements rigid it may be merged into wrappedwork. On a basket the twinedwork may be continuous in one direction from round to round, or the consecutive rounds may be boustrophic. An openwork effect is secured by including alternate

pairs of stakes in going around.

7. Coiled technic in Malaysia covers a multitude of variations. The long, tough staples are favorable to its development. In all the so-called coiling processes the actives do not cross the passives, but go around them and around with them. There is no distinction of warp and weft. Coiled ware has been classified by the number and treatment of passive parts in the foundation and by the methods of working the active parts about them, singly or in pairs, as wrapping, half-hitching, twisting, mousing, and figure-of-8 work. The combining of two or more varieties of coiled work gives the basket-maker all the chance she asks for her versatility. (See Aboriginal American Basketry, p. 247.) In Malaysian coiled basketry the nine American varieties are not copied, but there are both similarities and differences. For example, in the Eastern ware the active split often pierces the foundation stem beneath, a thing not frequent in America.

8. Three or more series of textile elements moving in separate direc-

tions give rise to triangular, rhomboidal, hexagonal, and octagonal patterns of technic. The vertical, horizontal, right oblique, and left oblique elements may be all alike and active, or certain of them may differ from the rest in

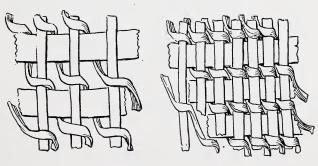


Fig. 39.—Three-directions technic with varying elements.

width, thickness, color, and pliability. The technic may be openwork or close and the varied methods of superposition create differences in the result. All over the Orient the polygonal styles of basketwork have had a wonderful development. The Japanese reach extraordinary results in their practice. (See Plates III, VII, XII, and figs. 18–20.)

9. For basketwork, chainwork, sennit, knotwork, hoopwork, and other joinerwork, the separate words must be consulted. The combining and mixing of all the varieties mentioned constitutes the everpresent surprise in Malaysian basketwork. In describing a number of specimens it makes classification difficult, for each structural part seems to follow categories of its own.

Cat. No. 221534, U.S.N.M. (see Plate II and fig. 39), is a good example of the three-direction technic, the elements differing in width, rigidity, and treatment. The wide horizontal and the narrow vertical are latticed so as to make openwork below and closework near

the border. The left obliques are not merely laced among the others, but curl in passing so as to have the soft inside of the split against the other elements.

Lehmann a has brought together the hand textiles of the world under the term Geflechtsarten, as distinguished from Gewerbe, which would include the machine textiles, or loomwork. There are 3 plates and 195 illustrations, and some of them cover two or more technics. His analysis of the Geflechtsarten is as follows:

- (1) Elements run in two directions, both active. Includes open and close checker, upright and oblique twills, and ornamental work under the same definition. (Plate I, figs. 2-6.)
- (2) Active parts unite a definite number of passive parts. Includes wicker-, twined-, wrapped-, and coiledwork of every kind. (Figs. 1, 7–10, 12–25, 27–31, 34–46.) This is by far the largest of Doctor Lehmann's groups.
- (3) Passive parts running parallel are united with flexible parts running in two directions. Two oblique flexible sets are united by rigid horizontal elements. (Figs. 47–52.)
- (4) Active textile elements in three or four directions, making A hexagonal weave, B octagonal or chair-bottom weave. (Figs. 53–58.)
- (5) Technic in a single moving part or element, though it may consist of two or more stems side by side. There are three ground forms, the continuous coil (A); the sinuous movement (B); and the figure-of-8 (C). (Figs. 59-63.)
- (6) Technic of two sets of passive elements lying parallel, the sets generally latticed at right angles and fastened together by means of elements interlaced in like particular direction. (Figs. 65–83.) It is latticework, fastened together by interlacing or wrapping. The bird-cage technic of the American ware. (Figs. 65–84.)
- (7) Technic from two or more active elements bending in two or more directions. A, made by varying other technics (figs. 15, 32, 33, 23, 24); B (fig. 84), interlocking bights at right angles; C (fig. 90), interlocking sinuosities; D (fig. 85), interlocking half hitches. The courses of the single actives are given in figs. 154, 155, 157, 158, 159.
- (8) False braiding, chain stitching, etc., of elements so far as not included in other methods.
- (9) Technics not truly textile. Half textiles, A (fig. 91), strips bent hood-shape; B, horizontal seized close to the vertical, horizontals pierce the vertical; C, strips sewed or thatched together, as in hats, etc.; D, two sinuous elements bound together at their contacts (fig. 64).

Thatchwork.—On Nicobarese houses; generally of "lallang" grass; sometimes of palm leaf, fastened to vertical rafters of the midribs of

<sup>&</sup>lt;sup>a</sup> Abh. Anthrop.-Ethnog. Museums, Dresden, XI, 1907.

45

the coco palm, joined crossways by battens of areca wood, of which the grated floor is made. (Kloss, Andamans and Nicobars, p. 49.)

Throat seizing.—Lashing the crossed ends of basket elements.

Used in loops for suspension and in carrying parts.

Tikars.—Sleeping mats. Malays make them from nipa palm.

Tingayl ("Kinggale").—A sort of bamboo, West Borneo, for

baskets. Called also Tingehl, Tinggayl.

Tools.—The words "joinerwork" and "tools" must not awaken pictures of the great chests of our carpenters and cabinetmakers. The utensils employed on Malaysian basketwork are of very primitive kinds. The ever present parang, including a woman's variety (two top specimens, Plate XV); curved knives with their long, slender handles; awls with needle points; drills quite as delicate; prickers for inserting wefts; an old file or two; and siliceous leaves for sandpaper, are all. The chief reliance is on the cunning hands and trained eyes of the basket-maker. (See Plates IV, XV.)

On Plate XV are shown basket-makers' knives, "sinar" (Cat. Nos. 249038, 249043, U.S.N.M.), used as all-round tools in making baskets and mats by the Dyak women on Sempang River, West Borneo. They all belong to the same type, curved alike in blade and handle from end to end, the cutting parts quite similar, handles of wood or antler. The implement fits the hand perfectly and rests on the arm, enabling the woman to guide the finest motions and regulate the pressure. At the bottom of the plate the bast rolled up serves as a scabbard for the blade when not in use.

Cat. Nos. 249045 and 249046, U.S.N.M. (top of Plate XV), are woman's parangs, "parang bodong," from the Dyaks of Sempang River, West Borneo. Length 12 inches and 14 inches respectively. It is interesting to note on these small objects the razor-shape blade bent back at an angle with the long tang, the hook on the lower side where blade and tang come together for removing thorns from leaves and stems, and the grip of wood, perfectly plain. In the men's parangs the grips preserve a semblance of ancient symbolism; there is none here—just a simple survival of useful shapes.

Toung ap.—Native name for triangular pyramid in checkered basketry.

Trap.—A species of Artocarpus, used by Dyaks and Sakais in making bark cloth. Other species are also used. The Dyaks also make cord of it and of other kinds of bark.

Twilledwork.—Fabric in basketwork in which the textile parts of one set of elements pass over and under more than one element of the other set. A great variety of patterns are produced in the Abbott baskets by different materials, surfaces, thickness, width, color, direction, and technic in the parts. (See Plates V, VI.)

a Marsden, p. 144, says that the Sumatrans were ignorant of the use of the saw.

Twine.—" Calooee" is a species of nettle, of which excellent twine is made. It grows to the height of about 4 feet, without branches, the stem being imperfectly ligneous. It is cut down and beaten, after which the rind is stripped off and twisted as we do hemp. Twine is also made of the bark of a shrub called "Endeeloo." A twine is made in the Lampoon district of the bark of the "bagoo" tree, beaten out like hemp, for the construction of large fishing nets. On the island of Nias they make a twine of the "baroo" tree, which they afterwards weave into coarse cloth for bags. A kind of thread for sewing is procured by stripping filaments from the midribs of the leaves and from the trunk of the "pesang" or plantain. (Marsden, pp. 75–76.)

Twinedwork.—A refined and varied technic, based on wattling, in which the active part consists of two or more strands that in passing make a part of a turn about one or more passive parts leaving one strand inside. The method of doing this gives rise to several varieties—plain, twilled, wrapped, latticed (or tee), three-strand, etc. The process is used very extensively, especially in openwork, and differs from the American in not ascending by a perfectly uniform spiral. (See Plates I, VIII, and figs. 7, 34, 35.) (See Wrap.)

Twist or twistwork.—A number of filaments in a single strand twisted together. The rattan is a bundle of long fibers and can be readily changed from its hard, glossy appearance into a yarnlike texture, as in the turning down of warp ends.

Uprights.—The vertical elements in the framework of a basket.

Upsett (Upsetted, Upsetting).—A modern basket-maker's name for changing the bottom technic of a basket to the body technic. May be useful in describing Malaysian ware, though it must be remembered that a great deal of work on the latter is done afterwards about the foot.

Uses.—Armor, in fabric and ornament; bags of every sort; baskets; beaters for rice harvest; bird baskets, cages, and traps; canoe parts and furnishings; carrying devices of infinite variety in size, parts, functions, and qualities; chairs; clothing in every part, both useful and ornamental (belts, bindings, caps, fans, fringes, hats and other head coverings, pockets, sandals, shirts, shoes, stockings); coffins; cooking utensils, covers, cradles, crates, drinking vessels; drums; eating utensils; fences of many kinds; fishing gear; flask covers, holders, and servers; floors; furniture; grain vessels and utensils; handles; hangings; harvesting ware; houses and their parts, for use and decoration; knotwork for endless uses; lacing and lacework; lashings; lines; masks; matting and mats; milling; nets for land and water capture and network in general; nooses; ornaments for the body and for every useful thing; palisades; panels in upholstery; playthings; quivers; receptacles besides baskets; reels; sacks; scabbards; seats; sennit; sieves; slings; string in general; tableware;

thatch; thongs; tiles; tools, with cases; toys; traps (air, land, and water); wallets; walls; water-crafts; weapons (lacings and lashings); weirs; whips; winnowing apparatus.

Vertical.—Applied to elements in an upright position.

Vessels.—Of giant bamboo joints. Andamanese. (Kloss, Andamans and Nicobars, p. 33.) Mentioned here because they have basket functions, associate with them, and basketry technic abounds on them.

Warp.—The elements on which woven baskets are built up. In Malaysian ware the bottom splits become warps of the body. Warps may be parallel, spreading, decussated, latticed, radiated, zigzag.

Water bottles.—Cocoanut shells joined in pairs by a short rattan handle, used by the Nicobarese to hold drinking water. (Kloss, Andamans and Nicobars, p. 49.) Water is carried from the spring in bamboos, cut 5 to 6 feet in length, and borne over the shoulder, or in a number of single joints that are put together in a basket. It is drunk

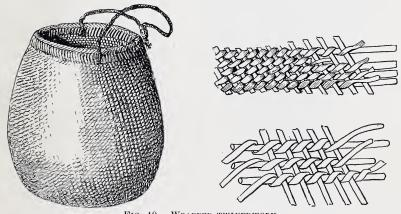


FIG. 40.—WRAPPED TWINEDWORK.

out of a fruit called "laboo," resembling the calabash, a hole being made in the side of the neck, and another at the top, for vent. In drinking, they hold the vessel at a distance above their mouths and catch the stream as it descends. (Marsden, Sumatra, p. 55.)

Wattling.—Coarse fence or fish weir in wicker or twined work. Used in many ways both for traps and accessories.

Weaving.—A term that should be saved for loomwork and used here only for basketwork in which the passive and active elements form distinct warp and weft. The active, or weft element, has many varieties both in form and in process. Even fabrics, like flat sennit, may be woven into baskets. In passing warps, the weft may be checker, wicker, twill, wrapping, half hitched, knot, belaying, figure-of-8, etc.

Weft.—The active parts of basketwork founded on warps or "stakes."

Whipped, whipping.—Joined with an overcast movement, as in coiled basketry.

Wicker.—Basketwork in which the passive parts are rigid and the active are flexible, passing in and out among the former. (See Plates I, XVI.)

Widening.—A great deal of Malaysian basketry is wider at the top. In openwork this is accomplished by simply increasing the distances between the warps in ascending. Another way is to insert new

warps above the corners of the footing.

Wind (wound).—To pass spirally around a fixed core or axis. A useful word for the very common technic of passing a thin split spirally about a stem or a number of splits, to make them one. In American basketry a bunch of splits are wound and at the same time caught to the coil below; but the Malays do more of this winding, because they have much longer and more uniform material.

Woodwork.—(See Joinerwork.)

Work.—The termination "work" may be applied in describing basketry, to the materials, the processes, or the products of the industry. There may be spathework, barkwork, bastwork, woodwork, leafwork, stemwork, and rootwork, either in the rough or prepared. There

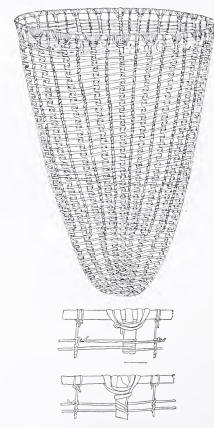


FIG. 41.—SINGLE-WRAPPED WEFT.

will be knotwork, braidwork, checkerwork, twillwork, twinework, coilwork, wrapwork, and combinations of these. Each of these processes may also be employed elsewhere, giving rise to roofwork, wallwork, floorwork, matwork, hoopwork, and joinerwork. The plant world will for a long time be in the way throughout Malaysia, offering superabundance of material to the textile art.

Wrap.—To pass around, as where a flexible element is passed about one or more rigid ones. There is a wrapped technic, found in Southern California, in the mounds of the Mississippi Valley, and

among the Andamanese, in which a weft makes one turn about each warp in passing; another form in Oregon and the Andamans, in which one strand of a twine goes straight and the other wraps about it. Wrapped lattice is another name for it. (See Plate XVII and figs. 40, 41.)

There are specimens of this single-wrapped weft in the Abbott collections. Fig. 41 and Plate XVII show the general appearance of the wrapped weft on whole rattan stems united with alternate finer vertical warps on which the wrappings are also upright and suggest the American Makah, or bird-cage technic. The half hitching and the overhand wrapping with the cutaway warps at the rim must not be overlooked. The ten warp stems are bent V-shape and cross on the bottoms.

Cat. No. 221538, U.S.N.M., shown in fig. 40, is a genuine surprise, an example of wrapped twinedwork from Simalur Island. The three elements are present, as in the Makah work of the Vancouver Island baskets, only the wrapping is done with stiffer material. (See Aboriginal American Basketry, pp. 235, 236.)

Yarn.—Fibers loosely twisted together in 2-strand twine.

Zigzag.—A broken line of equal angular portions, applied to structure or decoration. Dr. Edgar A. Mearns gave a carrying basket from Mindanao having an open checker bottom. About the outer row of checkers, in order to hold the parts firm for the upsett, is a zigzag wrap in rattan, a turn and a half about each square. The lacing doubles alternately on the back and on the front.

## BIBLIOGRAPHY.

The bibliography for this region of wonderfully mixed cultures is extremely rich in English, Dutch, French, German, and Italian publications. The literature will be found both in journals and in standard works. The principal English journals are the following:

American Anthropologist. Washington, 1888–1898, new ser., 1899+. In each number of the present series is a summary of anthropological literature.

ASIATIC RESEARCHES. Vols. I-XX. Calcutta, 1788-1839, 4to.

GEOGRAPHICAL MAGAZINE. London, 1874–1878, 4to. Indian Antiquary. Bombay, 1872+.

JOURNAL OF THE ANTHROPOLOGICAL INSTITUTE OF GREAT BRITAIN AND IRELAND. London, 1843-1908.

JOURNAL OF THE ASIATIC SOCIETY OF BENGAL. Calcutta, 1832+. Indian Archipelago and Eastern Asia.

JOURNAL OF THE ROYAL ASIATIC SOCIETY OF GREAT BRITAIN AND IRELAND. London, 8vo., 1834+.


Journal of the Straits Branch of the Royal Asiatic Society. Singapore, 1878+.

A few of the standard works are mentioned, chiefly on account of their comprehensive information and their illustrations. In some of them will be found good bibliographies.

- Annandale, Nelson, and Robinson, H. C. Fasciculi Malayensies. (Anthropological and Zoological Results of an Expedition to Perak and the Siamese Malay States.) London, 1903, Anthropolgy, Pt. 1.
- Ball, V. On Nicobarese Ideographs. Journal of the Anthropological Institute, X, London, 1880, p. 103, with bibliography.
- Beccari, Oddardo. Nelle Foreste di Borneo. Firenze, 1902, 668 pp., Svo. The appendixes give excellent account of plants, native names, scientific names, and uses.
- Bock, Carl. The Head-hunters of Borneo. London, 1882, 344 pp., 30 pls., map.
- Breitenstein, H. Einundzwanzig Jahre in Indien. Part 1, Borneo. Leipzig, 1899, 264 pp., 8 figs. Part 2 is Java, Part 3 is Sumatra.
- BRIGHAM, WILLIAM T. Mat and Basket Weaving of the Ancient Hawaiians. With an account of Nets and Nettings. Memoirs of the Bernice Pauahi Bishop Museum. Honolulu, II, 1906, No. 1, pp. 105–162, 166 figs., 14 pls.
- Emmons, G. T. The Basketry of the Tlinkit. Memoirs of the American Museum of Natural History. New York, 1903, III, Pt. 2, p. 229, 14 pls., 73 figs. Especially good for comparison of borders.
- Flower, William H. Papers on the Andaman Skulls. Journal of the Anthropological Institute, IX, 1879, p. 108, and 1884, p. 115; Journal of the Royal Institute, London, Appendix, 1888.
- Furness, William Henry. The Home-life of Borneo Head-Hunters, Its Festivals and Folk-Lore. Philadelphia, 1902, 196 pp., 88 pls.
- ——. Glimpses of Borneo, Proceedings of the American Philosophical Society, Philadelphia, XXXV, 1897, p. 309.
- Haddon, A. C. Evolution in Art as illustrated by the Life.—Histories of Designs, London, 1895.
- HAECKEL, ERNST. India and Ceylon. New York, 1883, 174 pp.
- Hose, Charles. A Journey up the Baram River, etc., Borneo. Geographical Journal, London I, 1893, p. 193. In the Heart of Borneo, idem., 1900, XVI, p. 39.
- Hügel, A. v. The Land of Bataks. Geographical Journal, London, 1896. Index. Jayne, Caroline Furness. String Figures. A Study of Cats-cradle in many lands. New York, 1906, 408 pp., 17 pls., 867 figs., 10 pls. from W. E. Roth, Bibliography.
- Kloss, C. Boden. In the Andamans and Nicobars. The narrative of a cruise in the schooner "Terrapin," with notices of the islands, their fauna, ethnology, etc. London, 1903. Map, plates, text, figures. Illustrations and text on aborigines, houses, basketry, and woman's work. The "Terrapin" is Doctor Abbott's vessel, and the book is the result of an expedition to make a good representative collection for the U. S. National Museum.
- ——. Lapicques Forschungsreise auf den Andamanen. Globus, Braunschweig, LXIX, 1896, p. 167.
- Lehmann, J. Systematik und geographische Verbreitung der Geflectsarten. Abhandlungen d. Anthropologisch-Ethnographischen. Museums zu Dresden, XI, No. 3, 1907, 3 pls., 166 figs. on baskets, 29 figs. on knots.
- Man, E. H. Descriptive Catalogue of Nicobar objects. Indian Antiquary. February, April, May, June, 1895. The Aboriginal Inhabitants of the Andaman Islands, Journal Anthrop. Inst., London, Vols. VII, XI, XII. Index.
- MARSDEN, WILLIAM. The History of Sumatra, containing an account of the Government, Laws, Customs, and Manners of the Native Inhabitants, etc. 2d ed. London, 1784, pp. 374, xii, map.
- Martin, Rudolf. Die Inlandstämme der Malayischen Halbinsel. Jena, 1905, 1052 pp., 8vo, 137 figs., 26 pls., 1 chart. Excellent bibliography, pp. 1042–1052.


- Martin, Rudolf. Die Ureinwohner der Malayischen Halbinsel. Correspblatt d. deutsch. Anthrop. Gesel., Munich, 1899, No. 10, p. 125.
- Mason, Otis T. Aboriginal American Basketry. Report of the United States National Museum, 1902 (1904), with Bibliography and Glossary.
- Merrill, Elmer D. A Dictionary of Plant Names of the Philippine Islands. Bureau of Government Laboratories, no. 8, 1903.
- Modigliani, Elio. Fra i Batacchi independente, Bulletino della Societá Geografica Italiana, Rome, February, 1892. 190 pp., 23 pls., 35 figs., map.
- L'Isola delle Donne. Viaggio ad Engano, Milano, 1894, 312 pp., 25 pls., 50 figs., map. Good bibliography.
- ——. Materiale per lo Studio dell'Isola Sipòra (Mentawèi) pp. 1–46. Rome, 1898. 1 pl., 13 figs.
- OKEY, THOMAS. Basket-making. Journal of the Society of Arts, London, January 11, 1907, pp. 186-197, fig. 1.
- PLEYTE, C. M. Die Mentawèi Inseln und ihre Bewohner. Globus, Braunschweig, LXXIX, 1901, pp. 1, 24.
- RAAP, H. Reisen auf der Insel Nias bei Sumatra. Globus, Braunschweig LXXXIII, 1903, pp. 149–171.
- Rosenberg, H. von. Der Malayische Archipel. Leipzig, 1878.
- Roth, H. Ling. The Natives of Sarawak and British North Borneo. New York, 1896, 2 vols., 550 illustrations. Bibliography.
- SKEAT, W. W. Malay Magic. London, 1900.
  - ——, and C. O. Blagden. Pagan Races of the Malay Peninsula. London, 1906, 2 vols., 8vo. Many plates. Bibliography up to date renders a long list, here unnecessary.
- SMITH, HUGH M. The Fyke Nets and Fyke Net Fisheries of the United States. Bulletin of the U. S. Fish Commission, Washington, 1892, pp. 299–355, pls. 72–91.
- Temple, Col. R. Blue Book on the Andamans; also with V. Solomon. Diaries from Car Nicobar. Journal of the Anthropological Institute, London, XXXII, p. 202.
- Wallace, A. R. The Malay Archipelago. The land of the orang utan and the bird of paradise. New York, 1869, 638 pp., 51 ill., 9 maps, vocabularies.





TYPES OF MALAYSIAN BASKETWORK.
FOR EXPLANATION OF PLATE SEE PAGES 1, 2.






BURDEN BASKET FROM SIABA BAY.

FOR EXPLANATION OF PLATE SEE PAGE 7.





SIX-SIDED BURDEN BASKET, PAGI ISLANDS.

FOR EXPLANATION OF PLATE SEE PAGE 15.





DRILLS AND PRICKERS FOR BASKET-MAKING.

FOR EXPLANATION OF PLATE SEE PAGE 18.





TWILLED BASKET FROM WEST BORNEO.


FOR EXPLANATION OF PLATE SEE PAGE 18.





COVERED BURDEN BASKET.
FOR EXPLANATION OF PLATE SEE PAGE 20.






BURDEN CRATE IN HEXAGONAL WORK.

FOR EXPLANATION OF PLATE SEE PAGE 22.






BURDEN BASKET, SHOWING HOOPWORK.

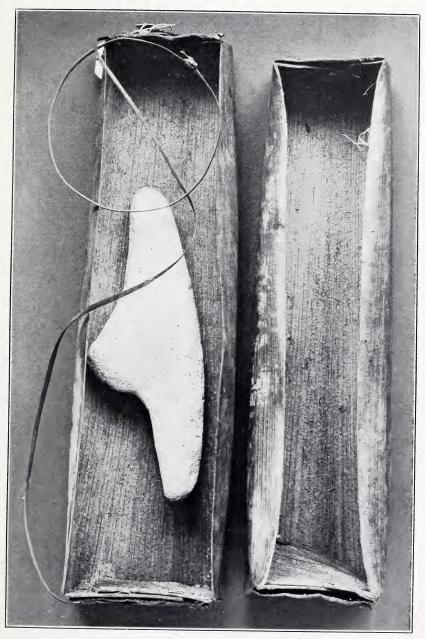
FOR EXPLANATION OF PLATE SEE PAGE 23.





COARSE LEAFWORK BASKET.
FOR EXPLANATION OF PLATE SEE PAGE 30.





COARSE SPATHEWORK BASKETS.
FOR EXPLANATION OF PLATE SEE PAGE 30.






PRIMITIVE BASKET FORMS.

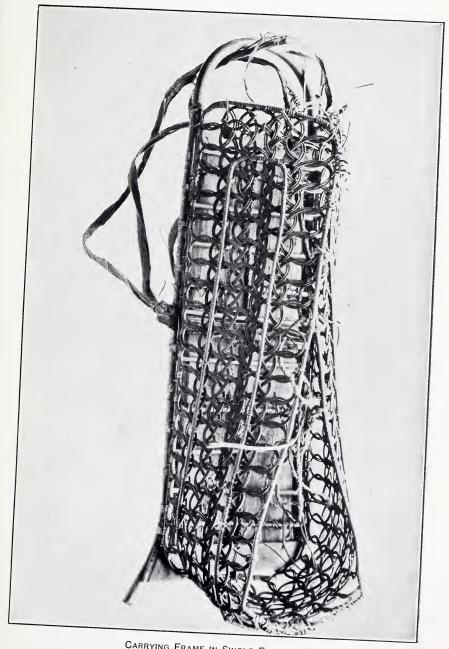
FOR EXPLANATION OF PLATE SEE PAGE 30.






BASKET SHOWING MAD WEAVE.
FOR EXPLANATION OF PLATE SEE PAGE 31.





CARRYING FRAME IN SINGLE ELEMENT.
FOR EXPLANATION OF PLATE SEE PAGE 38.






BASKET OF SPATHEWORK, WITH CYCLOID COVER.


FOR EXPLANATION OF PLATE SEE PAGE 38.





MALAYSIAN BASKETRY TOOLS.
FOR EXPLANATION OF PLATE SEE PAGE 45.






BASKET SHOWING WICKERWORK.

FOR EXPLANATION OF PLATE SEE PAGE 48.





BURDEN BASKET IN SINGLE-WRAPPED WEFT.

FOR EXPLANATION OF PLATE SEE PAGE 49.



# SMITHSONIAN INSTITUTION UNITED STATES NATIONAL MUSEUM

## **PROCEEDINGS**

OF THE

### UNITED STATES NATIONAL MUSEUM

#### VOLUME XXXV



WASHINGTON
GOVERNMENT PRINTING OFFICE
1909



#### ADVERTISEMENT.

The scientific publications of the National Museum consists of two series—Proceedings and Bulletins.

The Proceedings, the first volume of which was issued in 1878, are intended primarily as a medium for the publication of original papers based on the collections of the National Museum, setting forth newly acquired facts in biology, anthropology, and geology derived therefrom, or containing descriptions of new forms and revisions of limited groups. A volume is issued annually or oftener for distribution to libraries and scientific establishments, and, in view of the importance of the more prompt dissemination of new facts, a limited edition of each paper is printed in pamphlet form in advance. The dates at which these separate papers are published are recorded in the table of contents of the volume.

The present volume is the thirty-fifth of this series.

The Bulletin, publication of which was begun in 1875, is a series of more elaborate papers, issued separately, and, like the Proceedings, based chiefly on the collections of the National Museum.

A quarto form of the Bulletin, known as the "Special Bulletin," has been adopted in a few instances in which a larger page was deemed indispensable.

Since 1902 the volumes of the series known as "Contributions from the National Herbarium," and containing papers relating to the botanical collections of the Museum, have been published as Bulletins.

RICHARD RATHBUN,

Assistant Secretary, Smithsonian Institution, In charge of the United States National Museum.

FEBRUARY 20, 1909.



#### TABLE OF CONTENTS.

Bassler, Ray S. The Formation of Geodes with Remarks on the Silicification of Fossils.—No. 1637. November 7,	
1908 a	133-154
——. See under Ulrich, E. O.	
Busck, August. A Generic Revision of American Moths of the Family Œcophoridæ, with Descriptions of New Species.—No. 1644. October 31, 1908 a	
New genera: Gerdana, Durrantia, Inga, Decantha, Fabiola.  New species: Gerdana caritella, Cryptolechia canariella, C. huachucella, C. ciliella, Agonopteryx plummerella.	
CLARK, AUSTIN HOBART. The Axial Canals of the Decent Pentacrinitide.—No. 1634. October 30, 1908 a	87-91
——. The Homologies of the Arm Joints and Arm Divisions in the Recent Crinoids of the Families of the Comatulida and the Pentacrinitidæ.—No. 1636. October 30, 1908 <sup>a</sup>	113-131
New genera: Hypalocrinus, Endoxocrinus.	
Dall, William Healey. Descriptions and Figures of some Land and Fresh-water Shells from Mexico, believed to be New.—No. 1642. November 10, 1908 <sup>a</sup>	177_189
New section: Crossostephanus.  New species: Calocentrum (Crossostephanus) palmeri, Streptostyla bartschii, S. toyuca, S. jilitlana, Euglandina livida, Lampsilis (Proptera) salinasensis.	
Dyar, Harrison G., and Frederick Knab. Descriptions	
of some New Mosquitoes from Tropical America.—No. 1632. October 30, 1908 <sup>a</sup>	53-70
New species: Aëdes epactius, A. cuneatus, A. argentescens, A. haruspicus, A. horridus, A. aldrichi, Culex chrysonotum, C. daumastocampa, C. pinarocampa, C. consternator, C. stenolepis, C. aikenii, C. eumimetes, Sabethes tarsopus, S. schausi, Lesticocampa schedocyclia, Prosopolepis jocosa, Phoniomyia simmsi, Wycomyia abascanta, W. gynxcopus, W. ablechra, W. ablabes, W. abebela, W. abia, W. andropus, W. clasoleuca, W. dymodora, W. baria, W. megalodora, W. matxa, W. argyrura.  New name: Anopheles cruzii.	
GILL, THEODORE. Chœrodon in place of Chœrops for a Labroid Genus of Fishes.—No. 1638. October 31, 1908 <sup>a</sup>	155-156

Page.

Hahn, Walter L. Notes on the Mammals and Cold-blooded Vertebrates of the Indiana University Farm,	Page.
Mitchell, Indiana.—No. 1655. December 7, 1908 <sup>a</sup> HAY, OLIVER P. Descriptions of Five Species of North American Fossil Turtles, Four of which are New.—No. 1640. November 9, 1908 <sup>a</sup>	
New species: Hoplochelys cælata, Echmatemys rivalis, Terrapene longinsulæ, Aspideretes granifer.	
———. On certain Genera and Species of Carnivorous Dinosaurs, with special Reference to Ceratosaurus nasicornis Marsh.—No. 1648. October 31, 1908 <sup>a</sup>	351-366
Holmes, Samuel J. The Amphipoda collected by the U. S. Bureau of Fisheries Steamer Albatross off the West Coast of North America in 1903 and 1904, with Descriptions of a New Family and several New Genera and Species.—No. 1654. November 20, 1908 <sup>a</sup>	489-543
<ul> <li>New family: Stilipedidæ.</li> <li>New genera: Valettiopsis, Lakota, Koroga, Aruga, Gracilipes, Acanthopleustes, Stilipes.</li> <li>New species: Vibilia californica, Orchomenella affinis, Valettiopsis dentatus, Tryphosa cæca, Lakota carinata, Scopelocheirus cæcus, Koroga megalops, Aruga oculata, Ampelisca cristata, A. plumosa, A. pacifica, A. californica, A. cæca, A. lobata, Paraphoxus robustus, Harpinia oculata, H. affinis, Metopa pacifica, Gracilipes natator, G. distincta, Neopleustes oculatus, Acanthopleustes annectens, Stilipes distincta, Mæra spinicauda, Eurystheus dentatus.</li> </ul>	
Hrdlička, Aleš. New Examples of American Indian Skulls with Low Forehead.—No. 1641. November 9, 1908 <sup>a</sup> .	171–175
Kearfott, William Dunham. Descriptions of New Species of North American Crambid Moths.—No. 1649. October 31, 1908 <sup>a</sup>	
New species: Surattha (?) santella, S. indentella, Mesolia oraculella, M. huachucaella, Prionapteryx serpentella, Eugrotea (?) yavapai, Crambus cockleellus, C. youngellus, C. polingi, C. intermedius, C. dorsipunctellus, C. nevadellus, C. simpliciellus, Thaumatopsis coloradella, T. gibsonella, T. atomosella, T. crenulatella, Diatræa parallela, Chilo multipunctellus, C. puritellus.	
Knab, Frederick. See under Dyar, Harrison G	53-70
Knowlton, Frank Hall. Description of New Fossil Liverwort from the Fort Union Beds of Montana.—No. 1639.	
November 9, 1908 a	157-159
New species: Marchantia pealei.	

Mason, Otis T. Vocabulary of Malaysian Basketwork: a Study in the W. L. Abbott Collections.—No. 1631.	Page.
November 7, 1908 a	1-51
Nutting, Charles C. Aleyonaria of the Californian Coast.— No. 1658. February 20, 1909 <sup>a</sup> .  New species: Telesto ambigua, Anthomastus ritteri, Halisceptrum cystiferum, Acanthoptilum album, A. annulatum, Balticina pacifica, Halipteris contorta, Stachyptilum quadridentatum, Umbellula loma, Eumuricea pusilla, Psammogorgia simplex, P. torreyi, P. spauldingi, Stenogorgia kofoidi.	681-727
OBERHOLSER, HARRY C. A Revision of the Kingfisher Genus Ramphalcyon (Pelargopsis).—No. 1657. Febru-	e=7 e=0
ary 9, 1909 <sup>a</sup> New subspecies: Ramphalcyon capensis isoptera, R. c. nesoeca, R. c. cyanopteryx, R. c. hydrophila.	057-080
RATHBUN, MARY J. Descriptions of Fossil Crabs from	0.11
California.—No. 1647. November 14, 1908 <sup>a</sup> New genera: Branchiolambrus, Archæopus. New species: Cancer fissus, Branchiolambrus altus, Archæopus antennatus.	341-349
Rehn, James A. G. Two New Species of Neotropical Orthoptera of the Family Acrididæ.—No. 1650. October	
30, 1908 a	395–398
New species: Inusia antillarum, Proctolabus bullatus.  RICHARDSON, HARRIET. Some New Isopoda of the Super-	
family Aselloidea from the Atlantic Coast of North	
America.—No. 1633. October 30, 1908 <sup>a</sup>	71-86
New genera: Rhacura, Haploniscus.  New species: Iolella glabra, Rhacura pulchra, Haploniscus excisus, H. retrospinis, Janirella lobata, Munna truncata, Heteromesus granulatus, H. spinescens, Eurycope magnispinis.  New name: Ischnomesus.	
———. Some New Isopods of the Family Gnathiidæ from	
the Atlantic Coast of North America.—No. 1653. November 20, 1908 <sup>a</sup>	483-488
RICHMOND, CHARLES W. Generic Names applied to Birds during the Years 1901 to 1905, inclusive, with further	
Additions to Waterhouse's "Index Generum Avium."— No. 1656. December 16, 1908 a	583_655
Sharpe, Richard W. A further Report on the Ostracoda	000 000
of the United States National Museum.—No. 1651. No-	
vember 19, 1908 <sup>a</sup> New species: Spirocypris tuberculata, Ilyodromus pectinatus, Cythere	399-430

SMITH, JOHN B. A Revision of some Species of Noctuidae heretofore referred to the Genus Homoptera Boisduval.—	Page.
No. 1645. November 10, 1908 <sup>a</sup>	209-275
New species: Phæocyma insuda, P. norda, P. metata, P. curema, P. helata, P. largera, P. bethunei, P. colorado, P. rubiata, P. yavapai.	
SNYDER, JOHN OTTERBEIN. Descriptions of Eighteen New Species and Two New Genera of Fishes from Japan and the Riu Kiu Islands.—No. 1635. October 30, 1908 a	93-111
New genera: Doryptena, Xenisthmus.  New species: Leptocephalus tlavirostris, Gymnothorax odiosus, G. chlamydatus, Lepidaplois loxozonus, L. mirabilis, Choerops jordani, Callyodon lunula, Hetereleotris arenarius, Gnatholepis sindonis, Amblygobius naraharae, Doryptena okinawae, D. tanegasima, Xenisthmus proriger, Alticus margaritarius, A. novemmaculosus, Salarias muscarus, S. sinuosus, Enchelyurus hepburni.	
——. Notes on Two Rare California Fishes, Rimicola eigenmanni and Plagiogrammus hopkinsi.—No. 1643. October 31, 1908 <sup>a</sup>	183-186
Ulrich, Edward O., and Ray S. Bassler. New American Paleozoic Ostracoda. Preliminary Revision of the Beyri- chiidæ, with Descriptions of New Genera.—No. 1646. No-	
vember 10, 1908 <sup>a</sup>	277–340
New subgenus: Steusloffia.  New species: Beyrichia moodeyi, B. waldronensis, Klædenia centricornis, K. fimbriata, K. marginalis, K. prænuntia, K. punctillosa, K. retifera.  New name: Beyrichia granulifera.	
Wilson, Charles Branch. North American Parasitic Copepods: a List of those found upon the Fishes of the Pacific Coast, with Descriptions of New Genera and Species.—No. 1652. December 10, 1908 a	431-481
New genera: Artacolax, Pseudochondracanthus, Achtheinus, Opimia, Phrixocephalus.  New species: Chondracanthus epacthes, Pseudochondracanthus diceraus, Lepeophtherius parvus, L. constrictus, L. insignis, Achtheinus oblongus, Eudactylina uncinata, Hatschekia pinguis, Lernænicus medusæus, Opimia exilis, Phrixocephalus cincinnatus, Brachiella gracilis, B. anserina, Lernæopoda gibber, L. beani, L. bicauliculata, L. falculata.  New genus name: Artacolax (Bomolochus) ardeolæ.	
New genus name: Artacotax (Bomotochus) araeotæ.	

#### LIST OF ILLUSTRATIONS.

TEXT F	IGURES.
--------	---------

Page

Close, oblique checkerwork with inwoven border, showing finished basket and	
detail of border	
Figure-of-8 borderwork9	
Looped and braided borderwork9	
Borderwork concealing rough ends with hoops and knotwork	
Ends of warps turned down for borderwork	
Rattan stems braided in pairs over bent-down warps	
Lattice bottom, with twined upsett in boustroph	
Bottom of globular wicker basket	
Braidwork in carrying zone of burden basket	
Braidwork loops for carrying band	
Four-strand braid in carrying zone. 14	
Braids in two colors in carrying zone	
Carrying zone strengthened by hoopwork	
Upright and oblique checkerwork	
Coiled basket, single-rod foundation, spiral bottom	
Curled work in pandanus leaf	
Methods of forming handles	
Plain hexagonal technic and border	
Hexagonal elements in pairs	
Hexagonal technic with wide horizontals. 23	
Overhand knot in single strand	
Ornamental knotwork on shields	
Single knots in Malaysian basketwork	
Round turns and half hitches in a wooden cradle	
Malay knots	
Mousing knots on borders	
Knotwork on Malaysian shields. 28	
Knotwork and braidwork united	
Single lacing in Engano basketwork. 29	
Double lacing in Engano basketwork	
Process of making a basket over a wooden mold	
Process of making a basket over a mold of stiff bark	
Active elements in sets	
Double sewing on shield	
Sewing forming 3-strand twine	
Beginning of single-stem basket	
Processes on single-stem basket	
Finishing processes on single-stem basket. 42	
Three-directions technic with varying elements. 43	
Wrapped twinedwork	
Single-wrapped weft	
Welella alabra	
Rhocura pulchra. 72 74	
Rhacura pulchra. Maxilliped.	
Haploniscus excisus. 75	1

	rage.
Haploniscus retrospinis. Abdomen of female	76
Haploniscus retrospinis. (Second antenna)	76
Haploniscus retrospinis. Abdomen of male	76
Janirella lobata	78
Janirella lobata. First leg of female	78
Janirella lobata. Seventh leg of female	79
Janirella lobata. First pleopod of male	79
Munna truncata	80
Munna truncata. First pleopoda of male	80
Heteromesus granulatus. Female	82
Heteromesus granulatus. Second antenna of female	82
Heteromesus granulatus. First leg of female	82
Heteromesus granulatus. Middle part of body of male	. 83
Heteromesus granulatus. Abdomen of male	83
Heteromesus spinescens. Male	83
Eurycope truncata	85
Eurycope magnispinis	85
Diagram showing the course of the axial canals in <i>Isocrinus decorus</i> and <i>Meta-</i>	
crinus rotundus	87
Diagram showing the course of the axial canals in Isocrinus decorus in their	
natural position	88
Portion of stem of very young Isocrinus decorus, before the development of the	
Petaloid sectors	88
Joint faces in a very young stem of <i>Isocrinus decorus</i> , but somewhat older than	
the stem shown in the preceding figure	88
Lateral view of an isolated infrabasal of Isocrinus decorus or Metacrinus rotundus,	
showing the furrow which forms half of the canal containing the primary	
axial cord	89
The infrabasals of Isocrinus decorus or Metacrinus rotundus spread outward,	
showing the course of the furrows along their apposed sides	89
The circlet of infrabasals of Isocrinus decorus or Metacrinus rotundus, showing	
the apertures by which the primary axial canals leave the circlet of infra-	
basals to enter the basals	89
A basal of Isocrinus decorus or Metacrinus rotundus viewed from the inner end,	
showing the single aperture by which the primary axial cord enters from the	
circlet of infrabasals and the two apertures by which the two branches leave	
the basal and enter the radials	. 89
The same basal, ground down to the plane passing through the center of the	
three apertures to show the course of the canals and the transverse connective	
within the basal	89
The same basal, viewed ventrally (distally), showing the two apertures by which	
the two branches of the primary axial canal leave the basal and enter two	
adjacent radials	89
Dorsal (proximal) view of a radial, showing the two apertures by which the	
canals enter from two adjacent basals, and the two apertures by which the	
circular commissure leaves the radial.	90
The same radial ground down to a plane passing through all the apertures, show-	
ing the course of the canals within the radial	90
A direct (not foreshortened) view of the ground surface of the same radial	90
A basal of <i>Endoxocrinus parræ</i> viewed from the interior of the calyx, showing	
the two apertures by which the branches of the primary cord enter the basal,	
and the two apertures by which they leave the basal and enter two adjacent	
radials: the course of the canals within the basal is indicated by dotted lines.	90

/	Page
Diagram showing the course of the canal in Endoxocrinus parra	90
Diagram illustrating the difference in the arrangement of the axial canals be-	
tween Isocrinus decorus and Metacrinus rotundus and Endoxocrinus parra;	
the diagram, with the omission of the dotted line, represents the condition in	
Isocrinus decorus and Metacrinus rotundus; in Endoxocrinus/parræ the infra-	
basals are entirely resorbed and the basals are resorbed as far as the dotted	
line, with a corresponding increase of the small central area	91
Articular face of a "straight muscular" articulation	115
Articular face of an "oblique muscular" articulation.	115
An axillary with "straight muscular" distal faces	115
Dorsal view of an axillary united to the preceding joint by "synarthry," and	
to the two succeeding by "straight muscular" articulations	116
Articular face of a "synarthry"	116
An axillary with "oblique muscular" distal faces	116
Articular face of a "syzygy"	116
Dorsal view of an axillary, all three of whose faces are "oblique muscular;" the	
articulation between the two post-axillary joints is also "oblique muscular"	117
Pentametrocrinidæ; Pentametrocrinus.	117
Proximal part of arm of Pentametrocrinus tuberculatus, showing the external	
appearance of the articulations.	117
Proximal part of arms of Thaumatometra tenuis, showing the external appearance	
of the articulations	117
Pentametrocrinidæ; Thaumatocrinus	118
Pentametrocrinidæ; Decametrocrinus	118
Zygometridx; Eudiocrinus./	118
Zygometridæ; Zygometra/	118
Zygometridx; Catoptometra	119
Antedonidæ; Heliometra	119
Atelecrinidæ; Atelecrinus	119
Thalassometridx; Charitometra	120
Himerometridæ; Himerometra; also, Comasteridæ; Phanogenia	120
Comasteridæ; Comatula	. 120
Comasteridæ; Comatula	121
Comasteridæ; Comatula	121
Comasteridæ; Comaster	122
Uintacrinida; Uintacrinus; the "interradial" and interbrachial plates are	
omitted so/as to more clearly bring out the arms and pinnules	125
Pentacrinitidæ; Endoxocrinus	126
Pentacrinitidæ; Isocrinus	126
Pentacrinitidæ; Metacrinus	127
Sketch showing occurrence of geodes in Knobstone shales	136
Posterior portion of carapace of Glyptops plicatulus.	161
Portion of carapace of Echmatemys rivalis.	164
Plastron of Echmatemys rivalis	166
Side view of the Missouri skull	174
1. Left side of entire specimen of Leperditia fabulites. 2. Left valve of Isochilina?	
subnodosa. 3. Right valve of Isochilina? clavigera. 4. Left valve of Bey-	
richia tuberculata. 5. Right valve of Beyrichia clavata Kolmodin. 6. Left	
valve of Ctenobolbina alata Ulrich. 7. Left valve of Ctenobolbina ciliata	
(Emmons). 8. Beyrichia (Steusloffia) linnarssoni (Krause). Right valve.	
9. Beyrichia salteriana Jones. 10. Different views of a left valve of Beyrichia	
tuberculata-buchiana Reuter.	282
Copy of McCoy's original sketches of Rewichia kladeni	283

Test makes and side and also size as a late to the test of the size of the siz	rage.
Left valve and side and edge views of another left valve of <i>Bollia regularis</i> (Emmons). Left valve of <i>Beyrichia buchiana</i> Jones.	288
A left valve of Beyrichia tuberculata, with the lines of a Drepanella drawn over it	290
Right valve of Drepanella macra Ulrich. Left valve of Beyrichia tuberculata	200
(Klæden). Right valve of Drepanella crassinoda Ulrich for comparison with	
left valve of Beyrichia noetlingi Reuter. Left valve of Drepanella nitida	
(Ulrich) for comparison with the corresponding valve of Beyrichia baueri	
Reuter	291
Left valve of Drepanella richardsoni (Miller). Right valve of Beyrichia tumida	
(Ulrich). Right valve of Beyrichia lata Hall. Right valve of Treposella lyoni	
(Ulrich)	292
Right valve of Ctenobolbina subcrassa Ulrich. Right valve of Beyrichia plicata	
(Krause). Left valve of Beyrichia reuteri Krause. Right valve of Beyrichia	
salteriana Jones. The figures illustrate the relation and probable derivation	
of the Beyrichia salteriana group from a Ctenobolbina like subcrassa	293
Left valve of Beyrichia clavata Kolmodin. Left valve of Beyrichia granulifera,	
new name. Right valve of Beyrichia tumida (Ulrich). The figures illustrate	
the resemblance of the Beyrichia clavata group to the B. interrupta group and	
show the similar antero-ventral prolongation of the posterior lobe	294
Left valve of Beyrichia (Steusloffia) linnarssoni (Krause). Right valve of	
Strepula concentrica Jones and Holl. Left valve of Strepula irregularis Jones	
and Holl. Left valve of Beyrichia (Tetradella?) erratica Krause. Left valve of	
Strepula? lineata granulosa Steusloff. Shows similar development of superfi-	
cial linear crests in Steusloffia and Strepula.	296
Left valve of Ctenobolbina umbonata (Steusloff). Right valve of Ctenobolbina	
fulcrata (Ulrich). Right valve of Ctenobolbina impressa (Steusloff). Left	
valve of Ctenobolbina subcrassa Ulrich. Left valve of Beyrichia (Steusloffia)	2017
antiqua (Steusloff). Left valve of Beyrichia (Steusloffia) acuta (Krause)	- 297
Right valve of Beyrichia reticulata (Krause), and the same valve of Eurychilina	
reticulata (Ulrich), showing the similarity of the two forms referred to in the	298
text	290
(Krause). Right valve of Eurychilina subradiata Ulrich. Left valve of Bey-	
richia clavata Kolmodin. Left valve of Begrichia (Steusloffia) acuta (Krause).	
The illustrations show possible derivation of the Beyrichia interrupta group	
from Eurychilina and its relation to the Beyrichia clavata group and to Steus-	
loffia	299
Right valve of Klædenia wilckensiana (Jones) (female individual), and Beyrichia	
salteriana Jones, respectively, showing the relation of Kladenia to the B. sal-	
teriana group. Left side, end, and ventral views of complete carapace of	
$Kl lpha denella\ pennsylvanica\ (Jones).$ Right and left valves of $Kl lpha denia\ near passi$	
(Weller). Left and right valves, the latter a female form, of Kyammodes	
kiesowi (Krause). Left valve and anterior view of complete carapace of	
Kyammodes whidbornei Jones. The similarity of Klædenia, Klædenella, Kyam-	
modes, and the Beyrichia salteriana group are shown in the above figures	304
Left valve of Bollia symmetrica (Hall). Right valve of Klædenella halli (Jones).	
Right valve of Kladenella turgida, new species. Right valve of Beyrichia? par-	
allela Ulrich. These figures illustrate the similarity of expression of Bollia to	
Klædenella, and the possible derivation of Klædenella from the Richmond	
species Beyrichia? parallela	319
Ceratosaurus nasicornis. Pight side of skull	360
Ceratosaurus nasicornis. Skull seen from the left side	360
Ceratosaurus nasicornis. Skull seen from the right side	361

	Page
Ceratosaurus nasicornis. Inner face of left mandible. 1, angular; 2, supra-	Lugo
angular; 3, articular; 4, splenial; 5, dentary	362
Venation of Uscodys cestalis.	368
Two views of head structure of Uscodys cestalis.	368
Venation of fore wing of Surattha santella	371
Venation of Eugrotea yarapai	378
Venation of Eufernaldia argenteonervella	385
Head of Eufernaldia argenteonervella.	386
Head and enlarged antenna of Thaumatopsis coloradella	387
Head and enlarged antenna of Thaumatopsis gibsonella/	388
Head and enlarged antenna of Thaumatopsis atomosella	389
Head and enlarged antenna of Thaumatopsis crenulatella	390
Head and enlarged antenna of Thaumatopsis repanda	390
Head and enlarged antenna of Thaumatopsis pexella	391
Venation of Diatræa parallela	392
Head and palpi of Diatræa parallela	392
Inusia antillarum. Lateral view of type	395
Inusia antillarum. Dorsal view of head and pronotum	396
Proctolabus bullatus. Lateral view of type	397
Proctolabus bullatus. Dorsal view of head and pronotum	398
Proctolabus bullatus. Dorsal view of apex of abdomen	398
Bathygnathia curvirostris	484
Bathygnathia curvirostris. Mandible	484
Bathygnathia curvirostris. First leg of male	484
Gnathia multispinis	48€
Gnathia multispinis. Mandible	486
Gnathia serrata	487
Gnathia serrata. Underside of anterior portion of head	487
Vibilia californica. Head and antennæ; first gnathopod; second gnathopod;	
first peræopod; fourth peræopod	491
Vibilia californica. Uropods and telson; fifth peræopod	491
Orchomenella affinis. First antenna; first peræopod; fifth peræopod; first	
uropod	493
Orchomenella affinis. Third segment of the abdomen; first gnathopod; second	
gnathopod; second maxilla; telson; third uropod	493
Valettiopsis dentatus. First antenna; second antenna; fourth segment of the	
abdomen; mandible; first maxilla; second maxilla; maxilliped; telson;	
third uropod	494
Valettiopsis dentatus. First gnathopod; second gnathopod	495
Tryphosa caca. First antenna; third segment of the abdomen; fourth segment	
of the abdomen; mandible; maxilliped; first pereopod	496
Tryphosa cæca. First gnathopod; second gnathopod	497
Lakota carinata. Third abdominal segment; first gnathopod; second gnatho-	
pod; mandible; maxilliped; telson; second uropod; third uropod	499
Scopelocheirus cœcus	500
Scopelocheirus cœcus. First gnathopod; lower lip; mandible; first maxilla;	
second maxilla; maxilliped; telson; first uropod; third uropod	501
Scopelocheirus cœcus. First antenna; second antenna; second gnathopod; first	
peræopod	501
Koroga megalops. Third segment of the abdomen; fourth segment of the	
abdomen; left mandible; first gnathopod; second gnathopod; first maxilla;	
second maxilla: maxillined: telson: third uropod	504

Aruga oculata. Hind segment of the abdomen; inst gnathopod; second gnathopod; telson; third uropod.  Ampelisea cristata, lemale. First antenna; third segment of the abdomen; fourth segment of the abdomen; first percepod; telson; first uropod; third uropod.  Ampelisea cristata, female. First antenna; third segment of the abdomen; fourth segment of the abdomen; first percepod; telson; first uropod; third perceopod; fifth percepod.  Ampelisea cristata, female. First antenna; third segment of the abdomen; fourth segment of the abdomen; first gnathopod; third perceopod; telson; first uropod; third uropod.  Ampelisea macrocephala, female. Third segment of the abdomen; second perceopod; third percepod; fifth percepod; telson; third uropod.  Ampelisea macrocephala, female. First antenna; fourth abdominal segment; gnathopod; fourth percepod.  509  Ampelisea macrifica, female. First antenna; fourth abdominal segment; gnathopod; fifth percepod; telson; first uropod; third uropod.  511  Ampelisea pacifica, female. Third segment of the abdomen; fourth segment of the abdomen; first gnathopod; second percepod; third percepod; telson; first uropod; third uropod.  512  Ampelisea culifornica, female. Third segment of the abdomen; fourth segment of the abdomen; first gnathopod; telson; third uropod.  514  Ampelisea cucifica, female. Third segment of the abdomen; fourth percepod; fifth percepod; telson; third uropod, third percepod; fifth percepod; telson; third uropod.  514  515  516  517  518  519  519  510  511  511  511  512  513  514  515  515  516  517  518  518  518  519  519  519  510  510  511  511  511		Page.
Aruga oculata. Mandible; first maxilla; second maxilla; maxilliped; first prereopod; first perceopod; first uropod. 506  Ampelisea cristata, female. First antenna; third segment of the abdomen; fourth segment of the abdomen; first perceopod; telson; first uropod; third uropod. 507  Ampelisea cristata, female. First gnathopod; second gnathopod; third perceopod; fifth perceopod. 608  Ampelisea cristata, female. First gnathopod; second gnathopod; third perceopod. 608  Ampelisea plumosa, female. Third segment of the abdomen; fourth segment of the abdomen; first gnathopod; third uropod. 609  Ampelisea macrocephala, female. Third segment of the abdomen; second perceopod; third perceopod; fifth perceopod; telson; first uropod; third perceopod. 610  Ampelisea pacifica, female. First antenna; fourth abdominal segment; gnathopod; fourth perceopod. 610  Ampelisea pacifica, female. Second gnathopod; second perceopod. 611  Ampelisea pacifica, female. Third segment of the abdomen; fourth segment of the abdomen; first gnathopod; second perceopod; third uropod. 612  Ampelisea californica, female. Third segment of the abdomen; first gnathopod; second perceopod; third perceopod; fifth perceopod; telson; first uropod; third uropod. 612  Ampelisea cacea. Third segment of the abdomen; fourth segment of the abdomen; first gnathopod; second gnathopod; first perceopod; telson; third uropod. 615  Ampelisea lobata. Third segment of the abdomen; first gnathopod; second gnathopod; first perceopod; telson; third uropod. 616  Ampelisea pacifica, male. Third segment of the abdomen; first gnathopod; second gnathopod; first perceopod; telson; third uropod. 617  Ampelisea lobata. Third segment of the abdomen; first gnathopod; second gnathopod; mandible; first maxilla; second gnathopod; first perceopod; fifth perceopod; telson; third uropod. 617  Ampelisea pacifica, male. First antenna; third segment of the abdomen; first gnathopod; second gnathopod; mandible; first maxilla; second gnathopod; mandible; first maxilla; second gnathopod; mandible;	Aruga oculata. Third segment of the abdomen; first gnathopod; second	506
percepod; fifth percepod; first uropod; second uropod.  Ampelisca cristata, female. First antenna; third segment of the abdomen; fourth segment of the abdomen; first percepod; telson; first uropod; third uropod.  Ampelisca cristata, female. First gnathopod; second gnathopod; third percepod; fifth percepod.  Ampelisca plumosa, female. Third segment of the abdomen; fourth segment of the abdomen; first gnathopod; third uropod.  Ampelisca macrocephala, female. Third segment of the abdomen; second percepod; third uropod.  Ampelisca macrocephala, female. Third segment of the abdomen; spanhopod; fifth percepod; fifth percepod; telson; first uropod.  Ampelisca pacifica, female. Second gnathopod; second percepod; fourth percepod.  Ampelisca pacifica, female. Third abdominal segment; mandible; tip of maxilliped; fifth percepod; telson; first uropod; third uropod.  Ampelisca culfornica, female. Third segment of the abdomen; fourth segment of the abdomen; first gnathopod; second percepod; third percepod; fifth percepod; telson; first uropod; third uropod.  Ampelisca cucca. Third segment of the abdomen; fourth segment of the abdomen; first gnathopod; second gnathopod; first percepod; fourth percepod; fifth percepod; telson; third uropod.  Ampelisca lobata. Third segment of the abdomen; fourth segment of the abdomen; first gnathopod; telson; third uropod.  Ampelisca lobata. Third segment of the abdomen; first gnathopod; second gnathopod; first percepod; fourth percepod; fifth percepod; telson; third uropod.  512  513  514  515  516  517  518  518  518  519  519  519  510  510  511  511  511		000
fourth segment of the abdomen; first perceoped; telson; first uropod; third uropod		506
uropod.  Ampelisca cristata, female. First gnathopod; second gnathopod; third peræopod; fifth peræopod.  Ampelisca plumosa, female. Third segment of the abdomen; fourth segment of the abdomen; first gnathopod; third uropod.  Ampelisca macrocephala, female. Third segment of the abdomen; second peræopod; third peræopod; fifth peræopod; telson; third uropod.  Ampelisca pacifica, female. First antenna; fourth abdominal segment; gnathopod; fourth peræopod; telson; first uropod; third uropod.  Ampelisca pacifica, female. Second gnathopod; second peræopod.  Ampelisca pacifica, female. Third abdominal segment; mandible; tip of maxilliped; fifth peræopod; telson; first uropod; third uropod.  Ampelisca californica, female. Third segment of the abdomen; fourth segment of the abdomen; first gnathopod; second peræopod; third peræopod; fifth peræopod; telson; first uropod.  Ampelisca caca. Third segment of the abdomen; fourth segment of the abdomen; first gnathopod; second gnathopod.  Ampelisca caca. Third segment of the abdomen; fourth peræopod; fifth peræopod; telson; third uropod.  Ampelisca lobata. Third segment of the abdomen; fourth segment of the abdomen; first gnathopod; third peræopod; fourth peræopod; fifth peræopod; telson; third uropod.  Ampelisca lobata. Third segment of the abdomen; first gnathopod; second gnathopod; mandible; first maxilla; second maxilla; maxilliped; palp of mandible which is not shown in the figure; fourth peræopod; fifth peræ		
Ampelisac aristata, female. First gnathopod; second gnathopod; third peræopod; fifth peræopod.  Ampelisac palumosa, female. Third segment of the abdomen; fourth segment of the abdomen; first gnathopod; third peræopod; fifth peræopod; telson; first uropod; third uropod.  Ampelisac macrocephala, female. Third segment of the abdomen; second peræopod; third peræopod; fifth peræopod; telson; third uropod.  Ampelisac pacifica, female. First antenna; fourth abdominal segment; gnathopod; fourth peræopod.  In the præopod; telson; first uropod; third uropod.  In the peræopod; telson; first uropod; first peræopod; fifth peræopod; fifth peræopod; fifth peræopod; telson; third uropod.  In the peræopod; telson; third uropod.  In the peræopod; telson; first peræopod; fourth peræopod; fifth peræopod; telson; third uropod.  In the peræopod; first peræopod; fifth peræopod; telson; third uropod.  In the peræopod; first peræopod; fifth peræopod; telson; third uropod.  In the peræopod; first peræopod; fifth peræopod; telson; third uropod.  In peræopod; telson; first maxilla; second maxilla; maxilliped; palp of mandible which is not shown in the figure; fourth peræopod; fifth peræopod.  In peræopod; fourth peræopod; fifth peræopod;		
pod; fifth peræopod.  Ampelisca plumosa, female. Third segment of the abdomen; first gnathopod; third uropod.  Ampelisca macrocephala, female. Third segment of the abdomen; second peræopod; third uropod.  Ampelisca macrocephala, female. Third segment of the abdomen; second peræopod; firth peræopod; till peræopod; telson; third uropod.  510  Ampelisca pacifica, female. First antenna; fourth abdominal segment; gnathopod; fourth peræopod.  511  Ampelisca pacifica, female. Second gnathopod; second peræopod.  512  Ampelisca pacifica, female. Third abdominal segment; mandible; tip of maxilliped; fifth peræopod; telson; first uropod; third uropod.  512  Ampelisca cacifiornica, female. Third segment of the abdomen; fourth segment of the abdomen; first gnathopod; second peræopod; third peræopod; fifth peræopod; telson; first uropod; third uropod.  514  515  516  517  518  518  519  519  519  510  510  510  511  511	uropod.	507
Ampelisca plumosa, female. Third segment of the abdomen; fourth segment of the abdomen; first gnathopod; third peræopod; third peræopod; third uropod.  Ampelisca macrocephala, female. Third segment of the abdomen; second peræopod; third peræopod; fifth peræopod; telson; third uropod.  Ampelisca pacifica, female. First antenna; fourth abdominal segment; gnathopod; fourth peræopod; telson; first uropod; second peræopod.  Ampelisca pacifica, female. Second gnathopod; second peræopod.  Ampelisca pacifica, female. Third abdominal segment; mandible; tip of maxilliped; fifth peræopod; telson; first uropod; third uropod.  Ampelisca californica, female. Third segment of the abdomen; fourth segment of the abdomen; first gnathopod; second peræopod; third peræopod; fifth peræopod; telson; first uropod, third uropod.  Ampelisca caca. Third segment of the abdomen; fourth segment of the abdomen; first gnathopod; second gnathopod; first peræopod; fourth peræopod; fifth peræopod; telson; third uropod.  Ampelisca lobata. Third segment of the abdomen; fourth segment of the abdomen; first gnathopod; telson; third uropod.  Ampelisca tubicola. Third segment of the abdomen; first gnathopod; second gnathopod; first peræopod; fourth peræopod; fifth peræopod; telson; third uropod.  Thaploops tubicola. Third segment of the abdomen; first gnathopod; second gnathopod; mandible; first maxilla; second maxilla; maxilliped; palp of mandible which is not shown in the figure; fourth peræopod; fifth peræopod; fifth peræopod; fifth peræopod; fourth peræopod; fifth peræopod; fi		EUG
the abdomen; first gnathopod; third peræopod; fifth peræopod; telson; first uropod; third uropod	Ameliesa plames, female. Third segment of the abdoment fourth segment of	900
uropod; third uropod	the abdomen: first enathopod: third percepted: fifth percepted: telson: first	
Ampelisca macrocephala, female. Third segment of the abdomen; second pereopod; third pereopod; fifth pereopod; telson; third uropod		509
Ampelisca pacifica, female. First antenna; fourth abdominal segment; gnathopod; fourth peræopod		
pod; fourth peræopod.  Ampelisca pacifica, female. Second gnathopod; second peræopod.  Ampelisca pacifica, female. Third abdominal segment; mandible; tip of maxilliped; fifth peræopod; telson; first uropod; third uropod.  Ampelisca californica, female. Third segment of the abdomen; fourth segment of the abdomen; first gnathopod; second peræopod; third peræopod; fifth peræopod; telson; first uropod; third uropod.  Ampelisca caeca. Third segment of the abdomen; fourth segment of the abdomen; first gnathopod; second gnathopod; first peræopod; fourth peræopod; fifth peræopod; telson; third uropod.  Ampelisca lobata. Third segment of the abdomen; fourth segment of the abdomen; first gnathopod; third peræopod; fourth peræopod; fifth peræopod; telson; third uropod.  Ampelisca lobata. Third segment of the abdomen; first gnathopod; second gnathopod; third peræopod; fourth peræopod; fifth peræopod; telson; third uropod.  Haploops tubicola. Third segment of the abdomen; first gnathopod; second gnathopod; mandible; first maxilla; second maxilla; maxilliped; palp of mandible which is not shown in the figure; fourth peræopod; fifth peræopod.  Harpina oculata, female. Third segment of the abdomen; first gnathopod; end of palp of maxilliped; fourth peræopod; fifth peræopod; third uropod.  Harpina affinis, female. First antenna; third segment of the abdomen; first gnathopod; end of palp pacifica, male. First antenna; third segment of the abdomen; first gnathopod; ourth peræopod; fifth peræopod; telson; third uropod.  Scanthopod; fourth peræopod; fifth peræopod; telson; third uropod.  Gracilipes natator  First gnathopod; second gnathopod; mandible; first maxilla; second maxilla; upper lip.  Gracilipes natator. Maxilliped; first peræopod; uropod and telson; first uropod.  Neopleustes oculatus, female. Telson; first uropoda; third uropod.  Neopleustes oculatus, female. Telson; first uropoda; third uropod.  Acanthopleustes annectens.  First gnathopod; second gnathopod; lower lip;		510
Ampelisca pacifica, female. Second gnathopod; second peræopod		
Ampelisca pacifica, female. Third abdominal segment; mandible; tip of maxilliped; fifth peræopod; telson; first uropod; third uropod	pod; fourth peræopod	
liped; fifth peræopod; telson; first uropod; third uropod	Ampelisca pacifica, temale. Second gnathopod; second peræopod	512
Ampelisca californica, female. Third segment of the abdomen; fourth segment of the abdomen; first gnathopod; second pereopod; third peræopod; fifth peræopod; telson; first uropod, third uropod. 514  Ampelisca cæca. Third segment of the abdomen; fourth segment of the abdomen; first gnathopod; second gnathopod; fifth peræopod; fifth peræopod; telson; third uropod. 515  Ampelisca lobata. Third segment of the abdomen; fourth segment of the abdomen; first gnathopod; third peræopod; fourth peræopod; fifth peræopod; telson; third uropod. 517  Haploops tubicola. Third segment of the abdomen; first gnathopod; second gnathopod; first peræopod; fourth peræopod; fifth peræopod; telson; third uropod. 519  Paraphoxus robustus, female. Third segment of the abdomen; first gnathopod; second gnathopod; mandible; first maxilla; second maxilla; maxilliped; palp of mandible which is not shown in the figure; fourth peræopod; fifth peræopod. 520  Harpina occulata, female. Third segment of the abdomen; first gnathopod; or palp of maxilliped; fourth peræopod; fifth peræopod; third uropod. 521  Harpina affinis, female. First antenna; third segment of the abdomen; first gnathopod; fourth peræopod; fifth peræopod; telson; third uropod. 523  Metopa pacifica, male. Second gnathopod; mandible; maxilliped; telson; second uropod. 525  Gracilipes natator. First gnathopod; second gnathopod; mandible; first maxilla; second maxilla; upper lip. 528  Gracilipes natator. Maxilliped; first peræopod; uropod and telson; first uropod. 528  Gracilipes natator. Maxilliped; first peræopod; uropod and telson; first uropod. 530  Neopleustes oculatus, female. Telson; first uropoda; third uropod. 532  Neopleustes oculatus, female. Telson; first uropoda; third uropod. 532  Acanthopleustes annectens. First gnathopod; second gnathopod; lower lip; 534  Acanthopleustes annectens. First gnathopod; second gnathopod; lower lip;		519
of the abdomen; first gnathopod; second peræopod; third peræopod; fifth peræopod; telson; first uropod; third uropod		012
peræopod; telson; first uropod; third uropod		
men; first gnathopod; second gnathopod; first peræopod; fourth peræopod; fifth peræopod; telson; third uropod		514
fifth peræopod; telson; third uropod.  Ampelisca lobata. Third segment of the abdomen; fourth segment of the abdomen; first gnathopod; third peræopod; fourth peræopod; fifth peræopod; telson; third uropod.  Haploops tubicola. Third segment of the abdomen; first gnathopod; second gnathopod; first peræopod; fourth peræopod; fifth peræopod; telson; third uropod.  519  Paraphoxus robustus, female. Third segment of the abdomen; first gnathopod; second gnathopod; mandible; first maxilla; second maxilla; maxilliped; palp of mandible which is not shown in the figure; fourth peræopod; fifth peræopod.  Harpina oculata, female. Third segment of the abdomen; first gnathopod; end of palp of maxilliped; fourth peræopod; fifth peræopod; third uropod.  520  Harpina affinis, female. First antenna; third segment of the abdomen; first gnathopod; fourth peræopod; fifth peræopod; telson; third uropod.  521  Harpina affinis, female. First gnathopod; mandible; maxilliped; telson; second uropod.  522  Metopa pacifica, male. Second gnathopod; first peræopod; second peræopod.  523  Metopa pacifica, male. Second gnathopod; first peræopod; second peræopod.  524  Gracilipes natator. First gnathopod; second gnathopod; mandible; first maxilla; second maxilla; upper lip.  528  Gracilipes natator. Maxilliped; first peræopod; uropod and telson; first uropod.  529  Gracilipes natator. Maxilliped; first peræopod; uropod and telson; first uropod.  520  521  522  523  624  626  627  627  627  627  627  627	Ampelisca caca. Third segment of the abdomen; fourth segment of the abdo-	
Ampelisca lobata. Third segment of the abdomen; fourth segment of the abdomen; first gnathopod; third peræopod; fourth peræopod; fifth peræopod; telson; third uropod.  Haploops tubicola. Third segment of the abdomen; first gnathopod; second gnathopod; first peræopod; fourth peræopod; fifth peræopod; telson; third uropod.  Paraphoxus robustus, female. Third segment of the abdomen; first gnathopod; second gnathopod; mandible; first maxilla; second maxilla; maxilliped; palp of mandible which is not shown in the figure; fourth peræopod; fifth peræopod; of palp of maxilliped; fourth peræopod; fifth peræopod; third uropod.  Harpina affinis, female. First antenna; third segment of the abdomen; first gnathopod; fourth peræopod; fifth peræopod; telson; third uropod.  Metopa pacifica, male. First gnathopod; mandible; maxilliped; telson; second uropod.  Second maxilla; upper lip.  Gracilipes natator.  First gnathopod; second gnathopod; mandible; first maxilla; second maxilla; upper lip.  Gracilipes natator.  Maxilliped; first peræopod; uropod and telson; first uropod.  Second gnathopod; maxilliped.  Neopleustes oculatus, female. Third segment of the abdomen; first gnathopod; second gnathopod; lower lip; mandible; second peræopod; telson; third uropod.  Socond gnathopod; maxilliped.  Socond gnathopod; maxilliped.  Socond gnathopod; maxilliped.  Socond gnathopod; maxilliped.  Socond gnathopod; second gnathopod; lower lip; mandible; second gnathopod; second gnathopod; second gnathopod; lower lip; sathopod; second gnathopod; second gnathopod; lower lip;		
men; first gnathopod; third peræopod; fourth peræopod; fifth peræopod; telson; third uropod	fifth peræopod; telson; third uropod.	515
son; third uropod	Ampelisca tobata. Third segment of the abdomen; fourth segment of the abdomens fourth personal; fellowers for the mathematical third personal; fourth personal; fellowers for the abdomens and the personal; fellowers for the abdomens and the personal; fellowers for the abdomens and the abdomens are the abdomens are the abdomens and the abdomens are the abdomens a	
Haploops tubicola. Third segment of the abdomen; first gnathopod; second gnathopod; first peræopod; fourth peræopod; fifth peræopod; telson; third uropod		517
gnathopod; first peræopod; fourth peræopod; fifth peræopod; telson; third uropod	Hanloons tubicola. Third segment of the abdomen: first gnathopod; second	
uropod	gnathopod; first peræopod; fourth peræopod; fifth peræopod; telson; third	
Paraphoxus robustus, female. Third segment of the abdomen; first gnathopod; second gnathopod; mandible; first maxilla; second maxilla; maxilliped; palp of mandible which is not shown in the figure; fourth peræopod; fifth peræopod	uropod	519
of mandible which is not shown in the figure; fourth peræopod; fifth peræopod	Paraphoxus robustus, female. Third segment of the abdomen; first gnathopod;	
pod	second gnathopod; mandible; first maxilla; second maxilla; maxilliped; palp	
Harpina oculata, female. Third segment of the abdomen; first gnathopod; end of palp of maxilliped; fourth peræopod; fifth peræopod; third uropod		590
of palp of maxilliped; fourth peræopod; fifth peræopod; third uropod	pod	020
Harpina affinis, female. First antenna; third segment of the abdomen; first gnathopod; fourth peræopod; fifth peræopod; telson; third uropod	of pale of maxillined; fourth personnel; fifth personnel; third uropod	521
gnathopod; fourth peræopod; fifth peræopod; telson; third uropod	Harning affinis female. First antenna; third segment of the abdomen; first	
Metopa pacifica, male. First gnathopod; mandible; maxilliped; telson; second uropod	gnathopod; fourth pereopod; fifth pereopod; telson; third uropod	523
uropod	Metopa pacifica, male. First gnathopod; mandible; maxilliped; telson; second	
Gracilipes natator. 527 Gracilipes natator. First gnathopod; second gnathopod; mandible; first maxilla; second maxilla; upper lip. 528 Gracilipes natator. Maxilliped; first peræopod; uropod and telson; first uropod. 528 Gracilipes distincta, female. Second gnathopod; lower lip; mandible; second peræopod; telson; third uropod. 530 Neopleustes oculatus, female. Third segment of the abdomen; first gnathopod; second gnathopod; maxilliped. 532 Neopleustes oculatus, female. Telson; first uropoda; third uropod. 532 Acanthopleustes annectens. 534 Acanthopleustes annectens. First gnathopod; second gnathopod; lower lip;	uropod	
Gracilipes natator. First gnathopod; second gnathopod; mandible; first maxilla; second maxilla; upper lip	Metopa pacifica, male. Second gnathopod; first peræopod; second peræopod	
second maxilla; upper lip. 528  Gracilipes natator. Maxilliped; first peræopod; uropod and telson; first uropod. 528  Gracilipes distincta, female. Second gnathopod; lower lip; mandible; second peræopod; telson; third uropod. 530  Neopleustes oculatus, female. Third segment of the abdomen; first gnathopod; second gnathopod; maxilliped. 532  Neopleustes oculatus, female. Telson; first uropoda; third uropod. 532  Acanthopleustes annectens. 534  Acanthopleustes annectens. First gnathopod; second gnathopod; lower lip;	Gracilipes natator	527
Gracilipes natator. Maxilliped; first peræopod; uropod and telson; first uropod.  Gracilipes distincta, female. Second gnathopod; lower lip; mandible; second peræopod; telson; third uropod	Gracilipes natator. First gnathopod; second gnathopod; mandible; first maxima,	528
Gracilipes distincta, female. Second gnathopod; lower lip; mandible; second peræopod; telson; third uropod	Second maxina, upper np	
peræopod; telson; third uropod	Gracilines distincta, female, Second gnathopod; lower lip; mandible; second	
Neopleustes oculatus, female. Third segment of the abdomen; first gnathopod; second gnathopod; maxilliped	pergeopod: telson: third uropod	530
second gnathopod; maxilliped	Neopleustes oculatus, female. Third segment of the abdomen; first gnathopod;	
Acanthopleustes annectens. 534 Acanthopleustes annectens. First gnathopod; second gnathopod; lower lip;	second gnathopod; maxilliped	
Acanthopleustes annectens.  First gnathopod; second gnathopod; lower lip;	Neopleustes oculatus, female. Telson; first uropoda; third uropod	
maxilliped	Acanthopleusles annectens.	994
	maxillined	534

	Page.
Acanthopleustes annectens. First antenna; mandible; first maxilla; second	
maxilla; telson; upper lip; first uropoda; third uropod	535
Stilipes distincta. Anterior part of body; end of abdomen; right mandible; first	
maxilla; second maxilla	537
Stilipes distincta, left mandible	537
Stilipes distincta. Maxilliped; first peræopod; fourth peræopod; telson; first	
uropod; third uropod	538
Stilipes distincta. First gnathopod; second gnathopod; fifth peræopod	539
Mæra spinicauda. Segment of the abdomen; first gnathopod; second gnatho-	
pods of the right and left sides; telson; first uropod; third uropod	
Eurystheus dentatus. Third segment of the abdomen; first gnathopod; second	
gnathopod; lower lip; first maxilla; first peræopod; telson; first uropod; third	
uropod	542
PLATES.	
	ng page.
1. Types of Malaysian basketwork	52
2. Burden basket from Siaba Bay	52
3. Six-sided burden basket, Pagi Islands	52
4. Drills and prickers for basket-making	52
5. Twilled basket from West Borneo	52
6. Covered burden basket	52
7. Burden crate in hexagonal work	52
8. Burden basket, showing hoopwork.	52
9. Coarse leafwork basket.	52
10. Coarse spathework baskets	52
11. Primitive basket forms.	52
12. Basket showing mad weave	52
13. Carrying frame in single element	52
14. Basket of spathework, with cycloid cover	52
15. Malaysian basketry tools	52
16. Basket showing wickerwork	52
17. Burden basket in single-wrapped weft	52
18. A siliceous geode and a geodic cavity	142
19. Invertebrate fossils illustrating formation of geodes	144
20. Crinoidal remains illustrating formation of geodes	146
21. Crinoidal remains illustrating formation of geodes	148
22. Brachiopods showing stages in formation of geodes	150
23. Brachiopods showing stages in formation of geodes	152
24. Invertebrate fossils illustrating formation of geodes	154
25. A new fossil liverwort, Marchantia pealei	160
26. Carapace, plastron, and skull of Terrapene longinsula	170
27. Costal and peripheral bones of fossil turtles.	170
28. Side view of the Oregon skull.	176
29. Land shells from Mexico.	182
30. Fresh-water shells from Mexico and New Zealand.	182
31. Male genitalia of <i>Pharocyma</i>	276
32. Male genitalia of Phwocyma.	276
33. Male and female genitalia of Phwocyma.	276
34. Female genitalia of <i>Physocyma</i>	276
35. Female genitalia of Phicocyma	
	276
36. Structural details of leg of <i>Phxocyma lunata</i>	276
37. Groups of Beyrichia. 38. Beyrichia, Steusloffia, and Kladenia.	326
	328
39. Tetradella, Kiesoura, and Ceratopsis.	330

40.	O: 1 17 1	332
41.		334
42.	60 11 1 TT 114	336
	THE RESERVE AS A SECOND OF THE PARTY OF THE	338
		340
		350
		350
		350
	1	350
		350
		430
		430
		430
		430
54.		430
	1 01 / 1	430
		430
57.	Ilyodromus pectinatus, new species.	430
58.	Cyprois marginata	430
59.	Notodromas monacha	430
60.		430
61.	Cythere papillosa, new species.	430
62.	Cylindroleberis oblonga	430
63.	Cylindroleberis lobianci	430
	Pyrocypris americana	430
65.	Philomedes brenda and Cylindroleberis lobianci	430
	The male and female of Chondracanthus epachthes	482
	The male and female of Pseudochondracanthus diceraus	482
	The female of Lepeophtheirus parvus	482
	The female of Lepeophtheirus constrictus	482
	The female of Lepeophtheirus insignis	482
71	The male and young female of Lepeophtheirus insignis.	482
	The male and female of Trebius tenuifurcatus.	482
	The female and a chalimus of Achtheinus oblongus.	482
	The female of Eudactylina uncinata	482
	The male and female of Hatschekia pinguis.	482
	The females of Lernæenicus medusæus, Phrixocephalus cincinnatus, and	10.
10.	Opimia exilis	482
77	2	482
	The male and female of Brachiella gracilis.  The female of Brachiella anserina	482
		482
	The male and female of Brachiella anserina.	
	The female of Lernxopoda gibber	482
	The female of Lernxopoda beani	482
	The female of Lernxopoda bicauliculata	482
	The female of Lernxopoda falculata	482
	Alcyonaria of the/California coast	728
	Alcyonaria of the California coast	728
	Alcyonaria of the California coast	728
	Alcyonaria of the California coast	728
	Alcyonaria of the California coast	728
	Alcyonaria of the California coast	728
	Alcyonaria of the California coast	728
91.	Alcyonaria of the California coast	728

1 450.	1 450.
Aaptus	Aeronympha
Abalinus 584	prosantis
Abbott Collections. Vocabulary of Malay-	Aerornis
sian Basketwork: A Study in the W. L., by	niveifrons
Otis T. Mason	Aesalon
Abernius	fringillarius
Ablas	Aethia
Abuceros 584	cristatella
Acanthaspidia	Aethocorys
typhlops	Aethopyga pulcherrima 609
Acanthis 584	Aethostoma
Acanthopleustes 533	Aetus
annectens 516,533,534	pygargus
Acanthoptilum 700	Agami
album	Agelaius chopi 584
annulatum 682, 684, 703	imthurni
gracile	Agkistrodon contortrix 566
pourtalesii 682, 684, 701	Aglossa cestalis
scalpelliforme 682,684,702	Agonopteryx
Acanthropterus585	amissella
bilobus 585	amyrisella 198
Acanthura	arenella'
Acanthurus. 585	argillacea 199
microrhynchus	arnicella 198
Accentor 585, 599	atrodorsella. 198
	canadensis. 199
	I V
immaculatus	
Achtheinus. 450	cinifionella
oblongus 450	clemensella
Achtheres coregoni 476	curviliniella
Acrididæ. Two New Species of Neotropical	flavicomella
Orthoptera of the Family, by James A. G.	fulva 198
Rehn	gelidella
Acris gryllus	gracilis
gryllus	klamathiana 198
Acritillas	lecontella 199
Acrocephalus bistrigiceps	. lythrella
Aerochordopus	muricolorella
Actinometra 113	nebulosa 198
Additions to Waterhouse's "Index Generum	nigripotella
Avium." Generic Names applied to Birds	novimundi
during the Years 1901 to 1905, inclusive,	nubiferella
with further, by C. W, Richmond 583	ocellana
Adelometra angustiradia 119	pallidella
Aedes aldrichi 57	plummerella 199
argentescens	posticella 199
,	
cuneatus. /	1
epactius./53	robiniella 199
haruspicus 56	rosaciliella
horridus	sabulella
idahoensis	sanguinella
Aegithalus	scabella 198, 199
Aegithocichla	thoracefasciella
Aegithospiza	thoracenigraeela
Aegyps	umbraticostella 198
	= 100

rag		Pag	c.
	198	American Moths of the Family Œcophoridæ,	
Agreutes	587	with Descriptions of New Species. A Ge-	
Alauda africana	637		187
bifasciata	602	American Paleozoic Ostracoda. Preliminary	
calandra 595,	602	Revision of the Beyrichiidæ, with Descrip-	
erythropygia	632	tions of New Genera. New. By E. O.	
ferruginea	637	Ulrich and Ray S. Bassler.	277
grayi	588	Aminornis	588
nigricans	632	excavatus	588
trivialis	639		588
Alaudidæ 586, 588, 593, 595, 602, 605, 632,	637		588
Albatross off the West Coast of North Amer-			588
ica, in 1903 and 1904, with Descriptions of a			588
New Family and several New Genera and		_	588
Species. The Amphipoda collected by the			588
U. S. Bureau of Fisheries Steamer, by			643
Samuel J. Holmes.	489	garrula	
Albellus	587		514
Albertosaurus	357	californica	
sarcophagus 356, 357, 358,		coeca	
Alca cristatella	586		507
			517
Alcedinidæ	616		
Alcedo aurea		macrocephala	
capensis			516
grandis	616	*	511
gurial	669	~	509
javana		1 0	514
leucocephala	665	-	507
melanorhyncha	660		425
Alcidæ 586,619,630,638,		Amphipoda collected by the U. S. Bureau of	
Alcyon	587	Fisheries Steamer "Albatross" off the West	
capensis vel princeps	669	Coast of North America, in 1903 and 1904,	
Alcyonacea	685	with Descriptions of a New Family and	
Alcyonaria of the Californian Coast, by	,^ \	several New Genera and Species, by Samuel	
Charles C. Nutting	681	J. Holmes	489
Aleyonidæ	,687	Anabathmis	589
Alector	587	Anarsia albapulvella	193
Alectryopelia	587	Anas bernicla	593
Allegheny black snake	565	clangula	600
Allocotopterus	587	fabalis	620
Allosaurus ferox	352	gambensis	634
fragilis 352, 353, 354	, 356	marila	620
Marsh and Creosaurus Marsh	353	querquedula	638
medius	353	segetum	620
Alnus incana/	419	spectabilis	608
Alopochelidon	588	tadorna	64
Alticus margaritarius	106	Anatidæ 587, 589, 590, 593, 6	600
novemmaculosus	107	603,604,608,610,620,623,634,635,638,644,	
Aluconidæ		Anatina tryoniana	349
Amandava	588	Anceus	48
punctata	588	bathybius	483
Amblygobius naraharae.	101	Anchorella uncinata	470
Amblyopsis spelæus		Ancistroa	589
	625	Andropadus gracilis	597
Amblyospiza concolor.	588	Anecorhamphus	589
Amblyrhynchus	550	Anerastia cestalis.	369
Ambystoma jeffersonianum		Anerpous	589
punctatum	552	Anesychia texanella 206,	
tigrinum	552		589
Ameiurus melas		Anisoramphe.	180
nebulosus	549	Tillodomba codrectari	5
America. Descriptions of some New Mos-		Anopheles.	
quitoes from Tropical, by H. G. Dyar and	W 0	cruzii	63
Frederick Knab	53	Anseres	63
American Indian Skulls with Low Forehead.		Anseria	589
New Examples of, by Aleš Hrdlička	171	Antedon	113

Pa	ge.	Page.
Anteliocichla	589	Artacolax (Bomolochus) ardeolæ 433, 434, 476
Anthomastus	687	Arthrodytes
ritteri	,687	Aruga 504
Anthoptilidæ		oculata
Anthoptilum	710	Ascalaphus. 591
grandiflorum. 682, 684		auritus
		Aselloidea from the Atlantic Coast of North
thompsoni	710	
Anthoscenus.	589	America. Some New Isopoda of the Super-
Anthracia squammularis	253	family, by Harriet Richardson
undularis	231	Ashy salamander
Anthropornis	589	Aspasma
nordenskjoldii	589	Aspideretes granifer
Antisianus	590	Asterias
	353	palumbarius 599
Antrodemus	353	Asterope 422
valens		
Aparchites	278	oblonga
Apatema	590	Astrodapsis merriami
Aphanotriccus	590	perrini
Aphrizidæ	599	Asturaëtos
Apomotis cyanellus	5,549	Asturaetus599
Aprunella	590	furcillatus 599
Aptenodytes	590	Asturina natterei 638
	590	pucherani 63
patagonica		
Apterodytes 590		
Aquila adalberti	622	Athyris lamellosa.,
aurea	599	Atimastillas
bifasciata	622	Atlantic Coast of North America. Some New
clanga	622	Isopoda of the Superfamily Aselloidea from
fulvescens	622	the, by Harriet Richardson 7
glitschi	622	Atlantic Coast of North America. Some New
-	622	Isopods of the Family Gnathiidæ from the,
imperialis.		by Harriet Richardson
nævia	622	
orientalis	622	Attagen 59
rapax	622	Aublysodon
Aquilaster	590	mirandus
Arachnothera	590	Aucornis
Arca trilineata	2.344	euryrhynchus 59
vancouverensis	349	solidus
Archæocycnus	590	Auga
The state of the s		1.40
lacustris	590	1
Archæopus	346	ciris
antennatus 341, 346, 347	7,348	Autruchon
Ardea episcopus	606	Avium. Generic Names applied to Birds
garzetta	607	during the Years 1901 to 1905, inclusive,
melanolopha	618	with further Additions to Waterhouse's
minuta.	616	Index Generum, by C. W. Richmond 58
stellaris	616	Axial Canals of the recent Pentacrinitidee, by
virgo		A. H. Clark
		Babax waddelli 61
Ardeidæ		
Argaleocichla	591	Bacha
Argulidæ,	432	Balanephagus
Argulus niger	433	garrulus 59
pugettensis	432	Balanus concavus
Argus	591	Balticina 70
giganteus	591	blakei
Argyrodyptes	591	finmarchica
microtarsus	591	pacifica
Aristotelia natalella	194	,
Arizelocichla	591	
Arizelomyia	591	Barnesia
Arizelopsar	591	Basanistes
Arm Joints and Arm Divisions in the recent		cissoides 59
Crinoids of the Families of the Comatulida		Baseanion constrictor 50
and the Pentacrinitidæ. The Homologies		Basketwork: A Study in the W. L. Abbott
of the, by A. H. Clark	113	Collections. Vocabulary of Malaysian, by
Artacolax	433	Otis T. Mason
woodwa	100	VIOLET ALCOHOLIS

Page.	Page.
Bassler, Ray S., and Edward O. Ulrich, New	Beyrichia hastata
American Paleozoic Ostracoda. Prelimi-	initialis 301
nary Revision of the Beyrichiidæ, with De-	intermedia
scriptions of New Genera	
Bassler, Ray S. The Formation of Geodes	jonesi
with Remarks on the Silicification of Fossils. 133	
Bathmedonia 593	
Bathmocercus	
Bathygnathia483	
curvirostris	
Battus tuberculatus	
Beds of Montana. Description of New Fossil	granulata 285
Liverwort from the Fort Union, by F. H.	infecta
Knowlton 157	
Bergia593	
Berlepschia	
chrysoblephara593	op. soot title
Bernicla593	
Betula pumila	1
Beyrichia	
acuta	
admixta	
aequilatera	
affinis	
antiqua	
aurita. 286	
barretti	
baueri	The state of the s
tripartita 285	
beyrichioides	
bohemica	_
bolliana	
umbonata	
bronni	
buchiana	
angustata	
incisa 283	marchica
nutans 285	var. angustata 306
buchiano-tuberculata	lata 306
bussacensis	montaguensis
carinata 300	moodeyi
chambersi	muldensis
ciliata 278, 309, 310	multiloba 321
clavata 281, 285, 291, 294, 299, 300	nearpassi
clavigera281	nodulosa
complicata	expansa 286
var. decorata/ 306	
concinna	conjuncta 286
damesi	
deckerensis	
devonica	
diffusa 28	
digitata var. separata/ 306	
dissecta	
dubia 28	
duryi	
emaciata	
erratica	
fastigata	
grandis	210 200
granulifera	
granulosa	
guilleri	
halli	000 010
hammelli	richardsoni
harpa	salteriana 281, 286, 289, 293, 298, 299

Page.	Page.
Beyrichia scanensis	Bollia symmetrica
signata	Bombycillidæ
simplex	Bomolochus
spinulosa	chatoessi
steusloffi	cornutus
sussexensis	hirsutus
trilobata	scomberesocis
trisulcata	Borkhausenia
tuberculata	ascriptella
290, 291, 292, 293, 294, 302	conia
bigibbosa 286	
9	
· ·	fasciata 204
tuberculato-kochiana	minutella 204
tuberculospinosa	orites 204
tumida	pseudospretella
umbonata	Botha
ungula	difficilis
varicosa	Box tortoise
ventricornis	Brachiella anserina 467, 477
v-scripta	gracilis
waldronensis	malleus 464
wallpackensis	Brachiopoda
wilckensiana	Brachydactyla 594
plicata 302	temminckii
Beyrichiella	Brachypus
cristata	Brachyrhamphus 594
reticosa	elegans 594
Beyrichiidæ, with Descriptions of New	Brachyscelus erusculum
Genera. New American Paleozoic Ostra-	Bradycinetus. 427
coda. Preliminary Revision of the, by	
E. O. Ulrich and Ray S. Bassler	brenda 428
	Bradyornis bohmi 624
Beyrichiopsis	Branchiolambrus
cornuta	altus
fimbriata	Bremus
fortis	Brevipes
granulata	Brevitarsus
simplex	Bucco cinereus 622
subdentata	parvus 634
Biarmicus	rubecula 622
russicus	swainsoni
Big-eared bat	Bucconidæ
Birds during the Years 1901 to 1905, inclusive,	Buceros
with further Additions to Waterhouse's	abyssinieus
"Index Generum Avium." Generic names	Bucerotidæ 584, 611, 630, 646
applied to, by C. W. Richmond 583	Budytanthus
Black snake	torquatus 594
Blarina brevicauda	Budytes 594
carolinensis 577	neglectus. 629
parva	Buettikoferia
Blastobasis	Bufo lentiginosus americanus
Blennidæ	Bullfrog. 562
Blue racer	Bureau of Fisheries Steamer "Albatross" off
Blue-tailed skink	the West Coast of North America, in 1903
Boisduval. A Revision of some Species of	and 1904, with Descriptions of a New Fam-
Noctuidæ heretofore referred to the Genus	ily and several New Genera and Species.
Homoptera, by J. B. Smith	The Amphipoda collected by the U. S.,
Bollia	by Samuel J. Holmes 489
auricularis	Busck, August, A Generic Revision of Ameri-
halli 319	can Moths of the Family Œcophoridæ, with
interrupta	
	Descriptions of New Species
. /	Butalis caerulescens 599
major	Buteonidæ 586,
	590, 592, 594, 597, 599, 611, 615, 621, 622, 628, 635
regularia	Buteopernis
regularis	Byas 594

1	age.	rag	300
Byas nobilis	594	Carnivorous Dinosaurs, with special Refer-	
Byblis gaimardii	518	ence to Ceratosaurus nasicornis Marsh. On	
Byssura	595	certain Genera and Species of, by Oliver P.	
			0=1
bohemica	595		351
Cacatuidæ			577
Cærebidæ	595		563
Calamornis	595		640
Calandra	595		596
Calandrina	595		631
	370		596
Calarina			
Calidris	603		418
California. Descriptions of Fossil Crabs from,		Casuariidæ	646
by M. J. Rathbun	341	Casuarius	628
California Fishes, Rimicola eigenmanni and			628
Plagiogrammus hopkinsi. Notes on Two		novæ hollandiæ.	598
	100		
Rare, by John Otterbein Snyder	183	Cataractes	596
Californian Coast. Aleyonaria of the, by			611
Charles C. Nutting	681	Catostomus commersonii	549
Caligidæ	439	Cave salamander	555
Caligorgia	714	Cecropinæ	453
sertosa 683, 68		Cecrops latreilii	
Caligus gurnardi		Cedola	596
Calliopiidæ	526	senegalensis	596
Callopeltis obsoletus	565	Cela	597
confinis	565	Cepphus	597
Callornis	608	scorpus	597
		Ceraphanes.	597
Callyodon elere	99	_	
lunula	. 99	anomalus	597
Calobates	595	Ceratella	308
radiceus	595	Ceratopsis	308
Calyptocichla	595	chambersi	308
	595	hastata.	308
Campylops		intermedia	308
hamulus	595		
Campylorhamphus	595	oculifera	308
longirostris	595	robusta	308
Canals of the recent Pentacrinitidæ. The		Ceratosaurus nasicornis	359
Axial, by A. H. Clark	87	Ceratosaurus nasicornis Marsh. On certain	
	341	Genera and Species of Carnivorous Dino-	
Cancer			
fissus	343	saurs, with special Reference to, by Oliver	0
magister 34		P. Hay	351
Cancridæ	/ 343	Cerchne	597
Candona40	00, 401	buteo	597
euplectella		pennipes	597
parallela		Certhia coccinea	609
		falcata	609
recticauda	405		
Candoninæ40	00,401	obscura	609
Canis occidentalis	576	pacifica	609
Cannabia	595	vestiaria	61
propria	595	Certhiidæ	60
Capitonidæ		Ceryle	659
		Chætura major	586
Capparis	596		591
Caprella californica	543	Chaja	
Caprellidæ	543	torquata	59
Caprellidea	543	Chama pellucida	34
Capricalea	596	Chamæbates	59
	596	rufiventris	59
arborea		Chamædaphne calyculata	419
Caprimulgidæ62		_	
Caprimulgus	631	Chambersia	18
grandis	626	Chameleon tree-frog	55
yucatensis/	626	Chara	413
Capya	596	Charadricus leucurus	64
Carbo auritus	605	Charadriidæ	,64
		Charadriformes	60
mexicanus	647		593
Carex	418	Charadriola	
Caricicola	596	singularis	597 597
	506	Charadrine	

P	agc.	P	age.
Charadrius asiaticus	609	Cinnyris nectarinioides	613
gallicus	606	newtoni	589
Charitillas	597	Cinulia obliqua	349
Charitospiza.	598	Cirripedia	344
eucosma	598	Cissopis major	594
Chelarga	598	Citharichthys	476
Chelido	598	Cladornithidæ	604
Chelidorhamphus	598	Cladosocopus	600
orhycterus	598	Clangula	600
			000
Chelydra serpentina 54		Clark, Austin Hobart, The Axial Canals of	
Chenorhamphus	601	the recent Pentacri-	
cyanopectus	601	nitidæ./	87
Chiasoramphe	598	The Homologies of the	
Chilo comptulatalis	393	Arm/ Joints and	
densellus	392	Arm Divisions in	
forbesellus	393	the recent Crinoids	
multipunctellus	393	of the Families of	
placidellus	392	the Comatulida and	
plejadellus	392	/ Pentacrinitidæ	113
puritellus	393	Clidiophora punctata	344
squamulellus	393	Climacarthrus	600
Chimabache haustellata	191	incompletus	600
Chione temblorensis	346	Climacocercus	600
Chionididæ	600	Cliola vigilax	549
Chipmunk		Cnemarchus.	600
	569	Coast of North America, in 1903 and 1904,	000
Chironesimus.	498		
Chlamydotheca	400	with Descriptions of a New Family and	
azteka	400	several New Genera and Species. The	
mexicana	400	Amphipoda collected by the U. S. Bureau	
Chlorestrilda	598	of Fisheries Steamer "Albatross" off the	
Chloreus	598	West, by Samuel J. Holmes	489
oriolus	\598	Coccyx	600
Chlorion	599	americanus	600
Chlorura hyperythra	638	canorus	600
Chœrochilus trimaculella	191	Coccyzus levaillantii	607
Chœrodon	156	. Cœlocentrum	177
Chœrodon in place of Chœrops for a Labroid		(Crossostephanus) palmeri	177
Genus of Fishes, by Theodore Gill	155	palmeri	177
Chœrodon macrodon	156	Cold-blooded vertebrates	548
Chœrops		Cold-blooded Vertebrates of the Indiana	
Chœrops for a Labroid Genus of Fishes.	50, 100	University Farm, Mitchell, Indiana.	
Cheerodon in place of, by Theodore Gill	155	Notes on the Mammals and, by Walter L.	
Cherops jordani	98	Hahn	545
macrodon.		Coleoramphus	600
	155	1.0	600
meleagrides	156	nivalis	000
Chondracanthidæ	434	Collections. Vocabulary of Malaysian Bas-	
Chondracanthus epachthes	476	ketwork: A Study in the W. L. Abbott,	
epacthes	434	by Otis T. Mason	1
Chorophilus nigritus feriarum	558	Collocalia	640
Chrysaëtus	599	Colonosaurus	600
aquilinus/	599	mudgei	600
Chrysemys marginata	567	Colopterus pilaris	592
Chrysocantor	599	Colubris	601
Chrysoptilopicus/	599	mango	601
Cichlomyia	599	melli vorus	601
Cichlopasser	585	minimus	601
Ciconia	599	ourissa	601
Ciconiidæ	29,648	rubens	601
Ciconiopsis	599	Columba ænea	623
antaretiea	599	Columbia carunculata	
Cinclidæ. 585,5		curvirostra	589
Cinclus	599	hodgsoni	605
hydrophilus	599	Columbidæ. 6	
Cincrosa	599	Columbigallina	587
Cinnamopteryx	600	· · · · · · · · · · · · · · · · · · ·	601
ommaniop wry x	000	Columbigallus	001

rag			age.
	601 C	Cossyphodes	155
Comaster	.24 C	Cossyphus macrodon	155
borneensis	24 C	Cotinga tschudii	643
coppingeri	.24 C	otingidæ	593,
discoidea 120, 123, 1		600, 602, 605, 607, 613, 615, 616, 622, 628, 63	
- fimbriata 120, 123, 1		Cottus richardsoni	
iowensis		Coua	603
lineata 120, 123, 1			000
		Crabs from California. Descriptions of Fossil,	
mariæ		by M. J. Rathbun	341
multiradiata 120, 123, 1		Cracidæ	587
sentosa		ractes	603
Comatula	24 C	crambid Moths. Descriptions of New Spe-	
distincta1	24	cies of North American, by W. D. Kearfott.	367
multibrachiata 1	24 C	Crambus bidens	381
notata	24	cockeellus	378
paucicirra1	24	dorsipunctellus	383
pectinata 1:	24	dumetellus	379
	24	intermedius 38	
Comatulida and the Pentacrinitidæ. The	1	nevadellus	384
Homologies of the Arm Joints and Arm Di-		polingi	382
visions in the recent Crinoids of the Fami-		simpliciellus	384
	13	trichusalis	379
	01	youngellus	380
		Praspedoprion	603
		Craugus	603
Conopophagidæ		Crax alector	587
=		Precea	603
	01	communis	603
	46	glocitans	603
Copepods: A List of those found upon the	Y	palustris	603
Fishes of the Pacific Coast, with Descrip-	C	Crenilabrus chabrolii	95
tions of New Genera and Species. North	. 1	macrurus	95
American Parasitic, by Charles Branch	C	Preosaurus	3,355
Wilson4	31	atrox	354
		reurgus	603
	01	excubitor	603
_	01	lanius	603
	01	rufus	603
	//	Cricket frog	557
		Priniger affinis.	645
		ictericus	585
	02		
	02	serinus	595
	- 7	crinoids of the Families of the Comatulida	
	76	and the Pentacrinitide. The Homologies	
	02	of the Arm Joints and Arm Divisions in the	
	85	recent, by A. H. Clark	113
		Procethia	603
cinerea 60	02 C	'rossostephanus	177
cornix	02 C	Crucirostra	598
frugilega 60	02 C	Cruschedula	604
maxima 60	02	revola	604
monedula 60	02 C	cryptobranchus alleghaniensis	550
	43 C	Cryptoglaux	604
		Cryptolechia	189
593, 602, 603, 610, 620, 637, 638, 642, 643, 6	, ,	canariella	195
	02	ciliella	196
/	42	concolorella	195
	02	cretacea	194
	43	huachucella	195
		obscuromaculella	195
/	86	sparsiciliella	201
•	02		194
	02	straminella	194
	02	tentoriferella	
•		tenobolbina	
Corydus		alata	310
Corynorhinus macrotis	77	antespinosa	295

Page	Page.
Ctenobolbina auricularia	Cylindroleberis oblonga
auricularis	Cynoscion nobilis 441, 464, 476
bispinosa	Cyphornis
cavimarginata	magnus 604
ciliata 290, 296, 309, 311	Cypria 400, 408, 410
var. curata	dentifera 400, 405, 407, 419
crassa	exsculpta
curta	obesa
	Cypridide
	Cypridina
fulcrata	brenda
granosa	mariæ
guilleri	oblonga
hammelli 310	Cypridinæ
impressa	Cypridinidæ
informis	Cypridopsis
insolens	vidua 400, 405, 419
loculata	Cypris
major	aurantia
minima	biplicata
minor	flava
obliqua310	The state of the s
_	
oblonga	fuscata
papillosa	gibba 410
punctata310	hirsuta 403
spiculosa	incongruens
spinosa	lævis 408
subcrassa 293, 296, 297, 309, 310, 317	marginata
tumida	monacha
umbonata	pellucida 400, 405
Cuculidæ 595, 596, 600, 603, 607, 611, 614, 619, 644	pubera
Cucullæa bowersiana	reticulata
Cuculus coromandus. 607	sinuata
edolius. 607	virens
gigas 603	1
	Cyprodopsinæ
glandarius 607	Cyprois
madagascariensis	flavata
nævius	marginata 400, 405, 415
persa	monacha
serratus	Cyprus fuscate
Culex aikenii 61	Cypselus comatus
chrysonotum	parvus
consternator	senex 586
daumastocampa	Cystisoma spinosum
eumimetes	Cystisomidæ
fur	Cythere
regulator	americana
spissipes	papillosa
stenolepis. 60	Cythereis 420
stigmatosoma	Cytheridæ
Cursor	Cytheridea
Cursoriidæ	Dacelo
Cyanocitta. 643	Daenis puleherrima 616
ultramarina/arizonæ	Dagela
Cyano-sylvia	hortensis
Cyclocypridinæ	Dall, William Healey, Descriptions and Fig-
Cyclocypris	ures of some Land and Fresh-water Shells
forbesi/	from Mexico, believed to be New
lævis 400,405,408	Decametrocrinus 117
Cyclorhynchus æquinoctialis	rugosus
Cycnus	Decantha. 190,202
Cylindrolehoria (04	Deinodon horridus
Cylindroleberis 400, 422	Delphinornis 604
lobianci	larsenii
mariæ	Dendrium buxifolium
Proc. N. M. vol xxxv—08——47	

	age.		Pag	e.
Dendrobates	604	Dicæidæ		542
familiaris	604	Diceratornis	. (	305
Dendrochelidon	605	satyrus	. (	605
Dendrocolaptes erithacus	585	Dichelestiidæ		453
procurvus	5.648	Dieranella		279
Dendrocolaptidæ		Dieranura.		
Dendroœcia.	605	Dieruridæ		306
erythroptera	605	Didelphis virginia.		568
* 1				
Dendrotreron	605	virginiana		547
Dentophorus	605	Diemictylus viridescens		557
Depressaria		Dilara		605
alienella	200	locustella	. (	605
apiella	200	Dilobella	279,	311
barbarella	200	Dilophalieus	. 6	605
betulella	200	Dinopium		606
cinereocostella	200	(Picoides) erythronotus		60 <i>6</i>
groteella	200	Dinornis struthioides.		628
heracliana	200	Dinornithidæ		628
	200	Dinosaurs, with special Reference to Cerate		120
juliella	200			
maculatella		saurus nasicornis Marsh. On certain Gener		
togata	200	and Species of Carnivorous, by Oliver I		
Description of New Fossil Liverwort from the		Hay		351
Fort Union Beds of Montana, by F. H.		Diplochelidon		60€
Knowlton	157	Diplochilus		606
Descriptions and Figures of some Land and		xanthochlorus	(	606
Fresh-water Shells from Mexico, believed to		Diplodocus	. :	362
be New, by W. H. Dall	177	Diplodon websteri		181
Descriptions of a New Family and several		Diplodonta harfordi		344
NewGenera and Species. The Amphipoda,		Diplootocus		606
collected by the U. S. Bureau of Fisheries		Dissemuroides		606
Steamer Albatross off the West Coast of	1	Dissemuropsis		606
North America, in 1903 and 1904, with, by		Dissoura		606
	489			718
Samuel J. Holmes	409	Distichoptilum		
Descriptions of Eighteen New Species and		verrillii 682,		
Two New Genera of Fishes from Japan and		Dolicopterus		606
the Riu Kiu Islands, by John Otterbein		viator		600
Snyder	93	Dorosera rotundifolia		419
Descriptions of Five Species of North Amer-		Dorota albastrigilella		191
ican Fossil Turtles, Four of which are New,		Doryptena		102
by Oliver P. Hay	161	okinawae	102,	103
Descriptions of Fossil Crabs from California,		tanegasimæ		104
by M. J. Rathbun	341	Drasteria horrida		270
Descriptions of New Genera and Species.		Drepanella		311
North American Parasitic Copepods: a List		ampla		312
		bigeneris		
of those found upon the Pacific Coast, with,	491	bilateralis		
by Charles Branch Wilson	431			
Descriptions of New Genera. New American		crassinoda290		
Paleozoic Ostracoda. Preliminary Revi-		nitida		312
sion of the Beyrichiidæ, with, by E. O.		elongata		312
Ulrich and Ray S. Bassler	277	maera 290		
Descriptions of New Species. A Generic Re-		nitida,		290
vision of American Moths of the Family		richardsoni	, 291,	29
Œcophoridæ, with, by August Busck	187	canadensis		313
Descriptions of New Species of North Ameri-		Drepanididæ 609, 614	, 627,	62
can Crambid Moths, by W. D. Kearfott	367	Dromiceiidæ		598
Descriptions of some New Mosquitoes from		Dromius		60
		Drymochares		61:
Tropical America, by H. G. Dyar and Fred-		Dryocolaptes		60
crick Knab		major		60
Desmosomidæ	81	martius		60
Dewetia 5				60
Diadophis punctatus		minor		
Diatræa alleni		viridis		60
differentialis		Dryptosaurus incrassatus	350,	30
idalis	391	Dumetella		
parallela	391	felivox		60
saccharalis		Durrantia		19

P	age.		Page.	,
Durrantia obiterella	207	Eosphæniscus gunnari	. 60	8
piperatella	197	Epeleustia scabella.		
Dyar, Harrison G. and Frederick Knab. De-		Epicallima		
scriptions of some New Mosquitoes from		argenticinctella		
Tropical America	53	coloradella		
Dybowskia	612	dimidiella		
Dyspetornis	607	edithella		
Eafa	607	quadrimaculella./		
maculata	607	Epops		
Echinarachnius gibbsii		upupa		
Echinoidea 342, 34		Eptesicus fuscus		
Echmatemys rivalis.	164	Erebus edusa		
Echthrogaleus coleopratus	452	lunata		
torpedinis	451	Eremopezus		
Edolius	607	eocænus		
Egatheus	607	Ergasilidæ		
Egretta	607	Erichthonius hunteri		
Ehretia elliptica.	205	Erionetta		
Eido		Eriornis		
albapalpella		antareticus		
albopalpella	193	Erithacus moussieri		
Eigenmanni and Plagiogrammus hopkinsi.		Erpetocypris		
Notes on Two Rare California Fishes, Rimi-	1.00	Erythromachus leguati		
cola, by John Otterbein Snyder	183	Erythropus		
Eighteen New Species and Two New Genera		gallicus		
of Fishes from Japan and the Riu Kiu		Etheostoma cœruleum		
Islands. Descriptions of, by John Otter-		Ethmia		
bein Snyder	93	albistrigella		
Elainea elegans.	607	albitogata		
incompta	631	apicipunctella		
tumbezana.	631	arctostaphylella		
wagæ	631	aurifluella		
Elainopsis.	607	caliginosella		
Elasmogorgia	717	chambersella		
filiformis		confusella		
Emarginata	634	coquillettella	. 20	
Emberiza leconteii	629	coranella		
militaris Emberizoides marginalis	644 599	discotrigella	. 20	
melanotis	599	fuscipedella		
Empidornis	607	hagenella		
Emys lativertebralis	166	josephinella		
Enchelyurus ater.	111	lassenella		
flavipes	111	longimaculella		
hepburni	110	macelhosiella marmorea.		
Encrinus caput-medusæ	131	mirusella.		
parræ,	131	monticola.		
Endoxocrinus 130		semilugens		
alternicirrus91		semiombra		
parræ		semitenebrella.	. 20	
sibogæ	131	subcœrulea.		
wyville-thomsoni91		trifurcella.		
Endrosis		obscurella.		
lacteella	203	umbramarginella		
Enodes	607	zelleriella.		
Entomis	309	Eubates		
impressa		Eucallornis.		
obliqua	311	Euclemensia. 1		
oblonga	310	bassettella		
plicata		schwarziella.		
sigma	311	Eudactylina uncinata		
umbonata		Eudiocrinus granulatus.	,	
Entomophila	608	indivisus		
australis	608	japonicus		
Eopodoces	608	varians		
Eosphæniscus	608	Eudrepanis,		
	000			./

rage.	Page,
Eufernaldia	Fishes, Rimicola eigenmanni and Plagio-
argenteonervella	grammus hopkinsi. Notes on Two Rare
Eugerygone	California, by John Otterbein Snyder 183
Euglandina livida	Five Species of North American Fossil Tur-
rosea	tles, Four of which are New. Descriptions
Eugrotea	of, by Oliver P. Hay. 161
yavapai	Floricola 589
Eumeces fasciatus	Flying squirrel. 569
Eumeyrickia	Forehead. New Examples of American
trimaculeila	
Eumuricea 718	Formation of Geodes with Remarks on the
pusilla	Silicification of Fossils, by Ray S. Bassler. 133
Euplectes	Formicariidæ
Eupoda	Formicivora arechavaletæ 643
Euptilotis	genei
Eurhynchus	Fort Union Beds of Montana. Description of
Eurychilina	New Fossil Liverwort from the, by F. H.
Eurycope 84	Knowlton
magnispinis 84	Fossil Crabs from California. Descriptions of,
truncata	by M. J. Rathbun
Eurypylus	Fossil Liverwort from the Fort Union Beds
Eurystheus dentatus	of Montana. Description of New, by F. H.
Examples of American Indian Skulls with	Knowlton. 157
Low Forehead. New, by Aleš Hrdlička 171	Fossil Turtles, Four of which are New. De-
Eypathistoma	scriptions of Five Species of North Ameri-
Fabiola	can, by Oliver I'. Hay 161
shalleriella	Fossils. The Formation of Geodes with
A. A	Remarks on the Silicification of, by Ray S. Bassler
Falco bonnelli	
candicans	Fox squirrel. 568
cayennensis	Francolinus 610
serpentarius	Fresh-water Shells from Mexico, believed to
Falconidæ	be New. Descriptions and Figures of some
Families of the Comatulida and the Penta-	Land and, by W. H. Dall 177
crinitidæ. The Homologies of the Arm	Fringilla albicollis 614
Joints and Arm Divisions in the recent	amandava 588
Crinoids of the, by A. H. Clark	cannabina
Family and several New Genera and Species.	carduelis
The Amphipoda collected by the U. S.	citrinella
Bureau of Fisheries Steamer Albatross	erythrophthalma
off the West Coast of North America, in	flammea
1903 and 1904, with Descriptions of a New,	flavirostris
by Samuel J. Holmes	linaria 584, 642
Family Gnathiidæ from the Atlantic Coast	lulensis
of North America. Some New Isopods of	montifringilla642
the, by Harriet Richardson	ornata 598
Family Œcophoridæ, with Descriptions of	rosea
	spinus
New Species. A Generic Revision of	violacea 644
American Moths of the, by August Busck. 187	Fringillidæ
Fanissa	985, 599, 614, 617, 618, 625, 629, 632, 638, 642
sylvicola 609	
Figures of some Land and Fresh-water Shells	
from Mexico, believed to be New. Descrip-	T CALLED CONTINUES OF THE CONTINUES OF THE CALLED CONT
tions and, by W. II. Dall	armata
Finschia 609	Funinculinidæ. 682,700
Fishes. Chœrodon in place of Chœrops for a	Furnariidæ
Labroid Genus of, by Theodore Gill 155	Further Report on the Ostracoda of the
Fishes from Japan and the Riu Kiu Islands.	United States National Museum, by R. W.
Descriptions of Eighteen New Species and	Sharpe399
Two New Genera of, by John Otterbein	Gadus macrocephalus 440, 475, 476
Snyder 93	Galbula
Fishes of the Pacific Coast, with Descriptions	Galbulidæ 592, 616
of New Genera and Species. North Ameri-	Galeorhinus zyopterus 453, 459, 476
can Parasitic Copepods: a List of those	Galerita 602
found upon the, by Charles Branch Wilson. 431	Gallirex johnstoni
The state of the s	,

P	age.	Pa	σA
Gallophasis	610		580
Gambo	610		
		Gerdana	
Gammaridæ	539		193
Gammaridea	492	Gill, Theodore, Chœrodon in place of Chœ-	
Garter snake	566		155
Gasteropoda 342, 344, 34	6,349		611
Gauria	610	Glareola coromanda	635
Gavia	610		635
Gelochelidon	610		635
Genera and Species. North American Para-	010		
			611
sitic Copepods: a List of those found upon			611
the Fishes of the Pacific Coast, with De-			611
scriptions of New, by Charles Branch		Glycymeris	344
Wilson	431	veatchii	349
Genera and Species of Carnivorous Dinosaurs,			161
with special Reference to Ceratosaurus nasi-		Gnathia	
cornis Marsh. On certain, by Oliver P.			486
Hay.	351		
	001		485
Genera and Species. The Amphipoda col-			487
lected by the U.S. Bureau of Fisheries			483
Steamer "Albatross" off the West Coast of		Gnathiidæ from the Atlantic Coast of North	
North America, in 1903 and 1904, with De-		America. Some New Isopods of the Fam-	
scriptions of a New Family and several		ily, by Harriet Richardson	483
New, by Samuel J. Holmes	489		101
Genera Deinodon Leidy, Dryptosaurus Marsh,			183
and Albertosaurus Osborn	356	muscarum	
Genera. New American Paleozoic Ostra-	000		
1			100
coda. Preliminary Revision of the Bey-			611
richiidæ, with Descriptions of New. By	1		611
E. O. Ulrich and Ray S. Bassler	277	Gorgonacea	714
Genera of Fishes from Japan and the Riu Kiu	1	Gorgonia purpurea	722
Islands. Descriptions of Eighteen New	1	Gorgonidæ	722
Species and Two New, by John Otterbein		Gracilipes	
Snyder	93		529
Generic Names applied to Birds during the	30		
			527
Years 1901 to 1905, inclusive, with further	3		611
Additions to Waterhouse's "Index Gen-			597
erum Avium," by C. W. Richmond	583	Gray fox	575
Generic Revision of American Moths of the		squirrel	569
Family Œcophoridæ, with Descriptions of			561
New Species, by August Busck	187	A	557
Generum Avium, Generic Names applied		The state of the s	569
to Birds during the Years 1901 to 1905, in-			
clusive, with further Additions to Water-			563
	*00		288
house's Index, by C. W. Richmond	583		293
Genus Homoptera Boisduval. A Revision of			299
some Species of Noctuidæ heretofore re-		klædeni	287
ferred to the, by J. B. Smith	209	linnarssoni	295
Genus Labrosaurus Marsh and its species	351		292
Genus of Fishes. Cherodon in place of Che-			289
rops for a Labroid, by Theodore Gill	155		
Genus Ramphalcyon (Pelargopsis). A Revi-	100		310
	0.00		310
sion of the Kingfisher, by H. C. Oberholser.	657	Gruidæ 588, 626,	641
Geochelidon	610	Gryphus	611
Geocichla61	0,611	Gupista	611
Geocichloides/	610		611
Geodes with Remarks on the Silicification of	- 1		612
Fossils. The Formation of, by Ray S.			612
Bassler	133		
Geo-Kichla.		Gymnothorax chlamydatus	94
	610	odiosus	94
singularis	610		612
Geoccia orryctera	611		612
Geopega	611		592
Geophilus	611		612
jasijatere	611	Hæmobaphes cyclopterina	458

rage.	rage.
Hahn, Walter L. Notes on the Mammals and	Hierax subbuteo
Cold-blooded Vertebrates of the Indiana	tinnunculus
University Farm, Mitchell, Indiana 545	Himatione maculata
Haleyon	Hirundinidæ 588, 606, 617, 620, 621, 627
alcedo	Hirundo cinerea
amauropterus	ducata 588
bruniceps	melanoleuca
Halipteris707	Hoary bat. 581
christii	Hoerataria
contorta	Hog-nose snake
Haliragoides 527	Holaxonia. 683,714
Halisceptrum	Hollina
cystiferum 682, 684, 698	antespinosa
Halliela	armata
Halohippus	cavimarginata
Haplocichla	emaciata
Haploniseus	granifera 315, 317
bieuspis 77	informis
excisus 75	insolens 315
retrospinis	kolmodini
Haploops tubicola	longispina
Hargeria	radiata
Harpaleus	spiculosa
Harpinia affinis	tricollina
oculata 521	Holmes, Samuel J. The Amphipoda col-
plumosa 524	lected by the U. S. Bureau of Fisherics
Hatschekia hippoglossi	Steamer Albatross off the West Coast of
pinguis 455, 477	North America in 1903 and 1904, with De-
Hay, Oliver P. Descriptions of Five Species	scriptions of a New Family and several New
of North American Fossil	Genera and Species
Turtles, Four of which are	Homologies of the Arm Joints and Arm Divi-
New 161	sions in the recent Crinoids of the Families
On certain Genera and	of the Comatulida and the Pentacrinitidæ,
Species of Carnivorous Di-	by A. H. Clark
nosaurs, with special	Homoptera albofasciata
Reference to Ceratosaurus	atritineta
nasicornis Marsh 351	Homoptera Boisduval. A Revision of some
Heliolais	Species of Noctuidæ heretofore referred to
Heliometra maxima	the Genus, by J. B. Smith
tanneri	Homoptera calycanthata
Helionympha613	cinerea
Heliophilus	cingulifera
taunaysii	duplicata
Heliornithidæ	
Helminthophaga	
Hemiprocne 613	edusina
120mproduction	edusina
Hemiprocnidæ	edusina.       229         exhausta       221         fietilis.       222
Hemiprocnidæ         605, 613           Hemiura         624	edusina.       229         exhausta.       221         fictilis.       222         galbanata.       243
Hemiprocnidæ       605, 613         Hemiura       624         Herpetocypridinæ       400, 413	edusina       229         exhausta       221         fictilis       222         galbanata       243         guadulpensis       222
Hemiprocnidæ       605, 613         Hemiura       624         Herpetocypridinæ       400, 413         Herpetocypris       400, 413	edusina.     229       exhausta.     221       fictilis.     222       galbanata.     243       guadulpensis.     222       horrida.     270
Hemiprocnidæ       605, 613         Hemiura       624         Herpetocypridinæ       400, 413         Herpetocypris       400, 413         Hesperornis gracilis       612	edusina.     229       exhausta.     221       fietilis.     222       galbanata.     243       guadulpensis.     222       horrida.     270       intenta.     261
Hemiprocnidæ   605, 613   Hemiura   624   Herpetocypridinæ   400, 413   Herpetocypris   400, 413   Hesperornis gracilis   612   Hesperornithidæ   612	edusina.     229       exhausta.     221       fictilis.     222       galbanata.     243       guadulpensis.     222       horrida.     270       intenta.     261       involuta.     225
Hemiprocnidæ         605, 613           Hemiura         624           Herpetocypridinæ         400, 413           Herpetocypris         400, 413           Hesperornis gracilis         612           Hesperornithidæ         612           Hetereleotris arenarius         100	edusina.     229       exhausta.     221       fictilis.     222       galbanata.     243       guadulpensis.     222       horrida.     270       intenta.     261       involuta.     225       lineosa.     243
Hemiprocnidæ         605, 613           Hemiura         624           Herpetocypridinæ         400, 413           Herpetocypris         400, 413           Hesperornis gracilis         612           Hesperornithidæ         612           Hetereleotris arenarius         100           clara         101	edusina     229       exhausta     221       fictilis     222       galbanata     243       guadulpensis     222       horrida     270       intenta     261       involuta     225       lineosa     243       lunata     225
Hemiprocnidæ         605, 613           Hemiura         624           Herpetocypridinæ         400, 413           Herpetocypris         400, 413           Hesperornis gracilis         612           Hesperornithidæ         612           Hetereleotris arenarius         100           clara         101           Heterodon platirhinos         564	edusina.     229       exhausta.     221       fictilis.     222       galbanata     243       guadulpensis.     222       horrida     270       intenta     261       involuta     225       lineosa     243       lunata     225       minerea     238
Hemiprocnidæ         605, 613           Hemiura         624           Herpetocypridinæ         400, 413           Herpetocypris         400, 413           Hesperonis gracilis         612           Hesperornithidæ         612           Hetereleotris arenarius         100           clara         101           Heterodon platirhinos         564           Heteromesus granulatus         82	edusina.     229       exhausta.     221       fietilis.     222       galbanata.     243       guadulpensis.     222       horrida.     270       intenta.     261       involuta.     225       lineosa.     243       lunata.     225       minerea.     238       nigricans.     231, 232
Hemiprocnidæ         605, 613           Hemiura         624           Herpetocypridinæ         400, 413           Herpetocypris         400, 413           Hesperornis gracilis         612           Hesperornithidæ         612           Hetereleotris arenarius         100           clara         101           Heterodon platirhinos         564           Heteromesus granulatus         82           greeni         84	edusina     229       exhausta     221       fietilis     222       galbanata     243       guadulpensis     222       horrida     270       intenta     261       involuta     225       lineosa     243       lunata     225       minerea     238       nigricans     231, 232
Hemiprocnidæ   605, 613   Hemiura   624   Herpetocypridinæ   400, 413   Herpetocypris   400, 413   Herpetocypris   400, 413   Hesperornis gracilis   612   Hesperornithidæ   612   Hetereleotris arenarius   100   clara   101   Heterodon platirhinos   564   Heteromesus granulatus   82   greeni   84   spinescens   83	edusina     229       exhausta     221       fictilis     222       galbanata     243       guadulpensis     222       horrida     270       intenta     261       involuta     225       lineosa     243       lunata     225       minerea     238       nigricans     231, 332       obliqua     238       penna     241
Hemiprocnidæ         605, 613           Hemiura         624           Herpetocypridinæ         400, 413           Herpetocypris         400, 413           Hesperornis gracilis         612           Hesperornithidæ         612           Hetereleotris arenarius         100           clara         101           Heterodon platirhinos         564           Heteromesus granulatus         82           greeni         84           spinescens         83           Heteroxenicus         613	edusina     229       exhausta     221       fictilis     222       galbanata     243       guadulpensis     222       horrida     270       intenta     261       involuta     225       lineosa     243       lunata     225       minerea     238       nigricans     231,332       obliqua     238       penna     241       plenipennis     233
Hemiprocnidæ         605, 613           Hemiura         624           Herpetocypridinæ         400, 413           Herpetocypris         400, 413           Hesperornis gracilis         612           Hesperornithidæ         612           Hetereleotris arenarius         100           clara         101           Heterodon platirhinos         564           Heteromesus granulatus         82           greeni         84           spinescens         83           Heteroxenicus         613           Hexanemus         613	edusina     229       exhausta     221       fictilis     222       galbanata     243       guadulpensis     222       horrida     270       intenta     261       involuta     225       lineosa     243       lunata     225       minerea     238       nigricans     231, 332       obliqua     238       penna     241
Hemiprocnidæ         605, 613           Hemiura         624           Herpetocypridinæ         400, 413           Herpetocypris         400, 413           Hesperornis gracilis         612           Hesperornithidæ         612           Hetereleotris arenarius         100           clara         101           Heterodon platirhinos         564           Heteromesus granulatus         82           greeni         84           spinescens         83           Heteroxenicus         613           Hexanemus         613           Hierax         613	edusina       229         exhausta       221         fietilis       222         galbanata       243         guadulpensis       222         horrida       270         intenta       261         involuta       225         lineosa       243         lunata       225         minerea       238         nigricans       231,232         obliqua       238         penna       241         plenipennis       233         putrescens       225,272         rosa       228
Hemiprocnidæ         605, 613           Hemiura         624           Herpetocypridinæ         400, 413           Herpetocypris         400, 413           Hesperornis gracilis         612           Hesperornithidæ         612           Hetereleotris arenarius         100           clara         101           Heterodon platirhinos         564           Heteromesus granulatus         82           greeni         84           spinescens         83           Heteroxenicus         613           Hexanemus         613           Cæsius         613	edusina     229       exhausta     221       fictilis     222       galbanata     243       guadulpensis     222       horrida     270       intenta     261       involuta     225       lineosa     243       lunata     225       minerea     238       nigricans     231,232       obliqua     238       penna     241       plenipennis     233       putrescens     225,272       rosæ     225,272
Hemiprocnidæ         605, 613           Hemiura         624           Herpetocypridinæ         400, 413           Herpetocypris         400, 413           Hesperornis gracilis         612           Hesperornithidæ         612           Hetereleotris arenarius         100           clara         101           Heterodon platirhinos         564           Heteromesus granulatus         82           greeni         84           spinescens         83           Heteroxenicus         613           Hexanemus         613           Hierax         613	edusina       229         exhausta       221         fietilis       222         galbanata       243         guadulpensis       222         horrida       270         intenta       261         involuta       225         lineosa       243         lunata       225         minerea       238         nigricans       231, 232         obliqua       238         penna       241         plenipennis       233         putrescens       225, 272         rose       228         rubi       266

15.7	ge.	rage.	
Homoptera umbripennis	231	Ilyocypris gibba 400, 410, 411, 412	2
uniformia	269	Ilyodromus	
	245		
unilineata		pectinatus	)
viridans	224	"Index Generum Avium." Generic Names	
woodii	261	applied to Birds during the Years 1901 to	
Hopkinsi. Notes on Two Rare California		1905, inclusive, with further Additions to	
Fishes, Rimicola eigenmanni and Plagio-		Waterhouse's, by C. W. Richmond 583	3
grammus, by John Otterbein Snyder	183	Indian Skulls with Low Forehead. New Ex-	
Hoplitica	194	amples of American, by Aleš Hrdlička 17:	1
Hoplochelys cælata		Indiana University Farm, Mitchell, Indi-	
crassa	164	ana. Notes on the Mammals and Cold-	
Horizillas	614	blooded Vertebrates of the, by Walter L.	
Hortulanus.	614	Hahn	=
erythrophthalmus	614		
montanus	614	Inga	
nigricollis	614	sparsiciliella	
House snake	566	Inoceramus subundatus	9
Hrdlička, Aleš. New Examples of American		Inusia	5
Indian Skulls with Low Forehead	171	antillarum	5
Huhus	614	Iolanthe acanthonotus	3
Hybognathus nuchalis	549	decorata	3
Hydrichla	614	Iolella	3
Hydrolagus colliei	. 476	glabra	
Hydrolegus	614		2
silvestrianus	614	Iridophanes. 61	
Hydropeleia.	614		
	607		
Hydrornis		Ischnosoma	
Hyla pickeringii		bacilloides 8	
versicolor			1
Hylacon	660		1
Hylocentrites	615	greeni 8	1
ambulator	615	quadrispinosum 8	1
Hylodes	615	spinosum 8	1
Hylonax	615	I I I I I I I I I I I I I I I I I I I	1
Hypalocrinus	0,130	Isocrinus	
naresianus	131	alternicirrus	
Hyperia medularum	490	asteria	
Hyperiidæ.	490	blakei	
	615		
Hypermegethes		(Cenocrinus) asteria	
Hyphantornis badius	600	decorus	
dimidiatus/	600	(Isocrinus) blakei	1
grandis/	615	decorus	1
tricolor/	600	naresianus 12	6
Hypocryptadius	615	parræ	9
cinnamoneus	615	pendulus	31
Hypsigenys	155	sibogæ	29
Hypsypops rubicundus 43	4,476	wyville-thomsoni 126, 128, 12	29
Ianthopsis bovallii.	73	Isopoda of the Superfamily Aselloidea from	
Ibididæ/	607	the Atlantic Coast of North America. Some	
Ichla.	615		1
Iehthyaëtus/	615	Isopods of the Family Gnathiidæ from the	1
pisciyorus	615		
Ichthyornis dispar	600	New, by Harriet Richardson 48	
Ichthyornithidæ	600	Isotremornis	
Ichtyopteryx/	615	nordenskjoldi 61	16
gracilis	615	Ixobrychus	6
Icteridæ/	7,647	Jacamerops	6
Ictinus/	615	Jacanidæ62	
milvus	615		77
Idiocichla	615		78
Idiococcyx	616	nanseni	
Idiotriceus	616		
Ilyocypris		Janiridæ	
			57
bradyi 400, 41	0,411	lutzii	57

ra	ge.	l'	ag	e.
Japan and the Riu Kiu Islands. Descrip-		Knipolegus hudsoni	0	331
tions of Eighteen New Species and Two		Knowlton, Frank Hall. Description of New		
New Genera of Fishes from, by John Otter-		Fossil Liverwort from the Fort Union Beds		
bein Snyder	93	of Montana	1	157
Jefferson salamander	550	Koroga		502
Joints and Arm Divisions in the recent Cri-		megalops		
noids of the Families of the Comatulida and		Koslowia.		617
the Pentacrinitidæ. The Homologies of		Krimnochelidon.		617
	119			
the Arm, by A. H. Clark	113	Kyammodes	è	320
Jonesella	278	Labroid Genus of Fishes. Chœrodon in place		
Jonesina		of Chœrops for a, by Theodore Gill		155
arcuata	324	Labrosaurus	5	351
bolliaformis	325	ferox	52, 3	353
bradyana	324	fragilis	é	3.52
craterigera324	4,325	lucaris38	51, 3	352
fastigiata	324	suleatus 3	52, 3	353
fodicata	324	Labrus macrodontus. 1		
Kasnakowia	616	Lælaps incrassatus		350
koslowi	616	Lakota.		498
	616	carinata		498
Kaznakowia	010			
Kearfott, William Dunham. Descriptions		Lamprochelidon		617
of New Species of North American Crambid		Lampronotus		617
Moths	367	auratus		617
Kelea	616	Lampropeltis doliatus triangulus		566
Kenopia	617	Lamprophonus	-	617
Kermes.	188	musicus	-	617
Kingfisher Genus Ramphaleyon (Pelargop-		turdus		617
sis). A Revision of the, by H. C. Ober-		variegatus		617
holser	657	viscicorus		617
	322	Lamprotornis		607
Kirkbya annectens				183
Kirkbyina		Lampsilis explicata		
Kloedenella	317	(Proptera) salinasensis		183
clarkei		Land and Fresh-water Shells from Mexico, be-		
halli	319	lieved to be New. Descriptions and Figures		
pennsylvanica 318	8,319	of some, by W. II. Dall		173
Kloedenellinæ	317	Laniellus		61
Klœdenia	2,317	Laniidæ 5	93,	60
apiculata	301	Lanius cayanus		623
centricornis	301	superbus		593
concinna	301	Large-winged bat		58
fimbriata	301	Laridæ		
granulata	301	Larus canus.		61
9	301	minutus		61
initialis		ridibundus		61
intermedia	301			
marginata	301	rissa		61
jerseyensis	301	Lasiurus borealis		
manliensis deckerensis	301	cinereus 5		
marginalis	301	Leonardia		61
montaguensis	301	woodi		61
nearpassi	301	Leonardina		61
oculina	301	Leopard frog		56
parasitica	301	Lepeoptheirus bifurcatus		44
prænuntia	301	brachyurus4		
		constrictus		
punetillosa	301			44
retifera	302	insignis		
scotica	302	longipes4		
simplex	302	nordmannii		
smocki	302	pacificus 4		
tuberculata	302	parviventris4	176,	47
turgida	318	salmonis	140,	47
wallpackensis.	302	thompsoni		44
wilckensiana	302	Leperditia		28
plicata	302	Lepidaplois loxozonus.		9
	002	macrurus		9
		mirabilis		9
Descriptions of some New Mosquitoes from	F0			47
Tropical America	53	Lepidopsetta bilineata		21

Pa	age.	P	age.
Leptocephalidæ	83	Macrocephalon	619
Leptocephalus flavirostris	93	maleo	619
Leptogorgia721,722	2,724	Macronectes	619
caryi		Macronyx tenellus.	597
floræ		Macropus	619
purpurea 683, 684		caixana	619
	632		
Leptotriccus sylviolus		phasianellus	,
Lernæenicus mendusæus	458	Macrorhamphus.	618
Lernæopoda beani 470		Maetra stantoni	349
bicauliculata 472		Mæra dubia∫	539
californiensis 475	5, 477	spinicauda	539
extumescens	5, 476	Malacodus	619
falculata 473	3,477	Malacopteron	614
gibber	1,477	Malacorhamphus	619
Lernæopodidæ	464	araucanus	619
Lerneidæ	458	Malacurus	619
Lesticocampa schedocyclia	64	Malaysian Basketwork: A Study in the W. L.	
Leucophrya	617	Abbott Collections. Vocabulary of, by	
Leucosticte reborowskii	617	Otis T. Mason.	1
Liljeborgia brevicornis	526	Malimbus nigricollis.	620
Liljeborgiidæ	526	Malurus galactotes	621
Limicolæ.	626	Mammals	567
Limnophylax	618	Mammals and Cold-blooded Vertebrates of	
marmorata	618	the Indiana University Farm, Mitchell,	
Linaria pusilla	640	Indiana. Notes on the, by Walter L.	
Linophaga	618	Hahn	545
canescens	618	Mancalla	619
montium	618	californiensis	619
rubra	618	Manguinhosia	53
Lithosteornis	618	Marchantia pealei	157
Little brown bat	9.581	polymorpha 157,158	
Liverwort from the Fort Union Beds of Mon-	1	sezannensis	
tana. Description of New Fossil by F. H.		Marchantites erectus.	158
Knowlton.	157	Margaritella	349
Loborhamphus	618	Maria	619
nobilis	618	MacCragania	
		MacGregoria	619
Loncornis	618	Maridus	619
erectus	618	Marila	619
Long-tailed triton	555	Marmota monax	569
Longirostris/	618	Marsh. On certain Genera and Species of	
Low Forehead. New Examples of American		Carnivorous Dinosaurs, with special Refer-	
Indian Skulls with, by Ales Hrdlicka	171	ence to Ceratosaurus nasicornis, by Oliver	
Loxia fuliginosa//	638	P. Hay	351
orix	609	Martula	619
rubicilla	640	Martyringa 189	. 190
Loxorhynchus	341	latipennis	190
grandis/	2,343	Mason, Otis T., Vocabulary of Malaysian	
Loxorynchus	618	Basketwork: A Study in the W. L. Abbott	
albipennis	618	Collections	1
curvirostra.	618	Megacephalus	620
grandis	342	bitorquatus	620
Lucar	618		
		Megalorhamphus	620
Lunatia	349	asiaticus	620
Luscinia	619	Megapod'd:e	619
ædon.	619	Megaxenops	620
megarhynchos	619	Melanhyphantes	620
Lutreola vison	576	Melaniparus semilarvatus	630
Lycodontis mordax	476	Melanocorypha torquata	595
Lysianassa	503	Melanoleuca	620
Lysianassidæ	492	p.ea	620
Lysianella	505	Melanonyx	620
Macao	619	Melanopteryx	621
splendidus	619	Meleagris 63	
Machimia	194	satyra	641
Macoma nasuta	342	Menyanthes trifoliata.	418
ALGUANGE ALGUANGE AND	042	Acces allones difference	410

	age.	Mitchell T. P. St. J. St. J.	е.
Mephitis putida	576 635	Mitchell, Indiana. Notes on the Mammals and Cold-blooded Vertebrates of the Indiana	
Merion.	621		545
Merula.	621	Mniotiltidæ 599,625,	
Mesolia.	370	Mola mola	
baboquivariella	374		572
huachucaella	374		622
oraculella			622
Prionapteryx	375		622
Metacrinus	9,130	Monoculus	416
acutus	130	fuscatus	403
angulatus	130	Montana. Description of New Fossil Liver-	
cingulatus	130	wort from the Fort Union Beds of, by F. H.	
costatus	130	Knowlton	157
mosleyi	130		622
murrayi	130	Moscha	623
var. nobilis	130	carunculata	623
timorensis	130	Mosquitoes from Tropical America. De-	
nodosus	130	scriptions of some New, by H. G. Dyar and	
rotundus 88,89,91		Frederick Knab	53
var. interruptus	130		639
serratus	130		599
stewarti	130		625
suluensis	130		643
superbus	130	indica 594,	
var. tuberculatus	130		633
tuberosus	130		613
varians	130		632
wyvillii	130	phoenicurus	
Metancylornis	621	-0	613
Metis	346	rubecula	
Metopa pacifica	524	rufa	
Metopidæ	524		613
Mexico, believed to be New. Descriptions			646
and Figures of some Land and Fresh-water		sibilatrix	
Shells from, by W. H. Dall	177	suecica	
Micraëtus	621	titys	63:
holmbergianus	621		643
Micripodidæ	4,644	troglodytes	623
Microchelidon	621	Motacillidæ 594, 597, 625, 629,	641
Microgoura	621	Moths. Descriptions of New Species of North	
meeki	621	American Crambid, by W. D. Kearfott	367
Microgouridæ	621	Moths of the Family Œcophoridæ, with De-	
Microlyssa	621	scriptions of New Species. A Generic Re-	
Microparra	622	vision of American, by August Busck	183
Micropsites	622	Mulinia densata	34
pygmæus	622	Mulleria	59
Microtriceus	622	Munna	79
Microtrogon	622	fabricii80	
fulvescens	622	kroyeri	8.
galbuloides	622	truncata	75
Microtus ochrogaster 547, 568, 57	1,572	Munnidæ	79
pennsylvanicus 56	8,572	Munnopsidæ	8
pinetorum 573	2,577	Murænidæ	9.
auricularis	572	Muriceidæ 683,	
Microura superciliaris	637	Muricella	71
Milk snake	566	complanata 683, 684,	
Mimidæ	7,618	Muscaccipiter	623
Mink	576	Muscadivores	623
Minytrema melanops	549	Muscicapa atricapilla	643
Mirafra phoenicuroides	588	carolinensis	618
Misamichus	622	gaimardi	60'
pallasii	622	latirostris	59
Miserythrus	622	obsoleta	63
leguati	622	riisi	62'
Miccouri alvull	173	seminartita	60'

1 ag	c.	1 a	ge.
Muscicapa sulphurea	647	Nesocharis	626
Muscicapidæ5	90,	shelleyi	626
591, 599, 601, 607, 609, 623, 624, 627, 629, 640, 6	643	Neverita recluziana	342
	623	New American Paleozoic Ostracoda. Pre-	
	616	liminary Revision of the Beyrichiidæ, with	
Musophagidæ		Descriptions of New Genera, by E. O.	
	623	Ulrich and Ray S. Bassler	277
	597	New. Descriptions and Figures of some Land	
• 0	615	and Fresh-water Shells from Mexico, be-	
			177
•	590	lieved to be, by W. H. Dall.	111
	645	New. Descriptions of Five Species of North	
V 1	623	American Fossil Turtles, Four of which are,	
	623	by Oliver P. Hay	161
	623	New Examples of American Indian Skulls	
·	615	with Low Forehead, by Aleš Hrdlička	171
maculata	€32	New Family and several New Genera and	
nematura	614	Species. The Amphipoda collected by the	
rufimarginata	605	U. S. Bureau of Fisheries Steamer "Alba-	
umbretta	611	tross," off the West Coast of North America,	
Myiotheras	623	in 1903 and 1904, with Descriptions of a, by	
griseus	623	Samuel J. Holmes	489
luctuosus	623	New Fossil Liverwort, from the Fort Union	
Myiotriceus	623	Beds of Montana. Description of, by	
	624	F. H. Knowlton	157
	624	New Genera and Species. North American	
Myotis lucifugus 547, 578, 579,	580	Parasitic Copepods: a List of those found	
subulatus 578,		upon the Fishes of the Pacific Coast, with	
velifer 547,		Descriptions of, by Charles Branch Wilson.	431
	593	New Genera of Fishes from Japan and the	
Myzomyia lutzii	53	Riu Kiu Islands. Descriptions of Eight-	
Myzorhynchella lutzii	53	een New Species and Two, by John Otter-	
	458	bein Snyder	93
-	624	New Genera, New American Paleozoic	
	624	Ostracoda. Preliminary Revision of the	
	624	Beyrichiidæ, with Descriptions of, by E. O.	
Nasicornis Marsh. On certain Genera and		Ulrich and Ray S. Bassler	277
Species of Carnivorous Dinosaurs, with	- 1	New Isopoda of the Superfamily Aselloidea	٠
special Reference to Ceratosaurus, by	- 1	from the Atlantic Coast of North America.	
	351	Some, by Harriet Richardson	71
Nassa californiana		New Isopods of the Family Gnathiidæ from	• •
Natrix sipedon		the Atlantic Coast of North America, by	
	624	Harriet Richardson	483
Vicetorinia abusananya	590	New Mosquitoes from Tropical America.	100
	- 1	Descriptions of some, by H. G. Dyar and	
	589		50
	589	Frederick Knab.	53
Nectariniidæ		New Species. A Generic Revision of Amer-	
	550	ican Moths of the Family Œcophoridæ,	1.07
	624	with Descriptions of, by August Busck	187
rothi	624	New Species and Two New Genera of Fishes	
	625	from Japan and the Riu Kiu Islands. De-	
* /	625	scriptions of Eighteen, by John Otterbein	
	625	Snyder	93
	625	New Species of Neotropical Orthoptera of the	
	533	Family Acrididæ. Two, by James A. G.	
	533	Rehn	395
	532	New Species of North American Crambid	
	531	Moths. Descriptions of, by W. D. Kear-	
	625	fott	367
	625	Newnhamia patagonica	417
	625	Newt	557
Neotropical Orthoptera of the Family Acri-		Nicippe tumida	526
didæ. Two New Species of, by James A. G.		Nigrita arnaudi	637
	395	Noetua edusa	225
* *	453	lunata 225,	
	453	squammularis	253
Vocahates	305	undularie	221

I	age.	P	age.
Noctuidæ heretofore referred to the Genus	-	Odontospiza	627
Homoptera Boisduval, A Revision of		Œcophora.	190
some Species of, by J. B. Smith	209	sulphurella	203
North America, in 1903 and 1904, with De-		Œcophoridæ, with Descriptions of New Spe-	
scriptions of a New Family and several		cies. A Generic Revision of American	404
New Genera and Species. The Amphipoda		Moths of the Family, by August Busck	187
collected by the U. S. Bureau of Fisheries Steamer "Albatross" off the West Coast of,		Œdienemidæ	635
by Samuel J. Holmes.	489	Olbiorchilus On certain Genera and Species of Carnivorous	627
North America. Some New Isopoda of the	409	Dinosaurs, with special Reference to Cera-	
Superfamily Aselloidea from the Atlantic		tosaurus nasicornis Marsh, by Oliver P.	
Coast of, by Harriet Richardson	71	Hay	35
North America. Some New Isopods of the		Oncorhynchus gorbuscha	
Family Gnathiidæ from the Atlantic Coast		kisutch	432
of, by Harriet Richardson	483	nerka 440, 47	3, 47
North American Crambid Moths. Descrip-		tschawytscha 439, 441, 470	
tions of New Species of, by W. D. Kearfott	367	Onisimus	503
North American Fossil Turtles, Four of which		Opimia	459
are New. Descriptions of Five Species of,		exilis	459
by Oliver P. Hay	161	graeilis	470
North American Parasitic Copepods: a List		Opossum	568
of those found upon the Fishes of the Pacific		Orchilus,	62
Coast, with Descriptions of New Genera		eristatus	62
and Species. By Charles Branch Wilson	431	Orchomenella affinis	495
Note on Antrodemus Leidy	353	grœnlandica	49
Notes on the Mammals and Cold-blooded		minuta	49
Vertebrates of the Indiana University		nanus	49
Farm, Mitchell, Indiana, by Walter L.	E 4 E	Oregon skull	49- 17
Hahn	545	Oregon skull Oreias	62
Notes on Two Rare California Fishes, Rimi- cola eigenmanni and Plagiogrammus hop-		Oreomyias	62
kinsi, by John Otterbein Snyder	183	Oreomystis	62
Notioeichla	626	Oreomyza	62
Notiospiza	626	Oreoscopus	62
Notodromadinæ		Orientation of the valves.	28
Notodromas		Oriolidæ59	8,61
entzi.	/417	Oriolus caudacutus	58
fuscatus	/ 417	flavus	64
madaraszi	417	galbula	61
monacha	5,417	Or tes	62
oculatus	417	Ornithomimus velox	35
Notropis whipplei	549	Orochelidon	62
Nucula truncata	349	Orodynastes	62
Numenius pusillus	633	Orthoceras	13
Numida	626	Orthoptera of the Family Acrididæ. Two	
Numidica	626	New Species of Neotropical, by James A.	20
Nutting, Charles C. Aleyonaria of the Cali-	004	G. Rehn	39. 62:
fornian Coast	681	OrtyxOssifraga	
Nyctagreus	626 604	albicilla	62
Nyctala	618	Osteornis	613
Nyctimene	626	Ostracoda of the United States National Mu-	010
flammula	626	seum. A further Report on the, by R. W.	
stridula	626	Sharpe	39
Nyetornis	626	Ostracoda. Preliminary Revision of the	
Nymphaea	418	Beyrichiidæ, with Descriptions of New	
Nystactes	626	Genera. New American Paleozoic, By	
Oberholser, Harry C. A Revision of the		E. O. Ulrich and Ray S. Bassler	27
Kingfisher Genus Ramphaleyon (Pelar-		Ostrea brewerii	34
gopsis)	657	Oticulus	628
Observations on the Skull of Ceratosaurus		Otididæ	62
nasicornis Marsh	359	Otis bengalensis	62
Ocyplanus	626	Otus	628
proeses	626	bakkamoena	628
Ocypodidæ	346	Owenia	62
Odontophorus	605	Oxylabes	62

rage			rage.
Oxyporus	28 P	avonaria californica	705
J F J	28   P	ecten andersoni	346
0	28	coalingaensis	342
	28	crassicardo	346
T T	28	nutteri	342
Pacific Coast, with Descriptions of New		wattsi	342
Genera and Species. North American		ecula	629
Parasitic Copepods: a List of those found	P	elargopsis: A Revision of the Kingfisher	
upon the Fishes of the, by Charles Branch		Genus Ramphaleyon, by H.C. Oberholser.	657
Wilson 45	31 P	elargopsis	659
Palæoapterodytes	29	burmanica,	670
	29	dichrorhyncha	663
Palæospheniscus bergi	29	floresiana/	679
Palamedea cristata	12	fraseri	663
	97	gigantea/	668
Paleozoic Ostracoda. Preliminary Revision		gouldi,	667
of the Beyrichiidæ, with Descriptions of		intermedia	666
New Genera. New American, by E. O.		malaccensis	678
Ulrich and Ray S. Bassler 27	77	melanorhyncha eutreptorhyncha	663
Palicus 34	48	sasak6	79,680
Pandarinæ48	50	simalurensis	671
Pandarus eranchii	76 P	elargos	629
Pandionidæ61	15	niger	629
Panopea concentrica	49 P	elasgia	630
generosa		elecanidæ	604
Paracandona 400, 40		elecanus bassanus	633
(Candona) euplectella 40		elecypoda	
euplectella 400, 40		elecyrhynchus	630
Paradisæidæ		leucogaster	630
	V	endulinus	630
Paralabrax maculato-fasciatus 443, 47		polonicus	630
	/	enguina	630
	V -	ennatula	688
	18	aculeata 682,6	
,		ennatulacea	
	-	ennatulidæ6	
		entacrinitidæ: The Axial Canals of the	02,000
Parasitic Copepods: A List of those found upon	. 1	recent, by A. H. Clark	87
the Fishes of the Pacific Coast, with De-		The Homologies of the Arm	01
scriptions of New Genera and Species.		Joints and Arm Divisions	
North American. By Charles Branch Wil-		in the recent Crinoids of	
-	31 .	the Families of the Coma-	
	29	tulida and the, by A. H.	
	29	Clark	113
	29 P	entacrinus maclearanus	131
	526	mulleri	
	13	narcsianus	,
Paridæ 585, 586, 593, 595, 609, 627, 629, 631, 634, 63	38 p	entametrocrinidæ	130
	100	enthestes	117
	1		630
/	100	enthornis	630
- /	00 1	erenopterus	630
	200	erenopterus	630
		eriophthalmus	104
- /	33 P	erispheniscus	630
biarmicus	177	wimani	630
	1077	erissites wardii	158
	44	erissolax brevirostris	349
and the second s	00	erissotriceus	631
	80 P	eromyscus leucopus	,
	0.1	michiganensis	568
	31 P	ersa	631
penculinus		turaco	631
	E8 P	etacula	631
Passerherbulus 588, 62		canicularia	631
		etrochelidon murina	627
Pavo bicalcaratus63	34	tibialis	621

Pag	ge.	F	age.
Phacoides acutilineatus	345	Phanogenia duplex	124
Phæca	331	echinoptera	124
	331	elongata	124
	631	graeilis	124
Phæocyma æruginosa	272	grandicalyx	124
	272	japonica	124
	272	littoralis	124
	273	macrobrachius	124
_		maculata	124
bethunei 260,5			
calycanthata 269,5		magnifica	124
	273	meridionalis	124
cingulifera 261,		nobilis	124
colorado		novæ-guineæ	124
curema 250,5		orientalis	124
duplicata		parvicirra	124
	272	peronii	124
edusina 229,	272	quadrata	124
exhausta	272	regalis	124
fietilis 222,5	272	robustipinna	124
galbanata	273	rotalaria	124
helata	273	rubiginosa	124
horrida 270,		schlegelii	124
insuda 234,		serrata	124
	273	stelligera	124
	272	trichoptera	124
largera		typica	124
lineosa		valida	124
lunata		variabilis	124
		Phasianalector	632
lunifera		maeartneyi	632
metata		Phasianidæ	587
minerea		591, 594, 605, 610, 632, 633, 634, 63	
	272		591
norda		Phasianus argus.	587
obliqua 247,272,		gallus	
penna 241,		meleagris	626
Picinipolaria	272	Phibalura flavirostris	636
r	272	Philomedes	
	272	brenda 40	
rubi 266,	273	Philydra	632
rubiata 265,	273	Phœnicophaus	596
salicis	272	Phœnicopteridæ	646
saundersii	272	Pholadomya subelongata	349
squammularis253,	273	Pholidauges femoralis	591
undularis	272	Phoniomyia	69
var. umbripennis	272	simmsi	68
uniformis	273	Phormoplectes	632
unilineata	273	Phororhacidæ	642
viridans	272	Photidæ	541
woodii	273	Photis reinhardi	543
yavapai	273	Phoxocephalidæ	518
	631	Phragmites	632
	631	arundinaeea	632
	631	locustella	632
Phalacrocoracidæ		salicaria	632
Phalacrocorax dilophus	605	Phrixocephalus	463
	269	cincinnatus 40	31, 476
	631	Phronima sedentaria	490
	588	Phronimidæ	490
	123	Phrygilus	632
Phanogenia		enucleator	632
	124	vulgaris	632
	124	Phyllastrephus leucopleurus	64
	124	scandens	636
	124	Phyllobates	632
	124	erythronotus	632
	124	Phyllomyias subviridis	58
divaricata	IMI		

Pa	ge.	Pa	age.
Phylloœcia	632	Poceile superciliosa	634
ehloroleuea	632	Poeciloides	634
Picidæ. 599, 603		Pogoniulus	634
	559	Pogonornis	
Pickering tree-frog	636		634
Pieus eafer		Pogonotriceus zeledoni	616
(Chrysoptilopieus) smithii	599	Polioeichla	634
varius	600	Poliolais	634
Pimelometopon pulcher 441	, 477	helenoræ	634
Pimephales notatus	549	Polypleetron	634
Pinaroeorys	632	argus	634
Pine-tree lizard	563	Pomarinus	635
Pine vole	572	fuscus	635
Pinna calamitoides.	349	Poneropsar	635
Pintado.	633	Potamocypris	400
numida	633	smaragdina	400
Pipistrellus subflavus		Potamolegus	635
Pipra	633	superciliaris	635
delieiosa	587	furvieollis	635
leucocephala	633	magniplumis	635
leucocilla	633	Potentilla palustre	418
punetata	642	Prairie cottontail	574
Pipridæ		meadow mouse	57
Piranga azaræ	606	Pratineola	635
	625	Preliminary Revision of the Beyrichiidæ,	000
eyanietera			
	344	with Descriptions of New Genera. New	
Pisobia	633	American Paleozoic Ostracoda. By E. O.	
Pitangus taylori	646	Ulrich and Ray S. Bassler	277
Placentula	277	Preoneornis	635
Placopharynx duquesnii	549	roridus	635
Placostomus	633	Primitia	8, 313
Plagiogrammus hopkinsi	,185	Primitiella	279
Plagiogrammus hopkinsi. Notes on Two	,	Primnoidæ	
Rare California Fishes, Rimicola cigen-		Pringa minuta	633
manni and, by John Otterbein Snyder	183	Prionapteryx	370
Plegiolophus vancouverensis			
Plagiolophus vaneouverensis		baboquivariella	374
Plancus	633	nebulifera	
maior	633	serpentella	376
Planorhamphus	633	stephens	369
Platyrhamphus	633	Prionoehilus	635
Platyrhynehus eaneroma	633	brasiliensis	635
polyehropterus	60	Probateus	636
supereiliaris/	633	roseus 58	3, 636
Platystrophia lynx	134	Procellaria glacialis	612
Platytriecus	633	pelagica	648
Pleetrophanes	634	Procellariidæ	648
Plethodon æneus.		Proeniatidæ.	
	555		598
einereus	,	Proetolabus	396
glutinosus	553	bullatus	396
Pleurogrammus monopterygius 439, 440	,447	pulehripennis	396
Pleurota	, 190	Prodotes	636
bicostella	191	Promepieus	636
Pleustidæ	531	Proparoides	636
Plexauridæ	.719	Prosphorocichla	636
Ploceidæ	600	Prosopolepis jocosa	64
609, 615, 621, 625, 626, 627, 632, 637, 638		Protoptilidæ	
Ploceus eastancofuseus.	600	Prunellidæ.	590
nigerrinus/		Psalidoramphos 58	
rubiginogus * * *	621		
rubiginosus	600	Psaliurus	
Plotoides	634	acevalianus	636
surinamensis	634	Psainmogorgia	719
Plumarella	715	arbuscula 683, 684	
longispina 683, 684,	,716	simplex 683, 684	
Podoceropsis nitida	543	spauldingi 683, 684	1,721
Podoces biddulphi	608	torreyi	
hendersoni	608	Psar	636
humilis	637	variegatus	636
	301	turn gatus	030

Page.	Page,
Psettichthys melanostictus 440, 47	7 Ramphaleyon capensis gigantea
Pseudagelæus	- 00
Th. 1 111	300,001,000,010
	800000000000000000000000000000000000000
Pseudammomanes	666, 667, 668, 669, 670
Pseudanthracia squammularis	gurial 659, 661, 669,
Pseudemys rubriventris	
Pseudochondracanthus	
diceraus 436, 47	
Pseudocorys	661, 666, 667, 669, 670
Pseudogerygone rubra	isoptera 659, 661, 671,
Pseudonigrita	
Pseudopodoces	
	January 001,000,001,000,010
Pseudospermestes	ja · a
goossensi 63	malaccensis 659,
Pseudospheniscus	
interplanus 63	7
The second secon	, ,
	002,010,010,010,010
Pseudoxenicus	simalurensis 659, 661, 671,
Pseudozosterops	672, 673, 674, 676, 678, 679
Psiloeorsis	sodalis 659, 661,
cryptolechiella	
dubitatella19	/8-8
faginella	gouldi 658
obsoletella 19	
quercicella 196, 19	
reflexella	/
Psittacidæ 601, 619, 622, 63	/ malaccensis 658
Psittacus aterrimus 60	melanorhyncha dichrorhyn-
galeatus	
pygmæus	/
	/
Psittparrus	cha 660, 663
Psophia crepitans	melano-
Pteroclidæ 59	rhyncha 660,
Ptilocorys60	
Ptilopus? incognita	1
	/
Ptilosarcus	
quadrangularis 682, 684, 68	
Puffinidæ	Ramphosteon
Puffinus 63	
flavirostris	
Putorius noveboracensis	
Pyenonotidæ	, pipiens
591, 592, 595, 597, 601, 615, 636, 643, 646	Rare California Fishes, Rimicola eigenmanni
Pyrgitina63	
americana	
Pyrocypris	
Pyrorhamphus	Crabs from California
berlepschianus 63	Recent Pentacrinitidæ. The Axial Canals of
Pyrrhocorax63	the, by A. H. Clark 87
Pyrrhula rhodochlamys	
Pytelia ansorgei	
caniceps	75 AH 4
cameeps	Reguliidæ
	Reguliidæ 627
Querquedula	Reguliidæ
Querquedula.638Rail-fence lizard.56	Reguliidæ
Querquedula         63           Rail-fence lizard         56           Rallidæ         62	Reguliidæ
Querquedula         63           Rail-fence lizard         56           Rallidæ         62           Ramphaleyon         657,660	Reguliidæ 627 Rehn, James A. G. Two New Species of Neotropical Orthoptera of the Family Acrididæ 395 Reichenowia 638
Querquedula         63           Rail-fence lizard         56           Rallidæ         62           Ramphaleyon         657,660,66           amauroptera         657,660,66	Reguliidæ 627 Rehn, James A. G. Two New Species of Neotropical Orthoptera of the Family Acrididæ 395 Reichenowia 638 Remarks on the Silicification of Fossils. The
Querquedula         63           Rail-fence lizard         56           Rallidæ         62           Ramphaleyon         657,660,66           amauroptera         657,660,66	Reguliidæ. 627 Rehn, James A. G. Two New Species of Neotropical Orthoptera of the Family Acrididæ. 395 Reichenowia. 638 Remarks on the Silicification of Fossils. The Formation of Geodes, with, by Ray S.
Querquedula         63           Rail-fence lizard         56           Rallidæ         62           Ramphalcyon         657,660           amauroptera         657,660,66           capensis burmanica         659	Reguliidæ 627 Rehn, James A. G. Two New Species of Neotropical Orthoptera of the Family Acrididæ. 395 Reichenowia 638 Remarks on the Silicification of Fossils. The Formation of Geodes, with, by Ray S. Bassler. 133
Querquedula       63         Rail-fence lizard       56         Rallidæ       62         Ramphaleyon       657,660         amauroptera       657,660,666         capensis burmanica       659         661,669,670,671,672	Reguliidæ 627 Rehn, James A. G. Two New Species of Neotropical Orthoptera of the Family Acrididæ. 395 Reichenowia. 638 Remarks on the Silicification of Fossils. The Formation of Geodes, with, by Ray S. Bassler. 133 Remiz 638
Querquedula     63       Rail-fence lizard     56       Rallidæ     62       Ramphaleyon     657, 660       amauroptera     657, 660, 660       capensis burmanica     65       661, 669, 670, 671, 672     673, 675, 677, 678, 678	Reguliidæ 627 Rehn, James A. G. Two New Species of Neotropical Orthoptera of the Family Acrididæ 395 Reichenowia. 638 Remarks on the Silicification of Fossils. The Formation of Geodes, with, by Ray S. Bassler. 133 Remiz. 638 Rengerornis. 638
Querquedula     63       Rail-fence lizard     56       Rallidæ     62       Ramphalcyon     657, 660       amauroptera     657, 660, 66       capensis burmanica     659       661, 669, 670, 671, 672     673, 675, 677, 678, 679       capensis     658, 661, 663, 664	Reguliidæ         627           Rehn, James A. G. Two New Species of Neotropical Orthoptera of the Family Acrididæ         395           Reichenowia         638           Remarks on the Silicification of Fossils         The Formation of Geodes, with, by Ray S. Bassler         133           Remiz         638           Renggerornis         638           leucophthalmus         638
Querquedula     63       Rail-fence lizard     56       Rallidæ     62       Ramphaleyon     657, 660       amauroptera     657, 660, 660       capensis burmanica     65       661, 669, 670, 671, 672     673, 675, 677, 678, 678	Reguliidæ 627 Rehn, James A. G. Two New Species of Neotropical Orthoptera of the Family Acrididæ. 395 Reichenowia. 638 Remarks on the Silicification of Fossils. The Formation of Geodes, with, by Ray S. Bassler. 133 Remiz. 638 Renggerornis. 638 leucophthalmus. 638
Querquedula     63       Rali-fence lizard     56       Rallidæ     62       Ramphaleyon     657, 660       amauroptera     657, 660       62, 661, 669, 670, 671, 672     673, 675, 677, 678, 678       capensis     658, 661, 663, 664       665, 667, 668, 670, 671, 672	Reguliidæ         627           Rehn, James A. G. Two New Species of Neotropical Orthoptera of the Family Acrididæ         395           Reichenowia         638           Remarks on the Silicification of Fossils. The Formation of Geodes, with, by Ray S. Bassler         133           Remiz         638           Rengerornis         638           Rengerornis         638           Renilla         587,714
Querquedula     63       Rall-fence lizard     56       Rallidæ     62       Ramphalcyon     657, 660       amauroptera     657, 660, 66       capensis burmanica     659       661, 669, 670, 671, 672     675, 675, 677, 678, 678       capensis     658, 661, 663, 664       665, 667, 668, 670, 671, 672     673, 675, 676, 677, 678, 678	Reguliidæ         627           Rehn, James A. G. Two New Species of Neotropical Orthoptera of the Family Acrididæ         395           Reichenowia         638           Remarks on the Silicification of Fossils. The Formation of Geodes, with, by Ray S.         133           Remiz         638           Remiz         638           Rengerornis         638           Renilla         587,714           amethystina         682,684,714
Querquedula     63       Rail-fence lizard     56       Rallidæ     62       Ramphalcyon     657, 660       amauroptera     657, 660, 66       capensis burmanica     659       661, 669, 670, 671, 672     673, 675, 677, 678, 679       capensis     688, 661, 663, 664       665, 667, 668, 670, 671, 672     673       673, 675, 676, 677, 678, 679     678, 675       cyanopteryx     659	Reguliidæ         627           Rehn, James A. G. Two New Species of Neotropical Orthoptera of the Family Acrididæ.         395           Reichenowia.         638           Remarks on the Silicification of Fossils.         The Formation of Geodes, with, by Ray S.           Bassler.         133           Remiz.         638           Renggerornis.         638           leucophthalmus         638           Renilla         587,714           Renillidæ         682,684,714           Renillidæ         682,714
Querquedula       63         Rail-fence lizard       56         Rallidæ       62         Ramphaleyon       657, 660         amauroptera       657, 660, 666         capensis burmanica       65         661, 669, 670, 671, 672       673, 675, 677, 678, 679         capensis       658, 661, 663, 664         665, 667, 668, 670, 671, 672       673         673, 675, 676, 677, 678, 675       673, 675, 676, 677, 678, 679         cyanopteryx       659         661, 664, 672, 676, 678       678, 678, 678	Reguliidæ         627           Rehn, James A. G. Two New Species of         Neotropical Orthoptera of the Family           Acrididæ         395           Reichenowia         638           Remarks on the Silicification of Fossils. The Formation of Geodes, with, by Ray S.         133           Remiz         638           Rengerornis         638           Rengerornis         638           Renilla         587,714           Renillidæ         682,714           Report on the Ostracoda of the United States
Querquedula     63       Rail-fence lizard     56       Rallidæ     62       Ramphalcyon     657, 660       amauroptera     657, 660, 66       capensis burmanica     659       661, 669, 670, 671, 672     673, 675, 677, 678, 679       capensis     688, 661, 663, 664       665, 667, 668, 670, 671, 672     673       673, 675, 676, 677, 678, 679     678, 675       cyanopteryx     659	Reguliidæ         627           Rehn, James A. G. Two New Species of Neotropical Orthoptera of the Family Acrididæ         395           Reichenowia         638           Remarks on the Silicification of Fossils. The Formation of Geodes, with, by Ray S. Bassler         133           Remiz         638           Rengerornis         638           Rengerornis         638           Renilla         587,714           amethystina         682,684,714           Renillidæ         7           Report on the Ostracoda of the United States           National Museum. A further, by R. W.

1	age.	P	'age.
Reptiles	562	Rubicilla	640
Retropluma	341	Rubricapilla	640
Revision of American Moths of the Family		alnus	640
Œcophoridæ, with Descriptions of New		Rufipes	640
Species. A Generic, by August Busck	187	vulgaris	640
Revision of some Species of Noctuidæ here-		Rupicula	640
fore referred to the Genus Homoptera Bois-		albogularis	640
duval, by J. B. Smith	209	rufiventris	640
Revision of the Beyrichiidæ, with Descrip-		threnothorax	640
tions of New Genera. New American		Ruwenzorornis	640
Paleozoic Ostracoda. Preliminary, by E.		Rynchopidæ	9,636
O. Ulrich and Ray S. Bassler	277	Rynchops	589
Revision of the Kingfisher Genus Ram-		Sabethes longipes	63
phaleyon (Pelargopsis), by H. C. Ober-	1	sehausi	63
holser	657	tarsopus	62
Rhacura	72	Saccharivora	640
pulchera	74	Salangana	640
Rhadina	639	Salarias biseriatus	6, 107
Rhamphosynthlipsis	639	musearus	109
Rheidæ	610	sinuosus	109
Rhinichthys atronasus	549	undecimalis	110
Rhipornis	639	Salix	418
Rhondella	639	Salmo iridens	470
Rhopoeichla	639	Salvelinus malma 441, 469, 470, 475	
Rhopornis	639	Sapayoa	641
Rhus glabra	574	aenigma	641
vernix	419	Sarracenia purpurea	419
Rhynchæïtes	639	Satyra	641
messelensis	639	Saxidomus gracilis	342
Rhynchodon	639	Say bat	578
Rhynchotrema capax	134	Seæorhynchus	638
Riacama	639	Scaridæ	99
caliginea	639	Sceloporus undulatus	563
Richardson, Harriet. Some New Isopoda of	7.1	Sch@nia	641
the Superfamily		Scina.	490
Aselloidea from the		Scinidæ.	490
Atlantic Coast of		Seirpus.	418
North America	71	Sciuropterus volans.	569
Some New Isopods of		Sciurus carolinensis	569
the Family Gnath-		niger rufiventer	568
iidæ from the At-		Scofieldia	314
lantic Coast of		bilateralis	314
North America	483	Scolopacidæ 596, 603, 618, 625, 633, 639	
Richmond, Charles W. Generic Names ap-	100	Scolopax erythropus	596
plied to Birds		fusca	596
during the Years		glottis	624
1901 to 1905, in-		nemoricola	
clusive, with fur-		sabini	625
ther Additions		semipalmata	648
to Waterhouse's		undulata	624
"Index Gene-		Scopelocheirus coecus	648
rum Avium"	583		500
Rimicola eigenmanni		Scopidæ	597
Rimicola eigenmanni and Plagiogrammus	1, 100	Scops	641
hopkinsi. Notes on Two Rare California		Zorca	648
Fishes, by John Otterbein Snyder	183	Scorpus umbretta. Scutella breweriana.	597
Rimicola musearum	184		342
Ring-neck snake	564	Sebastodes glaucus 467	
Ripæcola.	639	rubrivinctus	
locustella	639	Seiren arborea	641
Ripidicala	640		641
Riu Kiu Islands. Descriptions of Eighteen	UEU	pratensis	641
New Species and Two		ricardi	641
New Genera of Fishes		rupestris	641
from Japan and the,		Seisura	641
by John Otterbein		cinerea	641
Snyder:	93	maculata	641
		maculant	041
Proc. N. M. vol xxxv-0848	8		

T	age.	7)-	
Seisura neglecta	641	Spatula elypeata400	
Semioscopis		Species. A Generic Revision of American	1, 41.
allenella	201	Moths of the Family (Ecophoridæ, with De-	
aurorella	201	scriptions of New, by August Busck	1.01
inornatella	201		183
megamicrella	201	Species and Two New Genera of Fishes from Japan and the Riu Kiu Islands. Descrip-	
merriccella	201	tions of Eighteen New, by John Otterbein	
packardella	201	Snyder	0.
steinkellneriana	201	Species. North American Parasitic Cope-	9;
Semiparus	642	pods: A List of those found upon the Fishes	
Sericornis gutturalis.	627	of the Pacific Coast, with Descriptions of	
Serinus.	642	New Genera and, by Charles Branch Wilson	43
rendalli	589	Species of Carnivorous Dinosaurs, with spe-	40.
Sharpe, Richard W. A further Report on	000	cial Reference to Ceratosaurus nasicornis	
the Ostracoda of the United States National		Marsh. On certain Genera and, by Oliver	
Museum	399	P. Hay.	351
Shells from Mexico, believed to be New. De-	000	Species of Neotropical Orthoptera of the Fam-	901
scriptions and Figures of some Land and		ily Acrididæ. Two New, by James A. G.	
Fresh-water, by W. H. Dall	177	Rehn	398
Sieberocitta	642	Species of Noctuidæ heretofore referred to the	000
Silieificat on of Fossils. The Formation of		Genus Homoptera Boisduval. A Revision	
Geodes, with Remarks on the, by Ray S.		of some, by J. B. Smith	209
Bassler	133	Species of North American Crambid Moths.	
Silvestrius	642	Descriptions of New, by W. D. Kearfott	367
Siolia	642	Species of North American Fossil Turtles,	
spinicauda	642	Four of which are New. Descriptions of	
Siphonalia	346	Five, by Oliver P. Hay	161
Siren lacertina	550	Species. The Amphipoda collected by the	
Sitella	5,642	U. S. Bureau of Fisheries Steamer Alba-	
Sitocorax	0,642	tross off the West Coast of North America,	
Sitta chrysoptera	642	in 1903 and 1904, with Descriptions of a New	
Sittidæ	5, 642	Family and several New Genera and, by	
Sittiparus 636	6,642	Samuel J. Holmes	489
Skulls with Low Forehead. New Examples		Spelerpes bislineatus	556
of American Indian, by Aleš Hrdlička	171	longicaudus	555
Skunk	576	maculicaudus 546, 555	, 548
Slimy salamander	553	Spermologa	642
Small shrew	577	Spheniscidæ	591
Smiliornis	642	608, 611, 615, 616, 621, 624, 628, 629, 630, 637	,64
penetrans	642	Spilornis bacha	592
Smith, John B. A Revision of some Species		Spiny soft-shelled turtle.	567
of Noctuidæ heretofore referred to the Genus		Spirocypris	
Homoptera Boisduval	209	passaica	
Snapping turtle	567	tuberculata 400, 405	
Snyder, John Otterbein. Descriptions of		Spizites	642
Eighteen		Spizocorys personata	586
New Species		Spotted salamander	552
· and Two New		Spreading adder	564
Genera of		Spreo albicapillus.	633
Fishes from		Stachyptilidæ	
Japan and the		Stachyptilum	708
Riu Kiu Is-	0.0	quadridentatum	
lands	93	Steamer Albatross off the West Coast of	, 100
Notes on Two		North America, in 1903 and 1904, with De-	
Rare Cali-		scriptions of a New Family and several New	
fornia fishes,		Genera and Species. The Amphipoda col-	
R i m i c o l a eigenmanni		lected by the U. S. Bureau of Fisheries, by	
		Samuel J. Holmes	489
and Plagio- grammus		Steganura	643
hopkinsi	183	Stelgidocichla	643
Solenolambrus	346	Stellcrocitta	643
Some New Isopoda of the Superfamily Asel-	070	Stenogorgia	723
loidea from the Atlantic Coast of North		kofoidi 683, 684	
America, by Harriet Richardson	71	Stercorariidæ	638
Sparvius ruficollis	645	Stereolepis gigas	
- L		1 00	

Page.	Page.
Stereornithes	Sylvia rufa
Sterna	Sylvicola
albifrons	Sylviidæ 589, 596, 601, 604, 605,
eantiaca598	609, 612, 616, 619, 626, 627, 632, 634, 639, 646, 648
easpia	Sylvilagus floridanus mearnsi 547, 574
dougalli	Symphoricarpos symphoricarpos 574
hirundo	Sympodium. 686
minuta	armatum 682, 684, 686
nigra	Synallaxis cururuvi 593
Steusloffia	ruficapilla593
Stictornis	Synaphe
Stilipedidæ535	Synaptomys cooperi stonei
Stilipes	Tachynautes
distincta	Tadorna
Stipituropsis	Taeniotriceus
Stipiturus	andrei / 644
Stone lemming mouse 570	Tænioptera erythropygia
Stoparola643	striaticollis
Storer snake	Tamarrha
Storeria occipito-maculata 565	bittenella
Streptostyla	delliella203
bartschii	niveosella
jilitlana	Tamias striatus
toyuca	Tamphaleyon capensis
Strepula. 277, 284	Tanagra
lineata 296	albirostris
lunatifera. 306	leucocephala
reticulata 297	tatao
	Tangaridæ. 593, 594, 606, 616, 625, 64
	Tantalus falcinellus 60
Strigidæ	1.07
Striped tree-frog	*
Strix alba	brasiliensis
flammea	Teleoceras fossiger
nivea 612/	Teleornis
nyctea 612	impressus
tengmalmi	Telesto
Stroparola luctuosa	ambigua
Struthio casuarius	rigida
Struthiones	Temia 64
Struthus	Terebratalia occidentalis
Strychnos	Terenotriccus
Study in the W. L. Abbott Collections. Vo-	Tereronidæ 63
cabulary of Malaysian Basketwork: by	Terrapene carolina
Otis T. Mason	longinsulæ
Sturnidæ 591,607,611,621,635,636	ornata167,168
Sturnus cinclus	Tersina cærulea 598
Stylatula	Testudo orthopygia
elongata	Tetema
Stylatulidæ	Tetradella
Superfamily Aselloidea from the Atlantic	affinis
Coast of North America. Some New Iso-	bohemica30
poda of the, by Harriet Richardson 71	bussacensis30
Surattha	earinata30
indentella	eomplicata
santella	decorata
Sycobrotus insignis. 632	digitata30
Sylosella	erratica30
Sylvia bæticata	harpa30
fitis	(Kiesowia) dissecta. 30
herbicola 599	mamillosa 30
	radians 30
luseinia, 619	
paludicola	
palustris	lunatifera
philadelphia	marchica30
phragmitis	angustata 30

Page.

Page.

Tetradella marchica lata	306	Trachyphonus vaillantii	636
palmata	306	Tragopan	646
quadrilirata	307	Trebinæ	447
var. simplex	307	Trebinus tenuifurcatus	447
ribeiriana	307	Treleudytcs	647
simplex	307	crassa	647
subquadrans	307	Treposella	314
Tetrao alchata	592	lyoni	, 315
arborea	596	Treronidæ	648
francolinus	610	Triakis semifasciatum	450
gibraltaricus	628	Trichites	595
Tetraonidæ 596, 605, 608, 64	0,645	Trichophorus ieterinus.	591
Tetrix	645	notatus	615
niger	645	Trichostoma	580
sylvicola	645	Triclonella	
Thamnophilus cyanocephalus	600	determinatella	208
punctatus	584	pergandcella	203
(Silvestrius) flavescens	642	Trigonia evansiana.	349
Thamnophis sirtalis	566	leana	349
Thapsinillas	645	Tringa arenaria.	608
Thaumantias	645	fulicaria.	588
Thaumasius	645	glacialis	588
Thaumatocrinus 11		glareola	596
			590
Thaumatopsis atomosella		hypoleucos.	60:
coloradella	386	leucophaeamorinella	599
crenulatella 38	′		
edonis	386	ochropus	590
fernaldella	386	temminekii	633
gibsonella	387	Trionyx spiniferus.	56
magnifica	386	Trochilidæ	
nortella	386	Trochilus longirostris	589
pectinifer	386	Troglodytes	629
pexella		aëdon	629
repanda		browni	64
striatella	386	Troglodytidæ	
Theropoda	362	Trogon antisianus	59
Thescelocichla	645	neoxenus	60
Thrasyaccipiter	645	Trogonidæ	, 61
seminocturnis	645	Tropical America. Descriptions of some New	
Thrasys	646	Mosquitoes from, by H. G. Dyar and Fred-	
Thryorehilus	646	erick Knab	5
Tiaris	598	Tropiometra	12
Tiger salamander	552	Trygonoides	64
Tiliornis	646	capensis	64
senex	646	Tryphanidæ	49
Timaliidæ	586,	Tryphosa	49
593, 594, 613, 614, 615, 616, 624, 625, 636, 63	7,642	* cœca	49
Timber wolf	576	Turdidæ585, 601, 606, 610, 612, 617, 627, 631	, 63
Tinamulus	646	Turdus aurantius	61
decoloratur	646	azureus	62
paludum	646	citrinus	61
virescens	646	longirostris	60
Titiza	646	roseus	6, 62
lightfooti	646	Turnicidæ	62
Tityra viridis	593	Turritella ocoyana	34
Toad	557	pescaderoensis	34
Todirhamphus.	646	Turtles, Four of which are New. Descriptions	
pectoralis	646		
ruficeps	646	of Five Species of North American Fossil,	10
· Todirostrum ecaudatum,	631	by Oliver P. Hay	16
Tolmarchus.	646	Two-lined triton	55
Torgos	646	Two New Genera of Fishes from Japan and	
Totanus	596	the Riu Kiu Islands. Descriptions of	
stagnatilis	596	Eighteen New Species and, by John Otter-	
Trachodon	357	bein Snyder	9
1100H000H	001	1 Community and a community an	

Pag	e.	P	ege.
Two New Species of Neotropical Orthoptera	į	Vulpes fulvus	575
of the Family Aerididæ, by J. A. G. Rehn.	395	Vultur auricularis	646
Two Rare California Fishes, Rimicola eigen-		gryphus	611
manni and Plagiogrammus hopkinsi.		serpentarius	,612
Notes on, by John Otterbein Snyder 1	183	tracheliotus	646
Tyrannidæ 585, 590, 592, 60	00,	Vulturidæ58	4,630
603, 623, 627, 631, 632, 633, 638, 644, 645, 646, 6		Waterhouse's "Index Generum Avium."	
Tyrannopsis	347	Generic Names applied to Birds during the	
	623	Years 1901 to 1905, inclusive, with further	
	322	Additions to, by C. W. Richmond	583
	647	Weasel	576
	125	West Coast of North America, in 1903 and	
Ulrich, Edward O., and Ray S. Bassler.		1904, with Descriptions of a New Family	
New American Paleozoic Ostracoda. Pre-		and several New Genera and Species. The	
liminary Revision of the Beyrichiidæ, with	- 1	Amphipoda collected by the U. S. Bureau	
	277	of Fisheries Steamer "Albatross" off the,	
Ulrichia	316	by Samuel J. Holmes	489
	323	Western painted tortoise.	567
	710	White-footed mouse	573
huxleyi		Wilson, Charles Branch, North American	
loma		Parasitic Copepods: a List of those found	
magniflora 682, 684, 710, 712, 7		upon the Fishes of the Pacific Coast, with	
Umbellulidæ		Descriptions of New Genera and Species	431
United States National Museum. A further		Woodchuck	569
Report on the Ostracoda of the, by R. W.		Wyeomyia abascanta	65
	399	abebela	67
	608	abia	67
	639	ablabes	66
	575	ablechra	66
	647	andropus	68
	647	argyrura	70
/	447	baria	69
	367	clasoleuca	
cestalis		dymodora	68
,	418	gynæcopus	66
	419	matæa.	70
	600	megalodora	69
Valettiopsis		sororcula	70
	495	Xanthopsar	647
	647	Xanthopsai Xenisthmus.	108
Venilia.	192	proriger	
/	193	Xenocichla nigriceps.	
Vancia galaxiantra	593		
Vergia solanorum Vertebrates of the Indiana University Farm,	999	Xenops	
Mitchell, Indiana. Notes on the Mammals		Xenorhynchopsis	
and Cold-blooded, by Walter L. Hahn	545	tibialis	
	490		
		Xenotreron	
	490 647	Xiphornis	
	563	Xylocota	
	563	Yoldia impressa	
	699	Ypsia æruginosa	
		undularis	
	705	Ypsolophus trimaculellus	
gracilis		Zale horrida2	
/ 8	710	Zalochelidon	
Virgularidæ		Zelica	
	647	trochilus	
Vocabulary of Malaysian Basketwork: A		Zorea	
Study in the W. L. Abbott Collections, by		arborea.	
Otis T. Mason	1	Zosteropidæ	63
		T	













ho 1672. Proceeding of 6.5.2. In. tol. 36. p. 385-396

Pray 6. 1909. 674 J. Mason.



