Census HD 9981.4 .U54x 1984 [v.1] pt.26

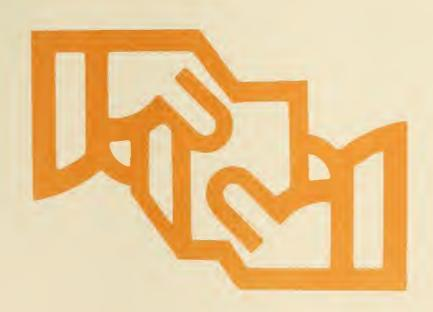
c.2

Census of Service Industries

SC82 A-26

GEOGRAPHIC AREA SERIES

Missouri



The publications from the 1982 Economic and Agriculture Censuses are dedicated to the memory of Shirley Kallek, Associate Director for Economic Fields. During her career at the Bureau of the Census (1955 to 1983), she continually directed efforts to improve the timeliness and accuracy of economic statistics.

1982

Census of Service Industries

SC82-A-26

GEOGRAPHIC AREA SERIES

Missouri

Issued December 1984



U.S. Department of Commerce

Malcolm Baldrige, Secretary
Clarence J. Brown, Deputy Secretary
Sidney Jones, Under Secretary for
Economic Affairs

BUREAU OF THE CENSUS John G. Keane, Director



John G. Keane, Director C. L. Kincannon, Deputy Director

Charles A. Waite, Associate Director for Economic Fields John H. Berry, Assistant Director for Economic and Agriculture Censuses

BUSINESS DIVISION Howard N. Hamilton, Chief

ACKNOWLEDGMENTS – Many persons participated in the various activities of the 1982 Census of Service Industries. Primary direction of the program was performed by Shirley Kallek, Associate Director for Economic Fields (until May 1983), Charles A. Waite, her successor, and Michael G. Farrell, Assistant Director for Economic and Agriculture Censuses (until August 1984), and John H. Berry, his successor.

This report was prepared in the Business Division under the general direction of **Gerald F. Cranford**, Chief (until December 1983), and **Howard N. Hamilton**, his successor. **Bobby E. Russell**, Assistant Division Chief for Census Programs, was responsible for the overall planning and management of the census of service industries; he also coordinated Business Division's activities with other divisions.

Planning and implementing this report were under the direction of Sidney O. Marcus, Chief, Service Census Branch, with primary staff assistance by Jack B. Moody, Rockwell Livingston, Leatrice D. Hines, Thomas E. Bell, Tom S. Hinman, Kathryn B. Cheza, Helen M. Reilly, and Donna L. Nafzinger. Alvin H. Barten, Chief, Cross Industries Branch, with primary staff assistance by Edward D. Walker, coordinated activities, specifications, and procedures with the other economic censuses. Computer programs were developed under the general supervision of Howard R. Dennis, Assistant Division Chief for Data Processing. William C. Wester, Chief, Census Programming Branch, assisted by Steven G. McCraith, Judith A. McKay, William E. Jagg, and Robert J. Hemmig, was primarily responsible for planning and implementing the programs. The computer programs were developed by Leonard S. Sammarco, Jane M. Jaworski, Ann Chen Liau, Janice S. Farquhar, Donald K. Salzman, and Christina Arledge. Emory G. Fuller and Pearl E. Young were responsible for scheduling and control of computer processing. Quality control and sample design were under the direction of Nash J. Monsour, Assistant Division Chief for Research and Methodology, with primary staff assistance by Joseph K. Garrett, Carl A. Konschnik, and Michael Z. Shimberg. Dorothy J. Reynolds, Assistant Division Chief for Current Programs, provided valuable assistance in coordinating the current survey interface.

Systems and procedures for mailout, receipt, correspondence, data input, industry classification, other clerical processing, administrative record processing, and quality control, along with the associated electronic computer programs, were developed in the Economic Surveys Division, W. Joel Richardson, Chief.

Planning, design, review, and composition of report forms were performed in the Administrative Services Division, Robert L. Kirkland, Chief.

Publication planning, design, editorial review, composition, and printing procurement were performed in the Publications Services Division, Raymond J. Koski, Chief.

Geographic coding procedures and associated computer programs were developed in the Geography Division, Robert W. Marx, Chief.

Mailout preparation and receipt operations, clerical and analytical review activities, data keying, and geocoding review were performed in the Data Preparation Division, Don L. Adams, Chief.

Computer processing was performed in the Computer Services Division, C. Thomas DiNenna, Chief (until February 1984), and John E. Halterman, his successor.

Photocomposition programs for the statistical tables were developed in the Systems Support Division, Larry J. Patin, Chief (until October 1983), and Arnold E. Levin, his successor.

The overall planning and review of the census operations were performed by the staff of the office of the Assistant Director for Economic and Agriculture Censuses.

Special acknowledgment is also due the many businesses whose cooperation has contributed to the publication of these data.

Library of Congress Cataloging in Publication Data

Census of service industries (1982) 1982 census of service industries.

Contents: [1] Geographic area series - [2] Industry series.

Supt. of Doc. no.: C 3.257/3: SC82-A-

1. Service industries—United States—Statistics.

I. United States. Bureau of the Census. II. Title.

HD9981.4.C46 1984

338.4′7′000973

83-600218

For sale by Superintendent of Documents, U.S. Government Printing Office, Washington, D.C. 20402.

INTRODUCTION

ECONOMIC CENSUSES OVER TIME

The early beginnings of America's industrial output were first measured in the United States in the 1810 Decennial Census and again in 1820, when questions on manufacturing were included with those for population. Beginning with the 1840 Decennial Census, there were enumerations of manufactures and mineral industries at 10-year intervals up to and including the year 1900 for manufactures and 1940 for mineral industries. The latter census was again taken for 1954, 1958, 1963, and 1967.

Because of the increasing dominance of manufacturing in the early 20th century, Congress directed that quinquennial censuses of manufactures be taken beginning in 1905. However, from 1919 through 1939, these censuses were conducted every 2 years. The need for warrelated current surveys in the early 1940's postponed the next census of manufactures until 1948 (for 1947). That census was again taken for 1954, 1958, 1963, and 1967.

Retail and wholesale trade data were first collected in 1930, and in 1933 information on selected service industries was added to the data-collection operation. These business censuses, as they were called, were again taken for 1935, 1939 (as part of the 1940 decennial program), 1948, 1954, 1958, 1963, and 1967.

Information on construction industries was first obtained in 1930 and again for 1935 and 1939. Data for the full spectrum of construction industries were not gathered again until 1968 (for 1967).

The need for transportation data to supplement information available from existing governmental or private sources was recognized by Congress in the late 1950's and early 1960's. The census of transportation (consisting of several surveys) was first taken for 1963 and again for 1967.

Since 1967, all of the above censuses have been taken quinquennially as part of the Census Bureau's economic census program. (For the 1977 censuses, the coverage of the service industries was broadened from 'selected services' to all services, except religious organizations and private households. A total of 41 additional four-digit standard industrial classifications¹ (SIC's) in 7 SIC major groups was added to the scope of the census. While most of the industries included for the first time for 1977 were covered again for 1982, some were not, i.e., hospitals; elementary and secondary schools; colleges, universities, and professional schools; junior colleges and technical institutes; labor unions and similar labor organizations; and political organizations.)

The first manufacturing census for an outlying area was conducted in Puerto Rico for the year 1909. Thereafter, with the exception of 1929, a census was taken at 10-year intervals through 1949. The first censuses of retail trade, wholesale trade, and selected service industries in Puerto Rico were conducted for 1939. These censuses also were taken for the years 1949, 1954, 1958, 1963, and 1967. A census of construction industries was first introduced in Puerto Rico for 1967. These censuses of Puerto Rico have been taken since then for the years 1972, 1977, and 1982.

Censuses of manufactures, retail trade, wholesale trade, and selected service industries were conducted in Guam and the Virgin Islands of the United States for 1958, 1963, 1967, 1972, 1977, and 1982. Censuses of mineral industries were taken in the Virgin Islands of the United States for the years 1958, 1963, and 1967 but not since that time. A census of construction industries was also undertaken in these areas for 1972, 1977, and 1982.

Retail trade, wholesale trade, selected service industries, manufacturing, and construction industries were canvassed for the first time in the Northern Mariana Islands in 1983 (for 1982).

For 1982, the economic censuses and agriculture censuses were conducted concurrently.

USES OF THE ECONOMIC CENSUSES

The economic censuses are the major source for facts about the structure and functioning of the Nation's economy and provide essential information for government, business, industry, and the general public. They provide an important part of the framework for such composite measures as the gross national product, inputoutput measures, indexes of industrial production, and indexes measuring productivity and price levels. Information from the censuses is used to establish sampling frames and as benchmarks for current surveys of business activity, which are essential for measuring short-term economic conditions.

State and local governments use census data to assess business activities within their jurisdictions. The private sector uses the data to forecast general economic conditions; analyze sales performance; lay out sales territories; allocate funds for advertising; decide on locations for new plants, warehouses, or stores; and measure potential markets in terms of size, geographic areas, kinds of business, and kinds of products made or sold.

Following every census, thousands of businesses and other users purchase reports. Likewise, census facts are widely disseminated by trade associations, business journals, and newspapers. Volumes containing census statistics are available in most major public and college libraries. All 1982 data are available on microfiche from the U.S. Government Printing Office and most data on

¹Standard Industrial Classification Manual: 1972. For sale by Superintendent of Documents, U.S. Government Printing Office, Washington, D.C. 20402. Stock No. 041-001-00066-6. 1977 Supplement. Stock No. 003-005-00176-0.

computer tape from the Census Bureau. Finally, the more than 50 State Data Centers also are suppliers of economic census statistics.

AUTHORITY AND SCOPE OF THE ECONOMIC CENSUSES

The economic censuses are required by law under title 13 of the United States Code, sections 131, 191, and 224, which directs that they be taken at 5-year intervals for the years ending in 2 and 7. The 1982 Economic Censuses covered manufacturing, mining, construction industries, retail trade, wholesale trade, service industries, and selected transportation activities. Special programs also cover minority-owned and women-owned businesses. The next economic censuses are scheduled to be taken in 1988 for the year 1987.

CENSUS OF SERVICE INDUSTRIES

The 1982 Census of Service Industries, part of the 1982 Economic Censuses, covered service industries as defined in the Standard Industrial Classification (SIC) Manual,¹ except Hospitals (SIC 806), Elementary and secondary schools (SIC 821), Colleges, universities, professional schools, and junior colleges (SIC 822), Labor unions and similar labor organizations (SIC 863), Political organizations (SIC 865), Religious organizations (SIC 866), Private households (SIC 881), and governmental organizations classified in the covered industries.

Data are presented for establishments in the following classifications:

SIC code	Title
70	Hotels, rooming houses, camps, and other lodging places
72	Personal services
73	Business services
75	Automotive repair, services, and garages
76	Miscellaneous repair services
78, 79	Amusement and recreation services, including motion pictures
80, ex. 806	Health services, except hospitals
81	Legal services
823, 4, 9	Selected educational services
83	Social services
84	Noncommercial museums, art galleries, and botanical and zoological gardens
861, 2, 4, 9	Selected membership organizations
89	Miscellaneous services

This series of reports presents data for service establishments of firms subject to Federal income tax and

(in separate tables) for firms which are exempt from Federal income tax under provisions of section 501 of the Internal Revenue Code. For 1982, only establishments with some payroll during the year are included; for previous census years, all establishments are included. For a more detailed explanation, see appendix A.

Many of the "kinds of business" or operation included in this report are not commercial in the sense of a "forprofit" activity; and the terms used to describe commercial business units often are not descriptive of such services. However, in the aggregate measurement of the production and delivery of goods and services in the economy, an attempt is made to maintain as much conformity of measures as practicable. Therefore, while some of the data measures, concepts, or terms (such as "business," "establishment," and "firm") are not usually associated with many of the noncommercial and professional activities, it must be recognized that they refer to an economic unit, such as a physical location or legal entity, involved in the production or distribution of goods or rendering of services.

The basic tabulations in this report do not include data for establishments which are auxiliary (primary function is providing a service, such as warehouses) to service establishments within the same organization. Data for auxiliaries are presented for selected industrial classifications in tables included in the United States Summary report issued as part of this series. Data for auxiliaries are presented for more detailed industry breakdowns in a subsequent report issued as part of the 1982 Enterprise Statistics reports.

For the 1982 Census of Service Industries, large- and medium-size firms, plus all firms known to operate more than one establishment, were sent questionnaires to be completed and returned to the Bureau by mail. For most very small firms, data from existing administrative records of other Federal agencies were used instead. These records provided basic information on location, kind of business, receipts, payroll, number of employees, and legal form of organization. In addition, more detailed information for selected kinds of business was obtained on the various questionnaires.

Appendix A gives a more detailed explanation of census coverage and methodology.

CENSUS DISCLOSURE RULES

In accordance with Federal law governing census reports, no data are published that would disclose the operations of an individual establishment or business. However, the number of establishments in a kind-of-business classification is not considered a disclosure, so this information may be released even though other information is withheld.

GEOGRAPHIC AREAS COVERED

This report series presents data for the following areas:

- 1. The United States as a whole.
- 2. Each State and the District of Columbia.

¹Standard Industrial Classification Manual: 1972. For sale by Superintendent of Documents, U.S. Government Printing Office, Washington, D.C. 20402. Stock No. 041-001-00066-6. 1977 Supplement, Stock No. 003-005-00176-0.

- 3. Each standard consolidated statistical area (SCSA) defined by the Office of Management and Budget as of January 1, 1982, meeting the criteria published in the 1975 Standard Metropolitan Statistical Areas manual or Federal Register, January 3, 1980, Vol. 45, No. 2.23 An SCSA is an area used to facilitate the presentation and analysis of data for large concentrations of metropolitan populations. It includes two or more contiguous standard metropolitan statistical areas which have a population of at least 1,000,0004 and which meet specific criteria of urban character and of social and economic integration.
- 4. Each standard metropolitan statistical area (SMSA) defined by the Office of Management and Budget as of January 1, 1982, meeting the criteria published in the 1975 Standard Metropolitan Statistical Areas manual or Federal Register, January 3, 1980, Vol. 45, No. 2.3 An SMSA is an integrated economic and social unit with a population nucleus of at least 50,000 inhabitants.4 Each SMSA consists of one or more counties meeting standards of metropolitan character; in New England, cities and towns rather than counties are the component geographic units.
- 5. The area within the State outside standard metropolitan statistical areas.
- 6. Each county or county equivalent. 5 6
- 7. Each municipality of 2,500 inhabitants or more incorporated as a city, borough, village, or town.4 5 For the economic censuses, boroughs and census areas in Alaska, boroughs in New York, and towns in New York and Wisconsin are not included in this category.
- 8. Special economic urban areas (SEUA's), which include townships in New Jersey and Pennsylvania and towns in New England with 10,000 inhabitants or more.4

²Standard Metropolitan Statistical Areas, Revised Edition 1975 (for SMSA's prior to January 3, 1980). For sale by Superintendent of Documents, U.S. Government Printing Office, Washington, D.C. 20402 and Federal Register (for SMSA's since January 3, 1980), Vol. 45, No. 2, pages 956-963. Available from Office of Information and Regulatory Affairs, Office of Management and Budget, Washington, D.C. 20503.

³On June 30, 1983, the Office of Management and Budget announced newly defined metropolitan statistical areas (MSA's), consolidated metropolitan statistical areas (CMSA's), and primary metropolitan statistical areas (PMSA's) into which previously defined SMSA's and SCSA's were restructured. The 1982 Economic Censuses publications do not present data for the newly defined areas. These areas were defined after 1982 publication plans were almost complete. Inclusion of the newly defined areas would have materially delayed the publication of the 1982 Economic Censuses reports. However, limited 1977 data for the new areas will be published in the 1984 edition of the State and Metropolitan Area Data Book, and limited 1982 data will be published in the 1985 edition.

According to 1980 Census of Population.

⁵Those defined as of January 1, 1982.

DOLLAR VALUES

All dollar values presented in this report are expressed in current dollars, i.e., 1982 data are expressed in 1982 dollars and 1977 data in 1977 dollars. Consequently, when making comparisons to prior years, users of the data should consider the inflation that has occurred.

RELIABILITY OF DATA

All data compiled in this report originated from either census questionnaires or administrative records of other Federal agencies and, therefore, are not subject to sampling errors. However, the data are subject to nonsampling errors. Nonsampling errors can be attributed to many sources: inability to identify all cases in the actual universe; definition and classification difficulties; differences in the interpretation of questions; errors in recording or coding the data obtained; and other errors of collection, response, coverage, and estimation for missing or misreported data.

The accuracy of these tabulated data is determined by the joint effects of the various nonsampling errors. No direct measurement of these effects has been obtained except for estimation for missing or misreported data; however, precautionary steps were taken in all phases of the collection, processing, and tabulation of the data in an effort to minimize the effects of nonsampling errors.

The Bureau of the Census obtains on computer tape limited information extracted from administrative records of other Federal agencies. This information is used in coniunction with other information available to the Census Bureau to develop estimates for small employers and other establishments for which responses were not received in time for publication. For an indication of the extent that data included in these reports were obtained from the administrative records of other Federal agencies and from estimation, rather than reports directly from respondents, see appendix E. Also, see appendix A for a more detailed explanation of census coverage and methodology.

MICROFICHE AND COMPUTER TAPES

The data in this report series are also available on microfiche and computer tapes. Microfiche reports are sold by the U.S. Government Printing Office. Computer tapes are sold by the Data User Services Division, Customer Services (Tapes), Bureau of the Census, Washington, D.C. 20233.

SPECIAL TABULATIONS

Special tabulations of data collected in the 1982 Census of Service Industries may be obtained, depending on availability of time and personnel, on computer tape or in tabular form. The data will be in summary form and subject to the same rules prohibiting disclosure of confidential information (including name, address, kind of business, or other data for individual business establishments or companies) as are the regular publications.

⁶See appendix F for Alaska, Louisiana, Maryland, Missouri, Montana, Nevada, Virginia, and District of Columbia county equivalents.

Special tabulations are prepared on a cost basis. A request for a cost estimate, as well as exact specifications on the type and format of the data to be provided, should be directed to the Chief, Business Division, Bureau of the Census, Washington, D.C. 20233.

To discuss a special tabulation before submitting specifications, call 301-763-5282.

ABBREVIATIONS AND SYMBOLS

The following abbreviations and symbols are used in this publication:

- * See kind-of-business descriptions in appendix A for treatment of plant outlets.
- ** Data not provided because establishments without payroll are classified only at a broader kind-of-business level by the Internal Revenue Service.
- Represents zero.

- Not available. Data for most establishments without payroll were extracted from information reported by businesses on Internal Revenue Service (IRS) Form 1040, Schedule C. These data could not be published as planned because many businesses were miscoded by IRS into miscellaneous categories rather than being classified in the specific kind of business.
- (D) Withheld to avoid disclosing data for individual companies; data are included in broader kindof-business totals.
- (IC) Independent city. (NA) Not available.
- (NC) Not comparable.(X) Not applicable.
- n.e.c. Not elsewhere classified.
- pt. Part. r Revised.
- SIC Standard Industrial Classification.
- SCSA Standard Consolidated Statistical Area.
 SMSA Standard Metropolitan Statistical Area.

Users' Guide for Locating Statistics in This Report by Table Number

Information shown in tables								Table							
Information snown in tables	1a	1b	2a	2b	За	3b	4a	4b	5a	5b	6	7	8	9	10
GEOGRAPHIC AREAS															
The State	X	×	X	×	X	X	×	×	×	×			Х	х	×
Counties in the State									^	^	1X	1X	X 2X	X	²X
DATA ITEMS ³															
Establishments	×	×	X	×			×	×	×	×	×	×	×		
Expenses	X X	×	Х	X			X X	×	X X	×	X X	X X	X X		
including March 12	Х	Х	X		,		Х	Х	Х	Х	X	X	Х		
1977 to 1982 comparative statistics (expenses, payroll)	:			Х	Х										
Revenue per establishment					X	X									
Revenue per employee					V	X									
Annual payroll per employee Employees per establishment					X	X									
Counties ranked by volume of receipts														X	
Places ranked by volume of receipts															2 X

Includes areas with 300 or more service establishments of firms subject to Federal income tax.

²Includes places with 2,500 inhabitants or more, according to the 1980 Census of Population.

³See Explanation of Terms, appendix A.

Users' Guide for Locating Statistics in the 1982 Census of Service Industries Reports

		Inform	ation show	n in repor	ts by kind	of business	or indust	ry categ	ory	
Report and geographic area	Number of estab- lish- ments	Receipts/ Revenue (\$1,000)	Payroll (\$1,000)	Number of employ- ees	Selected ratios	Receipts size and employ- ment size of establish- ments and firms	Concen- tration ratio of largest firms	Single units and multi- units	Legal form of organi- zation	Selected topics
GEOGRAPHIC AREA SERIES										
United States State SCSA SMSA County Place	× × × ×	x x x x	x x x x x	X X X X X	×					
ESTABLISHMENT AND FIRM SIZE (INCLUDING LEGAL FORM OF ORGANIZATION)										
United States	×	X	X	×		×	×	Х	Х	
CAPITAL EXPENDI- TURES, DEPRECI- ABLE ASSETS, AND OPERATING EXPENSES										
United States		×	×						Х	×
HOTELS, MOTELS, AND OTHER LODGING PLACES										
United States State	× × ×	X X X	×	X X						X X
MOTION PICTURE INDUSTRY										
United States	X X X	× × ×	×	X						×
MISCELLANEOUS SUBJECTS										
United States State	X X X	X X X	X X X	X X X						×××

Missouri

CONTENTS

[Page numbers listed here omit the prefix that appears as part of the number of each page]

Intro	oduction	Page III
Use	rs' Guide for Locating Statistics in This Report by Table Number	VII
TAE	BLES	
1b. 2a. 2b. 3a. 3b.	Comparative Statistics for Firms Exempt From Federal Income Tax for the State: 1982 and 1977 Selected Ratios for Firms Subject to Federal Income Tax for the State: 1982	6 7 10 10 13
4b.	Areas: 1982 Summary Statistics for Firms Exempt From Federal Income Tax for Standard Metropolitan Statistical Areas: 1982	13 23
	Summary Statistics for Firms Subject to Federal Income Tax for the Area Outside Standard Metropolitan Statistical Areas: 1982	
5D. 6.	Summary Statistics for Firms Exempt From Federal Income Tax for the Area Outside Standard Metropolitan Statistical Areas: 1982	29
7.	More: 1982	
8.	More: 1982	
9. 10.	Counties Ranked by Volume of Receipts of Firms Subject to Federal Income Tax: 1982	
	Income Tax: 1982	68
APF	PENDIXES	
A. B. C. D. E. F.	General Explanation General Questions Kind-of-Business Titles and Reporting-Form Numbers Standard Metropolitan Statistical Areas Percent of Receipts/Revenue Based on Administrative Records and Estimation for the State: 1982 Geographic Notes	B-1 C-1 D-1 E-1
Publ	lication Program	cover

SUMMARY OF FINDINGS

FIRMS SUBJECT TO FEDERAL INCOME TAX

Data from the 1982 Census of Service Industries show that Missouri's 25,587 service industries establishments of firms with payroll that were subject to Federal income tax had receipts totaling \$8.2 billion, an increase of 76 percent from \$4.6 billion in 1977.

For establishments with payroll, receipts of offices of physicians totaled \$982 million, compared to \$525 million in 1977. Other leading service kinds of business in 1982 were data processing services with receipts of \$676 million; engineering, architectural, and surveying services with \$571 million in receipts; and legal services, \$536 million.

Receipts per establishment averaged \$319 thousand. Data processing services averaged \$3.9 million per establishment; and automotive rental and leasing services, without drivers, \$1.3 million.

Receipts per employee averaged \$36 thousand in 1982. Automotive rental and leasing services, without drivers had receipts per employee of \$107 thousand, which contrasts sharply with the \$7 thousand per employee average for window cleaning services.

There were 225,259 paid employees (full- and parttime) working in service industries in the State as of mid-March 1982. Nursing and personal care facilities had 21,708 employees; hotels, motor hotels, and motels, 19,972 employees; and offices of physicians, 15,997.

St. Louis County led all counties in the State, accounting for 33 percent of the State total for service industries

receipts. Kansas City had the largest receipts among the places in the State, with 22 percent of the State total.

ORGANIZATIONS EXEMPT FROM FEDERAL INCOME TAX

Data from the census show that Missouri's 3,072 service industries establishments of firms and other organizations with payroll that were exempt from Federal income tax had revenue totaling \$1.2 billion, expenses of \$1.1 billion, and payroll of \$474 million in 1982.

For establishments in the tax-exempt category, individual and family social services had revenue of \$175 million. Other leading classifications were civic, social, and fraternal associations with revenue of \$125 million; and nursing and personal care facilities, \$123 million.

For 1982, revenue of service establishments in Missouri averaged \$396 thousand per establishment. Nursing and personal care facilities had average revenue of \$1.4 million; outpatient care facilities averaged \$907 thousand; and noncommercial educational, scientific, and research organizations, \$650 thousand.

There were 53,555 paid employees (full- and part-time) working in establishments of organizations exempt from Federal income tax as of mid-March 1982. Individual and family social services had 9,042 employees; nursing and personal care facilities, 8,218; and job training and vocational rehabilitation services, 7,174.

Table 1a. Summary Statistics for Firms Subject to Federal Income Tax for the State: 1982

		All establishments				Establishments with payroll						
SIC code	Kind of business or operation			Unincor busines opera						Paid employees		
		Number	Receipts (\$1,000)	Individual proprie- torships (number)	Partner- ships (number)	Number	Receipts (\$1,000)	Annual payroll (\$1,000)	First quarter payroil (\$1,000)	for pay period including March 12 (number)		
	Total	Ħ	Ħ	Ħ	Ħ	25 587	8 159 869	3 077 668	731 544	225 259		
70	Hotels, motels, and other lodging places	#	#	#	Ħ	924	530 244	151 659	33 672	21 196		
7011 7011 pt.	Hotels, motor hotels, and motelsHotels	#	#	#	#	792 229	511 656 332 550	146 447 102 555	32 613 23 093	19 972 13 041		
7011 pt. 7011 pt. 7011 pt.	Hotels, 25 guestrooms or more	#	!! **	11	**	140	325 341 7 209	101 381 1 174	22 859 234	12 745 296		
7011 pt. 7011 pt.	Motels, motor hotels, and tourist courts	##	#	#	#	563 526	179 106 143 120	43 892 34 061	9 520 7 370	8 931 5 505		
7011 pt.	Motor hotels					37	35 986	9 831	2 150	1 426		
702, 3, 4 703 7032	Other lodging places	#	# # # # #	#	# # # # # #	132 66 30	18 588 11 654 6 710	5 212 3 286 2 455	1 059 627 481	1 224 824 726		
7032 7033 702, 4	Trailenno parks and camp sites for transients	# #	#	#	#	36 66	4 944 6 934	831 1 926	146 432	98 400		
702, 4 702 704	Rooming, boarding, and membership lodging Rooming and boarding houses Organization hotels and lodging houses, on membership	#	Ħ	#	iii	66	6 934	1 926	432	400		
	basis	#	Ħ	††	Ħ	-	•	-	-	-		
72	Personal services	Ħ	Ħ	Ħ	Ħ	4 015	504 726	177 589	42 552	22 16 3		
721 7215	Laundry, cleaning, and garment services Coin-operated laundries and dry cleaning	#	#	#	#	957 248	180 805 25 795	66 226 5 426	15 884 1 269	7 560 869		
7215 pt. 7215 pt.	Coin-operated laundries and dry-cleaning stores Coin-operated laundry machine routes	**	**	**	**	235 13	19 062 6 733	4 025 1 401	942 327	765 104		
721 ex. 7215 7211	Other laundry, cleaning, and garment services Power laundries, family and commercial*	##	#	#	#	709 36	155 010 12 673	60 800 5 992	14 615 1 487	6 691 689		
7216 Other 721	Dry-cleaning plants, except rug cleaning* Laundry and cleaning services, n.e.c.*	**	**	**	**	424 249	53 460 88 877	20 272 34 536	5 030 8 098	2 772 3 230		
7212	cleaners	**	**	**	**	43	3 481	918	251	140		
7213 7217	Linen supply* Carpet and upholstery cleaning Industrial launderers*	**	**			40 94 27	35 377 12 548	14 736 4 885	3 530 996	1 290 695		
7218 7214, 9 7214	Other laundry, garment services, including diaper* Diaper service*	**	**	**	**	45 4	31 820 5 651 (D)	11 922 2 075	2 863 458 (D)	882 223 (D)		
7219	Laundry and garment services, n.e.c.	**	**	**	**	41	(D)	(D) (D)	(0)	(D) (D)		
722	Photographic studios, portrait	††	Ħ	Ħ	tt	191	37 127	9 075	1 996	1 194		
723, 4 723	Beauty and barber shops	#	#	#	#	1 817 1 664	116 627 109 414	55 865 52 639	12 734 11 943	7 200 6 870		
724	Barber shops					153	7 213	3 226	791	330		
725 726	Shoe repair, shoe shine, and hat-cleaning shops	#	#	#	#	59 469	2 812 107 212	802 27 791	194 6 676	135 2 343		
729 729 pt.	Miscellaneous personal services Reducing salons and health clubs, except resorts	#	#	#	#	522 65	60 143 8 207	17 830 2 610	5 068 517	3 731 353		
729 pt. 729 pt.	Tax preparation servicesOther personal services, n.e.c	**	**	**	**	161 296	17 110 34 826	5 629 9 591	2 205 2 346	1 853 1 525		
73	Business services	Ħ	Ħ	#	#	3 974	2 124 078	813 860	194 824	60 302		
731 7311	AdvertisingAdvertising agencies	#	11	11	11	276 202	158 936 114 026	64 537 53 162	15 734 12 961	3 123 2 362		
7312 7313	Outdoor advertising servicesRadio, TV, publishers' advertising representatives	**	**	**	**	26 30	24 466 17 028	5 537 4 944	1 337 1 224	279 231		
7319	Advertising, n.e.c.	**	**	**	**	18	3 416	894	212	251		
734 7341	Services to dwellings and other buildings Window cleaning	11	##	!!	!!	681 20	135 383 1 019	73 620 435	16 753 171	11 640 136		
7342 7349	Disinfecting and exterminating services Cleaning and maintenance services, n.e.c	**	**	**	**	152 509	24 639 109 725	9 579 63 606	2 036 14 546	814 10 690		
737 7372	Computer and data processing servicesComputer programming and other software services	#	<u> </u>	#	#	379 132	788 753 54 861	267 694 21 589	63 977 4 886	9 360 980		
7374 7374 pt.	Data processing services	::	**	**	**	175 168	676 094 668 374	231 331 228 619	55 786 55 165	7 784 7 626		
7374 pt. 7379	Computer facilities management	**	**	**	**	7 72	7 720 57 798	2 712 14 774	621 3 305	158 596		
7392	Management, consulting, and public relations services	11	#	<u>;;</u>	<u> </u>	666	286 395	114 225	28 307	7 234		
7392 pt. 7392 pt. 7392 pt.	Management and administrative services	**	**	**		122 63 246	110 043 15 030 57 534	36 584 6 278 26 597	9 158 1 341 6 806	2 327 284 1 397		
7392 pt. 7392 pt. 7392 pt.	Management consulting services	**	**	**	**	91 144	68 366 35 422	28 980 15 786	7 417 3 585	2 267 959		
7394	Equipment rental and leasing services	##	#	<u>#</u>	#	300	120 340	25 597	5 810	1 797		
7394 pt. 7394 pt. 7394 pt.	Equipment rental		::	**	**	206 58	72 680 36 593	16 267 6 989	3 609 1 742	1 261 405		
7394 pt.	operators ————————————————————————————————————	::	**	**	**	19 17	7 186 3 881	1 161 1 180	225 234	69 62		

Table 1a. Summary Statistics for Firms Subject to Federal Income Tax for the State: 1982—Con.

	g of abbreviations and symbols, see introductory text. For explanation of		All establis					ishments with	payroll	
SIC code	Kind of business or operation			Unincor busines opera						Paid employees
		Number	Receipts (\$1,000)	Individual proprie- torships (number)	Partner- ships (number)	Number	Receipts (\$1,000)	Annual payroll (\$1,000)	First quarter payroll (\$1,000)	for pay period including March 12 (number)
73	Business services—Con.									
Other 73 732 732 pt. 732 pt. 732 pt.	Other business services Credit reporting, collection agencies Adjustment and collection agencies Mercantile reporting agencies Consumer credit reporting agencies	##	†† ** **	## ** ** **	##	1 672 133 96 8 29	634 271 42 782 24 009 (D) (D)	268 187 15 64 7 10 168 (D) (D)	64 243 3 547 2 350 (D) (D)	27 148 1 277 853 (D) (D)
7331	Direct mail advertising services	**	**	**	**	46	54 295	16 022	3 944	969
7332 7333	Blueprinting and photocopying services Commercial photography, art, and graphics	**	**	**	**	45 203	15 502 44 698	4 509 15 645	1 043 3 7 21	363 935
7333 pt. 7333 pt. 7333 pt. 7333 pt.	Commercial photography Commercial art Graphic arts and related design and commercial photography, n.e.c.	**	**	**	**	71 53	10 860 7 576 26 262	3 289 2 7 55 9 601	787 674 2 260	245 170 520
7339	Stenographic services; and reproduction services, n.e.c.	**	**	**	**	79 298	9 424	3 740	1 088	342
736 7361 7362	Personnel supply services Employment agencies Help supply services	**	**	**	**	168 127	111 982 (D) 71 423	76 604 (D) 52 347	19 572 (D) 13 094	9 825 (D) 8 018
7362 pt. 7362 pt. 7369	Office help supply services Help supply, except office workers Facilities management services	**	**	**	**	68 59 3	34 171 37 252 (D)	25 066 27 281 (D)	5 980 7 114 (D)	5 281 2 7 37 (D)
7391 7397	Research and development laboratories	**	**	**	**	17 33	9 648 12 217	4 859 5 695	1 070 1 355	254 332
7393 7393 pt. 7393 pt.	Detective agencies and protective services	**	**	**	**	149 105 17	96 102 61 867 8 506	55 163 41 315 3 939	12 857 9 7 94 961	6 600 5 640 284
7393 pt.	Burglar and fire alarm systems	**	**	**	**	27	25 729	9 909	2 102	676
7395 7399 pt. 7399 pt. 7399 pt.	Photofinishing laboratories*	**	**	::	::	79 44 55 53	64 267 7 294 12 029 5 687	19 512 2 664 2 717 2 684	4 073 646 630 619	2 248 185 211 363
735, 7396, 7399 pt.	Other business services, n.e.c	**	**	**	**	438	148 344	42 726	10 078	3 244
735 7396 7399 pt. 7399 pt.	News syndicates Trading stamp services (sales offices) Water softening services Packaging and labelling services	**	**	**	**	7 2 27 10	(D) (D) 6 696 25 649	(D) (D) 2 048 3 342	(D) (D) 563 639	(D) (D) 152 136
7399 pt. 75	Miscellaneous business services, n.e.c Automotive repair, services, and garages	#	#	**	**	392 2 6 5 9	106 348 730 133	34 319 16 7 5 88	8 166 38 453	2 838 12 375
751	Automotive rental and leasing, without drivers	#	<u> </u>	!!	<u> </u>	187	240 151	36 681	8 818	2 251
7512 pt. 7512 pt. 7513 pt. 7513 pt. 7519	Passenger car rental, without drivers Passenger car leasing, except finance leasing Truck rental, without drivers Truck leasing, except finance leasing Utility trailer and recreational vehicle rental	**	**	**	**	44 39 34 63 7	55 803 34 888 33 314 115 393 753	8 386 4 800 3 900 19 458 137	1 949 1 099 914 4 826 30	630 260 336 1 006 19
752 7523 7 525	Automobile parking	##	##	#	!!	215 170 45	46 7 7 0 22 516 24 254	8 746 4 205 4 541	1 879 927 952	828 416 412
753 7538 7 538 pt. 7538 pt.	Automotive repair shops	##	# # **	##	##	2 041 917 859 58	415 024 142 848 123 452 19 396	115 176 38 6 7 0 32 788 5 882	25 997 8 759 7 341 1 418	8 256 3 009 2 635 374
7531	Top and body repair shops	#	tt	tt	tt	606	129 907	38 869	8 600	2 610
7534, 5, 9 7534 7535	Other automotive repair shops Tire retreading and repair shops	#	<u> </u>	#	##	518 29	142 269 28 580	37 637 5 327 3 77 9	8 638 1 232 809	2 637 352 298
7539 pt. 7539 pt.	Paint shops	**	**	**	**	47 33 62	12 097 4 445 10 606	1 379 3 384	289 736	111 232
7539 pt. 7539 pt.	Glass replacement and repairBrake, front end, and wheel alignment	**	**	**	**	79 50	22 166 13 77 7	6 016 4 290	1 524 981	391 246
7539 pt. 7539 pt. 7539 pt.	Exhaust system services (muffler shops) Transmission repair shops Other automotive repair shops, n.e.c.	**	**	**	**	96 101 21	25 060 17 704 7 834	5 910 5 503 2 049	1 330 1 279 458	452 413 142
754 7542 7549	Automotive services, except repair	##	##	!!	#	216 157 59	28 188 18 821 9 367	6 985 4 318 2 667	1 759 1 057 7 02	1 040 755 285
76	Miscellaneous repair services	#	#	#	#	1 144	300 515	91 021	22 052	5 945
762 7622	Electrical and electronic repair shops Radio and TV repair shops	†† ††	#	†† ††	#	378 156	104 832 28 372	31 184 8 101	7 651 1 944	2 031 659
7623, 9 7623 7629	Other electrical and electronic repair shops	##	#	#	##	222 71 151	76 460 15 127 61 333	23 083 4 692 18 391	5 70 7 1 054 4 653	1 372 274 1 098
764	Reupholstery and furniture repair	††	tt	tt	#	131	12 286	4 337	988	435
763, 9 763 769	Other repair shops and related services	##	‡‡ **	<u>‡</u> ‡	‡‡ **	635 42 593	183 397 4 526 178 871	55 500 1 433 54 067	13 413 411 13 002	3 479 121 3 358
7692 7694	Welding repair	**	**	**	**	92 54	178 871 11 573 66 328	3 485 17 808	756 4 793	303 893
7699 7699 pt.	Repair shops and related services, n.e.c Farm machinery and equipment repair shops	**	**	**	**	447 21	100 970 2 738	32 774 662	7 453 156	2 162 67
7699 pt. 7699 pt. 7699 pt.	Lawnmower, saw, knife, tool sharpening and repair Sewer and septic tank cleaning services Other repair and related services, n.e.c	**	**	**	**	37 34 355	7 875 9 430 80 927	2 514 3 918 25 680	622 823 5 852	206 229 1 660

Table 1a. Summary Statistics for Firms Subject to Federal Income Tax for the State: 1982—Con.

[For meaning	g of abbreviations and symbols, see introductory text. For explanation of	All establishments Establishments with payroll								
SIC code	Kind of business or operation			Unincor busines opera	porated sses or ations					Paid employees
		Number	Receipts (\$1,000)	Individual proprie- torships (number)	Partner- ships (number)	Number	Receipts (\$1,000)	Annual payroll (\$1,000)	First quarter payroli (\$1,000)	for pay period including March 12 (number)
78, 79	Amusement and recreation services, including motion pictures	#	Ħ	Ħ	Ħ	1 384	539 447	148 431	33 825	14 994
781, 2 7813	Motion picture production, distribution, and services	#	#	#	#	62 17	131 717 18 135	15 271 7 232	3 867 1 756	1 079 551
7814 7819 7823	Motion picture, tape production for TV Services allied to motion picture production Motion picture film exchanges	**	::			14 9 14	2 962 (D) 99 798	818 (D) 3 470	242 (D) 897	52 (D) 173
7824 7829	Film or tape distribution for TV	**	::	**	**	8	(D)	(D)	(D)	(D)
783 7832 7833	Motion picture theaters	!!	<u>::</u>	<u>::</u>	<u>††</u>	207 145 62	64 073 56 512 7 561	9 976 8 405 1 571	2 188 2 016 172	2 220 1 871 349
792 7922	Producers, orchestras, and entertainers	#	Ħ	Ħ	††	143	36 842	10 014	2 683	1 254
7922 pt. 7922 pt.	theatrical services Producers of live theatrical productions Producers of radio and TV shows, except tape	**	••	**	**	42 15 6	14 047 7 192 2 076	4 790 2 435 465	954 410 121	587 357 44
7922 pt.	Artists' and entertainers' managers or agents, concert bureaus, booking agents	::	**	**	**	10	1 260	500	118	90
7922 pt. 7929	Other theatrical services Bands, orchestras, actors, and other entertainers and entertainment groups	**	**	**		11 101	3 519 22 795	1 390 5 224	305 1 729	96 667
7929 pt. 7929 pt.	Dance groups and artists Symphony orchestras, opera companies, and chamber music organizations	**	**	**	**	6	(D) (D)	(D)	(D)	(D)
7929 pt.	Other music and entertainment presentations	**	**	**	**	92	22 469	5 147	1 694	(D) 592
793 7932 7933	Bowling alleys and billiards and pool establishments Billiard and pool establishments Bowling alleys	##	## ## ##	# # #	# #	220 21 199	51 187 1 240 49 947	16 103 325 15 778	4 089 67 4 022	2 753 56 2 697
79 ex. 792, 3	Commercial sports and other amusement and recreation services _	##	#	tt	##	752	255 628	97 067	20 998	7 688
794 7941 7941 pt.	Commercial sports Professional sports clubs, managers, promoters Baseball clubs	#	# #	#	# #	20 10 2	76 622 75 073 (D)	44 801 44 241 (D)	11 285 11 261 (D)	1 005 982 (D)
7941 pt. 7941 pt.		**	**	**	**	2 3	(D) 13 429	(D) (D) 7 823	(D) 2 870	(D) (D) 223 (D) 23 12
7941 pt. 7948 7948 pt.	Managers and promoters	#	#	#	#	3 10 7	(D) 1 549 1 046	(D) 560 397	(D) 24 4	(D) 23 12
7948 pt. 7948 pt. 7948 pt.	Other professional sports clubs Managers and promoters Racing, including track operation Auto race track operation Horse race track operation Dog race track operation Racing stables and racing, n.e.c.	**	**	**	**	3	503	163	20	11
79 ex. 792, 3, 4	Other amusement and recreation services	#1	Ħ	tt	11	732	179 006	52 266	9 713	6 683
3, 4 791 791 pt. 791 pt.	Dance halls, studios, and schools Public dance halls or ballrooms Dance schools, including children's and professionals'	**	**	**	::	74 12 62	5 301 1 349 3 952	1 803 310 1 493	412 74 338	379 95 284
7992 7993	Public golf courses Coin-operated amusement device operators	**	**	**	**	33 120	6 702 30 809	2 167 6 626	329 1 739	202 588
7996 7997	Amusement parks Membership sports and recreation clubs	**	**	**	**	196	55 646 40 639	18 201 12 143	2 586 2 610	2 021 1 860
7999 7999 pt.	Amusement and recreation services, n.e.c Concession operators of amusement devices, ndes	**	**	**	**	305 34	39 909 4 447	11 326 1 132	2 037 104	1 633 90
7999 pt. 7999 pt. 7999 pt.	Carnivals, circuses, and fairs Carnivals and circuses Fairs	**	**	**	::	6 5 1	2 096 (D) (D)	312 (D) (D)	38 (D) (D)	25 (D) (D) 1 518
7999 pt. 7999 pt.	Other commercial recreation and amusements	**	**	**	**	265	33 366 (D)	9 882 (D)	1 895	
7999 pt. 7999 pt. 7999 pt.	zoological gardens	**	**	**	::	36 1 221	4 989 (D) 25 551	1 502 (D) 7 707	(D) 410 (D) 1 361	(D) 415 (D) 1 036
80, ex. 806	Health services, except hospitals	#	Ħ	Ħ	#	6 933	1 900 281	886 262	212 364	54 006
801 802	Offices of physicians Offices of dentists	# #	## ## ##	†† ††	# # # #	2 974 1 883	982 256 269 189	504 541 100 234	122 616 23 837	15 997 7 302
803 8041 8042	Offices of osteopathic physicians Offices of chiropractors Offices of optometrists	# #	## ## ##	#######################################	# #	429 378 285	74 029 30 166 43 657	31 635 7 239 12 871	7 618 1 607 3 125	1 698 828 945
805 8051 8059	Nursing and personal care facilities	#	#	#	##	357 128 229	309 681 170 111 139 570	148 506 79 862 68 644	35 619 18 200 17 419	21 708 10 777 10 931
8049, 807, 8, 9	Other health services	11	##	††	##	627	191 303	81 236	17 942	5 528
807 8071 8072	Medical and dental laboratories Medical laboratories Dental laboratories	# # #	## ## ##	# # # #	# # # #	227 98 129	104 766 78 021 26 745	44 204 32 626 11 578	9 618 6 992 2 626	2 643 1 766 877
8049, 808, 9 8049	Other health services, n.e.c	**	**	##	**	400 184	86 537 20 687	37 032 8 204	8 324 1 790	2 885 554
808 809	Outpatient care facilities Health and allied services, n.e.c.	::	**	**	::	119	44 825 21 025	19 982 8 846	4 484 2 050	1 352 979
81	Legal services	п	п	Ħ	Ħ	1 955	536 191	182 081	41 064	9 128

Table 1a. Summary Statistics for Firms Subject to Federal Income Tax for the State: 1982—Con.

[For meaning of abbreviations and symbols, see introductory text. For explanation of terms and comparability of 1977 and 1982 censuses, see appendix A]

			All establis	shments			Establ	ishments with	payroll	
SIC code	Kind of business or operation			Unincor busines opera	sses or					Paid employees
		Number	Receipts (\$1,000)	Individual proprie- torships (number)	Partner- ships (number)	Number	Receipts (\$1,000)	Annual payroll (\$1,000)	First quarter payroll (\$1,000)	for pay period including March 12 (number)
823, 4, 9	Selected educational services	#	Ħ	Ħ	Ħ	127	40 895	14 235	3 455	1 153
823	Libraries and information centers	**	**	**	**		_			
824	Correspondence schools and vocational schools	**	**	**	**	54	28 326	10 222	2 531	767
8241	Correspondence schools	**	**	**	**	-			-	
8243	Data processing schoolsBusiness and secretarial schools	::	**			3	(D)	(D) (D)	(D)	(D) (D) 343
8244 824 9	Vocational schools, except vocational high schools, n.e.c.	**	**	**	**	13 38	(D) 14 314	4 854	(D) 1 251	(D)
829	Schools and educational services, n.e.c.	**	**	**	**	73	12 569	4 013	924	386
891	Engineering, architectural, and surveying services	#	Ħ	Ħ	Ħ	733	570 611	292 030	71 783	11 736
891 pt.	Architectural services	**	**	**	**	229	128 641	59 672	14 366	2 448
891 pt.	Engineering services	** :	**	**	**	382	426 414	224 875	55 846	8 749
891 pt.	Surveying services	**	**	**	**	122	15 556	7 483	1 571	539
893	Accounting, auditing, and bookkeeping services	#	Ħ	Ħ	Ħ	1 044	306 730	122 411	30 362	7 329
83, 892, 9	Social and other services	Ħ	Ħ	Ħ	Ħ	6 95	76 018	30 501	7 138	4 932
83	Social services	**	**	**	**	650	69 912	28 512	6 637	4 789
835	Child day care services	**	**	**	**	395	25 859	11 420	2 658	2 459
832, 3, 6, 9 832	Other social services	**	**	**	**	255	44 053	17 092	3 979	2 330
832	Individual and family social services	**	**	**	**	43	4 063	1 748	418	191
833	Job training and vocational rehabilitation services	::	**			14	11 603	4 747	1 125	546
836 839	Residential careSocial services, n.e.c	**	**	**	**	170 28	25 521 2 866	9 347 1 250	2 164 272	1 506 87
892, 9	Other services	••	**	**	**	45	6 106	1 989	501	143
892	Noncommercial educational, scientific, and research									
	organizations	**	**	**	**	4	1 861	714	179	33
899	Services, n.e.c.		•••	**		41	4 245	1 275	322	110

Table 1b. Summary Statistics for Firms Exempt From Federal Income Tax for the State: 1982

appendix Aj						
SIC code	Kind of business or operation	Establishments (number)	Revenue (\$1,000)	Annual payroll (\$1,000)	First quarter payroll (\$1,000)	Paid employees for pay period including March 12 (number)
	Total	3 072	1 216 944	474 389	110 114	53 555
7011 pt., 7032, 704	Hotels, camps, and membership lodging	100	11 181	2 685	573	419
7011 pt. 7032 704	Hotels Sporting and recreational camps Organization hotels and lodging houses, on membership basis	7 21 72	1 802 2 670 6 709	747 798 1 140	162 138 273	128 63 228
7391, 2, 7	Research, testing, and consulting services	17	(D)	(D)	(D)	(D)
7391 7392 7397	Research and development laboratories Management, consulting, and public relations services Testing laboratories and facilities	2 12 3	(D) 2 028 (D)	(D) 1 056 (D)	(D) 293 (D)	(D) 80 (D)
792, 7997, 7999 pt, 84	Selected amusement, recreation, and related services	184	99 096	39 805	8 023	3 623
792	Producers, orchestras, and entertainers	29	27 027	11 750	2 519	830
7922	Theatrical producers (except motion picture) and miscellaneous theatrical services	15	12 947	4 051	617	326
7929	Bands, orchestras, actors, and other entertainers and entertainment groups	14	14 080	7 699	1 902	504
7999 pt., 84	Museums, art galleries, and botanical and zoological gardens	41	(D)	(D)	(D)	(D)
7999 pt.	Commercial museums, art galleries, and botanical and zoological	40	(D)	(D)	(D)	(D)
84	gardensNoncommercial museums, art gallenes, and botanical and	10	(D)	(D)	(D) 1 379	627
8411 8421	zoological gardens Noncommercial museums and art galleries Noncommercial arboreta, botanical and zoological gardens	31 29 2	19 083 (D) (D)	6 687 (D)	(D) (D)	(D) (D)
7997	Membership sports and recreation clubs	109	49 749	20 537	3 990	2 085
7999 pt.	Fairs	5	(D)	(D)	(D)	(D)
805, 8, 9	Selected health services	206	238 085	123 640	28 568	11 9 66
805 8051 8059 808 809	Nursing and personal care facilities	91 31 60 76 39	122 914 52 818 70 096 68 963 46 208	65 234 28 299 36 935 35 145 23 261	15 147 6 453 8 694 7 917 5 504	8 218 3 290 4 928 1 935 1 813
81	Legal ald societies and similar legal services	16	(D)	(D)	(D)	(D)

Table 1b. Summary Statistics for Firms Exempt From Federal Income Tax for the State: 1982—Con.

[Includes only establishments with payroll. For meaning of abbreviations and symbols, see introductory text. For explanation of terms and comparability of 1977 and 1982 censuses, see appendix A]

SIC code	Kind of business or operation	Establishments (number)	Revenue (\$1,000)	Annual payroll (\$1,000)	First quarter payroll (\$1,000)	Paid employees for pay period including March 12 (number)
823, 4, 9	Selected educational services	66	26 381	11 545	2 878	1 29 8
823 824 8241, 9	Libraries and information centers Correspondence schools and vocational schools Correspondence and vocational schools, except vocational high	9 19	(D) (D)	(D) (D)	(D) (D)	(D) (D)
8243, 4 829	schools, n.e.c. Data processing, business, and secretarial schools Schools and educational services, n.e.c.	18 1 38	9 800 (D) 12 723	4 686 (D) 5 786	1 144 (D) 1 476	487 (D) 714
83	Social services	1 219	434 728	162 736	38 252	24 865
835 832, 3, 6, 9 832 833 836 839	Child day care services Other social services Individual and family social services Job training and vocational rehabilitation services Residential care Social services, n.e.c.	256 963 414 152 151 246	26 619 408 109 175 030 54 585 81 842 96 652	13 239 149 497 63 135 28 592 36 464 21 306	3 237 35 015 15 006 6 260 8 720 5 029	2 211 22 654 9 042 7 174 4 319 2 119
861, 2, 4, 9	Selected membership organizations	1 235	352 682	112 557	26 795	10 162
861 864 862, 9 862 869	Business associations Civic, social, and fraternal associations Other membership organizations Professional membership organizations Membership organizations, n.e.c.	270 605 360 101 259	102 972 125 320 124 370 54 719 69 651	30 823 42 537 39 197 14 232 24 965	7 474 9 873 9 448 3 384 6 064	1 908 5 257 2 997 868 2 129
892	Noncommercial educational, scientific, and research organizations	29	18 845	7 333	1 865	470

Table 2a. Comparative Statistics for Firms Subject to Federal Income Tax for the State: 1982 and 1977

•	g or abbreviations and symbols, see introductory		•	II establishme						ts with payroll		
					Receipts			Receipts		Ar	nnual payroll	
SIC code	Kind of business or operation	1982 (number)	1977 (number)	1982 (\$1,000)	1977 (\$1,000)	Percent change 1977 to 1982	1982 (\$1,000)	1977 (\$1,000)	Percent change 1977 to 1982	1982 (\$1,000)	1977 (\$1,000)	Percent change 1977 to 1982
	Total	Ħ	62 883	Ħ	5 143 339	(NA)	8 159 869	4 632 463	76.1	3 077 668	1 669 636	84.3
70	Hotels, motels, and other lodging places	Ħ	1 987	Ħ	341 264	(NA)	530 244	324 932	63.2	151 659	91 564	65.6
7011 7011 pt. 7011 pt. 7011 pt. 7011 pt. 7011 pt. 7011 pt. 7011 pt.	Hotels, motor hotels, and motels	## ## ## ## ## ## ## ## ## ## ## ## ##	1 244 285 959	## ## ## ##	321 405 164 555 156 850	(NA) (NA) (NA)	511 656 332 550 325 341 7 209 179 106 143 120 35 986	313 403 163 639 160 517 3 122 149 764 122 995 26 769	63.3 103.2 102.7 130.9 19.6 16.4 34.4	146 447 102 555 101 381 1 174 43 892 34 061 9 831	88 987 48 998 48 219 779 39 989 30 994 8 995	64.6 109.3 110.3 50.7 9.8 9.9 9.3
702, 3, 4 703 702, 4	Other lodging places Trailering parks and camps Rooming, boarding, and membership lodging	# #	(NC) 447 (NC)	#	(NC) 12 034 (NC)	(X) (NA) (X)	18 588 11 654 6 934	(NC) 6 354 (NC)	(X) 83.4 (X)	5 212 3 286 1 926	(NC) 1 377 (NC)	(X) 138.6 (X)
72	Personal services	''	14 224	#	431 492	(NA)	504 726	353 897	42.6	177 589	131 431	35.1
721	Laundry, cleaning, and garment services	#	1 688	#	139 945	(NA)	180 805	129 833	39.3	66 226	48 684	36.0
7215	Coin-operated laundries and dry	11	652	##	25 557	(NA)	25 795	19 929	29.4	5 426	3 943	37.6
721 ex. 7215	Other laundry, cleaning, and garment services	111	1 036	#	114 388	(NA)	155 010	109 904	41.0	60 800	44 741	35.9
7211	Power laundries, family and commercial*	••	**	**	**	**	12 673	13 477	-6.0	5 992	6 669	-10.2
7216 Other 721 7212	Dry-cleaning plants, except rug cleaning*———————————————————————————————————	::	::	::	::	**	53 460 88 877	36 365 60 062	47.0 48.0	20 272 34 536	14 159 23 913	43.2 44.4
7213 7217 7218	laundries and dry cleaners Linen supply* Carpet and upholstery cleaning Industrial launderers*	::	**	**	••	**	3 481 35 377 12 548 31 820	1 671 23 271 5 655 25 482	108.3 52.0 121.9 24.9	918 14 736 4 885 11 922	628 9 757 2 510 9 566	46.2 51.0 94.6 24.6
7214, 9	Other laundry, garment services, including diaper*		••	**	••	••	5 651	3 983	41.9	2 075	1 452	42.9
722	Photographic studios, portrait	11	778	tt	24 725	(NA)	37 127	18 530	100.4	9 075	4 477	102.7
723, 4 723 724	Beauty and barber shops Beauty shops Barber shops	#	7 009 5 348 1 661	#	127 010 104 039 22 971	(NA) (NA) (NA)	116 627 109 414 7 213	90 132 80 455 9 677	29.4 36.0 -25.5	55 865 52 639 3 226	44 851 40 465 4 386	24.6 30.1 -26.5
725 726 729	Shoe repair, shoe shine, and hat-cleaning shops	#	211 576 3 962	##	4 486 79 922 55 404	(NA) (NA) (NA)	2 812 107 212 60 143	2 125 76 092 37 185	32.3 40.9 61.7	802 27 791 17 830	542 20 462 12 415	48.0 35.8 43.6

Table 2a. Comparative Statistics for Firms Subject to Federal Income Tax for the State: 1982 and 1977—Con.

Signature Sign	-		All establishments						Est	ablishment	s with payroll		
Business services						Receipts			Receipts		An	nual payroll	
Advertising genoties. 11 10 10 11 11 12 12 12	SIC code	Kind of business or operation					change 1977 to			change 1977 to			change 1977 to
Process of the company and public Process of the company and p	73	Business services	Ħ	10 161	#	1 154 616	(NA)	2 124 078	1 052 877	101.7	813 860	421 414	93.1
Property	7311	AdvertisingAdvertising agencies	#	**		••		114 026	75 238				58.2
744	7312	Hadio, IV, publishers' advertising					:						
Window cleaning		Advertising, n.e.c.						3 416	3 528	-3.2	894	1 220	-26.7
Casang and materialness services 1777 17	734 7341 7342	Window cleaning		**		**		1 019	1 372	-25.7	435	764	-43.1
Computer project many and other programming and public programming and programming and public programming and programming and public programming and programm	7349	Cleaning and maintenance services,	••	•• ;	**	••	••						
## Selfware sarvices	737 7372	Computer and data processing services				1		788 753	274 476	187.4	267 694	91 652	192.1
Management, corealing, and public 11 1 1 1 1 1 1 1 1	7374	software services Data processing services	••	**	**	**	**	676 094	(D)	969.2 (D)	231 331	(D)	
Common C													
Content in production of the	7394	relations services Equipment rental and leasing services	#			127 646 57 083	(NA) (NA)						
Silseprinting and photocopying services	732	Credit reporting, collection agencies		**		**		42 782	27 238	57.1	15 647	11 257	39.0
Graphics Stringsynthe services; and reproduction	7332	Blueprinting and photocopying services	**	••	**	**	••						
Personnel supply services		graphicsStenographic services; and reproduction											
Pacific Pacific Services Pacific Services Pacific Services Pacific Services Pacific Services Pacific Services Servi	736	Personnel supply services						111 982	(D)		76 604	(D)	
Research and development laboratories	7362	Help supply services	**	**	**	••	**	71 423	55 430	28.9	52 347	41 251	(D) 26.9 (D)
Detective agencies and protective services. 1	7391	Research and development laboratories _						9 648	(D)	(D)	4 859	(D)	
Photofinishing laboratories	7397 7393	Detective agencies and protective		••	••	**	**	96 102	56 002	71.6	55 163	34 214	61.2
Tolephone answering services 103.5	7399 pt.	Photofinishing laboratories* Sign painting shops	**	**	**	•••	**	7 294	4 268	70.9	2 664	1 544	72.5
To Automotive repair, services, and garages Th 5 290 Th 524 168 (NA) 730 133 472 448 54.5 167 588 106 105 57.9	7399 pt. 735, 7396,	Telephone answering services						5 687	2 884	97.2	2 684	1 319	103.5
drivers		Automotive repair, services, and garages _	#	5 290	Ħ	524 168	(NA)	730 133	472 448	54.5	167 5 88	106 105	57.9
Automotive repair shops	751		++	253	11	156 795	(NA)	240 151	154 934	55.0	36 681	20 994	74.7
Automotive repair shops	752 7523	Automobile parking	#	246	#	33 547	(NA)					5 556 2 714	
Total	7525							24 254	15 999	51.6	4 541	2 842	59.8
Top and body repair shops	7538	General automotive repair shops	i ii	2 296	i ii	134 488	(NA)	142 848	108 241	32.0	38 670	28 131	37.5
7534 Tire retreading and repair shops		Diesel repair shops	**	**	**	**	**	19 396	13 601	42.6	5 882	3 658	60.8
Paint shops	7534, 5, 9 7534	Tire retreading and repair shops		**		**		142 269 28 580				4 592	16.0
7539 pt. Glass replacement and repair	7535	Paint shopsAuto electrical and fuel system						12 097					
7639 pt. Exhaust system services (muffler shops)	7539 pt.	Radiator repair Glass replacement and repair	••	••	**	**	••	10 606 22 166	6 611 12 050	60.4 84.0	3 384 6 016	2 092 3 476	61.8 73.1
7539 pt. Other automotive repair shops, n.e.c 7542 Automotive services, except repair	7539 pt.	Exhaust system services (muffler shops)					••	25 060	8 530	193.8	5 910	2 244	163.4
7542 Car washes	7539 pt. 7539 pt.	Transmission repair shops											25.3
762 Electrical and electronic repair shops	7542	Car washes		**		**		18 821	15 625	20.5	4 318	3 832	12.7
7622 Radio and TV repair shops	76	Miscellaneous repair services	#	3 933	Ħ	22 5 323	(NA)	300 515	190 443	57. 8	91 021		
shops	7622	Radio and TV repair shops											
		shops		482									
7629 Shops ** ** ** 15 127 '11 063 36.7 4 692 '3 070 52.8 Electrical and electronic repair shops, n.e.c. ** ** 61 333 29 883 105.2 18 391 11 418 61.1	7629	Electrical and electronic repair shops,	1										
764 Reupholstery and furniture repair	764		#	638	111	15 164	(NA)				4 337	2 978	45.6

Table 2a. Comparative Statistics for Firms Subject to Federal Income Tax for the State: 1982 and 1977—Con.

			A	II establishme	nts			Est	ablishmen	ts with payroll		
					Receipts			Receipts		Aı	nual payroll	
SIC code	Kind of business or operation	1982 (number)	19 7 7 (number)	1982 (\$1,000)	1977 (\$1,000)	Percent change 1977 to 1982	1982 (\$1,000)	1977 (\$1,000)	Percent change 1977 to 1982	1982 (\$1,000)	1977 (\$1,000)	Percent change 1977 to 1982
76	Miscellaneous repair services—Con.											
763, 9 763 769	Other repair shops and related services Watch, clock, and jewelry repair Miscellaneous repair and related	#	2 046	11	128 758	(NA)	183 397 4 526	110 730 3 963	65.6 14.2	55 500 1 433	33 291 993	66.7 44.3
7692	ServicesWelding repair	::	••	**	**	**	178 871 11 573	106 767 8 390	67.5 37.9	54 067 3 485	32 298 2 019	67.4 72.6
7694 7699	Armature rewinding shops						66 328 100 9 7 0	34 590 63 7 87	91.8 58.3	17 808 32 77 4	9 255 21 024	92.4 55.9
78, 79	Amusement and recreation services, including motion pictures	#	3 620	#	385 428	(NA)	539 447	361 004	49.4	148 431	95 312	55.7
781, 2	Motion picture production, distribution, and services	##	104	Ħ	76 112	(NA)	131 7 17	75 551	74.3	15 271	12 797	19.3
783 7832 7833	Motion picture theaters Motion picture theaters, except drive-in Drive-in motion picture theaters	#	283	#	54 844	(NA)	64 073 56 512 7 561	53 347 41 598 11 7 49	20.1 35.9 -35.7	9 976 8 405 1 571	8 178 5 951 2 22 7	22.0 41.2 -29.5
792 7922	Producers, orchestras, and entertainers Theatrical producers (except motion picture) and miscellaneous theatrical	#	1 437	#	29 859	(NA)	36 842	18 837	95.6	10 014	5 270	90.0
7929	services		••	••	••	••	14 047 22 7 95	(D) (D)	(D) (D)	4 790 5 224	(D) (D)	(D) (D)
793 7932	Bowling alleys and billiards and pool establishments	#	346 114	#	42 184 2 669	(NA) (NA)	51 187 1 240	40 060 1 562	27.8 -20.6	16 103 325	12 424 371	29.6 -12.4
7933 79 ex. 792,	Bowling alleys Commercial sports and other amusement and recreation services	#	1 450	#	39 515 182 429	(NA)	49 947 255 628	38 498 173 209	29.7 4 7 .6	15 778 97 067	12 053 56 643	30.9 71.4
794 7941	Commercial sports Professional sports clubs, managers, promoters	#	**	Ħ	**	(NA)	76 622 75 073	56 518 54 847	35.6 36.9	44 801 44 241	22 887 22 648	95.7 95.3
7948 79 ex. 792,	Racing, including track operation Other amusement and recreation	#	••	#	**	(NA)	1 549	1 671	-7.3	560	239	134.3
3, 4 791 7992	Dance halls, studios, and schools Public golf courses	##	**	#	::	(NA)	179 006 5 301 6 702	116 691 3 251 4 419	53.4 63.1 51.7	52 266 1 803 2 167	33 756 1 140 1 361	54.8 58.2 59.2
7993 7996 7997	Coin-operated amusement device operators	**	**	**	**	**	30 809 55 646	8 303 54 399	271.1 2.3	6 626 18 201	2 270 15 382	191.9 18.3
7999	clubsAmusement and recreation services,	••	••	••	**	**	40 639	21 404	89.9	12 143	7 071	71. 7
7999 pt.	n.e.c. Concession operators of amusement	**	**	**	**	**	39 909	24 915	60.2	11 326	6 532	73.4
7999 pt. 7999 pt.	devices, rides Carnivals, circuses, and fairs Other commercial recreation and		••	••	::	••	4 447 2 096	2 572 2 714	72.9	1 132 312	742 459	52.6 -32.0
80, ex. 806	Health services, except hospitals	#	8 741	#	1 072 604	(NA)	33 366 1 900 281	19 629 1 005 421	70.0 89.0	9 882 886 262	5 331 422 3 55	85.4 109.8
801	Offices of physicians	Ħ	3 275	## :	554 388	(NA)	982 256	525 379	87.0	504 541	237 790	112.2
802 803 8041 8042	Offices of dentists	# #	1 978 425 682 310	##	181 677 44 557 21 638 31 997	(NA) (NA) (NA) (NA)	269 189 74 029 30 166 43 657	171 607 42 750 14 587 29 401	56.9 73.2 106.8 48.5	100 234 31 635 7 239 12 871	56 262 15 070 2 758 6 602	78.2 109.9 162.5 95.0
805	Nursing and personal care facilities	#	632	Ħ	141 133	(NA)	309 681	138 787	123.1	148 506	67 823	119.0
8049, 807, 8, 9	Other health services	Ħ	1 439	Ħ	97 214	(NA)	191 303	82 910	130.7	81 236	36 050	125.3
807 8071 8072 8049, 808,	Medical and dental laboratories	# #	295 112 183 1 144	##	54 715 36 331 18 384 42 499	(NA) (NA) (NA) (NA)	104 766 78 021 26 745 86 537	52 721 36 004 16 717 30 189	98.7 116.7 60.0 186.7	44 204 32 626 11 578 37 032	21 510 13 958 7 552 14 540	105.5 133.7 53.3 154.7
9												
81 823, 4, 9	Legal services	#	3 174 1 357	#	317 901 33 126	(NA) (NA)	536 191 40 895	284 289 26 190	88.6 56.1	182 081 14 235	77 210 9 509	135.8 49.7
823 824	Libraries and information centers Correspondence schools and vocational		**	••	••	**	-	17	-100.0	-	6	-100.0
829	schoolsSchools and vocational	**	**	••	**	**	28 326 12 569	16 914 9 259	67.5 35.7	10 222 4 013	6 029 3 474	69.5 15.5
891	Engineering, architectural, and surveying services	Ħ	1 233	#	357 023	(NA)	570 611	349 247	63.4	292 030	169 163	72. 6
891 pt. 891 pt. 891 pt.	Architectural services Engineering services Surveying services	::	::	**	**	**	128 641 426 414 15 556	67 359 270 434 11 454	91.0 57.7 35.8	59 672 224 875 7 483	28 505 134 405 6 253	109.3 67.3 19.7
893	Accounting, auditing, and bookkeeping services	#	2 433	Ħ	170 316	(NA)	306 730	159 660	92.1	122 411	63 75 8	9 2.0
83, 892, 9	Social and other services	Ħ	6 730	Ħ	130 078	(NA)	76 018	52 055	46.0	30 501	22 871	33.4
83 835 832, 3, 6, 9 892, 9	Social services Child day care services Other social services Other services	::	**	·· ··	••	**	69 912 25 859 44 053 6 106	47 221 15 299 31 922 4 834	48.1 69.0 38.0 26.3	28 512 11 420 17 092 1 989	20 506 6 583 13 923 2 365	39.0 73.5 22.8 -15.9

Table 2b. Comparative Statistics for Firms Exempt From Federal Income Tax for the State: 1982 and 1977

[Includes only establishments with payroll. For meaning of abbreviations and symbols, see introductory text. For explanation of terms and comparability of 1977 and 1982 censuses, see appendix A]

appendix A	I											
		Establis	hments		Expenses			Annual payroll				
SIC code	Kind of business or operation	1982 (number)	1977 (number)	1982 (\$1,000)	1977 (\$1,000)	Percent change 1977 to 1982	1982 (\$1,000)	1977 (\$1,000)	Percent change 1977 to 1982			
	Total	3 072	(NC)	1 092 674	(NC)	(X)	474 389	(NC)	(X)			
7011 pt., 7032, 704	Hotels, camps, and membership lodging	100	(NC)	11 027	(NC)	(X)	2 685	(NC)	(X)			
7391, 2, 7	Research, testing, and consulting services	17	(NC)	(D)	(NC)	(X)	(D)	(NC)	(X)			
792, 7997, 7999 pt., 84	Selected amusement, recreation, and related services	184	(NC)	92 866	(NC)	(X)	39 805	(NC)	(X)			
805, 8, 9	Selected health services	206	163	233 139	105 056	121.9	123 640	54 322	127.6			
805 808 809	Nursing and personal care facilities Outpatient care facilities Health and allied services, n.e.c.	91 76 39	75 57 31	119 5 62 68 691 44 886	59 364 29 492 16 200	101.4 132.9 177.1	65 234 35 145 23 261	31 960 14 251 8 111	104.1 146.6 186.8			
81	Legal aid societies and similar legal services	16	15	(D)	3 087	(D)	(D)	2 044	(D)			
823, 4, 9	Selected educational services	66	65	22 031	10 749	105.0	11 545	4 666	147.4			
83	Social services	1 219	989	353 897	176 660	100.3	162 736	87 102	86.8			
835 832, 3, 6, 9	Child day care servicesOther social services	256 963	206 783	24 067 329 830	14 196 162 464	69.5 103.0	13 239 149 497	7 954 79 148	66.4 88.9			
861, 2, 4, 9	Selected membership organizations	1 235	1 197	326 244	184 536	76.8	112 557	68 801	63.6			
861 864 862, 9	Business associations	270 605 360	270 616 311	103 349 112 115 110 780	45 414 76 996 62 126	127.6 45.6 78.3	30 823 42 537 39 197	15 743 31 105 21 953	95.8 36.8 78.5			
892	Noncommercial educational, scientific, and research organizations	29	33	18 318	'8 97 5	104.1	7 3 33	[,] 4 099	78.9			

Table 3a. Selected Ratios for Firms Subject to Federal Income Tax for the State: 1982

[For meaning of abbreviations and symbols, see introductory text. For explanation of terms and comparability of 1977 and 1982 censuses, see appendix A]

[1 Of Theathri	g of abbreviations and symbols, see introductory text. For explanation of	Terris and compara	ability of 1977 and	1902 Cerisuses, se	e appendix Aj		
				Establishment	s with payroll		
SIC code	Kind of business or operation	All	Rec	eipts			Establishments
	And of Salmoss at Specialist	establishments— Receipts per establishment (dollars)	Per establishment (dollars)	Per employee ¹ (dollars)	Annual payroll per employee ¹ (dollars)	Employees per establishment ¹ (number)	without payroll— Receipts per establishment (dollars)
	Totai	Ħ	318 907	36 224	13 663	9	Ħ
70	Hotels, motels, and other lodging places	#	573 857	25 016	7 155	23	Ħ
7011 7011 pt. 7011 pt. 7011 pt. 7011 pt. 7011 pt. 7011 pt.	Hotels, motor hotels, and motels Hotels Hotels, 25 guestrooms or more Hotels, less than 25 guestrooms Motels, motor hotels, and tourist courts Motels, tourist courts Motor hotels		646 030 1 452 183 2 323 864 81 000 318 128 272 091 972 595	25 619 25 500 25 527 24 355 25 841 25 998 25 236	7 333 7 864 7 955 3 966 6 333 6 187 6 894	25 57 91 3 12 10 39	## ## ## ## ## ## ## ## ## ## ## ## ##
702, 3, 4 703 702, 4	Other lodging places Trailering parks and camps Rooming, boarding, and membership lodging	## ## ##	140 818 176 576 105 061	15 186 14 143 17 335	4 258 3 988 4 815	9 12 6	## ## ##
72	Personal services	#	125 710	22 773	8 013	6	#
721 7215 721 ex. 7215	Laundry, cleaning, and garment services Coin-operated laundries and dry cleaning Other laundry, cleaning, and garment services	# # #	188 929 104 012 218 632	23 916 29 684 23 167	8 760 6 244 9 087	8 4 9	## ##
7211 7216 Other 721 7212 7213 7217 7218 7214, 9	Power laundries, family and commercial*		352 028 126 085 356 936 80 953 884 425 133 489 1 178 519 125 578	18 393 19 286 27 516 24 864 27 424 18 055 36 077 25 341	8 697 7 313 10 692 6 557 11 423 7 029 13 517 9 305	19 7 13 3 32 7 33 5	·· ·· ·· ··
722	Photographic studios, portrait	##	194 382	31 095	7 601	6	††
723, 4 723 724	Beauty and barber shops Beauty shops Beauty shops Barber shops	##	64 187 65 754 47 144	16 198 15 926 21 858	7 759 7 662 9 776	4 4 2	##
725 726 729	Shoe repair, shoe shine, and hat-cleaning shops Funeral service and crematories	# # #	47 661 228 597 115 216	20 830 45 758 16 120	5 941 11 861 4 779	2 5 7	# # #

See footnotes at end of table.

Table 3a. Selected Ratios for Firms Subject to Federal Income Tax for the State: 1982—Con.

[For meaning of abbreviations and symbols, see Introductory text. For explanation of terms and comparability of 1977 and 1982 censuses, see appendix A]

[For meaning	g of abbreviations and symbols, see introductory text. For explanation of	terms and compare	ability of 1977 and	Establishment			
010 1-	16-1-4 hardware as according	All	Rec	elpts			Establishments
SIC code	Kind of business or operation	establishments – Receipts per establishment (dollars)	Per establishment (dollars)	Per employee ¹ (dollars)	Annual payroll per employee ¹ (dollars)	Employees per establishment ¹ (number)	without payroll— Recelpts per establishment (dollars)
73	Business services	Ħ	534 494	35 224	13 496	15	Ħ
731 7311 7312 7313 7319	Advertising	# ::	575 855 564 485 941 000 567 600 189 778	50 892 48 275 87 692 73 714 13 610	20 665 22 507 19 846 21 403 3 562	11 12 11 8 14	# ::
734 7341 7342 7349	Services to dwellings and other buildings	::	198 800 50 950 162 099 215 570	11 631 7 493 30 269 10 264	6 325 3 199 11 768 5 950	17 7 5 21	##
737 7372 7374 7379	Computer and data processing services. Computer programming and other software services Data processing services Computer related services, n.e.c.	::	2 081 142 415 614 3 863 394 802 750	84 268 55 981 86 857 96 977	28 600 22 030 29 719 24 789	25 7 44 8	#
7392 7394	Management, consulting, and public relations services Equipment rental and leasing services	# #	430 023 401 133	39 590 66 967	15 790 14 244	11 6	#
Other 73 732 7331 7332 7333 7339	Other business services Credit reporting, collection agencies Direct mail advertising services Blueprinting and photocopying services Commercial photography, art, and graphics. Stenographic services; and reproduction services, n.e.c.		379 349 321 669 1 180 326 344 489 220 187 119 291	23 363 33 502 56 032 42 705 47 805 27 556	9 879 12 253 16 535 12 421 16 733 10 936	16 10 21 8 5	# # # # # # # # # # # # # # # # # # # #
736 7361 7362 7369	Personnel supply services Employment agencies Help supply services Facilities management services	**	375 779 (D) 562 386 (D)	11 398 (D) 8 908 (D)	7 797 (D) 6 529 (D)	33 (D) 63 (D)	••
7391 7397 7393 7395 7399 pt. 7399 pt. 739, 7396,	Research and development laboratories Testing laboratories and facilities	::	567 529 370 212 644 980 813 506 165 773 218 709 107 302 338 685	37 984 36 798 14 561 28 589 39 427 57 009 15 667 45 729	19 130 17 154 8 358 8 680 14 400 12 877 7 394 13 171	15 10 44 28 4 4 7 7	••
7399 pt. 7 5	Automotive repair, services, and garages	#	274 589	59 001	13 542	5	#
751	Automotive rental and leasing, without drivers	#	1 284 230	106 686	16 295	12	tt
752 7523 7525	Automobile parking	<u>;;</u>	217 535 132 447 538 978	56 486 54 125 58 869	10 563 10 108 11 022	4 2 9	<u>:</u> :
753 7538 7538 pt. 7538 pt. 7531	Automotive repair shops	##	203 343 155 778 143 716 334 414 214 368	50 269 47 474 46 851 51 861 49 773	13 951 12 851 12 443 15 727 14 892	4 3 3 6 4	#
7534, 5, 9 7534 7535 7539 pt. 7539 pt. 7539 pt. 7539 pt. 7539 pt. 7539 pt. 7539 pt.	Other automotive repair shops Tire retreading and repair shops Paint shops Auto electrical and fuel system services Radiator repair Glass replacement and repair Brake, front end, and wheel alignment Exhaust system services (muffler shops) Transmission repair shops Other automotive repair shops, n.e.c.	# # # # # # # # # # # # # # # # # # # #	274 651 985 517 257 383 134 697 171 065 280 582 275 540 261 042 175 287 373 048	53 951 81 193 40 594 40 045 45 716 56 691 56 004 55 442 42 867 55 169	14 273 15 134 12 681 12 423 14 586 15 386 17 439 13 075 13 324	512634555547	# ::
754 7542 7549	Automotive services, except repair	<u>;;</u>	130 500 119 879 158 763	27 104 24 928 32 867	6 716 5 719 9 358	5 5 5	<u>!!</u>
76	Miscellaneous repair services	Ħ	262 688	5 0 549	15 311	5	Ħ
762 7622 7623, 9 7623 7629	Electrical and electronic repair shops Radio and TV repair shops Other electrical and electronic repair shops Refrigeration and air-conditioning repair shops Electrical and electronic repair shops, n.e.c.	##	277 333 181 872 344 414 213 056 406 179	51 616 43 053 55 729 55 208 55 859	15 354 12 293 16 824 17 124 16 750	5 4 6 4 7	# # # # # # # # # # # # # # # # # # # #
764	Reupholstery and furniture repair	#	93 786	28 244	9 970	3	tt
763, 9 763 769 7692 7694 7699	Other repair shops and related services. Watch, clock, and jewelry repair. Miscellaneous repair and related services Welding repair. Armature rewinding shops	# # # # # # # # # # # # # # # # # # # #	288 814 107 762 301 637 125 793 1 228 296 225 884	52 715 37 405 53 267 38 195 74 275 46 702	15 953 11 843 16 101 11 502 19 942 15 159	5 3 6 3 17 5	#
7 8, 7 9	Amusement and recreation services, including motion pictures	#	389 774	35 978	9 899	11	. #
781, 2	Motion picture production, distribution, and services	#	2 124 468	122 073	14 153	17	tt
783 7832 7833	Motion picture theaters. Motion picture theaters, except drive-in Drive-in motion picture theaters	#	309 531 389 738 121 952	28 862 30 204 21 665	4 494 4 492 4 501	11 13 6	##
792 7922 7929	Producers, orchestras, and entertainers. Theatrical producers (except motion picture) and miscellaneous theatrical services Bands, orchestras, actors, and other entertainers and entertainment groups	**	257 636 334 452 225 693	29 380 23 930 34 175	7 986 8 160 7 832	9 14 7	**

See footnotes at end of table.

Table 3a. Selected Ratios for Firms Subject to Federal Income Tax for the State: 1982—Con.

[For meaning of abbreviations and symbols, see introductory text. For explanation of terms and comparability of 1977 and 1982 censuses, see appendix A]

[FOI Meaning	g or appreviations and symbols, see introductory text. For explanation of	lonio and company	20my or forr and	Establishment		-	
		All	Rec	eipts			Establishments
SIC code	Kind of business or operation	establishments— Receipts per establishment (dollars)	Per establishment (dollars)	Per employee ¹ (dollars)	Annual payroll per employee ¹ (dollars)	Employees per establishment ¹ (number)	without payroll— Receipts per establishment (dollars)
78, 7 9	Amusement and recreation services, including motion pictures—Con.						
793 7932 7933	Bowling alleys and billiards and pool establishments Billiard and pool establishments Bowling alleys	##	232 668 59 048 250 990	18 593 22 143 18 519	5 849 5 804 5 850	13 3 14	# # #
79 ex. 792,	Commercial sports and other amusement and recreation services	Ħ	339 931	33 250	12 626	10	Ħ
794 7941 7948	Commercial sports Professional sports clubs, managers, promoters Racing, including track operation	# # #	3 831 100 7 507 300 154 900	76 241 76 449 67 348	44 578 45 052 24 348	50 98 2	#
79 ex. 792,	Other amusement and recreation services	Ħ	244 544	26 785	7 821	9	#
3, 4 791 7992 7993 7996 7997	Dance halls, studios, and schools Public golf courses Coin-operated amusement device operators Amusement parks Membership sports and recreation clubs	**	71 635 203 091 256 742 13 911 500 207 342	13 987 33 178 52 396 27 534 21 849	4 757 10 728 11 269 9 006 6 528	5 6 5 505 9	**
7999 7999 pt. 7999 pt. 7999 pt.	Amusement and recreation services, n.e.c. Concession operators of amusement devices, rides Carnivals, circuses, and fairs Other commercial recreation and amusements	**	130 849 130 794 349 333 125 909	24 439 49 411 83 840 21 980	6 936 12 578 12 480 6 510	5 3 4 6	**
80, ex. 806	Health services, except hospitals	Ħ	274 092	35 186	16 410	8	Ħ
801 802 803 8041 8042	Offices of physicians Offices of dentists Offices of osteopathic physicians Offices of chiropractors Offices of optometrists	##	330 281 142 958 172 562 79 804 153 182	61 403 36 865 43 598 36 432 46 198	31 540 13 727 18 631 8 743 13 620	5 4 4 2 3	# # # # #
805	Nursing and personal care facilities	#	867 454	14 266	6 841	61	#
8049, 807,	Other health services	#	305 108	34 606	14 695	9	##
8, 9 807 8071 8072 8049, 808,	Medical and dental laboratories	##	461 524 796 133 207 326 216 343	39 639 44 180 30 496 29 995	16 725 18 475 13 202 12 836	12 18 7 7	##
81	Legal services	#	274 266	58 741	19 948	5	Ħ
823, 4, 9	Selected educational services	ш	322 008	35 468	12 346	9	Ħ
823 824 829	Libraries and information centers Correspondence schools and vocational schools Schools and educational services, n.e.c	**	524 556 172 178	36 931 32 562	13 327 10 396	14 5	**
891	Engineering, architectural, and surveying services	ш	778 460	48 621	24 883	16	Ħ
891 pt. 891 pt. 891 pt.	Architectural services Engineering services Surveying services	**	561 751 1 116 267 127 508	52 549 48 739 28 861	24 376 25 703 13 883	11 23 4	** **
893	Accounting, auditing, and bookkeeping services	Ħ	293 803	41 852	16 702	7	Ħ
83, 89 2 , 9	Social and other services	#	10 9 3 7 8	15 413	6 184	7	Ħ
83 835 832, 3, 6, 9 892, 9	Social services Child day care services Other social services Other services	**	107 557 65 466 172 757 135 689	14 598 10 516 18 907 42 699	5 954 4 644 7 336 13 909	7 6 9 3	**

¹Based on number of employees for pay period including March 12.

Table 3b. Selected Ratios for Firms Exempt From Federal Income Tax for the State: 1982

[Includes only establishments with payroll. For meaning of abbreviations and symbols, see introductory text. For explanation of terms and comparability of 1977 and 1982 censuses, see appendix A]

		Rev	enue	Expe	nses		
SIC code	Kind of business or operation	Per establishment (dollars)	Per employee ¹ (dollars)	Per establishment (dollars)	Per employee ¹ (dollars)	Annual payroll per employee ¹ (dollars)	Employees per establishment ¹ (number)
	Total	396 141	22 723	355 688	20 403	8 8 58	17
7011 pt., 7032, 704	Hotels, camps, and membership lodging	111 810	26 685	110 270	26 317	6 408	4
7391, 2, 7	Research, testing, and consulting services	(D)	(D)	(D)	(D)	(D)	(D)
792, 7997, 7999 pt., 84	Selected amusement, recreation, and related services	538 565	27 352	504 707	25 632	10 987	20
805, 8, 9	Selected health services	1 155 752	19 8 97	1 131 743	19 483	10 333	58
805 808 809	Nursing and personal care facilities Outpatient care facilities Health and allied services, n.e.c	1 350 703 907 408 1 184 821	14 957 35 640 25 487	1 313 868 903 829 1 150 923	14 549 35 499 24 758	7 938 18 163 12 830	90 25 46
81	Legal aid societies and similar legal services	(D)	(D)	(D)	(D)	(D)	(D)
823, 4, 9	Selected educational services	399 712	20 324	333 80 3	16 973	8 894	20
83	Social services	356 627	17 484	290 317	14 233	6 545	20
835 832, 3, 6 , 9	Child day care servicesOther social services	103 980 423 789	12 039 18 015	94 012 3 42 503	10 885 14 559	5 988 6 599	9 24
861, 2, 4, 9	Selected membership organizations	285 556	34 704	264 165	32 104	11 076	8
861 864 862, 9	Business associations Civic, social, and fraternal associations Other membership organizations	381 378 207 140 345 472	53 969 23 839 41 498	382 774 185 3 14 307 722	54 166 21 327 36 964	16 155 8 091 13 079	7 9 8
892	Noncommercial educational, scientific, and research organizations	649 828	40 096	631 655	38 974	15 602	16

¹Based on number of employees for pay period including March 12.

Table 4a. Summary Statistics for Firms Subject to Federal Income Tax for Standard Metropolitan Statistical Areas: 1982

			All establi	shments			Establ	ishments with	payroll	
SIC code	Geographic area and kind of business or operation				rporated sses or ations					Paid employees
		Number	Receipts (\$1,000)	Individual proprie- torships (number)	Partner- ships (number)	Number	Receipts (\$1,000)	Annual payroll (\$1,000)	First quarter payroll (\$1,000)	for pay period including March 12 (number)
	COLUMBIA SMSA									
	Total	#	Ħ	Ħ	Ħ	552	142 293	54 431	13 234	4 303
70	Hotels, motels, and other lodging places	#	Ħ	Ħ	Ħ	25	15 515	3 9 31	891	682
7011 7011 pt. 7011 pt. 702, 3, 4	Hotels, motor hotels, and motels Hotels Motels, motor hotels, and tourist courts Other lodging places	# #	# # # #	##	# #	22 8 14 3	(D) 10 616 (D) (D)	(D) 2 832 (D) (D)	(D) 644 (D) (D)	(D) 490 (D) (D)
72	Personal services	#	Ħ	Ħ	#	85	8 516	3 164	719	465
721 7215 721 ex. 7215	Laundry, cleaning, and garment services	##	# # #	##	##	19 2 17	2 125 (D) (D)	708 (D) (D)	166 (D) (D)	99 (D) (D)
7213 7211 7216 Other 721	Power laundries, family and commercial*	**	**	**	**	8 9	1 180 (D)	449 (D)	110 (D)	56 (D)
722	Photographic studios, portrait	t:	Ħ	tt	#	6	593	117	28	17
723, 4 723 724	Beauty and barber shops	#	##	#	## ## ##	37 35 2	3 773 (D) (D)	1 850 (D) (D)	390 (D) (D)	211 (D) (D)
725 726 729	Shoe repair, shoe shine, and hat-cleaning shops Funeral service and crematories Miscellaneous personal services	# # #	##	# # #	## ##	1 5 17	(D) 815 (D)	(D) 183 (D)	(D) 43 (D)	(D) 14 (D)
73	Business services	#	Ħ	Ħ	#	82	35 245	14 110	3 750	1 161
731 734 737 7392 7394 Other 73	Advertising Services to dwellings and other buildings Computer and data processing services Management, consulting, and public relations services Equipment rental and leasing services Other business services	# # # # # #	# # # # #	## ## ## ## ##	##	3 14 12 17 7 29	(D) 5 158 7 511 12 111 2 443 (D)	(D) 2 203 2 604 5 376 492 (D)	(D) 539 647 1 585 119 (D)	(D) 354 207 240 33 (D)

appendix U			All establis	shments			Establ	ishments with	payroll	
SIC code	Geographic area and kind of business or operation			Unincor busines opera	ses or					Paid employees
		Number	Receipts (\$1,000)	Individual proprie- torships (number)	Partner- ships (number)	Number	Receipts (\$1,000)	Annual payroll (\$1,000)	First quarter payroll (\$1,000)	for pay period including March 12 (number)
	COLUMBIA SMSA—Con.									
75	Automotive repair, services, and garages	Ħ	#	#	Ħ	55	8 462	2 145	505	203
751 752	Automotive rental and leasing, without driversAutomobile parking	#	#	##	#	3	(D) (D)	(D) (D)	(B)	(D) (D)
753 7538	Automotive repair shops	#	## ##	#	# # #	48 27 11	(D) 3 470 1 344	(D) 907	(D) 200 102	(D) 85
7531 7534, 5, 9 754	Other automotive repair shops Automotive services, except repair	#	# 	# # #	# # #	10	(D) (D)	416 (D) (D)	(D) (D)	(D) (D) (D) 85 39 (D) (D)
76	Miscellaneous repair services	Ħ	#	Ħ	Ħ	28	2 577	799	188	78
7 6 2 7 6 22	Electrical and electronic repair shopsRadio and TV repair shops	#	#	#	#	14 5	1 5 6 0 372	5 61 178	123 42	49 17
7 6 23, 9 764	Other electrical and electronic repair shops	#	#	#	# #	9 2	1 188 (D)	383 (D)	81 (D)	32 (D) (D)
7 6 3, 9 7 8, 79	Other repair shops and related services	π #	#	#	†† ††	12 29	(D) 5 921	(D) 1 2 99	(D) 314	(D) 3 05
781, 2	Motion picture production, distribution, and services	#	#	++	tt	2	(D)	(D)	(D) 106	(D)
783 792 793	Motion picture theaters Producers, orchestras, and entertainers Bowling alleys and billiards and pool establishments	#	# # #	#	†† †† ††	9 2 3	2 2 6 8 (D) (D)	4 61 (D) (D)	(D) (D)	111 (D) (D)
79 ex. 792, 3	Commercial sports and other amusement and recreation services _	#	Ħ	tt	i ii	13	1 567	284	64	`6 3
80, ex. 806	Health services, except hospitals	Ħ	#	Ħ	#	151	49 016	22 785	5 354	935
801 802	Offices of physicians Offices of dentists	#	#	#	#	89 29	30 521 5 170	15 6 90 1 743	3 748 443	320 148
803 8041 8042	Offices of osteopathic physicians	#	# # #	#	# # #	3 5 4	712 354 730	324 72 155	88 19 3 6	15 11 16
805 8049, 807,	Nursing and personal care facilities Other health services	#		#	#	6 15	4 503 7 02 6	2 470 2 331	451 569	233 192
8, 9										
81 823, 4, 9	Legal services Selected educational services	#	#	#	#	3 3	6 122 113	1 427	332	108 3
891	Engineering, architecturai, and surveying services	Ħ	#	Ħ	Ħ	27	5 902	2 780	710	146
89 3	Accounting, auditing, and bookkeeping services	Ħ	#	#	#	18	2 576	1 095	291	97
83, 892, 9	Social and other services	# :	#	#	#	16	2 328	876	177	120
83 892, 9	Social services	**	**	**	**	14 2	(D) (D)	(D) (D)	(D) (D)	(D) (D)
	JOPLIN SMSA									
	Totai	Ħ	#	Ħ	#	671	122 880	46 271	11 077	3 802
70	Hotels, motels, and other lodging places	Ħ	#	Ħ	#	30	9 102	2 074	475	318
7011 7011 pt. 7011 pt.	Hotels, motor hotels, and motels	##	#	# # #	†† ††	27 5 22	(D) (D) 6 21 3	(D) (D) 1 500	(D) (D) 335	(D) (D) 245
702, 3, 4	Other lodging places	#	#	##	#	3	(D)	(D)	(D)	(D)
72 721	Personal services Laundry, cleaning, and garment services	#	#	#	#	98	11 7 33 4 671	3 8 69	947 4 6 5	51 8 213
7215 721 ex.	Coin-operated laundries and dry cleaning	#	#	# # #	# #	1 20	(D) (D)	(D) (D)	(D) (D)	(D) (D)
7215 7211 7216	Power laundries, family and commercial* Dry-cleaning plants, except rug cleaning* Laundry and cleaning services, n.e.c.*	**	**	**	**	2	(D) (D)	(D) (D)	(D) (D)	(D) (D)
Other 721		**	**	**	**	7	3 5 6 3	1 398	3 6 3	138
722 723, 4	Photographic studios, portrait	tt	†† ††	tt	# #	38	539 2 007	98 879	21 203	17 143
723 724	Beauty shops	#	#	# # #	#	36	(D) (D)	(D) (D)	(D) (D)	(D) (D)
725 726 729	Shoe repair, shoe shine, and hat-cleaning shops Funeral service and crematories Miscellaneous personal services	##	†† †† ††	## ## ##	# # #	3 12 18	175 (D) (D)	52 (D) (D)	10 (D) (D)	9 (D) (D)
7 3	Business services	Ħ	##	Ħ	#	67	9 723	3 595	934	339
731 734	AdvertisingServices to dwellings and other buildings	# # #	#	## ##	#	6 14	987 1 101	401 442	100 103	32 66
737 7392 7394 Other 73	Computer and data processing services	†† †† †† ††	## ## ## ##	## ## ## ## ##	# # # # # # # #	6 8 7 26	1 6 92 1 538 1 383 3 022	585 690 322 1 155	121 262 74 274	26 40 35 140

appendix D			All establis	shments			Establ	ishments with	payroll	
SIC code	Geographic area and kind of business or operation			busines	porated sses or ations					Paid employees
		Number	Receipts (\$1,000)	Individual proprie- torships (number)	Partner- ships (number)	Number	Receipts (\$1,000)	Annual payroll (\$1,000)	First quarter payroll (\$1,000)	for pay period including March 12 (number)
	JOPLIN SMSA—Con.									
75	Automotive repair, services, and garages	Ħ	Ħ	Ħ	Ħ	80	14 201	3 461	79 6	318
751 752 753 7538	Automotive rental and leasing, without driversAutomobile parking	#	#	#	#	7	(D) (D)	(D) (D)	(D) (D) (D)	(D) (D)
753 7538 7531	Automobile parking Automotive repair shops General automotive repair shops Top and body repair shops	# #	#	- ++	#	63 26 16	(D) 5 956 1 381	(D) 1 517 430	(D) 364 97	(D) (D) (D) 132 35 (D) 29
7534, 5, 9 754	Other automotive repair shops Automotive services, except repair	#	#	#	#	21 9	(D) 836	(D) 175	(D) 43	(D) 29
76	Miscellaneous repair services	#	Ħ	Ħ	Ħ	29	3 032	943	234	110
762 7622	Electrical and electronic repair shops Radio and TV repair shops	#	#	#	#	11 5	669 244	202 98	47 21	39 26 13
7623, 9 764 763, 9	Other electrical and electronic repair shops	# #	##	#	#	6 1 17	425 (D) (D)	104 (D) (D)	26 (D) (D)	(D) (D)
78, 79	Amusement and recreation services, including motion pictures_	#	#	Ħ	#	34	5 504	1 373	289	222
781, 2 783 792	Motion picture production, distribution, and services Motion picture theaters	#	#	#	#	1 7	(D) (D)	(D) (D)	(D) (D)	(D)
793	Producers, orchestras, and entertainers	#	# # #	#	#	5	(D) (D)	(D) (D)	(D) (D) (D)	(D) (D) (D) (D)
79 ex. 7 92,	Commercial sports and other amusement and recreation services _	#	TT	Ħ	††	21	2 306	867	159	112
80, ex. 806 801	Health services, except hospitals Offices of physicians	#	#	#	#	227 95	49 827 26 187	22 848 13 644	5 080 3 1 31	1 382 460
802 803	Offices of dentists Offices of osteopathic physicians	# # # # # # # # # # # # # # # # # # # #	# # # # #	## ## ## ## ##	#	52 23	7 406 2 483	2 601 953	628 210	238
8041 8042	Offices of chiropractors Offices of optometrists	# #	#	#	# #	15 9	967 1 281	163 409	36 84	28 24
805 8049, 807, 8, 9	Offices of optometrists Nursing and personal care facilities Other health services	#	#	#	#	9 24	6 575 4 928	3 004 2 074	560 431	372 196
81	Legal services	#	Ħ	#	Ħ.	45	5 663	1 568	462	135
823, 4, 9	Selected educational services	Ħ	Ħ	Ħ	Ħ	1	(D)	(D)	(D)	(D)
891 893	Engineering, architectural, and surveying services Accounting, auditing, and bookkeeping services	#	#	# #	#	15 26	(D) 5 2 99	(D) 2 109	(D) 560	(D) 162
83, 892, 9	Social and other services	#	#	#	Ħ	19	1 310	474	92	95
83 892, 9	Social servicesOther services	**	**	**	**	18 1	(D) (D)	(D) (D)	(D) (D)	(D) (D)
	KANSAS CITY, MOKANS., SMSA									
	Totai	Ħ	Ħ	Ħ	Ħ	8 163	3 054 863	1 164 843	278 1 39	79 591
70 7011	Hotels, motels, and other lodging places	#	Ħ	Ħ	#	127	1 70 5 10	53 36 8 51 999	12 223 11 895	7 403
7011 pt. 7011 pt. 7011 pt.	Hotels Ho	##	#	#	#	112 42 36	131 091 130 341	42 849 42 750	9 969 9 946	7 086 5 506 5 484
7011 pt. 7011 pt.	Motels, motor hotels, and tourist courts	!!	#	#	#	6 70	750 36 184	99 9 150	23 1 926	5 484 22 1 580
7011 pt. 7011 pt.	Motels, tourist courts Motor hotels		**	**	**	64 6	30 314 5 870	7 767 1 383	1 620 306	1 350 230
702, 3, 4 703 702, 4	Other lodging places Trailering parks and camps Powering boarding and membership lodging	#	#	#	#	15 5 10	3 235 (D) (D)	1 369 (D) (D)	328 (D) (D)	317 (D) (D)
702, 4	Rooming, boarding, and membership lodging Personal services	#	## ## *	# #	#	1 132	183 087	66 282	16 165	8 058
721 7215	Laundry, cleaning, and garment services Coin-operated laundries and dry cleaning	#	# #	#	#	302 82	73 566 11 253	27 081 2 562	6 643 603	3 079 362
721 ex. 7215	Other laundry, cleaning, and garment services	††	#	Ħ	##	220	62 313	24 519	6 040	2 717
7211 7216 Other 721	Power laundries, family and commercial*	**	**	**	**	11 132 77	4 568 25 391 32 354	2 215 9 854 12 450	500 2 526 3 014	220 1 211 1 286
7212	Garment pressing and agents for laundries and dry cleaners		**	**	**	10	867	278	68	28
7213 7217 7218	Linen supply* Carpet and upholstery cleaning Industrial launderers*	**	**	**	**	10 31	14 327 4 468 10 282	5 817 1 822 3 663	1 401 440 915	482 389 276
7214, 9	Other laundry, garment services, including diaper*	**	**	**	**	19	2 410	870	190	111
722 723, 4	Photographic studios, portrait	#	#	#	#	61 527	17 929 42 228	4 660 19 893	1 078 4 697	513 2 249
723, 4 723 724	Beauty and barber shops Beauty shops Barber shops	# #	# # #	# # #	# #	454 73	37 674 4 554	17 813 2 080	4 194 503	2 064 2 064 185
725 726 729	Shoe repair, shoe shine, and hat-cleaning shopsFuneral service and crematories	# #	# #	##	# #	19 66 157	907 23 008 25 449	227 6 114 8 307	57 1 459 2 231	44 469 1 704

appendix D			All establis	shments			Establ	ishments with	payroll	
SIC code	Geographic area and kind of business or operation			Unincor busines opera	sses or					Paid employees
		Number	Receipts (\$1,000)	Individual proprie- torships (number)	Partner- ships (number)	Number	Receipts (\$1,000)	Annual payroll (\$1,000)	First quarter payroll (\$1,000)	for pay period including March 12 (number)
	KANSAS CITY, MOKANS., SMSA—Con.									
7 3	Business services	Ħ	Ħ	Ħ	Ħ	1 603	693 8 20	271 729	65 592	22 666
731 7311	Advertising	##	#	#	#	118 88	58 624 42 008	25 114 21 055	6 412 5 493	1 127 888
7312 7313 7319	Outdoor advertising services	**	**	**	**	9 12 9	6 136 (D)	(D) 1 962 (D)	(D) 426 (D)	(D) 103 (D)
734 7341	Services to dwellings and other buildings Window cleaning	!!	11	#	#	269 8	54 513 222	30 610 67	6 976 17	4 919 11
7342 7349	Disinfecting and exterminating servicesCleaning and maintenance services, n.e.c.	**	**	**	**	49 212	9 291 45 000	3 810 26 733	785 6 174	296 4 612
737 7372	Computer and data processing services Computer programming and other software services	#	11	#	#	142 47	115 335 24 019	42 015 7 677	10 063 1 721	2 022 363
7374 7379	Data processing services	**	**	**	**	70 25	71 733 19 583	28 112 6 226	6 956 1 386	1 416 243
7392 7394	Management, consulting, and public relations services Equipment rental and leasing services	#	#	#	#	278 116	95 949 46 528	39 647 9 958	9 446 2 297	2 542 631
Other 73 732	Other business servicesCredit reporting, collection agencies	!!	!!	#	#	680 47	322 871 21 349	124 385 7 839	30 398 1 901	11 425 619
7331 7332 7333	Direct mail advertising services Blueprinting and photocopying services Commercial photography, art, and graphics Stenographic services; and reproduction services, n.e.c.	1	**	**	**	23 23 77	22 355 7 353 20 537	4 521 2 230 7 728	1 057 519 1 859	365 163 435
7339			**	**	**	42	6 867	2 546	741	197
736 7361 7362	Personnel supply services Employment agencies Help supply services	**	**	**	**	121 68 52	46 958 (D) 31 565	32 624 (D) 23 367	8 475 (D) 6 106	4 115 (D) 3 043
7369	Facilities management services		**			1	(D)	(D)	(D)	(D)
7391 7397 7393	Research and development laboratories Testing laboratories and facilities Detective agencies and protective services	**	**	**	**	7 14 53	4 274 4 067 44 912	2 352 1 912 23 021	514 467 5 460	119 107 2 281
7395 7399 pt.	Photofinishing laboratories* Sign painting shops	**	**	**	**	43 15 17	33 998 3 240 4 842	9 427 1 035 1 168	1 935 307 267	897 65 81
7399 pt. 7399 pt. 735, 7396, 7399 pt.	research and development laboratories Testing laboratories and facilities Detective agencies and protective services Photofinishing laboratories Sign painting shops Interior designing Telephone answering services Other business services, n.e.c.	**	**	::	**	19 179	2 926 99 193	1 501 26 481	350 6 546	196 1 785
75	Automotive repair, services, and garages	Ħ	Ħ	Ħ	Ħ	837	264 430	61 438	14 277	4 383
751	Automotive rental and leasing, without drivers	##	††	#	++	63	88 566	12 272	3 031	748
752 7523 7525	Automobile parking Parking lots Parking structures	#	##	#	##	135 112 23	15 796 5 498 10 298	3 708 1 239 2 469	943 281 662	444 175 269
753 7538	Automotive repair shopsGeneral automotive repair shops	#	#	#	#	578 236	149 725 41 439	42 702 12 617	9 570 2 844	2 818 949
7538 pt. 7538 pt. 7531	Diesel repair shops	**	**	**	:: 	226 10 161	37 702 3 737 56 403	10 851 1 766 15 629	2 452 392 3 372	836 113 952
7534, 5, 9	Top and body repair shops Other automotive repair shops	##	# #	# #	"	181	51 883	14 456	3 354	917
7534 7535	Tire retreading and repair shopsPaint shops	**	**		**	14 18 17	10 921 5 690 2 730	2 132 1 788 784	523 396 164	124 133 56
7539 pt. 7539 pt. 7539 pt.	Auto electrical and fuel system services Radiator repair Glass replacement and repair	**	**	**	**	17 14 26	2 665 7 658	710 2 255	144 538	59 116
7539 pt. 7539 pt.	Brake, front end, and wheel alignment Exhaust system services (muffler shops)	**	**	::	**	18 27	4 096 7 632	1 540 1 839	364 395	90 122 154
7539 pt. 7539 pt.	Transmission repair shops	::	**	::	::	41 6	7 469 3 022	2 279 1 129	557 273	63
754 7542 7549	Automotive services, except repair	#	<u>#</u>	#	#	61 40 21	10 343 6 406 3 937	2 756 1 398 1 358	733 347 386	373 250 123
76	Miscellaneous repair services	Ħ	#	#	Ħ	336	107 766	31 904	7 600	2 002
762 7622	Electrical and electronic repair shops	##	#	#	#	105 45	36 409 10 736	9 366 3 167	2 191 748	612 229 383
7623, 9 7623 7629	Other electrical and electronic repair shops Refrigeration and air-conditioning repair shops Electrical and electronic repair shops, n.e.c.	##	##	#	##	60 19 41	25 673 3 602 22 071	6 199 987 5 212	1 443 227 1 216	383 56 327
764	Reupholstery and furniture repair	tt	tt	#	##	39	4 848	1 680	388	161
763, 9 763	Other repair shops and related services Watch, clock, and jewelry repair	##	#	#	#	192 16	66 509 1 715	20 858 627	5 021 154	1 229 47
769 7692 7694	Miscellaneous repair and related services	**	**	••	**	176 14 9	64 794 3 452 7 911	20 231 1 019 2 494	4 867 263 656	1 182 74 119
7699	Repair shops and related services, n.e.c.	1	**	••	••	153	53 431	16 718	3 948	989

арреник Б			All establis	shments			Establ	shments with	payroll	
SIC code	Geographic area and kind of business or operation			Unincor busines opera	ses or					Paid employees for pay
		Number	Receipts (\$1,000)	Individual proprie- torships (number)	Partner- ships (number)	Number	Receipts (\$1,000)	Annual payroli (\$1,000)	First quarter payroll (\$1,000)	period including March 12 (number)
	KANSAS CITY, MOKANS., SMSA—Con.									
78, 7 9	Amusement and recreation services, including motion pictures	#	Ħ	Ħ	Ħ	379	279 802	56 052	13 260	4 620
781, 2	Motion picture production, distribution, and services	11	Ħ	tt	tt	37	118 171	5 871	1 496	328
783 7832 7833	Motion picture theaters	#	##	#	##	44 31 13	27 241 24 381 2 860	3 328 2 742 586	713 637 76	648 559 89
792 7922	Producers, orchestras, and entertainers Theatrical producers (except motion picture) and miscellaneous	††	tt	tt	tt	49	10 140	1 476	346	179
7929	theatrical services Bands, orchestras, actors, and other entertainers and entertainment groups	••	••	**	••	12 37	1 614 8 526	628 848	166 180	50 129
793	Bowling alleys and billiards and pool establishments	++	tt	++	tt	55	19 033	6 186	1 614	954
7932 7933	Billiard and pool establishments	#	#	##	#	3 52	(D) (D)	(B)	(D) (D)	(D) (D)
79 ex. 792,	Commercial sports and other amusement and recreation services -	##	##	tt	tt	194	105 217	39 191	9 091	2 511
794 7941 7948	Commercial sports Professional sports clubs, managers, promoters Racing, including track operation	#	#	#	# #	7 4 3	46 438 (D) (D)	21 563 (D) (D)	6 024 (D) (D)	481 (D) (D)
79 ex. 792, 3, 4	Other amusement and recreation services	##	Ħ	tt	tt	187	58 779	17 628	3 067	2 030
791 7992 7993	Dance halls, studios, and schools Public golf courses Coin-operated amusement device operators	::	**	**	••	29 9 36	(D) 2 455 6 947	(D) 781 1 653	(D) 120 390	(D) 90 209
7996 7997	Public golf courses Coin-operated amusement device operators Amusement parks Membership sports and recreation clubs	::	**	**	**	1 43	(D) 12 170	(D) 3 634	(D) 717	(D) 530
7999 7999 pt.	Amusement and recreation services, n.e.c Concession operators of amusement devices, rides	::	••	**	**	69 3	10 940 618	3 244 95	701 21	493 6
7999 pt. 7999 pt.	Camivals, circuses, and fairsOther commercial recreation and amusements	**	**	**	**	66	10 322	3 149	680	487
80, ex. 806	Health services, except hospitals	#	Ħ	Ħ	Ħ	2 1 7 6	643 228	310 107	74 789	15 602
801 802	Offices of physicians	#	#	#	#	963 649	374 196 93 974	200 328 36 135	49 328 8 280	5 873 2 449
803 8041 8042	Offices of osteopathic physicians. Offices of chiropractors	## ## ##	# # #	#	#	96 96 59	21 491 9 225 9 432	10 197 2 543 3 394	2 489 565 901	433 232 183
805	Nursing and personal care facilities	11	Ħ	tt	tt	81	69 070	32 826	7 654	4 814
8049, 807, 8, 9	Other health services	11	##	tt	tt	232	65 840	24 684	5 572	1 618
807 8071 8072	Medical and dental laboratories	# 1	#	#	#	79 28	35 450 21 901	14 200 7 555	3 189 1 731 1 458	814 390 424
8049, 808, 9	Dental laboratories	#	#	#	₩	51 153	13 549 30 390	6 645 10 484	2 383	804
81	Legal services	#	Ħ	Ħ	Ħ	672	250 148	96 596	20 695	4 241
823, 4, 9	Selected educational services	#	Ħ	Ħ	Ħ	46	11 710	4 251	9 78	382
823 824 829	Libraries and information centers	**	••	**	**	18 28	7 065 4 645	2 611 1 640	570 408	231 151
891	Engineering, architectural, and surveying services	Ħ	Ħ	Ħ	Ħ	252	304 225	153 539	37 531	5 616
891 pt. 891 pt. 891 pt.	Architectural services Engineering services Surveying services	••	**	**	**	80 150 22	41 831 255 422 6 972	16 489 133 745 3 305	4 260 32 622 649	661 4 798 157
893	Accounting, auditing, and bookkeeping services	#	Ħ	Ħ	π	345	116 208	46 848	11 8 52	2 693
83, 892, 9	Social and other services	н	Ħ	Ħ	Ħ	258	29 929	12 7 29	3 17 7	1 925
83 835 832, 3, 6, 9 892, 9	Social services Child day care services Other social services. Other services	**	**	**	**	232 172 60 26	25 846 12 128 13 718 4 083	11 157 5 493 5 664 1 572	2 720 1 299 1 421 457	1 835 1 216 619 90

			All establi	shments		Establishments with payroll					
SIC code	Geographic area and kind of business or operation			Unincor busines opera	ses or					Paid employees for pay	
		Number	Receipts (\$1,000)	Individual proprie- torships (number)	Partner- ships (number)	Number	Receipts (\$1,000)	Annual payroll (\$1,000)	First quarter payroll (\$1,000)	period including March 12 (number)	
	ST. JOSEPH SMSA										
	Total	#	#	Ħ	Ħ	506	104 344	41 389	10 034	3 448	
70	Hotels, motels, and other lodging places	#	Ħ	Ħ	Ħ	15	8 095	2 069	467	317	
70 11 7011 pt. 7 011 pt. 7 02, 3, 4	Hotels, motor hotels, and motels Hotels Motels, motor hotels, and tourist courts Other lodging places	# #	## ## ##	##	# # #	9 1 8 6	7 549 (D) (D) 546	1 897 (D) (D) 172	429 (D) (D) 38	290 (D) (D) 27	
72	Personal services	#	#	Ħ	Ħ	91	9 799	3 184	810	447	
721 7215 721 ex. 7215	Laundry, cleaning, and garment services Coin-operated laundries and dry cleaning Other laundry, cleaning, and garment services	##	## ##	# #	# # #	19 7 12	3 111 555 2 556	672 1 0 5 5 6 7	156 26 130	91 25 66	
7211 7216 Other 721	Power laundries, family and commercial* Dry-cleaning plants, except rug cleaning * Laundry and cleaning services, n.e.c.*	**	**	**	**	8 4	(D) (D)	(D) (D)	(D) (D)	(D) (D)	
722	Photographic studios, portrait	tt	#	tt	Ħ	5	647	195	46	31	
723, 4 723 724	Beauty and barber shops	# #	## ##	# #	# #	49 47 2	3 262 (D) (D)	1 5 0 1 (D) (D)	364 (D) (D)	204 (D) (D)	
725 726 72 9	Shoe repair, shoe shine, and hat-cleaning shops	# #	## ##	##	##	1 7 10	(D) 2 218 (D)	(D) 604 (D)	(D) 160 (D)	(D) 47 (D)	
73	Business services	#	#	#	Ħ	68	13 456	6 700	1 617	573	
731 734 737 7392 7394 Other 73	Advertising	# # # # #	## ## ## ## ##	# # # # # #	# # # # # # # # # # # # # # # # # # # #	6 13 6 11 5 27	4 747 1 262 1 398 1 992 861 3 196	2 468 609 489 1 226 274 1 634	571 114 124 276 53 4 7 9	124 92 29 83 20 225	
75	Automotive repair, services, and garages	#	#	Ħ	Ħ	58	13 365	3 52 9	809	286	
751 752 753 7538 7531 7534, 5, 9 754	Automotive rental and leasing, without drivers Automotive repair shops General automotive repair shops Top and body repair shops Other automotive repair shops Automotive services, except repair	# # # # # #	# # # # # #	## ## ## ## ##	# # # # # #	7 46 19 14 13 5	2 716 9 882 3 158 3 707 3 017 767	565 2 736 777 1 311 648 228	115 645 186 311 148 49	32 224 77 98 49 30	
76	Miscellaneous repair services	#	#	Ħ	Ħ	21	3 0 33	886	202	72	
762 7622 7623, 9 764 7 63, 9	Electrical and electronic repair shops	# # # #	## ## ##	## ## ## ##	#######################################	6 1 5 3 12	827 (D) (D) (D) (D)	322 (D) (D) (D) (D)	64 (D) (D) (D) (D)	25 (D) (D) (D) (D)	
78, 7 9	Amusement and recreation services, including motion pictures	#	#	Ħ	Ħ	24	5 360	1 218	28 9	266	
781, 2 783 792 793 79 ex. 792, 3	Motion picture production, distribution, and services Motion picture theaters Producers, orchestras, and entertainers Bowling alleys and billiards and pool establishments Commercial sports and other amusement and recreation services _	# # # #	# # # #	# # # # #	##	3 6 15	(D) (D) (D) (D) 2 257	(D) (D) (D) (D) 619	(D) (D) (D) 144	(D) (D) (D) 122	
80, ex. 806	Health services, except hospitals	#	#	Ħ	Ħ	140	38 892	19 833	4 894	1 154	
801 802 803 8041 8042 805 8049, 807, 8, 9	Offices of physicians Offices of dentists Offices of osteopathic physicians Offices of chiropractors Offices of optometrists Nursing and personal care facilities Other health services	# # # # # # # #	# # # # # #	## ## ## ##	## ## ##	64 33 4 13 6 8 12	25 516 3 925 294 637 906 5 686 1 928	14 539 1 509 68 139 236 2 476 866	3 619 382 17 23 67 590 196	410 94 10 23 16 554 47	
81	Legal services	#	Ħ	Ħ	Ħ	43	5 20 9	1 290	315	100	
82 3, 4 , 9	Selected educational services	11	Ħ	Ħ	Ħ	2	(D)	(D)	(D)	(D)	
891	Engineering, architectural, and surveying services	#	Ħ	Ħ	Ħ	9	(D)	(D)	(D)	(D)	
893	Accounting, auditing, and bookkeeping services	#	#	#	#	24	3 814	1 386 380	356 6 7	106 59	
8 3, 8 9 2 , 9	Social and other services	#	#	#	#	11	9 27 927	380	67	59	

appendix D			All establis	hments		Establishments with payroll				
SIC code	Geographic area and kind of business or operation			Unincor busines opera	porated sses or ations					Paid employees
		Number	Receipts (\$1,000)	Individual proprie- torships (number)	Partner- ships (number)	Number	Receipts (\$1,000)	Annual payroll (\$1,000)	First quarter payroll (\$1,000)	for pay period including March 12 (number)
	ST. LOUIS, MOILL., SMSA									
	Total	#	#	Ħ	Ħ	12 740	4 721 509	1 800 156	425 501	124 241
70	Hotels, motels, and other lodging places	Ħ	Ħ	Ħ	Ħ	223	230 617	69 050	15 418	8 921
7011 7011 pt.	Hotels, motor hotels, and motels	#	#	#	# .	190 64	226 385 161 786	68 012 50 955	15 254 11 422	8 773 6 260
7011 pt. 7011 pt.	Hotels, 25 guestrooms or more Hotels, less than 25 guestrooms Motels, motor hotels, and tourist courts	**	••	**	••	47 17 126	160 874 912 64 599	50 795 160 17 057	11 383 39 3 832	6 213 47 2 513
7011 pt. 7011 pt. 7011 pt.	Motels, tourist courts Motels, tourist courts Motor hotels	#	#	#	#	115	49 279 15 320	12 925 4 132	2 917 915	1 952 561
702, 3, 4 703	Other lodging places Trailering parks and camps	#	#	#	#	33 19	4 232 2 155	1 038 446	164 38	148 30
7032 7033 702, 4	Sporting and recreational camps Trailering parks and camp sites for transients Rooming, boarding, and membership lodging	#	# # # # #	†† ††	# #	6 13 14	913 1 242 2 077	221 225 592	13 25 126	11 19 118
702, 4 702 704	Rooming and boarding housesOrganization hotels and lodging houses, on membership	#		#	# #	13	(D)	(D)	(D)	(D)
72	băsis	#	#	#	#	1 972	(D) 276 546	(D) 101 320	(D) 23 859	(D) 12 259
721	Laundry, cleaning, and garment services	#	#	#	##	524	100 805	36 885	8 700	4 090
7215 7215 pt. 7215 pt.	Coin-operated laundries and dry cleaning Coin-operated laundries and dry-cleaning stores Coin-operated laundry machine routes	#	#	#	#	134 122 12	12 873 8 455 4 418	2 716 1 793 923	614 405 209	461 394 67
721 ex. 7215	Coin-operated laundry machine routes	#	#	#	#	390	87 932	34 169	8 086	3 629
7211 7216 Other 721	Power laundries, family and commercial* Dry-cleaning plants, except rug cleaning* Laundry and cleaning services, n.e.c.*	**	••	**	••	235 144	6 063 30 240 51 629	2 989 11 355 19 825	757 2 763 4 566	350 1 558 1 721
7212 7213	Garment pressing and agents for laundries and dry cleaners	**	••	**	**	30 19	2 621 16 990	730 7 223	203 1 700	125 617
7217 7218 7214, 9	Carpet and upholstery cleaning	**	••	**	••	51 15 29	7 831 20 696 3 491	2 994 7 554 1 324	590 1 778 295	318 525 136
7214, 9 7214 7219	Other laundry, garment services, including diaper* Diaper service* Laundry and garment services, n.e.c	::	::	**		1 28	(D) (D)	(D) (D)	(D) (D)	(D) (D)
722	Photographic studios, portrait	tt i	Ħ	tt	Ħ	87	18 657	4 670	1 064	652
723, 4 723 724	Beauty and barber shops	# #	# # #	# # #	# # #	936 839 97	65 247 60 752 4 495	31 845 29 881 1 964	7 202 6 734 468	4 063 3 855 208
725 726	Shoe repair, shoe shine, and hat-cleaning shopsFuneral service and crematories	#	#	#	#	34 156	2 012 52 150	524 15 573	128 3 795	88 1 223
729 729 pt.	Miscellaneous personal services	#	#	#	##	235 39	37 675 5 186 7 597	11 823 1 855	2 970 396	2 143 297
729 pt. 729 pt.	Tax preparation services Other personal services, n.e.c		**	••	**	54 142	7 597 24 892	2 693 7 275	1 060 1 514	814 1 032
7 3	Business services	# 1	Ħ	Ħ	Ħ	2 259	1 531 702	567 565	135 288	39 798
731 7311 7312	Advertising	!!	!!	##	#	152 113 10	97 867 69 087 (D)	36 936 30 636 (D)	8 664 7 163 (D)	1 751 1 313 (D)
7313 7319	Radio, TV, publishers' advertising representatives Advertising, n.e.c	**	••	**	**	17 12	9 643 (D)	2 444 (D)	593 (D)	86 (D)
734 7341	Services to dwellings and other buildings	##	#	#	11	376 11	73 705 783	40 499 362	9 165 151	7 197 117
7342 7349	Disinfecting and exterminating services	::	** :	••	**	78 287	13 775 59 147	4 844 35 293	1 025 7 989	387 6 693
737 7372 7374	Computer and data processing services Computer programming and other software services	#	<u>::</u>	#	##	232 91	701 311 35 697	233 603 16 374 207 481	55 755 3 814 49 753	7 690 758 6 558
7374 pt. 7374 pt.	Data processing services Data processing services, except facilities management Computer facilities management	**	**	••	**	95 92 3	623 364 (D) (D)	(D) (D)	(D) (D)	(D) (D) 374
7379	Computer related services, n.e.c		**			46 396	42 250 194 239	9 748 75 110	2 188	4 603
7392 pt. 7392 pt.	Management and administrative services Public relations services	# #	# # # # # # # # # # # # # # # # # # # #	# ::	::	71 44	84 947 13 144	25 923 5 483	6 372 1 205	1 545 243
7392 pt. 7392 pt. 7392 pt.	Management consulting services		••	::		153 53 75	32 757 47 109 16 282	15 490 20 107 8 107	4 005 4 928 2 001	894 1 556 365
7394 7394 pt.	Equipment rental and leasing services	#	#	11	#	159 104	70 369 37 899	16 107 8 885	3 660 1 917	1 177 777
7394 pt. 7394 pt.	Equipment leasing, except finance leasing Leasing and rental of heavy construction equipment without operators		**	••	••	37	26 002 3 336	5 341	1 357 155	303
7394 pt.	Rental of heavy construction equipment with operators		**	**	**	9 9	3 132	1 186	231	47 50

appendix D		1	·												
			All establis	shments			Establi	shments with	payroll	ayroll					
SIC code	Geographic area and kind of business or operation			Unincor busines opera	ses or					Paid employees					
		Number	Receipts (\$1,000)	Individual proprie- torships (number)	Partner- ships (number)	Number	Receipts (\$1,000)	Annual payroll (\$1,000)	First quarter payroll (\$1,000)	for pay period including March 12 (number)					
	ST. LOUIS, MOILL., SMSA—Con.														
7 3	Business services—Con.														
Other 73	Other business services	11	#	!!	!!	944	394 211	165 310	39 533	17 380					
732 732 pt.	Credit reporting, collection agencies Adjustment and collection agencies	::	**	**	**	62 51	25 900 (D)	9 783 (D)	2 143 (D)	757 (D) (D)					
732 pt. 732 pt.	Mercantile reporting agencies Consumer credit reporting agencies	••	**	**	**	9	(D) (D)	(D) (D)	(D) (D)	(D)					
7331	Direct mail advertising services	**	**	**	**	23	35 332	12 298	3 097	682					
7332	Blueprinting and photocopying services	**	**	**	**	22	8 359	2 327	531	188					
7333 7333 pt.	Commercial photography, art, and graphics	::	**	**	**	134 42	28 438 7 281	9 745 2 372	2 290 580	579 172					
7333 pt. 7333 pt.	Commercial art Graphic arts and related design and commercial photography, n.e.c.		••	••	••	37 55	4 248 16 909	1 470 5 903	331 1 379	95 312					
7339	Stenographic services; and reproduction services, n.e.c.,	**	**	**	**	42	5 569	2 292	596	197					
736 7361	Personnel supply services Employment agencies Help supply services	**	**	**	**	186 105	73 995 25 908	49 553 14 947	12 390 3 963	7 046 922					
7362 7362 pt. 7362 pt.	Help supply services Office help supply services Help supply, except office workers		**	::	::	77 39 38	46 289 22 734 23 555	33 385 16 643 16 742	8 135 4 045 4 090	6 025 4 034 1 991					
7369	Facilities management services	**	**	**	**	4	1 798	1 221	292	99					
7391 7397	Research and development laboratories Testing laboratories and facilities	**	**	**	**	14 17	6 693 7 499	3 364 3 538	764 804	162 184					
7393 7393 pt. 7393 pt.	Detective agencies and protective services Detective agencies and guard services Armored car services Burglar and fire alarm systems		**	**	**	96 72 7	58 347 36 676 (D)	33 273 25 176 (D)	7 912 6 077 (D)	4 178 3 592					
7393 pt.	Burglar and fire alarm systems	**	**	**	**	17	(D)	(D)	(D)	(D) (D)					
7395 7399 pt.	Photofinishing laboratories*Sign painting shops	**	**	**	::	37 18	24 553 2 796	7 551 1 122	1 682 238	976 67					
7399 pt. 7399 pt.	Interior designing Telephone answering services	**	**	**	**	38 28	9 356 3 240	1 768 1 505	412 364	135 213					
735, 7396, 7399 pt.	Other business services, n.e.c.	**	**	**	**	227	104 134	27 191	6 310	2 016					
735 7396	News syndicates Trading stamp services (sales offices)	**	**	**	**	2 1	(D) (D)	(D) (D)	(D) (D)	(D) (D)					
7399 pt. 7399 pt. 7399 pt.	Water softening services Packaging and labeling services Miscellaneous business services, n.e.c.	**	**	**	**	12 8 204	4 327 (D) 72 552	1 358 (D) 21 959	399 (D) 5 143	87 (D) 1 779					
75	Automotive repair, services, and garages	l #	Ħ	Ħ	Ħ	1 259	396 195	96 741	21 953	6 433					
751	Automotive rental and leasing, without drivers	11	#	##	!!	93	123 884	19 524	4 683	1 106					
7512 pt. 7512 pt. 7513 pt.	Passenger car rental, without drivers Passenger car leasing, except finance leasing Truck rental, without drivers		**	**		21 30	29 957 32 591 (D)	4 413 4 431 (D)	1 019 1 001 (D)	312 237 (D)					
7513 pt. 7519	Truck leasing, except finance leasing	**	**	**	**	15 25 2	53 632 (D)	9 561 (D)	2 422 (D)	(D) 455 (D)					
752 7522	Automobile parking	!!	<u>::</u>	#	<u>;;</u>	77	30 749	4 972	922	368					
7523 7525	Parking lots Parking structures	**	**	**	**	56 21	16 722 14 027	2 886 2 086	627 295	225 143					
753 7538	Automotive repair shops General automotive repair shops	##	†† ††	## ##	## ##	972 430	227 189 86 233	68 341 24 328	15 424 5 482	4 411 1 657					
7538 pt. 7538 pt. 7531	General automotive repair shops, except diesel Diesel repair shops Top and body repair shops	11	##	## ·	:: ††	398 32 308	71 859 14 374 71 028	19 881 4 447 23 435	4 409 1 073 5 246	1 402 255 1 431					
7534, 5, 9	Other automotive repair shops	11	<u>;;</u>	!!	<u>::</u>	234	69 928	20 578	4 696	1 323					
7534 7535	Tire retreading and repair shopsPaint shops	**	**	**	**	10 24	8 003 4 924	1 802 1 744	416 358	107 144					
7539 pt. 7539 pt. 7539 pt.	Auto electrical and fuel system services Radiator repair Glass replacement and repair	**	**	**	**	8 30 31	840 7 226 9 803	262 2 594 2 762	53 597 728	20 151 167					
7539 pt. 7539 pt.	Brake, front end, and wheel alignment Exhaust system services (muffler shops)	**	**	**	**	21 50	10 667 15 888	3 477 4 002	761 892	165 287					
7539 pt. 7539 pt.	Transmission repair shopsOther automotive repair shops, n.e.c.	**	**	**	**	51 9	9 853 2 724	3 132 803	730 161	229 53					
754 7542	Automotive services, except repair Car washes	11	<u>::</u>	##	##	117 85	14 373 9 194	3 904 2 630	924 584	548 406					
7549	Other automotive services	**	**	**	**	32	5 179	1 274	340	142					
7 6	Miscelianeous repair services Electrical and electronic repair shops	#	††	#	#	561 188	19 7 287 66 129	63 669 21 794	15 607 5 435	3 711 1 277					
7622 7623, 9	Radio and TV repair shops Other electrical and electronic repair shops	 	†† ††	# # #	## ## ##	72 116	15 845 50 284	4 798 16 996	1 145 4 290	369 908					
7623 7629	Refrigeration and air-conditioning repair shopsElectrical and electronic repair shops, n.e.c	**	**	**	**	37 79	10 107 40 177	3 298 13 698	727 3 563	177 731					
764	Reupholstery and furniture repair	++	tt	##	††	58	6 041	2 399	546	213					

appendix D			All establishments			Establishments with payroll				
SIC code	Geographic area and kind of business or operation			Unincor busines opera	ses or					Paid employees
		Number	Receipts (\$1,000)	Individual proprie- torships (number)	Partner- ships (number)	Number	Receipts (\$1,000)	Annual payroll (\$1,000)	First quarter payroll (\$1,000)	for pay period including March 12 (number)
	ST. LOUIS, MOILL., SMSA—Con.									
76	Miscellaneous repair services—Con.									
763, 9 7 63 769	Other repair shops and related services	##	#	#	!!	315 24 291	125 117 3 037	39 476 944	9 626 295	2 221 73
7692 7694	Watch, clock, and jewelry repair. Miscellaneous repair and related services. Welding repair. Armature rewinding shops.	::	**	**	::	40 20	122 080 12 371 56 252	38 532 4 857 14 586	9 331 1 157 3 916	2 148 281 710
7699 7699 pt. 7699 pt.	Repair shops and related services, n.e.c. Farm machinery and equipment repair shops Lawnmower, saw, knife, tool sharpening and repair	::	::	**	**	231 8 16	53 457 1 060 2 060	19 089 317 714	4 258 79 175	1 157 30 51
7699 pt. 7699 pt.	Sewer and septic tank cleaning servicesOther repair and related services, n.e.c	::	**	**	**	19 188	6 620 43 717	2 469 15 589	464 3 540	147 929
78, 7 9	Amusement and recreation services, including motion pictures_	#	Ħ	Ħ	Ħ	637	255 7 18	90 284	20 827	9 432
781, 2 7813 7814	Motion picture production, distribution, and services	#	#	#	##	28 10 6	30 984 (D) (D)	12 060 (D) (D)	2 981 (D) (D)	860 (D)
7819 7823	Services allied to motion picture production Motion picture film exchanges Film or tape distribution for TV Services allied to motion picture distribution	**	**	**	**	7 2	(D) (D)	(D) (D) (D) (D)	(D) (D)	(D) (D) (D) (D)
7824 7829		**	••	**	**	1 2	(D) (D)		(D) (D)	
783 7832 7833	Motion picture theaters. Motion picture theaters, except drive-in Drive-in motion picture theaters	##	##	#	#	74 55 19	31 914 28 144 3 770	5 795 4 919 876	1 270 1 192 78	1 243 1 048 195
792 7922	Producers, orchestras, and entertainers Theatrical producers (except motion picture) and miscellaneous	#	†† ••	#	†† ••	84	20 447	6 116	2 017	845
7922 pt. 7922 pt.	theatrical services Producers of live theatrical productions Producers of radio and TV shows, except tape Artists' and entertainers' managers or agents, concert	**	::	**	**	23 6 4	10 002 5 494 (D)	3 115 1 830 (D)	633 298 (D)	382 224 (D)
7922 pt. 7922 pt.	Artists' and entertainers' managers or agents, concert bureaus, booking agentsOther theatrical servicesBands, orchestras, actors, and other entertainers and	::	::	**	**	7 6	1 008 (D)	444 (D)	115 (D)	85 (D)
7929	Bands, orchestras, actors, and other entertainers and entertainment groups Dance groups and artists	::	::	**	**	61	10 445	3 001	1 384	463
7929 pt. 7929 pt.	Symphony orchestras, opera companies, and chamber music organizations	**		••	**	3 3	(D) (D)	(D) (D)	(D) (D)	(D) (D)
7929 pt. 793	Other music and entertainment presentations Bowling alleys and billiards and pool establishments	#		##	**	55 89	10 325 31 640	2 963 10 101	1 360 2 533	395 1 593
7932 7933	Billiard and pool establishments Bowling alleys	#	# #	#	# # #	5 84	467 31 173	112 9 989	32 2 501	13 1 580
79 ex. 792,	Commercial sports and other amusement and recreation services _	#	##	Ħ	#	362	140 733	56 212	12 026	4 891
794 7941 7941 pt.	Commercial sports Professional sports clubs, managers, promoters Baseball clubs	# #	#	#	#	22 7 1	45 932 29 652	28 289 22 883	6 273 5 259	840 512 (D)
7941 pt. 7941 pt.	Other professional enorts clubs		::	**	**	1 2	(D) (D) (D)	(D) (D) (D) (D)	(D) (D) (D)	(D) (D)
7941 pt. 7948 7948 pt.	Managers and promoters	:: !!	!!	#	#	3 15 5	16 280	5 406	(D) 1 014 (D)	(D) 328 (D)
7948 pt. 7948 pt. 7948 pt.	Managers and promoters	::	••	**	**	1 -	(D) (D)	(D) (D)	(D)	(D) (D)
79 ex. 792,	Racing stables and racing, n.e.c	#	#	##	#	340	(D) 94 801	(D) 27 923	(D) 5 753	(D) 4 051
3, 4 791 791 pt.	Dance halls, studios, and schools	**	**	**	**	43 2	2 265 (D)	679 (D)	159	195
791 pt. 7992	Public dance halls or ballrooms Dance schools, including children's and professionals'		**	**	**	41	(D)	(D) (D)	(D) (D)	(D) (D)
7993 7996	Public golf courses Coin-operated amusement device operators Amusement parks Membership sports and recreation clubs	**	**	**	**	24 55 1	(D) 14 913 (D)	3 629 (D)	(D) 1 114 (D)	(D) 312 (D) 1 317
7997 7999	Membership sports and recreation clubs Amusement and recreation services, n.e.c	**	••	**	**	92 125	29 821 19 914	8 832 5 859	1 987	1 317
7999 pt. 7999 pt.	Concession operators of amusement devices, rides	••	**	••	**	12	2 027 460	436 198	42 40	38
7999 pt. 7999 pt. 7999 pt.	Carnivais and circuses	::	**	::	**	110	460 17 427	198 5 225	40 1 062	820
7999 pt.	Commercial museums, art galleries, and botanical and zoological gardens	::	**	**	••	2	(D)	(D)	(D)	(D) (D)
7999 pt. 7999 pt. 7999 pt.	lce skating rinks lce skating	::	::	::	**	19	(D) 13 913	(D) 4 252	(D) 797	(D) - 539
80, ex. 806	Health services, except hospitals	Ħ-	#	Ħ	Ħ	3 597	991 145	458 143	108 545	2 5 8 7 6
801 802	Offices of physicians Offices of dentists	#	#	# #	#	1 764 961	518 039 150 785	256 327 59 107	62 026 14 087	8 375 3 956
803 8041 8042	Offices of osteopathic physicians	# # # #	#	# # # #	# #	93 193 120	20 986 18 711 19 514	9 735 5 046 5 974	2 266 1 121 1 465	408 502 483
805 8051	Nursing and personal care facilities	++	#	11	11	114 54	134 115 81 212	64 408 39 519	15 048 9 218	8 542 4 867
8059	Skilled nursing care facilities	**	**	••	**	60	52 903	24 889	5 830	3 675

appendix D		All establishments Establishments with payroll								
SIC code	Geographic area and kind of business or operation			Unincor busines opera	ses or					Paid employees
		Number	Receipts (\$1,000)	Individual proprie- torships (number)	Partner- ships (number)	Number	Receipts (\$1,000)	Annual payroll (\$1,000)	First quarter payroll (\$1,000)	for pay period including March 12 (number)
	ST. LOUIS, MOILL., SMSA—Con.									
80, ex. 806	Health services, except hospitals—Con.									
8049, 807, 8, 9	Other health services	#	#	#	#	352	128 995	57 546	12 532	3 610
807 8071 8072	Medical and dental laboratories	# #	## ## ##	# # #	# #	144 54 90	76 980 56 213 20 767	33 994 25 081 8 913	7 279 5 325 1 954	1 999 1 342 657
8049, 808, 9 8049	Other health services, n.e.c Offices of health practitioners, n.e.c	†† ! ••	††	#	#	208	52 015 12 433	23 552 5 514	5 253 1 164	1 611 371
808 809	Outpatient care facilities Health and allied services, n.e.c.	::	**	**	::	59 48	29 080 10 502	13 394 4 644	3 043 1 046	770 470
81	Legal services	#	Ħ	Ħ	Ħ	963	307 640	105 294	23 598	4 692
82 3, 4 , 9	Selected educational services	#	#	#	#	81	26 310	9 134	2 270	755
823 824 8241	Libraries and information centers	**	**	**	::	35	18 074	6 492	1 677	474
8243 8244 8249	Data processing schools Business and secretarial schools Vocational schools, except vocational high schools, n.e.c.	::	**	**	**	1 8 26	(D) (D) 8 824	(D) (D) 3 093	(D) (D) 884	(D) (D) 231
829	Schools and educational services, n.e.c.		**	**	**	46 407	8 236 305 626	2 642	593	281
891 891 pt.	Engineering, architectural, and surveying services Architectural services		**	#	#	139	98 371	155 361 46 392	38 194 11 018	6 25 3 1 8 61
891 pt. 891 pt.	Architectural services Engineering services Surveying services	::	**	**	**	220 48	200 451 6 804	105 565 3 404	26 464 712	4 167 225
893	Accounting, auditing, and bookkeeping services	Ħ	Ħ	Ħ	#	498	166 487	68 852	16 474	3 806
8 3, 89 2 , 9	Social and other services	#	#	#	# #	283 254	36 2 36 31 634	14 743 13 114	3 468	2 305 2 177
835 832, 3, 6, 9	Child day care servicesOther social services	**	**	**	**	177 77	14 747 16 887	6 561 6 553	1 520 1 511	1 406 771
832 833 836 839	Individual and family social services Job training and vocational rehabilitation services Residential care Social services, n.e.c.	**	**	**	::	20 8 39 10	1 953 6 305 7 734 895	838 2 482 2 901 332	232 577 626 76	104 240 397 30
892, 9 892	Other servicesNoncommercial educational, scientific, and research		••	••	**	29	4 602	1 629	437	128
899	organizationsServices, n.e.c	::	**		**	2 27	(D)	(D) (D)	(D) (D)	(D) (D)
	SPRINGFIELD SMSA									
	Total	#	Ħ	Ħ	Ħ	1 282	339 572	131 351	30 749	9 704
70 70 1 1	Hotels, motels, and other lodging places	#	#	#	#	36	21 418	5 493 5 310	1 247 1 214	867 840
7011 pt. 7011 pt. 7011 pt. 702, 3, 4	Hotels, motor hotels, and motels Hotels Motels, motor hotels, and tourist courts Other lodging places	# # # #	##	####	# #	30 7 23 6	20 721 10 924 9 797 697	3 045 2 265 183	678 536 33	458 382 27
72	Personal services	Ħ	Ħ	Ħ	Ħ	204	25 83 9	9 429	2 205	1 117
721 7215 721 ex. 7215	Laundry, cleaning, and garment services Coin-operated laundries and dry cleaning Other laundry, cleaning, and garment services	# #	# # #	##	##	46 5 41	11 284 773 10 511	3 788 110 3 678	863 22 841	364 21 343
7211 7216 Other 721	Power laundries, family and commercial* Dry-cleaning plants, except rug cleaning* Laundry and cleaning services, n.e.c.*	**	**	**	**	2 21 18	(D) 1 853 (D)	(D) 569 (D)	(D) 137 (D)	(D) 82 (D)
722	Photographic studios, portrait	##	##	††	#	12	2 655	766	157	97
723, 4 723 724	Beauty and barber shops	##	##	# # #	# #	96 91 5	6 687 6 408 279	3 253 3 140 113	732 707 25	429 417 12
725 726 729	Shoe repair, shoe shine, and hat-cleaning shops	# # #	##	# # #	##	6 16 28	254 2 701 2 258	68 859 695	17 227 209	8 69 150
7 3	Business services	#	#	#	#	200	57 050 9 679	21 754	5 204	2 043 227
731 734 737 7392 7394 Other 73	Advertising	###	## ## ## ## ##	#######################################	# # # # # #	19 38 13 25 17 88	9 679 4 154 5 286 7 395 6 625 23 911	4 231 1 777 1 680 2 594 1 190 10 282	944 378 388 840 270 2 384	227 270 90 155 76 1 225

[For meaning of abbreviations and symbols, see introductory text. For explanation of terms and comparability of 1977 and 1982 censuses, see appendix A. For definitions of SMSA's, see appendix D]

			All establi	shments			Estab	lishments with	payroll	yroll				
SIC code	Geographic area and kind of business or operation			busines	porated sses or ations					Paid employees				
		Number	Receipts (\$1,000)	Individual proprie- torships (number)	Partner- ships (number)	Number	Receipts (\$1,000)	Annual payroll (\$1,000)	First quarter payroll (\$1,000)	for pay period including March 12 (number)				
	SPRINGFIELD SMSA—Con.													
75	Automotive repair, services, and garages	Ħ	#	Ħ	#	146	51 175	10 881	2 644	886				
751 752 753 7538 7531 7534, 5, 9 754	Automotive rental and leasing, without drivers Automobile parking Automotive repair shops. General automotive repair shops Top and body repair shops Other automotive repair shops Automotive services, except repair	#	†† †† †† †† ††	# # # # # #	## ## ## ## ##	19 3 106 41 30 35 18	19 953 387 27 296 6 813 8 951 11 532 3 539	3 049 84 6 956 1 810 2 383 2 763 792	779 19 1 628 409 557 662 218	196 13 528 145 175 208 149				
76	Miscellaneous repair services	Ħ	Ħ	Ħ	Ħ	73	11 105	3 161	742	271				
762 7622 7623, 9 764 763, 9	Electrical and electronic repair shops	####	## ## ## ##	# # # # #	# # # # #	26 12 14 5 42	4 235 1 235 3 000 45 3 6 41 7	1 133 263 870 140 1 888	271 62 209 27 444	82 33 49 14 175				
78, 7 9	Amusement and recreation services, including motion pictures	#	Ħ	Ħ	Ħ	64	12 992	2 716	539	444				
781, 2 783 792 793 79 ex. 79 2, 3	Motion picture production, distribution, and services	##	## ## ## ##	## ## ## ##	##	5 9 3 9 38	(D) 2 737 (D) 2 335 7 639	(D) 337 (D) 853 1 452	(D) 59 (D) 199 267	(D) 84 (D) 135 212				
80, ex. 806	Health services, except hospitals	Ħ	Ħ	Ħ	Ħ	339	115 256	61 362	14 153	2 858				
801 802 803 8041 8042 805 8049, 807, 8, 9	Offices of physicians Offices of dentists Offices of osteopathic physicians Offices of chiropractors Offices of optometrists Nursing and personal care facilities Other health services	# # # # # #	†† †† †† †† ††	†† †† †† †† ††	## ## ## ## ## ##	140 109 10 19 9 18 34	74 870 15 533 1 187 1 164 1 786 14 175 6 541	44 583 5 475 383 250 430 7 614 2 627	10 422 1 298 98 53 87 1 619 576	1 221 411 28 37 41 864 256				
81	Legal services	Ħ	Ħ	Ħ	Ħ	91	19 00 9	6 213	1 392	381				
823, 4, 9	Selected educational services	Ħ	Ħ	Ħ	#	6	2 122	934	249	76				
891	Engineering, architectural, and surveying services	Ħ	Ħ	Ħ	Ħ	34	9 115	4 224	997	247				
893	Accounting, auditing, and bookkeeping services	Ħ	Ħ	Ħ	Ħ	55	12 307	4 278	1 152	317				
83, 892, 9	Social and other services	Ħ	Ħ	#	#	34	2 184	906	225	197				
83 892, 9	Social servicesOther services	::	**	**	**	34	2 184	906	225	197				

Table 4b. Summary Statistics for Firms Exempt From Federal Income Tax for Standard Metropolitan Statistical Areas: 1982

SIC code	Geographic area and kind of business or operation	Establishments (number)	Revenue (\$1,000)	Annual payroll (\$1,000)	First quarter payroll (\$1,000)	Paid employees for pay period including March 12 (number)
	COLUMBIA SMSA					
	Total	147	37 508	14 462	3 379	1 773
7011 pt., 7032, 704	Hotels, camps, and membership lodging	33	5 0 21	759	180	148
7391, 2, 7	Research, testing, and consulting services	•	-		-	•
792, 7997, 7999 pt., 84	Selected amusement, recreation, and related services	7	2 253	790	143	150
80 5, 8 , 9	Selected health services	6	6 248	3 19 5	715	337
805 808 809	Nursing and personal care facilities	2 3 1	(D) (D) (D)	(D) (D) (D)	(D) (D) (D)	(D) (D) (D)
81	Legal aid societies and similar legal services	1	(D)	(D)	(D)	(D)
823, 4, 9	Selected educational services	2	(D)	(D)	(D)	(D)

appendix A	. For definitions of SMSA's, see appendix D]					
SIC code	Geographic area and kind of business or operation	Establishments (number)	Revenue (\$1,000)	Annual payroll (\$1,000)	First quarter payroll (\$1,000)	Paid employees for pay period including March 12 (number)
	COLUMBIA SMSA—Con.					
83	Social services	48	12 374	5 737	1 383	807
835	Child day care services	16	2 034	829	211	145
832, 3, 6, 9	Other social services	32 47	10 340	4 908	1 172	662
861, 2, 4, 9 861	Selected membership organizations	8	9 239 2 298	2 854 883	677 208	240 57
864 862, 9	Civic, social, and fraternal associationsOther membership organizations	18 21	2 089 4 852	595 1 376	142 327	77 106
892	Noncommercial educational, scientific, and research organizations	3	(D)	(D)	(D)	(D)
	JOPLIN SMSA					
	Total	91	17 186	7 977	1 750	1 109
7011 pt., 7032, 704	Hotels, camps, and membership lodging	-		-	-	-
7391, 2, 7	Research, testing, and consulting services	1	(D)	(D)	(D)	(D)
792, 7997, 7999 pt., 84	Selected amusement, recreation, and related services	4	(D)	(D)	(D)	(D)
805, 8, 9	Selected health services	5	(D)	(D)	(D)	(D)
805 808 809	Nursing and personal care facilities Outpatient care facilities Health and allied services, n.e.c	4	(D) (D)	(D) (D)	(D) (D)	(D) (D)
81	Legal aid societies and similar legal services	1	(D)	(D)	(D)	(D)
823, 4, 9	Selected educational services	-				
83	Social services	51	7 635	3 322	693	542
835 832, 3, 6, 9	Child day care servicesOther social services	5 46	155 7 480	101 3 221	23 670	23 51 9
861, 2, 4, 9	Selected membership organizations	29	2 5 79	893	211	119
861 864 862, 9	Business associations Civic, social, and fraternal associations Other membership organizations	5 16 8	291 1 715 573	115 541 237	29 126 56	12 77 30
892	Noncommercial educational, scientific, and research organizations					
	KANSAS CITY, MOKANS., SMSA					
	Total	852	443 456	164 203	38 011	14 894
7011 pt., 7032, 704	Hotels, camps, and membership lodging	14	(D)	(D)	(D)	(D)
7011 pt. 7032 704	Hotels Sporting and recreational camps Organization hotels and lodging houses, on membership basis	1 5 8	(D) (D) (D)	(D) (D) (D)	(D) (D) (D)	(D) (D) (D)
7391, 2, 7	Research, testing, and consulting services	3	(D)	(D)	(D)	(D)
7391 7392 7397	Research and development laboratories Management, consulting, and public relations services Testing laboratories and facilities	1	(D) (D) (D)	(D) (D) (D)	(D) (D) (D)	(D) (D) (D)
792, 7997, 7999 pt.,	Selected amusement, recreation, and related services	57	38 051	15 415	3 310	1 621
792 7922	Producers, orchestras, and entertainers Theatrical producers (except motion picture) and miscellaneous	8	(D)	(D)	(D)	(D)
7929	theatrical services Bands, orchestras, actors, and other entertainers and entertainment groups	4	(D) (D)	(D) (D)	(D) (D)	(D) (D)
7999 pt., 84	Museums, art galleries, and botanical and zoological gardens	13	(D)	(D)	(D)	(D)
7999 pt.	Commercial museums, art galleries, and botanical and zoological gardens	5	(D)	(D)	(D)	(D)
84 8411 8421	Noncommercial museums, art galleries, and botanical and zoological gardens	8 8	7 604 7 604	3 149 3 149	719 719	33 8 338
7997 7999 pt.	Membership sports and recreation clubs	34	20 273 (D)	8 928 (D)	1 629 (D)	876 (D)
805, 8, 9	Selected health services	72	7 5 555	40 517	9 479	2 997
805 8051	Nursing and personal care facilitiesSkilled nursing care facilities	18 7	25 317 14 712	13 106 7 575	3 299 1 791	1 584 841
8059 808	Nursing and personal care facilities, n.e.c Outpatient care facilities	11 35	10 605 26 226	5 531 17 095	1 508 3 840	743 793
809	Health and allied services, n.e.c.	19	24 012	10 316	2 340	620
81	Legal ald societies and similar legal services	6	(D)	(D)	(D)	(D)

арропох л	Tot delinations of entert of ecc appendix of			T T		
SIC code	Geographic area and kind of business or operation	Establishments (number)	Revenue (\$1,000)	Annual payroll (\$1,000)	First quarter payroll (\$1,000)	Paid employees for pay period including March 12 (number)
	KANSAS CITY, MOKANS., SMSA—Con.					
823, 4, 9	Selected educational services	27	9 057	3 700	882	368
823	Libraries and information centers	2 7	(D) (D)	(D) (D)	(D) (D)	(D) (D)
824 8241, 9	Correspondence schools and vocational schools Correspondence and vocational schools, except vocational high schools, n.e.c	7	(D)	(D) (D)	(D)	(D)
8243, 4 829	Data processing, business, and secretarial schools Schools and educational services, n.e.c.	18	4 102	2 218	549	218
83	Social services	310	113 211	44 195	10 117	5 556
835 832, 3, 6, 9 832 833 836 839	Child day care services Other social services Individual and family social services	65 245 7 8	9 458 103 7 53 34 255	4 120 40 075 9 231	991 9 12 6 2 195	695 4 861 920
833 836	Residential care	45	13 467 31 706	9 17 6 14 853	1 742 3 537	1 795 1 512
	Social services, n.e.c. Selected membership organizations	82 3 58	24 325 171 365	6 815 47 099	1 652 11 305	634 3 676
8 61, 2, 4, 9	Business associations	88	30 545	10 109	2 373	669
864 862, 9 862	Civic, social, and fraternal associations	192 78 34	64 052 76 7 68	20 889 16 101 9 034	5 034 3 898	2 057 950 481
869	Professional membership organizations Membership organizations, n.e.c.	44	30 903 45 86 5	7 067	2 154 1 744	469
892	Noncommercial educational, scientific, and research organizations	5	(D)	(D)	(D)	(D)
	ST. JOSEPH SMSA					
	Total	82	19 292	7 569	1 842	971
7011 pt., 7032, 704	Hotels, camps, and membership lodging	1	(D)	(D)	(D)	(D)
7391, 2, 7	Research, testing, and consulting services		-			-
792, 7997, 7999 pt.,	Selected amusement, recreation, and related services	5	(D)	(D)	(D)	(D)
84						-
805 , 8, 9	Selected health services Nursing and personal care facilities	4	(D)	(D)	(D)	(D)
808 809	Outpatient care facilities Health and allied services, n.e.c.	1 2	(D) (D) (D)	(D) (D) (D)	(D) (D) (D)	(D) (D) (D)
81	Legal aid societies and similar legal services	2	(D)	(D)	(D)	(D)
823, 4, 9	Selected educational services					
83	Social services	27	7 601	3 184	783	469
835 832, 3, 6 , 9	Child day care services	3 24	23 7 7 364	149 3 035	42 741	28 441
861, 2, 4, 9	Selected membership organizations	43	7 485	2 275	582	247
861 864 8 6 2, 9	Business associations Civic, social, and fraternal associations	9 27	4 3 7 5 2 530	1 215 848	313 212	80 13 7
892	Other membership organizations Noncommercial educational, scientific, and research	7	580	212	57	30
	organizations	•	•	•	•	•
	ST. LOUIS, MOILL., SMSA					
	Total	1 278	633 688	243 965	56 016	25 677
7011 pt., 703 2, 704	Hotels, camps, and membership lodging	1 2/8	2 173	243 965 879	175	138
				(D)	(D)	(D)
7011 pt. 7032 704	Hotels Sporting and recreational camps Organization hotels and lodging houses, on membership basis	3 6 9	(D) 907 (D)	(D) 432 (D)	(D) 79 (D)	(D) 50 (D)
7 3 9 1, 2 , 7	Research, testing, and consulting services	10	(D)	(D)	(D)	(D)
7391 7392 739 7	Research and development laboratories Management, consulting, and public relations services Testing laboratories and facilities	9	1 768	857	247	67
7397	resting laboratories and facilities	1	(D)	l (D)	[(D)	(D)

				1		
SIC code	Geographic area and kind of business or operation	Establishments (number)	Revenue (\$1,000)	Annual payroll (\$1,000)	First quarter payroll (\$1,000)	Paid employees for pay period including March 12 (number)
	ST. LOUIS, MOILL., SMSA—Con.					
792, 7997, 7999 pt., 84	Selected amuaement, recreation, and related aervices	75	61 930	26 186	5 026	2 109
792	Producers, orchestras, and entertainers	15	18 362	8 635	1 574	391
7922 7929	Theatrical producers (except motion picture) and miscellaneous theatrical services	7 8	(D) (D)	(D) (D)	(D) (D)	(D) (D)
7999 pt., 84	Museums, art galleries, and botanical and zoological gardens	14	(D)	(D)	(D)	(D)
7999 pt.	Commercial museums, art galleries, and botanical and zoological gardens	3	(D)	(D)	(D)	(D)
84	Noncommercial museums, art galleries, and botanical and zoological gardens	11	(D)	(D)	(D)	(D)
8411 8421	Noncommercial museums and art galleries	9 2	2 414 (D)	1 220 (D)	180 (D)	8Ó (D)
7997 7999 pt.	Membership sports and recreation clubsFairs	44 2	31 405 (D)	13 856 (D)	2 764 (D)	1 379 (D)
805, 8, 9	Selected health services	89	134 414	68 002	15 485	6 276
805 8051	Nursing and personal care facilities	33 15	66 748 27 971	34 844 14 952	7 751 3 236	3 996 1 555
8059 808 809	Skilled nursing care facilities	18 37 19	38 777 42 105 25 561	19 892 18 689 14 469	4 515 4 331 3 403	2 441 1 101 1 179
81	Legal aid societies and similar legal aervices	4	(D)	(D)	(D)	(D)
823, 4, 9	Selected educational aervices	32	17 117	7 995	2 033	925
823 824 8241, 9	Libraries and information centersCorrespondence schools and vocational schoolsCorrespondence and vocational schools, except vocational high	3 13	155 8 207	72 4 124	16 1 040	10 421
8243, 4	schools, n.e.c.	11 2	(D) (D)	(D) (D)	(D)	(D) (D)
829	Data processing, business, and secretarial schools Schools and educational services, n.e.c.	16	8 755	3 799	(D) 977	494
83	Social services Child day care services	113	225 759 13 884	77 628 7 965	18 258 2 046	10 063 1 261
835 832, 3, 6, 9 832 833 836 839	Other social services Individual and family social services Job training and vocational rehabilitation services Residential care Social services, n.e.c.	361 172 49 54 86	211 875 91 369 21 176 34 103 65 227	69 663 33 291 10 522 14 177 11 673	16 216 7 667 2 287 3 421 2 837	8 802 3 964 2 022 1 743 1 073
861, 2, 4, 9	Selected membership organizationa	555	176 648	56 260	13 250	5 686
861 864 862, 9 862	Business associations Civic, social, and fraternal associations Other membership organizations Professional membership organizations	91 339 125 40	53 815 66 745 56 088 22 053	14 225 23 549 18 486 4 752	3 503 5 289 4 458 1 109	785 3 361 1 540 370
869 892	Membership organizations, n.e.c Noncommercial educational, scientific, and research	85	34 035	13 734	3 349	1 170
092	organizations	21	10 928	4 204	1 068	282
	SPRINGFIELD SMSA					
	Total	124	40 341	16 428	3 970	2 235
7011 pt., 7032, 704	Hotels, camps, and membership lodging	3	(D)	(D)	(D)	(D)
7 39 1, 2, 7	Research, testing, and conaulting services	2	(D)	(D)	(D)	(D)
792, 7997, 7999 pt., 84	Selected amusement, recreation, and related servicea	11	4 357	1 564	317	152
805, 8, 9	Selected health servicea	9	11 562	6 094	1 385	639
805 808 809	Nursing and personal care facilities Outpatient care facilities Health and allied services, n.e.c	3 5 1	(D) (D) (D)	(D) (D) (D)	(D) (D) (D)	(D) (D) (D)
81	Legal aid societies and similar legal services	1	(D)	(D)	(D)	(D)
823, 4, 9	Selected educational services	2	(D)	(D)	(D)	(D)
83	Social services	44	18 130	6 564	1 747	1 151
835 832, 3, 6, 9	Child day care services	8 36	381 17 749	247 6 317	58 1 689	49 1 102
861, 2, 4, 9	Selected membership organizationa	52	5 462	1 962	455	267
861 864 862, 9	Business associations Civic, social, and fraternal associations Other membership organizations	9 29 14	1 255 3 052 1 155	433 1 118 411	100 258 97	40 178 49
892	Noncommercial educational, scientific, and research organizations					-

Table 5a. Summary Statistics for Firms Subject to Federal Income Tax for the Area Outside Standard Metropolitan Statistical Areas: 1982

[For meaning of abbreviations and symbols, see introductory text. For explanation of terms and comparability of 1977 and 1982 censuses, see appendix A. For definitions of SMSA's, see appendix D]

appendix D		All establishments Establishments with payroll								
			All establis	Unincor	porated		Establ	ishinents with	payroll	
SIC code	Kind of business or operation			busines opera	sses or					Paid employees
				Individual proprie-	Partner-			Annual	First quarter	for pay period including
		Number	Receipts (\$1,000)	torships (number)	ships (number)	Number	Receipts (\$1,000)	payroll (\$1,000)	payroll (\$1,000)	March 12 (number)
	Total	Ħ	#	Ħ	Ħ	6 835	1 082 981	364 711	84 986	39 788
70	Hotels, motels, and other lodging places	#	#	Ħ	#	550	122 338	28 804	5 912	4 848
7011 7011 pt. 7011 pt.	Hotels, motor hotels, and motels	#	#	#	#	473 117	(D)	(D) (D)	(D) (D)	(D) (D)
7011 pt. 7011 pt.	Hotels, 25 guestrooms or more Hotels, less than 25 guestrooms Motels, motor hotels, and tourist courts Motels, tourist courts Motor hotels	#	** !!	:: !!	:: !!	54 63 356	31 831 (D) 74 701	8 154 (D) 17 218	1 578 (D) 3 662	1 055 (D) 2 862
7011 pt. 7011 pt.	Motels, tourist courts	::	::	**	::	338 18	63 193 11 508	13 628 3 590	2 924 738	2 378 484
702, 3, 4 703	Other lodging places	##	#	#	#	77 41	(D) 7 043	(D) 1 626	(D) 286	(D) 505
702, 4 72	Personal services	# #	#	†† ††	#	36 1 259	(D) 105 748	(D) 29 249	(D) 6 933	(D) 4 166
721	Laundry, cleaning, and garment services	'' ††	tt	tt	#	238	24 907	8 236	1 860	1 120
7215 721 ex. 7215	Coin-operated laundries and dry cleaning	#	##	#	#	78 160	4 070 20 837	811 7 425	216 1 644	207 913
7211 7216 Other 721	Power laundries, family and commercial*	::	**	**	**	15 105 40	1 915 7 209 11 713	685 2 417 4 323	174 562 908	108 378 427
7212	Garment pressing and agents for laundries and dry cleaners	::	**	**	••	5	248	48	6	4
7213 7217 7218	Linen supply" Carpet and upholstery cleaning Industrial launderers"	**	**	**	**	9 12 5	4 922 650 (D)	1 919 221 (D)	459 46 (D)	226 40 (D)
7214, 9	Other laundry, garment services, including diaper*	**	••	**	**	9	(D)	(D) (D)	(D)	(D) (D)
722 723, 4	Photographic studios, portrait	##	#	##	#	59 516	10 514 18 731	2 000 7 798	1 772	227 1 315
723 724	Beauty shopsBarber shops	# #	# # #	## ## ##	##	499 17	18 207 524	7 571 7 571 227	1 716 56	1 287 28
725 726	Shoe repair, shoe shine, and hat-cleaning shops Funeral service and crematories	##	# #	#	#	9 281	(D)	(D)	(D) (D)	(D) (D) 639
729 7 3	Miscellaneous personal services	#	# #	#	#	156 5 04	9 002 84 6 90	2 493	798	639 3 420
731	Advertising	#	<u>;;</u>	#	11	20	4 229	1 518	467	117
7311 7312 7313	Advertising agencies Outdoor advertising services Radio, TV, publishers' advertising representatives		::	**	**	12 5 1	1 007 2 227 (D)	324 872 (D)	76 245 (D)	53 42 (D)
7319	Advertising, n.e.c	**	**	**	**	2	(D)	(D)	(D) (D)	(D) (D)
734 7341 7342	Services to dwellings and other buildings Window cleaning Disinfecting and exterminating services Cleaning and maintenance services, n.e.c.	##	##	#	**	114 3 34	19 646 117 4 266	10 370 37 2 102	2 394 9 424	1 172 11 225
7349 737	Cleaning and maintenance services, n.e.c. Computer and data processing services	**	**	**	**	77 37	15 263 12 007	8 231 4 674	1 961	936 245
7372 7374 7379	Computer programming and other software services Data processing services	# #	<u> </u>	<u>!!</u>	# #	10 22	3 225 (D)	1 528 (D)	288 (D)	59 (D)
7392	Computer related services, n.e.c	##	tt	tt	tt	5 72	(D) 13 630	(D) 5 230	(D) 1 176	(D) 555
7394 Other 73	Equipment rental and leasing services Other business services	††	†† ++	††	##	49 212	12 311 22 867	2 347 7 921	501 1 499	174 1 157
732 7331	Direct mail advertising services	# #	#	##	# #	29 6	2 843 (D)	1 038 (D)	226 (D)	121 (D)
7332 7333 7339	Blueprinting and photocopying services		**	**	**	4 10 10	152 1 434 550	46 288 177	12 65 40	35 33
736 7361	Personnel supply services Employment agencies	**	**	**	**	14 6	1 135 (D)	795 (D)	156	80 (D)
7362 7369	Help supply services	**	**	**	**	8	(D)	(D)	(D) (D)	(D) (D)
7391 7397	Research and development laboratories Testing laboratories and facilities	**	::	**	**	1 5	(D) (D)	(D) (D)	(D) (D)	(D) (D)
7393 7395 7399 pt.	Detective agencies and protective services	**	::	**	**	15 7 12	(D) (D) (D) (D) (54	(D) (D) (D) (D) (D) 74	00000	(D) (D) (D) (D) (D) 16 12
7399 pt. 7399 pt.	Sign painting shops		**	**	**	5 8	447	106	22 13	16 12
735, 7396, 7399 pt.	Other business services, n.e.c	**	**	**	**	86	5 021	1 665	346	213
7 5 7 51	Automotive repair, services, and garages.	#	#	#	#	711	105 974	21 946	4 891	2 097
752 7523	Automotive rental and leasing, without drivers Automobile parking	# #	## ##	##	#	28	22 510 (D)	3 291 (D)	670 (D)	265 (D)
7523 7525	Parking lois	::	**	**		1	(D) (D)	(D)	(D)	(D) (D)

Table 5a. Summary Statistics for Firms Subject to Federal Income Tax for the Area Outside Standard Metropolitan Statistical Areas: 1982—Con.

[For meaning of abbreviations and symbols, see introductory text. For explanation of terms and comparability of 1977 and 1982 censuses, see appendix A. For definitions of SMSA's, see appendix D]

appendix D		All establishments					Establishments with payroll				
SIC code	Kind of business or operation			Unincor busines opera	ses or					Paid employees	
		Number	Receipts (\$1,000)	Individual proprie- torships (number)	Partner- ships (number)	Number	Receipts (\$1,000)	Annual payroll (\$1,000)	First quarter payroll (\$1,000)	for pay period including March 12 (number)	
75	Automotive repair, services, and garages—Con.										
753 7538 7538 pt. 7538 pt. 7531	Automotive repair shops	# # #	## ## ##	# #	# #	635 312 294 18 196	79 430 29 603 (D) (D) 20 240	17 755 6 486 (D) (D) 5 212	4 012 1 504 (D) (D) 1 164	1 688 669 (D) (D) 494	
7534, 5, 9 7534 7535 7539 pt. 7539 pt. 7539 pt. 7539 pt. 7539 pt. 7539 pt.	Other automotive repair shops Tire retreading and repair shops Paint shops Auto electrical and fuel system services Radiator repair Glass replacement and repair Brake, front end, and wheel alignment Exhaust system services (mulfiler shops) Transmission repair shops	**	## ** ** **	**	**	127 8 9 11 15 26 13 18 22	29 587 12 000 (D) (D) 1 304 6 199 978 (D) (D)	6 057 1 848 (D) (D) 290 1 488 242 (D) (D)	1 344 429 (D) (D) 58 337 53 (D)	525 148 (D) (D) 28 120 24 (D) (D)	
7539 pt. 754 7542 7549	Other automotive repair shops, n.e.c. Automotive services, except repair Car washes Other automotive services	##	#	##	##	5 47 37 10	(D) (D) (D) 908	(D) (D) (D) 277	(D) (D) (D) 59	(D) (D) (D) 28	
76	Miscellaneous repair services	#	#	Ħ	Ħ	302	35 469	9 336	2 133	8 5 9	
762 7622 7623, 9 7623 7629	Electrical and electronic repair shops	# # # # # # # # # # # # # # # # # # # #	# # # ••	##	# # # # # # # # # # # # # # # # # # # #	92 44 48 19 29	8 578 (D) (D) (D) 2 816	2 083 (D) (D) (D) 802	479 (D) (D) (D) 180	210 (D) (D) (D) 77	
764	Reupholstery and furniture repair	#	#	#	Ħ	35	1 830	451	102	79	
763, 9 763 769 7692 7694 7699	Other repair shops and related services	# # # # # # # # # # # # # # # # # # # #	## ** ** **	#	##	175 2 173 52 20 101	25 061 (D) (D) 5 908 2 526 (D)	6 802 (D) (D) 1 574 808 (D)	1 552 (D) (D) 331 224 (D)	570 (D) (D) 135 62 (D)	
78, 79	Amusement and recreation services, including motion pictures	#	11	#	Ħ	497	74 023	19 911	3 778	2 751	
781, 2	Motion picture production, distribution, and services	#	##	#	Ħ	5	754	159	72	13	
783 7832 7833	Motion picture theaters	#	##	#	##	95 66 29	10 780 9 239 1 541	1 687 1 410 277	371 337 34	509 425 84	
792 7922 7929	Producers, orchestras, and entertainers Theatrical producers (except motion picture) and miscellaneous theatrical services Bands, orchestras, actors, and other entertainers and entertainment groups	**	# ••	**	**	26 11 15	6 481 2 777 3 704	2 642 1 204 1 438	387 207 180	251 181 70	
793 7932 7933	Bowling alleys and billiards and pool establishments	# #	# #	##	# #	95 13 82	10 716 536 10 180	2 885 153 2 732	811 29 782	621 34 587	
79 ex. 792,	Commercial sports and other amusement and recreation services _	#	#	tt	Ħ	276	45 292	12 538	2 137	1 357	
794 7941 7948	Commercial sports Professional sports clubs, managers, promoters Racing, including track operation	#	# # #	#	##	4 - 4	479 - 479	76 76	9	5 5	
79 ex. 792, 3, 4	Other amusement and recreation services	#	#	#	#	272	44 813	12 462	2 128	1 352 51	
791 7992 7993 7996 7997	Dance halls, studios, and schools Public golf courses Coin-operated amusement device operators Amusement parks Membership sports and recreation clubs	**	**	::	**	12 9 37 2 75	584 (D) (D) (D) 6 928	89 (D) (D) (D) 2 171	23 (D) (D) (D) 416	(D) (D) (D) 393	
7999 7999 pt. 7999 pt. 7999 pt.	Amusement and recreation services, n.e.c. Concession operators of amusement devices, rides Carnivals, circuses, and fairs Other commercial recreation and amusements	**	**	**	**	137 17 3 117	13 192 (D) (D) 10 831	3 341 (D) (D) 2 693	448 (D) (D) 393	434 (D) (D) 390	
80, ex. 806	Health services, except hospitals	Ħ	#	Ħ	Ħ	1 805	420 403	178 611	43 526	17 062	
801 802 803 8041 8042	Offices of physicians Offices of dentists Offices of osteopathic physicians Offices of chiropractors Offices of optometrists	# #	# # # #	# # # # # # # # # # # # # # # # # # # #	#######################################	569 471 214 129 127	159 048 53 828 (D) (D) 17 730	73 876 16 738 (D) (D) 4 306	17 465 4 015 (D) (D) 940	3 101 1 601 (D) (D) 351	
805	Nursing and personal care facilities	#	##	Ħ	Ħ	176	133 020	63 124	16 243	10 362	
8049, 807, 8, 9 807	Other health services	#	#	#	Ħ	119	17 740	7 200	1 660	586	
807 8071 8072 8049, 808,	Medical and dental laboratories Medical laboratories Dental laboratories Other health services, n.e.c.	# #	# #	# #	##	31 15 16 88	(D) 2 340 (D) (D)	(D) 901 (D) (D)	(D) 216 (D) (D)	(D) 64 (D) (D)	
81	Legal services	#	#	#	#	547	62 416	17 823	4 203	1 510	

Table 5a. Summary Statistics for Firms Subject to Federal Income Tax for the Area Outside Standard Metropolitan Statistical Areas: 1982—Con.

[For meaning of abbreviations and symbols, see introductory text. For explanation of terms and comparability of 1977 and 1982 censuses, see appendix A. For definitions of SMSA's, see appendix D]

			All establis	shments		Establishments with payroll						
SIC code	Kind of business or operation			Unincor busines opera	sses or					Paid employees		
		Number	Receipts (\$1,000)	Individual proprie- torships (number)	Partner- ships (number)	Number	Receipts (\$1,000)	Annual payroll (\$1,000)	First quarter payroll (\$1,000)	for pay period including March 12 (number)		
823, 4, 9	Selected educational services	Ħ	Ħ	Ħ	Ħ	11	(D)	(D)	(D)	(D)		
823 824 829	Libraries and information centers	::	**	**	**	3 8	(D) 1 109	(D) 124	(D) 22	(D) 9		
891	Engineering, architectural, and surveying services	Ħ	Ħ	Ħ	Ħ	137	(D)	(D)	(D)	(D)		
891 pt. 891 pt. 891 pt.	Architectural services Engineering services Surveying services	::		**	**	28 59 50	3 501 13 134 (D)	1 499 6 565 (D)	332 1 531 (D)	91 458 (D)		
893	Accounting, auditing, and bookkeeping services	Ħ	Ħ	Ħ	Ħ	301	34 340	11 304	3 022	1 155		
8 3, 89 2 , 9	Social and other services	Ħ	Ħ	Ħ	Ħ	211	15 689	5 7 89	1 322	1 171		
83 835 832, 3, 6, 9 892, 9	Social services Child day care services Other social services Other services	••	**	**	**	205 93 112 6	15 229 (D) (D) 460	5 666 (D) (D) 123	1 294 (D) (D) 28	1 162 (D) (D) 9		

Table 5b. Summary Statistics for Firms Exempt From Federal Income Tax for the Area Outside Standard Metropolitan Statistical Areas: 1982

[Includes only establishments with payroll. For meaning of abbreviations and symbols, see introductory text. For explanation of terms and comparability of 1977 and 1982 censuses, see appendix A. For definitions of SMSA's, see appendix DI

appendix A	. For definitions of SMSA's, see appendix DJ					
SIC code	Kind of business or operation	Establishments (number)	Revenue (\$1,000)	Annual payroll (\$1,000)	First quarter payroll (\$1,000)	Paid employees for pay period including March 12 (number)
	Total	1 077	198 221	83 011	19 684	14 111
7011 pt., 7032, 704	Hotels, camps, and membership lodging	44	3 237	755	145	85
7011 pt. 7032 704	Hotels Sporting and recreational camps Organization hotels and lodging houses, on membership basis	3 16 25	(D) 1 856 (D)	(D) 403 (D)	(D) 63 (D)	(D) 25 (D)
7391, 2, 7	Research, testing, and consulting services	1	(D)	(D)	(D)	(D)
7391 7392 7397	Research and development laboratories Management, consulting, and public relations services Testing laboratories and facilities	1	(D)	(D)	(D)	(D)
792, 7997, 7999 pt., 84	Selected amusement, recreation, and related services	64	6 061	1 900	329	234
792 7922	Producers, orchestras, and entertainers	3	(D)	(D)	(D)	(D)
7929	Theatrical producers (except motion picture) and miscellaneous theatrical services	3	(D)	(D)	(D)	(D)
7999 pt.,	entertainment groups Museums, art galleries, and botanical and zoological gardens	8	86	25	2	-
7999 pt. 7999 pt.	Commercial museums, art galleries, and botanical and zoological		86	25	2	3
84	gardens	2	(D)	(D)	(D)	(D)
	zoological gardens	6	(D)	(D)	(D)	(D)
8411 8421	Noncommercial museums and art galleries	6	(D)	(D)	(D)	(D)
7997 7999 pt.	Membership sports and recreation clubs	51 2	5 726 (D)	1 797 (D)	319 (D)	221 (D)
805, 8, 9	Selected health services	67	39 403	20 927	4 921	3 023
805 8051 8059 808 809	Nursing and personal care facilities	9 33 18	33 204 8 709 24 495 4 003 2 196	18 259 4 787 13 472 1 764 904	4 306 1 172 3 134 389 226	2 731 678 2 053 167 125
81	Legal aid societies and similar legal services	5	1 451	468	101	29
823, 4, 9	Selected educational services	14	1 819	413	93	52
823 824 8241, 9	Libraries and information centers Correspondence schools and vocational schools Correspondence and vocational schools, except vocational high	5 2	(D) (D)	(D) (D)	(D) (D)	(D) (D)
8243, 4	schools, n.e.c. Data processing, business, and secretarial schools	2	(D)	(D)	(D)	(D)
829	Schools and educational services, n.e.c.	7	(D)	(D)	(D)	(D)

Table 5b. Summary Statistics for Firms Exempt From Federal Income Tax for the Area Outside Standard Metropolitan Statistical Areas: 1982—Con.

[Includes only establishments with payroll. For meaning of abbreviations and symbols, see introductory text. For explanation of terms and comparability of 1977 and 1982 censuses, see appendix A. For definitions of SMSA's, see appendix D]

SIC code	Kind of business or operation	Establishments (number)	Revenue (\$1,000)	Annual payroll (\$1,000)	First quarter payroll (\$1,000)	Paid employees for pay period including March 12 (number)
83	Social services	464	94 306	41 351	9 900	8 889
835 832, 3, 6, 9 832 833 836 839	Child day care services Other social services Individual and family social services Job training and vocational rehabilitation services Residential care Social services, n.e.c	89 375 182 58 44 91	4 168 90 138 39 041 16 439 18 963 15 695	2 270 39 081 17 360 8 064 8 249 5 408	566 9 334 4 105 1 921 1 957 1 351	483 8 406 3 522 3 009 1 125 750
861, 2, 4, 9	Selected membership organizations	416	(D)	(D)	(D)	(D)
861 864 862, 9 862 869	Business associations Civic, social, and fraternal associations Other membership organizations Professional membership organizations Membership organizations, n.e.c.	98 168 150 22 128	(D) 12 873 22 678 3 283 19 395	(D) 3 444 7 843 1 172 6 671	(D) 795 1 938 333 1 605	(D) 653 747 81 666
892	Noncommercial educational, scientific, and research organizations	2	(D)	(D)	(D)	(D)

Table 6. Summary Statistics for Firms Subject to Federal Income Tax for Counties With 300 Establishments or More: 1982

			All establis	shments		Establishments with payroll					
SIC code	Geographic area and kind of business or operation			Unincor busines opera	ses or					Paid employees	
		Number	Receipts (\$1,000)	Individual proprie- torships (number)	Partner- ships (number)	Number	Receipts (\$1,000)	Annual payroll (\$1,000)	First quarter payroll (\$1,000)	for pay period including March 12 (number)	
	BOONE COUNTY (Coextensive with Columbia, Mo., SMSA; see table 4a.)				,						
	BUCHANAN COUNTY										
	Total	Ħ	Ħ	Ħ	#	472	100 606	40 288	9 788	3 300	
70	Hotels, motels, and other lodging places	Ħ	Ħ	Ħ	Ħ	15	(D)	(D)	(D)	(D)	
7011 7011 pt. 7011 pt. 702, 3, 4	Hotels, motor hotels, and motels Hotels Motels, motor hotels, and tourist courts Other lodging places	# # # #	## ## ##	## ## ##	# # # #	9 1 8 6	(D) (D) (D) 546	(D) (D) (D) 172	(D) (D) (D) 38	(D) (D) (D) 27	
72	Personal services	#	Ħ	11	Ħ	80	9 235	3 028	779	424	
721 7215 721 ex.	Laundry, cleaning, and garment services Coin-operated laundries and dry cleaning Other laundry, cleaning, and garment services	# #	†† †† ††	# # #	# # #	17 7 10	(D) 555 (D)	(D) 105 (D)	(D) 26 (D)	(D) 25 (D)	
7215 7211 7216 Other 721	Power laundries, family and commercial* Dry-cleaning plants, except rug cleaning* Laundry and cleaning services, n.e.c.*	**	**	**	**	7 3	(D) (D)	(D) (D)	(D) (D)	(D) (D)	
722	Photographic studios, portrait	++	tt	tt	++	5	647	195	46	31	
723, 4 723 724	Beauty and barber shops	# #	## ## ##	## ##	# #	45 43 2	3 101 (D) (D)	1 433 (D) (D)	350 (D) (D)	193 (D) (D)	
725 726 729	Shoe repair, shoe shine, and hat-cleaning shopsFuneral service and crematories	##	†† †† ††	# # #	##	1 4 8	(D) (D) 535	(D) (D) 204	(D) 83	(D) (D) 73	
73	Business services	Ħ	11	Ħ	#	68	13 456	6 700	1 617	573	
731 734 737 7392 7394 Other 73	Advertising Services to dwellings and other buildings Computer and data processing services Management, consulting, and public relations services Equipment rental and leasing services Other business services	# # #	## ## ## ## ##	## ## ## ##	# # # # # #	6 13 6 11 5 27	4 747 1 262 1 398 1 992 861 3 196	2 468 609 489 1 226 274 1 634	571 114 124 276 53 479	124 92 29 83 20 225	

Tollowed by	Δ, see appendix F]	All establishments					Establishments with payroll				
SIC code	Geographic area and kind of business or operation			Unincor busines opera						Paid employees	
		Number	Receipts (\$1,000)	Individual proprie- torships (number)	Partner- ships (number)	Number	Receipts (\$1,000)	Annual payroll (\$1,000)	First quarter payroll (\$1,000)	for pay period including March 12 (number)	
	BUCHANAN COUNTY—Con.										
7 5	Automotive repair, services, and garages	#	Ħ	Ħ	Ħ	54	13 030	3 439	790	279	
751 752	Automotive rental and leasing, without driversAutomobile parking	†† ††	#	#	†† ††	7	2 716	565	115	32	
752 753 7538 7531	Automotive repair shops	# #	# # # # # #	##	#	43 17 13	(D) (D) (D)	(D) (D) (D)	(D) (D)	(D) (D) (D) 49	
7534, 5, 9 754	Other automotive repair shopsAutomotive services, except repair	#	ij	#	#	13	3 017 (D)	648 (D)	148 (D)	49 (D)	
76	Miscellaneous repair services	#	#	#	#	18	(D)	(D)	(D)	(D)	
762 7622 7623, 9	Electrical and electronic repair shopsOther electrical and electronic repair shops	#	#	# #	# # #	5 - 5	(D) - (D)	(D) - (D)	(D) - (D)	(D) - (D)	
764 763, 9	Reupholstery and furniture repairOther repair shops and related services	#	#	#	#	3 10	(D) 1 442	(D) 361	(D) 91	(D) (D) 29	
78, 79 781, 2	Amusement and recreation services, including motion pictures	#	#	#	# #	22	(D)	(D)	(D)	(D)	
783 792	Motion picture production, distribution, and services	#	# #	# #	#	3	(D) (D)	(D) (D)	(D) (D)	(D) (D) 94	
793 79 ex. 792, 3	Bowling alleys and billiards and pool establishments Commercial sports and other amusement and recreation services _	#	#	#	#	5 14	1 437 (D)	388 (D)	98 (D)	94 (D)	
80, ex. 806	Health services, except hospitals	#	Ħ	Ħ	Ħ	130	37 292	19 286	4 775	1 082	
801 802 803	Offices of physicians	#	#	# #	# #	62 32 3	(D) (D) (D)	(D) (D) (D)	(D) (D) (D)	(D) (D) (D) 14 16	
8041 8042 805	Offices of chiropractors	# # # #	# #	#	# #	9 6 7	389 906	66 236	14 67	14 16	
8049, 807, 8, 9	Other health services	#	#	#	#	11	(D) (D)	(D) (D)	(D) (D)	(D) (D)	
81	Legal services	#	Ħ	Ħ	Ħ	40	(D)	(D)	(D)	(D)	
8 23, 4, 9 8 91	Selected educational services Engineering, architectural, and surveying services	#	#	#	#	9	(D) (D)	(D) (D)	(D) (D)	(D) (D)	
893	Accounting, auditing, and bookkeeping services	#	Ħ	Ħ	Ħ	23	(D)	(D)	(D)	(D)	
83, 892, 9 83	Social and other services	#	#	#	#	11 11	92 7 927	380 380	6 7	59 59	
892, 9	Other services	**	**	**	**		321	-	-	-	
	CAPE GIRARDEAU COUNTY										
70	Total	#	#	#	#	394	94 321	35 004	8 000	2 774	
7011	Hotels, motels, and other lodging places	#	#	# # #	# #	11 9	(D) (D)	(D)	(D)	(D)	
7011 pt. 7011 pt. 702, 3, 4	Hotels Motels, motor hotels, and tourist courts Other lodging places	# # # #	# # #	#	#	2 7 2	(D) (D) (D)	(D) (D) (D)	(D) (D) (D)	(D) (D) (D) (D)	
72	Personal services	#	Ħ	Ħ	Ħ	53	4 639	1 614	438	221	
721 7215 721 ex.	Laundry, cleaning, and garment services	# #	# # #	# # #	# #	10 3 7	1 266 (D) (D)	427 (D) (D)	103 (D) (D)	60 (D) (D)	
7215 7211 7216	Power laundries, family and commercial*	**	**	**	**	6	677	214	49	32	
Other 721 722	Laundry and cleaning services, n.e.c.* Photographic studios, portrait	**	**	**	**	1	(D) 296	(D) 56	(D) 12	(D) 9	
723, 4 723 724	Beauty and barber shops	# # #	#	# #	" # #	26 25	1 343 (D) (D)	607 (D) (D)	154 (D) (D)	97 (D) (D)	
725 726 729	Shoe repair, shoe shine, and hat-cleaning shopsFuneral service and crematories Miscellaneous personal services	# #	 #	# #	# #	1 5 7	(D) 1 147 (D)	(D) 366 (D)	(D) 115 (D)	(D) 18 (D)	
7 3	Business services	#	#	Ħ	#	61	10 874	4 170	734	656	
731 734 737	Advertising	#	# #	# #	# # #	3 15 8	(D) 1 430 2 377	(D) 731 888	(D) 158 192	(D) 97 59 (D)	
7392 7394 Other 73	Management, consulting, and public relations services Equipment rental and leasing services Other business services	# # #	# # # #	# #	#	5 9 21	(D) 2 749 2 757	(D) 537 1 532	(D) 112 178	(D) 41 416	

[For meaning of abbreviations and symbols, see introductory text. For explanation of terms and comparability of 1977 and 1982 censuses, see appendix A. For information on geographic areas followed by Δ, see appendix F]

Tollowed by	A, see appendix Fj		All establis	shments		Establishments with payroll					
SIC code	Geographic area and kind of business or operation			Unincor busines opera	ses or					Paid employees	
		Number	Receipts (\$1,000)	Individual proprie- torships (number)	Partner- ships (number)	Number	Receipts (\$1,000)	Annual payroll (\$1,000)	First quarter payroll (\$1,000)	for pay period including March 12 (number)	
	CAPE GIRARDEAU COUNTY—Con.										
75	Automotive repair, services, and garages	Ħ	#	Ħ	Ħ	45	14 925	2 52 0	490	197	
751 752	Automotive rental and leasing, without driversAutomobile parking	#	#	#	#	7	8 701	987	161	63	
753 7538	Automotive repair shops	#	# #	#	#	34 14 11	5 992 996	1 466 246	314 56	119 24 46	
7531 7534, 5, 9 754	Top and body repair shops	#	₩	#	#	9	1 679 3 317 232	549 671 67	127 131 15	49 15	
7 6	Miscellaneous repair services	Ħ	Ħ	Ħ	#	16	2 364	861	218	57	
762 7622	Electrical and electronic repair shops	#	#	#	#	6 2	1 183 (D)	418 (D)	98 (D) (D)	20 (D)	
7623, 9 764 763, 9	Other electrical and electronic repair shops	#	#	#	#	4 4 6	(D) 182 999	(D) 48 395	(D) 12 108	(D) (D) 10 27	
78, 79	Amusement and recreation services, including motion pictures.	#	#	Ħ	Ħ	19	3 925	961	245	119	
781, 2 783	Motion picture production, distribution, and services Motion picture theaters	#	#	#	#	1 5	(D) (D)	(D)	(D) (D)	(D) (D)	
792 793	Producers, orchestras, and entertainers	#	#	#	#	2	(D)	(D) 637	(D)	(D) 65	
79 ex. 792, 3	Commercial sports and other amusement and recreation services	#	#	††	††	11	2 581	637	168	65	
80, ex. 806 801	Health services, except hospitals	#	#	#	#	115 56	3 7 90 9	18 851 13 718	4 432 3 282	841 349	
802 803	Offices of physicians Offices of dentists Offices of osteopathic physicians	#	#	# #	# #	29 2	(D) (D)	(D) (D)	(D) (D)	(D) (D) 22 34	
8041 8042	Offices of chiropractorsOffices of optometrists	#######################################	#	#	l ff	10 7	576 2 415	96 969	23 219	22 34	
805 8049, 807, 8, 9	Nursing and personal care facilitiesOther health services	#	#	#	#	5 6	3 880 906	1 766 289	353 68	268 30	
81	Legal services	#	#	Ħ	Ħ	22	5 391	1 576	384	100	
823, 4, 9	Selected educational services	#	Ħ	#	Ħ	1	(D)	(D)	(D)	(D)	
891	Engineering, architectural, and surveying services	#	#	#	#	12	753	297	80	27	
8 93 8 3, 892, 9	Accounting, auditing, and bookkeeping services	#	#	#	#	12	3 864 808	1 518 278	385 54	126 41	
83 892, 9	Social services		**	**	**	11	(D) (D)	(D) (D)	(D) (D)	(D) (D)	
092, 9	Olliel Selvices					'	(5)	(5)	(0)	(5)	
	CLAY COUNTY										
70	Total	#	#	#	#	766 13	189 586 9 747	66 95 6 2 2 7 8	15 640 495	5 38 7 3 68	
7011	Hotels, motels, and other lodging places Hotels, motor hotels, and motels	#	#	††	#	11	(D)	(D)	(D)		
7011 pt. 7011 pt. 702, 3, 4	Hotels Motels, motor hotels, and tourist courts Other lodging places.	#	#	#	#	3 8 2	5 324 (D)	(D) 1 152 (D)	(D) 251 (D)	(D) (D) 195 (D)	
702, 3, 4 7 2	Personal services	#	#	"	"	133	15 531	5 740	1 347	862	
721 7215	Laundry, cleaning, and garment services	#	#	#	#	36 9	5 108 911	1 727 234	405 33	311 28	
721 ex. 7215	Other laundry, cleaning, and garment services	#	**	 	 	27	4 197	1 493	372	283	
7211 7216 Other 721	Power laundries, family and commercial* Dry-cleaning plants, except rug cleaning* Laundry and cleaning services, n.e.c.*	**	**	::	::	15 12	(D) 1 996 (D)	(D) 638 (D)	(D) 161 (D)	(D) 99 (D)	
722	Photographic studios, portrait	tt	tt	tt	Ħ	5	(D)	(D)	(D)	(D)	
723, 4 723 724	Beauty and barber shops	#	#	#	#	66 52 14	4 727 (D) (D)	2 327 (D) (D)	524 (D) (D)	316 (D) (D)	
725 726 729	Shoe repair, shoe shine, and hat-cleaning shops	#	# # #	#	#	2 4 20	(D) 979 2 964	(D) 241 738	(D) 55 176	(D) 18 121	
73	Business services	Ħ	#	Ħ	Ħ	111	25 844	10 198	2 275	887	
731 734 737 7392	Advertising	##	# # # #	##	#	3 22 10 19	(D) (D) 2 503 7 110	(D) (D) 899 3 296	(D) (D) 214 716	(D) (D) 58 276	
7394 Other 73	Equipment rental and leasing services Other business services	#	##	#	#	53	1 736 12 701	549 4 832	159 1 047	36 415	

1 Tat

76

80

followed by	Δ, see appendix F]	All establishments				Establishments with payroll				
SIC code	Geographic area and kind of business or operation			busines	porated sses or ations					Paid employees
		Number	Receipts (\$1,000)	Individual proprie- torships (number)	Partner- ships (number)	Number	Receipts (\$1,000)	Annual payroll (\$1,000)	First quarter payroll (\$1,000)	for pay period including March 12 (number)
	CLAY COUNTY—Con.									
75	Automotive repair, services, and garages	11	#	#	Ħ	77	2 6 9 1 3	5 158	1 227	341
7 5 1 752	Automotive rental and leasing, without driversAutomobile parking	#	#	#	#	6	(D)	(D)	(D)	(D)
751 752 753 7538 7531 7534, 5, 9 754	Automotive repair shops	# # # # # # # # # # # # # # # # # # # #	## ## ## ## ##	## ## ## ## ##	#	65 24 21	(D) 3 845 3 950	(D) 1 081 1 152	(D) 226 241	(D) 79 64 (D) (D)
7534, 5, 9 754	Other automotive repair shopsAutomotive services, except repair	#	#	#	#	20 6	(D) (D)	(D) (D)	(D) (D)	(D) (D)
76	Miscellaneous repair services Electrical and electronic repair shops	#	#	#	## ##	26 10	16 661 (D)	3 056 (D)	694 (D)	236
762 7622 7623, 9	Radio and TV repair shops Other electrical and electronic repair shops	## ## ## ##	## ## ## ##	# # # #	#	4 6	264 (D)	59	11 (D)	(D) 3 (D)
764 763, 9	Reupholstery and furniture repair Other repair shops and related services				#	14	(D) (D)	(D) (D) (D)	(D) (D)	(D) (D) (D)
7 8, 79 781, 2	Amusement and recreation services, including motion pictures. Motion picture production, distribution, and services	# #	#	#	11	43 1	11 526 (D)	2 923 (D)	641 (D)	436 (D)
783 792 7 93	Motion picture theaters	†† †† †† ††	## ## ## ##	# # # #	#	5 4 9	(D) (D) 4 137	(D) (D) (D) 1 191	(D) (D) (D) 283	(D) (D) (D) 178
79 ex. 792, 3	Commercial sports and other amusement and recreation services	††	Ħ	#	i ii	24	4 227	1 339	277	194
80, ex. 8 06 801	Health services, except hospitals Offices of physicians	#	#	#	#	237 90	64 8 01 33 401	29 696 17 176	7 005 4 199	1 606 560
802 803	Offices of dentists	#	#	#	## ##	82 22	12 065 3 558	4 660 1 707	1 071 386	292 84
8041 8042 805	Offices of osteopathic physicians	## ## ## ## ##	## ## ## ## ##	# # # # # #	## ## ## ## ##	13 6 6	1 663 739 6 972	461 108 3 413	99 23 772	34 18 494
8049, 807, 8, 9	Other negliti services	#	#	#	##	18	6 403	2 171	455	124
81 823, 4, 9	Legal services Selected educational services	#	#	#	#	46	6 034 (D)	2 353 (D)	585 (D)	166 (D)
891	Engineering, architectural, and surveying services	#	#	#	#	11	1 244	56 3	140	24
893	Accounting, auditing, and bookkeeping services	#	#	#	Ħ	41	4 688	2 203	595	149
83 , 8 92 , 9 83 892, 9	Social and other services	#	**	**	***	25 24	(D) 6 106	(D) 2 657	(D)	(D) 305
892, 9	Other services	**	**	**	**	1	(D)	(D)	(D)	(D)
	COLE COUNTY									
70	Total Hotels, motels, and other lodging places	#	## ##	#	#	349 10	72 390 (D)	27 029 (D)	6 531 (D)	2 037 (D)
7011	Hotels, motor hotels, and motels	++	tt	tt.	++	10	(D) (D)	(D) (D)	(D) (D)	(D) (D) (D)
7011 pt. 7011 pt. 702, 3, 4	Hotels	#	##	# # #	#	3 7 -	(D)	(b)	(D)	(D)
72	Personal services	#	Ħ	#	#	57	5 360	1 985	447	274
721 7215 721 ex.	Laundry, cleaning, and garment services Coin-operated laundnes and dry cleaning Other laundry, cleaning, and garment services	# #	#	#	# #	13 2 11	1 675 (D) (D)	643 (D) (D)	154 (D) (D)	80 (D) (D)
7215 7211 7216 Other 721	Power laundries, family and commercial*	**	**	**	**	1 7 3	(D) 853 155	(D) 325 51	(D) 73 13	(D) 40 7
722	Photographic studios, portrait	++	##	#	tt	3	220	40	9	8
723, 4 723 724	Beauty and barber shops	## ##	##	#	#	26 25 1	2 007 (D) (D)	995 (D) (D)	207 (D) (D)	133 (D) (D)
725 726 729	Shoe repair, shoe shine, and hat-cleaning shops Funeral service and crematories Miscellaneous personal services	##	##	#	#	2 5 8	(D) 991 (D)	(D) 171 (D)	(D) 42 (D)	(D) 22 (D)
73	Business services	#	Ħ	#	#	53	11 548	3 841	8 50	292
731 734 737 7392 7394 Other 73	Advertising	# # #	# # # # #	# # # # # #	# # # # # #	2 7 4 9 3	(D) (D) 3 469 1 159 (D) 3 961	(D) (D) 1 330 432 (D) 1 307	(D) (D) 287 102 (D) 259	(D) (D) 44 49 (D) 120

Tollowed by	Δ, see appendix F]		All establis	shments		Establishments with payroll					
SIC code	Geographic area and kind of business or operation			Unincor busines opera	ses or					Paid employees	
		Number	Receipts (\$1,000)	Individual proprie- torships (number)	Partner- ships (number)	Number	Receipts (\$1,000)	Annual payroll (\$1,000)	First quarter payroll (\$1,000)	for pay period including March 12 (number)	
	COLE COUNTY—Con.										
75	Automotive repair, services, and garages	Ħ	#	Ħ	Ħ	36	7 165	1 907	409	152	
751 752 7 5 3 7538 7531 7534, 5, 9	Automotive rental and leasing, without drivers Automotive repair shops	##	## ## ## ## ##	## ## ## ## ##	## ## ## ## ##	4 1 28 11 8 9	(D) (D) 4 247 1 656 (D) (D)	(D) (D) 1 308 510 (D) (D)	(D) (D) 286 122 (D) (D) (D)	(D) (D) 88 34 (D) (D) (D)	
754	Automotive services, except repair	11	tt		#	3	(D)	(D)			
762 7622 7623, 9 764 763, 9	Miscellaneous repair services Electrical and electronic repair shops Radio and TV repair shops Other electrical and electronic repair shops Reupholstery and furniture repair Other repair shops and related services	# # # # # # # # # # # # # # # # # # # #	# # # # # # # # # # # # # # # # # # # #	# # # # # #	# # # # # #	12 3 1 2 2 7	1 087 413 (D) (D) (D)	306 143 (D) (D) (D) (D)	66 32 (D) (D) (D) (D)	27 11 (D) (D) (D) (D)	
78 , 79	Amusement and recreation services, including motion pictures	Ħ	#	Ħ	Ħ	12	1 603	293	65	73	
781, 2 783 792 793 79 ex. 792, 3	Motion picture production, distribution, and services	##	## ## ## ##	## ## ## ## ##	## ## ## ##	3 2 7	(D) (D) 670	(D) (D) 100	(D) (D) 20	(D) (D) 20	
80, ex. 806	Health services, except hospitals	Ħ	#	#	#	95	26 65 8	12 288	3 195	613	
801 802 803 8041 8042 805 8049, 807,	Offices of physicians Offices of dentists Offices of osteopathic physicians Offices of chiropractors Offices of optometrists Nursing and personal care 'acilities Other health services	#######################################	## ## ## ## ## ##	## ## ## ## ## ##	## ## ## ## ## ##	40 25 9 4 4 4 9	15 096 3 562 1 663 444 357 3 82 5 1 711	7 757 1 007 951 116 50 1 612 795	2 135 244 2 56 27 13 327 193	201 78 47 6 7 230 44	
8, 9 81	Legal services	#	Ħ	#	#	29	6 026	2 269	507	117	
823, 4, 9	Selected educational services	#	#	#	#	1	(D)	(D)	(D)	(D)	
891	Engineering, architectural, and surveying services	Ħ	Ħ	#	Ħ	18	2 570	1 166	267	65	
893	Accounting, auditing, and bookkeeping services	Ħ	#	#	Ħ	18	3 086	851	215	75	
83, 892, 9 83	Social and other services	#	**	#	# **	8 7	672 (D)	251 (D)	56 (D)	47 (D)	
83 892, 9	Other services	**	**	**	**	1	(D)	(D)	(D)	(D) (D)	
	GREENE COUNTY					4.000	333 676	128 973	30 172	9 445	
70	Total Hotels, motels, and other lodging places	#	#	# #	#	1 229	333 676 (D)	(D)	30 172 (D)	(D)	
7011 7011 pt. 7011 pt. 702, 3, 4	Hotels, motor hotels, and motels Hotels Motels, motor hotels, and tourist courts Other lodging places	†† †† ††	†† †† ††	# # # #	# # # # #	28 6 22 5	(D) (D) (D)	(D) (D) (D) (D)	(D) (D) (D) (D)	(D) (D) (D) (D)	
72	Personal services	#	#	Ħ	Ħ	193	25 424	9 303	2 173	1 101	
721 7215 721 ex. 7215	Laundry, cleaning, and garment services Coin-operated laundries and dry cleaning Other laundry, cleaning, and garment services	# # #	## ## ##	# #	# #	44 5 39	(D) 773 (D)	(D) 110 (D)	(D) 22 (D)	(D) 21 (D)	
7211 7216 Other 721	Power laundries, tamily and commercial*	**	**	**	**	2 20 17	(D) (D) (D)	(D) (D) (D)	(D) (D) (D)	(D) (D) (D)	
722	Photographic studios, portrait	#	11	##	tt	12	2 655	766	157	97	
723, 4 723 724	Beauty and barber shopsBeauty shopsBarber shops	## ## ##	## ## ##	##	#	93 88 5	6 635 6 356 279	3 23 5 3 122 113	727 702 25	42 5 413 12	
725 72 6 729	Shoe repair, shoe shine, and hat-cleaning shops	# #	## ## ##	†† †† ††	## ##	6 13 25	254 (D) 2 195	68 (D) 671	17 (D) 201	8 (D) 144	
73	Business services	Ħ	#	Ħ	#	193	56 259	21 454	5 132	2 017	
731 734 737 7392 7394 Other 73	Advertising Services to dwellings and other buildings Computer and data processing services Management, consulting, and public relations services Equipment rental and leasing services Other business services	## ## ## ## ##	† † † † † † † † † † † † † † † † † † †	## ## ## ##	## ## ## ## ##	19 34 13 25 17 85	9 679 (D) 5 286 7 395 6 625 (D)	4 231 (D) 1 680 2 594 1 190 (D)	944 (D) 388 840 270 (D)	227 (D) 90 1 5 5 76 (D)	

	a, occ appoints ()	All establishments					Establishments with payroll					
SIC code	Geographic area and kind of business or operation			Unincor busines opera	sses or					Paid employees		
		Number	Receipts (\$1,000)	Individual proprie- torships (number)	Partner- ships (number)	Number	Receipts (\$1,000)	Annual payroll (\$1,000)	First quarter payroll (\$1,000)	for pay period Including March 12 (number)		
	GREENE COUNTY—Con.											
75	Automotive repair, services, and garages	#	Ħ	#	#	139	50 266	10 525	2 5 6 5	861		
751	Automotive rental and leasing without drivers		Ħ	##		18	(D)	(D)	(D) 19	(D) 13		
752 753	Automobile parking Automotive repair shops. General automotive repair shops Top and body repair shops.	#1	₩	# 	#	101	387 (D)	84 (D)	19 (D)	13 (D)		
7538 7531	General automotive repair snops	# # # # # # # # # # # # # # # # # # # #	# # # # #	⊞	##	39 28 34	0000	00000	00000	00000		
7534, 5, 9 754	Other automotive repair shopsAutomotive services, except repair	#	₩	#	++	17	(D) (D)	(D)	(6)	(0)		
76	Miscellaneous repair services	#	Ħ	11	#	68	10 588	2 983	702	2 5 3		
762 7622	Electrical and electronic repair shops	# #	#	#	#	26 12	4 235 1 235	1 133 2 6 3	271 6 2	82 33 49		
7623, 9 764 763, 9	Other electrical and electronic repair shops Reupholstery and furniture repair.	#	#	#	# #	14 5 37	3 000 453	870 140	209 27	14		
78, 79	Other repair shops and related services	#	#	#	#	62	5 900 (D)	1 710 (D)	404 (D)	157 (D)		
781, 2	Motion picture production, distribution, and services		##	tt	Ħ	5	(D)	(D)	(D)	(D) 84		
783 792	Motion picture theaters Producers, orchestras, and entertainers	# #	# # #	#	#	9	2 737 (D)	337 (D)	59 (D)	(D)		
793 79 ex. 792, 3	Bowling alleys and billiards and pool establishments Commercial sports and other amusement and recreation services _	₩,	#	#	# #	9 3 6	2 335 (D)	853 (D)	199 (D)	135 (D)		
80, ex. 806	Health services, except hospitals	#	Ħ	Ħ	Ħ	329	112 731	60 127	13 846	2 718		
801 802	Offices of physicians Offices of dentists	#	# 1	#	#	137 105	(D) 15 072	(D) 5 3 6 9	(D) 1 275	(D) 399		
803 8041	Offices of osteopathic physicians		H	#	# # # #	10 19	1 187 1 164	383 250	98 53	28 37 41		
8042 805 8049, 807, 8, 9	Offices of optometrists Nursing and personal care facilities Other health services	# # # # # #	# # # # #	#######################################	#	9 15 34	1 786 (D) 6 541	430 (D) 2 6 27	87 (D) 576	(D) 256		
81	Legal services	#	Ħ	Ħ	#	89	(D)	(D)	(D)	(D)		
823, 4, 9	Selected educational services	Ħ	Ħ	#	#	6	2 122	934	249	76		
891 893	Engineering, architectural, and surveying services	#	#	#	#	33	(D)	(D)	(D)	(D)		
83, 892, 9	Accounting, auditing, and bookkeeping services Social and other services	#	#	#	#	53 31	(D) (D)	(D) (D)	(D) (D)	(D) (D)		
83 892, 9	Social services		**	**		31	(D)	(D)	(D)	(D)		
892, 9	Other services	••	••	••		-	-	-	•	-		
	JACKSON COUNTY											
	Total	Ħ	Ħ	Ħ	Ħ	4 246	1 923 089	752 652	181 522	47 839		
70	Hotels, motels, and other lodging places	Ħ	Ħ	Ħ	Ħ	71	119 184	38 835	8 776	5 024		
7011 7011 pt.	Hotels, motor hotels, and motels Hotels	#	†† ††	#	#	63 30	116 544 102 6 12	37 563 34 200	8 4 6 8 7 875	4 732 4 259		
7011 pt. 7011 pt. 7011 pt.	Hotels, 25 guestrooms or more Hotels, less than 25 guestrooms Motels, motor hotels, and tourits courts	**		::	::	27 3	(D) (D)	(D) (D)	(D)	(D)		
7011 pt. 7011 pt. 7011 pt.	Motels, tourist courts	#	#	#	!!	33 30 3	13 932 (D)	3 363 (D) (D)	593 (D) (D)	(D) (D) 473 (D) (D)		
702, 3, 4	Other lodging places	++	11	Ħ	#	8	(D) 2 640	1 272	308	292		
703 702, 4	Trailering parks and campsRooming, boarding, and membership lodging		†† ††	#	ii ii	3 5	(D) (D)	(D) (D)	(D) (D)	(D) (D)		
72	Personal services	Ħ	Ħ	Ħ	Ħ	553	102 530	37 324	9 258	4 256		
721 7215	Laundry, cleaning, and garment services Coin-operated laundries and dry cleaning	#	#	##	##	157 41	47 766 7 782	17 952 1 62 1	4 454 393	1 8 6 0 190		
721 ex. 7215	Coin-operated laundries and dry cleaning Other laundry, cleaning, and garment services		tt		#	116	39 984	16 331	4 061	1 670		
7211 7216	Power laundries, family and commercial* Dry-cleaning plants, except rug cleaning* Laundry and cleaning services, n.e.c.*	**	**	**	**	7 71	(D) (D)	(D) (D)	(D) (D)	(D) (D)		
Other 721 7212		**	••	**	**	38	22 868	9 092	2 226	814 (D)		
7213 7217	cleaners Linen supply* Carpet and uphoistery cleaning Industrial launderers*	**	**	**	**	6 6 15	(0)	(D) (D) (D)	(D) (D) (D)	(D) (D)		
7218 7214, 9	Industrial launderers* Other laundry, garment services, including diaper*	**	**	**	**	4 7	(0)	(0)	(D)	(D) (D) (D) (D) (D)		
722	Photographic studios, portrait	##	tt	#	#	34	4 824	1 236	281	186		
723, 4 723	Beauty and barber shops	#	#	#	#	241 211	20 382 18 517	9 865 8 995	2 347 2 131	1 067 993		
724	Barber shops	₩	₩	₩	₩	30	1 865	870	216	74		
725 726 729	Shoe repair, shoe shine, and hat-cleaning shops Funeral service and crematories Miscellaneous personal services	#	#	# #	# #	8 36 77	(D) (D) 13 447	(D) (D) 3 941	(D) (D) 1 125	(D) (D) 798		

	a, see appendix i j		All establis	shments		Establishments with payroll					
SIC code	Geographic area and kind of business or operation			Unincor busines opera	ses or					Paid employees	
		Number	Receipts (\$1,000)	Individual proprie- torships (number)	Partner- ships (number)	Number	Receipts (\$1,000)	Annual payroll (\$1,000)	First quarter payroll (\$1,000)	for pay period including March 12 (number)	
	JACKSON COUNTY—Con.										
73	Business services	Ħ	Ħ	Ħ	#	846	406 837	171 915	42 014	13 737	
731 7311 7312 7313 7319	Advertising	##	##	##	## **	69 52 4 8 5	45 373 31 416 (D) (D) (D)	19 194 16 150 (D) (D) (D)	5 073 4 357 (D) (D) (D)	860 672 (D) (D) (D)	
734 7341 7342 7349	Services to dwellings and other buildings Window cleaning Disinfecting and exterminating services Cleaning and maintenance services, n.e.c.	##	##	# #	# #	137 5 22 110	34 082 112 3 912 30 058	19 850 35 1 714 18 101	4 498 11 360 4 127	3 102 7 130 2 965	
737 7372 7374 7379	Computer and data processing services Computer programming and other software services Data processing services Computer related services, n.e.c.	# #	## **	# #	## ##	75 20 42 13	63 075 (D) (D) (D)	26 350 (D) (D) (D)	6 445 (D) (D) (D)	1 180 (D) (D) (D)	
7392 7394	Management, consulting, and public relations services Equipment rental and leasing services	#	#	#	#	133 64	49 442 30 870	20 922 6 236	5 021 1 429	1 327 387	
Other 73 732 7331 7332 7333 7339	Other business services	##	#	##	##	368 22 12 13 45 21	183 995 (D) (D) (D) 13 861 (D)	79 363 (D) (D) (D) 5 241 (D)	19 548 (D) (D) (D) 1 261 (D)	6 881 (D) (D) (D) 291 (D)	
736 7361 7362 7369	Personnel supply services Employment agencies Help supply services Facilities management services	**	**	**	**	71 44 27 -	29 377 10 262 19 115	20 888 6 339 14 549	5 608 1 649 3 959	2 032 605 1 427	
7391 7397 7393 7395 7399 pt. 7399 pt. 7399 pt. 7395, 7396, 7399 pt.	Research and development laboratories Testing laboratories and facilities Detective agencies and protective services Photofinishing laboratories* Sign painting shops Interior designing Telephone answering services Other business services, n.e.c.	**	**	**	**	2 6 31 26 9 8 10 92	(D) (D) 32 581 28 222 (C) 2 252 1 299 (D)	(D) (D) 18 555 8 007 (D) 755 636 (D)	(D) (D) 4 399 1 656 (D) 171 143 (D)	(D) (D) 1 902 749 (D) 50 76 (D)	
75	Automotive repair, services, and garages	Ħ	#	#	#	505	148 058	34 497	7 978	2 532	
751 752	Automotive rental and leasing, without drivers Automobile parking	# <u>!</u> !	# #	# #	# #	33 132	48 055 (D)	7 144 (D)	1 743 (D)	419 (D)	
7523 7525	Automobile parking	**	**	**	**	109 23	(D) 10 298	(D) 2 469	(D) 662	(D) 269	
753 7538 7538 pt. 7538 pt. 7531	Automotive repair shops	##	## **	##	## ## ##	302 122 116 6 80	79 494 20 888 19 730 1 158 32 754	22 487 6 037 5 663 374 8 304	4 976 1 366 1 284 82 1 736	1 507 469 440 29 530	
7534, 5, 9 7534 7535 7539 pt. 7539 pt. 7539 pt. 7539 pt. 7539 pt. 7539 pt. 7539 pt.	Other automotive repair shops Tire retreading and repair shops Paint shops Auto electrical and fuel system services Radiator repair Glass replacement and repair Brake, front end, and wheel alignment Exhaust system services (muffler shops) Transmission repair shops Other automotive repair shops, n.e.c.	##	##	##	##	100 6 8 10 8 15 13 14 21 5	25 852 (D) (D) (D) (D) 4 476 (D) (D) (D) (D)	8 146 (D) (D) (D) (D) 1 411 (D) (D) (D) (D)	1 874 (D) (D) (D) (D) 333 (D) (D) (D)	508 (D) (D) (D) (D) (D) (D) (D)	
754 7542 7549	Automotive services, except repair Car washes Other automotive services	#	#	#	::	38 26 12	(D) (D) (D)	(D) (D) (D)	(D) (D) (D)	(D) (D) (D)	
76	Miscellaneous repair services	#	Ħ	#	#	194	60 707	19 580	4 694	1 191	
762 7622 7623, 9 7623 7629	Electrical and electronic repair shops Radio and TV repair shops Other electrical and electronic repair shops Refrigeration and air-conditioning repair shops Electrical and electronic repair shops, n.e.c.	##	##	##	##	61 30 31 10 21	(D) 9 451 (D) (D) (D)	(D) 2 690 (D) (D) (D)	(D) 665 (D) (D) (D)	(D) 195 (D) (D) (D)	
764	Reupholstery and furniture repair	#	#	#	#	29	(D)	(D)	(D)	(D)	
763, 9 763 769 7692 7694 7699	Other repair shops and related services Watch, clock, and jewelry repair Miscellaneous repair and related services Welding repair Armature rewinding shops Repair shops and related services, n.e.c.	##	##	#	**	104 9 95 7 7 81	39 710 (D) (D) 1 077 (D) 30 706	13 151 (D) (D) 423 (D) 10 216	3 137 (D) (D) 97 (D) 2 377	716 (D) (D) 33 (D) 557	

			All establi	shments	,		Estab	ishments with	payroll	
SIC code	Geographic area and kind of business or operation			Unincor busines opera						Paid employees for pay
		Number	Receipts (\$1,000)	Individual proprie- torships (number)	Partner- ships (number)	Number	Receipts (\$1,000)	Annual payroll (\$1,000)	First quarter payroll (\$1,000)	period including March 12 (number)
	JACKSON COUNTY—Con.									
78, 79	Amusement and recreation services, including motion pictures	Ħ	#	#	Ħ	186	21 3 667	40 930	9 824	2 600
781, 2	Motion picture production, distribution, and services	#	#	#	#	23	(D)	(D)	(D)	(D)
783 7832 7833	Motion picture theaters	#	#	#	#	23 16 7	15 240 (D) (D)	1 994 (D) (D)	430 (D) (D)	347 (D) (D)
792 7922	Producers, orchestras, and entertainers Theatrical producers (except motion picture) and miscellaneous	#	#	Ħ	#	28	(D)	(D)	(D)	(D)
7929	theatrical services Bands, orchestras, actors, and other entertainers and entertainment groups		••			9	(D) 7 985	(D) 632	(D) 133	(D) 81
7 93 7932 7933	Bowling alleys and billiards and pool establishments Billiard and pool establishments Bowling alleys	##	##	##	##	28 1 27	8 128 (D) (D)	2 882 (D) (D)	7 37 (D) (D)	431 (D) (D)
79 ex. 792,	Commercial sports and other amusement and recreation services _	tt	#	Ħ	Ħ	84	81 023	31 915	7 606	1 516
794 7941 7948	Commercial sports	##	#	#	#	5 3 2	(D) (D)	(D) (D) (D)	(D) (D) (D)	(D) (D) (D)
79 ex. 792, 3, 4	Other amusement and recreation services	#	#	#	#	79	(D)	(D)	(D)	(D)
791 7992 7993	Dance halls, studios, and schools Public golf courses Coin-operated amusement device operators	••	••	::		9 4 17	(D) 1 138 3 008	(D) 387 744	(D) 68 170	(D) 38 99
7996 7 997	Amusement parks	**	••	**	**	1 16	(D) 3 735	(D) 1 125	(D) 207	(D) 152
7999 7999 pt. 7999 pt. 7999 pt.	Amusement and recreation services, n.e.c. Concession operators of amusement devices, rides Carnivals, circuses, and fairs Other commercial recreation and amusements	••	**	••	**	32 2 - 30	3 843 (D)	1 095 (D) - (D)	239 (D) - (D)	153 (D) - (D)
80, ex. 806	Health services, except hospitals	#	Ħ	Ħ	#	1 076	348 094	175 332	43 270	8 189
801 802	Offices of physicians	#	#	ш	#	497	214 762 44 833	119 328	29 967	3 206
803 8041 8042	Offices of osteopathic physicians Offices of chiropractors Offices of optometrists	##	#	#######################################	###	305 55 34	13 182 3 009	17 037 6 343 793	3 982 1 597 226	1 190 254 87
805	Nursing and personal care facilities	#	#	π #	#	25 47	5 595 37 222	2 630 17 296	736	90 2 512
8049, 807,	Other health services	#	#	H	#	113	29 491	11 905	2 745	850
8, 9 807 8071	Medical and dental laboratories Medical laboratories	#	#	#	#	43 16	17 086 11 140	7 074 4 208	1 604 940	421 220
8072 8049, 808, 9	Dental laboratoriesOther health services, n.e.c	Ħ	#	#	Ħ	2 7 70	5 946 12 405	2 866 4 831	664 1 141	201 429
81	Legal services	Ħ	Ħ	Ħ	Ħ	381	183 697	68 787	14 859	2 920
823, 4, 9	Selected educational services	Ħ	Ħ	Ħ	Ħ	28	9 466	3 518	814	288
823 824 829	Libraries and information centers	**	**	**	**	13 15	(D) (D)	(D) (D)	(D) (D)	(D) (D)
891	Engineering, architectural, and surveying services	Ħ	Ħ	Ħ	#	130	230 907	120 963	29 722	4 417
891 pt. 891 pt. 891 pt.	Architectural services Engineering services Surveying services	**	**	••	**	44 77 9	(D) (D) 4 664	(D) (D) 2 375	(D) (D) 536	(D) (D) 112
893	Accounting, auditing, and bookkeeping services	Ħ	Ħ	Ħ	Ħ	157	86 962	35 558	8 983	1 884
83, 89 2 , 9	Social and other services	Ħ	#	Ħ	Ħ	119	12 980	5 413	1 330	801
83 835 832, 3, 6, 9 892, 9	Social services Child day care services Other social services. Other services	**	**	**	**	106 73 33 13	(D) (D) 6 646 (D)	(D) (D) 2 806 (D)	(D) (D) 734 (D)	(D) (D) 327 (D)

			All establi	shments			Establi	shments with	payroll	
SIC code	Geographic area and kind of business or operation			Unincor busines opera	ses or					Paid employees
		Number	Receipts (\$1,000)	Individual proprie- torships (number)	Partner- ships (number)	Number	Receipts (\$1,000)	Annual payroll (\$1,000)	First quarter payroll (\$1,000)	for pay period including March 12 (number)
	JASPER COUNTY									
	Total	#	#	Ħ	Ħ	544	99 742	38 583	9 249	2 996
70	Hotels, motels, and other lodging places	#	Ħ	Ħ	Ħ	20	2 613	633	145	104
7011 7011 pt.	Hotels, motor hotels, and motels Hotels	#	#	#	##	18 3	(D) (D)	(D)	(D) (D)	(D) (D) 96
7011 pt. 702, 3, 4	Motels, motor hotels, and tourist courts	#	#	#	#	15 2	2 333 (D)	599 (D)	136 (D)	(D)
72	Personal services	#	#	#	Ħ	72	9 789	3 337	806	421
721 7215 721 ex.	Laundry, cleaning, and garment services	#	#	# #	##	18 1 17	4 497 (D) (D)	1 7 59 (D) (D)	455 (D) (D)	204 (D) (D)
7215 7211 7216 Other 721	Power laundries, family and commercial* Dry-cleaning plants, except rug cleaning* Laundry and cleaning services, n.e.c.*	**	**	**	••	1 9 7	(D) (D) 3 563	(D) (D) 1 398	(D) (D) 363	(D) (D) 138
722	Photographic studios, portrait	##	tt	tt	tt	4	(D)	(D)	(D)	(D)
723, 4 723 724	Beauty and barber shops	# # #	##	##	## ##	27 26 1	1 747 (D) (D)	7 6 8 (D) (D)	1 76 (D) (D)	119 (D) (D)
725 726 729	Shoe repair, shoe shine, and hat-cleaning shops Funeral service and crematories Miscellaneous personal services	# #	## ##	##	# # #	3 7 13	175 2 530 (D)	52 549 (D)	10 113 (D)	9 45 (D)
73	Business services	#	#	Ħ	Ħ	56	8 652	3 232	864	298
731 734 737 7392 7394 Other 73	Advertising	#######################################	# # # # #	## ## ## ## ##	# # # # #	6 12 4 6 7 21	987 (D) (D) (D) 1 383 (D)	401 (D) (D) (D) 322 (D)	100 (D) (D) (D) 74 (D)	32 (D) (D) (D) 35 (D)
75	Automotive repair, services, and garages	11	Ħ	H	11	65	11 863	2 927	680	257
751 752 753 7538 7531 7534, 5, 9	Automotive rental and leasing, without drivers Automobile parking	#######################################	# # # # #	## ## ## ## ##	# # # # # #	7 1 49 20 12 17 8	(D) (D) 8 638 4 848 (D) (D)	(D) (D) 2 298 1 272 (D) (D)	(D) (D) 545 307 (D) (D) (D)	(D) (D) 192 104 (D) (D) (D)
76	Miscellaneous repair services	#	#	Ħ	Ħ	26	2 913	888	220	91
762 7622 7623, 9 764 763, 9	Electrical and electronic repair shops Radio and TV repair shops Other electrical and electronic repair shops Reupholstery and furniture repair Other repair shops and related services	######	## ## ## ##	## ## ## ##	## ## ## ##	9 4 5 -	(D) (D) (D) (D)	(D) (D) (D) (D)	(D) (D) (D)	(D) (D) (D) - (D)
78, 79	Amusement and recreation services, including motion pictures	#	Ħ	Ħ	Ħ	28	4 968	1 087	242	191
781, 2 783 792 793 79 ex. 792,	Motion picture production, distribution, and services Motion picture theaters Producers, orchestras, and entertainers Bowling alleys and billiards and pool establishments Commercial sports and other amusement and recreation services _	#######################################	# # # #	## ## ## ##	#######################################	1 6 - 4 17	(D) (D) (D) 1 884	(D) (D) (D) 601	(D) (D) (D) 118	(D) (D) - (D) 85
80, ex. 806	Health services, except hospitals	#	Ħ	Ħ	Ħ	189	41 550	19 0 91	4 178	1 103
801 802 803 8041 8042 805 8049, 807,	Offices of physicians Offices of dentists Offices of osteopathic physicians Offices of chiropractors Offices of optometrists Nursing and personal care facilities Other health services	## ## ## ##	# # # # # #	## ## ## ##	# # # # #	83 44 14 12 6 6 24	22 384 6 461 1 744 (D) 997 (D) 4 928	11 498 2 330 673 (D) 376 (D) 2 074	2 597 557 150 (D) 77 (D) 431	390 213 47 (D) 19 (D) 196
8, 9 81	Legal services	#	Ħ	#	Ħ	40	4 670	1 419	430	116
823, 4, 9	Selected educational services	#	#	#	#	-	-	(D)	(D)	(D)
891 893	Engineering, architectural, and surveying services Accounting, auditing, and bookkeeping services	# #	#	#	#	12 18	(D) 4 462	(D) 1 798	(D) 441	(D) 135
83, 892, 9	Social and other services	#	#	#	#	18	(D)	(D)	(D)	(D)
83 892, 9	Social services	::	**	**	**	18	(D)	(D)	(D)	(D)

followed by	Δ, see appendix F]		All establis	shments			Establ	lishments with	payroll	
SIC code	Geographic area and kind of business or operation			busines	porated sses or ations					Paid employees
		Number	Receipts (\$1,000)	Individual proprie- torships (number)	Partner- ships (number)	Number	Receipts (\$1,000)	Annual payroll (\$1,000)	First quarter payroll (\$1,000)	for pay period including March 12 (number)
	JEFFERSON COUNTY									
	Total	#	Ħ	#	#	42 3	62 12 0	20 732	4 6 95	2 320
70	Hotels, motels, and other lodging places	#	Ħ	Ħ	Ħ	7	871	186	36	32
7011 7011 pt. 7011 pt. 702, 3, 4	Hotels, motor hotels, and motels Hotels Motels, motor hotels, and tourist courts Other lodging places	##	## ## ##	##	##	6 2 4 1	(D) (D) (D)	(D) (D) (D) (D)	(D) (D) (D) (D)	(D) (D) (D) (D)
72	Personal services	Ħ	Ħ	Ħ	Ħ	67	5 445	1 646	385	272
721 7215 721 ex. 7215	Laundry, cleaning, and garment services	## ##	##	##	##	16 6 10	1 199 363 836	360 84 276	76 20 56	73 19 54
7211 7216 Other 721	Power laundries, family and commercial* Dry-cleaning plants, except rug cleaning* Laundry and cleaning services, n.e.c.*	::	::	::	::	7 3	(D) (D)	(D) (D)	(D) (D)	(D) (D)
722	Photographic studios, portrait	tt	##	tt	tt	4	(D)	(D)	(D)	(D)
723, 4 723 724	Beauty and barber shops	# # #	##	##	##	33 32 1	1 749 (D) (D)	714 (D) (D)	170 (D) (D)	116 (D) (D)
725 726 729	Shoe repair, shoe shine, and hat-cleaning shops	##	##	#	#	9 5	1 616 (D)	360 (D)	84 (D)	32 (D)
73	Business services		Ħ	Ħ	Ħ	37	5 882	1 616	361	218
731 734 737 7392 7394 Other 73	Advertising Services to dwellings and other buildings Computer and data processing services Management, consulting, and public relations services Equipment rental and leasing services Other business services	#######################################	# # # # # #	#######################################	##	11 5 4 4 13	799 (D) (D) 846 3 624	371 (D) (D) 154 891	89 (D) (D) 39 188	83 (D) (D) 18 102
75	Automotive repair, services, and garages	#	Ħ	Ħ	Ħ	73	11 550	2 885	630	219
751 752 753 7538 7531 7534, 5, 9 754	Automotive rental and leasing, without drivers Automobile parking Automotive repair shops General automotive repair shops Top and body repair shops Other automotive repair shops Automotive services, except repair	#	## ## ## ## ##	# # # # # #	## ## ## ## ##	2 66 29 18 19 5	(D) 	(D) 2 767 1 053 (D) (D) (D)	(D) 605 224 (D) (D) (D)	(D) - 207 83 (D) (D) (D)
76	Miscellaneous repair services		Ħ	Ħ	Ħ	23	4 947	1 731	377	109
762 7622 7623, 9 764 763, 9	Electrical and electronic repair shops	#####	## ## ##	#######################################	##	5 2 3 -	395 (D) (D) - 4 552	81 (D) (D) - 1 650	17 (D) (D) 360	11 (D) (D) -
78, 79	Amusement and recreation services, including motion pictures_	#	Ħ	Ħ	Ħ	38	5 803	1 685	378	303
781, 2 783 792 793 79 ex. 792, 3	Motion picture production, distribution, and services	#######################################	## ## ## ##	# # # #	# # # #	5 3 6 24	(D) (D) 2 099 2 969	(D) (D) 617 913	(D) (D) 159 184	(D) (D) 121 143
80, ex. 806	Health services, except hospitals	#	Ħ	Ħ	Ħ	118	20 183	8 145	1 849	889
801 802 803 8041 8042 805 8049, 807, 8, 9	Offices of physicians Offices of dentists Offices of osteopathic physicians Offices of chiropractors Offices of optometrists Nursing and personal care facilities Other health services	##	## ## ## ## ##	## ## ## ##	## ## ## ## ##	45 34 6 12 9 10 2	4 917 5 266 (D) (D) 855 (D)	1 895 2 090 (D) (D) 257 (D)	480 419 (D) (D) 43 (D) (D)	142 138 (D) (D) 27 (D) (D)
81	Legal services	#	#	Ħ	#	20	3 200	765	171	63
823, 4, 9	Selected educational services	#	#	#	Ħ	2	(D)	(D)	(D)	(D)
891 893	Engineering, architectural, and surveying services Accounting, auditing, and bookkeeping services	#	#	#	#	7	1 568 1 373	934 598	231 155	46 59
83, 89 2, 9	Social and other services	#	; #	#	#	17	(D)	(D)	(D)	(D)
83 8 92, 9	Social services	::	**	::	**	17	(D)	(D)	(D)	(D)

[For meaning of abbreviations and symbols, see introductory text. For explanation of terms and comparability of 1977 and 1982 censuses, see appendix A. For information on geographic areas followed by Δ, see appendix F]

			All establis	shments			Establ	ishments with	payroll	
SIC code	Geographic area and kind of business or operation			Unincor busines opera	ses or					Paid employees
		Number	Receipts (\$1,000)	Individual proprie- torships (number)	Partner- ships (number)	Number	Receipts (\$1,000)	Annual payroll (\$1,000)	First quarter payroll (\$1,000)	for pay period including March 12 (number)
	ST. CHARLES COUNTY									
	Total	#	#	Ħ	Ħ	678	140 361	50 513	11 729	4 523
70	Hotels, motels, and other lodging places	#	#	Ħ	Ħ	13	6 905	1 575	346	239
7011 7011 pt.	Hotels, motor hotels, and motels	# # # #	#	#	#	9	6 336 (D)	1 4 9 3 (D)	335 (D)	221 (D)
7011 pt. 702, 3, 4	Motels, motor hotels, and tourist courtsOther lodging places	#	##	#	##	3 4	(D) 5 69	(D) 82	(D) 11	(D) (D) 18
7 2	Personal services	#	#	Ħ	Ħ	121	11 381	3 695	819	573
721 7215 721 ex. 7215	Laundry, cleaning, and garment services Coin-operated laundries and dry cleaning Other laundry, cleaning, and garment services	# #	#	##	#	20 7 13	2 031 261 1 770	547 42 505	131 11 120	83 13 70
7211 7216 Other 721	Power laundries, family and commercial*	**	**	••	**	8 5	949 821	342 1 6 3	7 9 41	50 20
722	Photographic studios, portrait	#	##	tt	tt	10	1 557	402	74	55
723, 4 723 724	Beauty and barber shopsBeauty shopsBarber shops	##	## ##	##	#	68 6 3 5	3 874 (D) (D)	1 946 (D) (D)	416 (D) (D)	278 (D) (D)
725 72 6 729	Shoe repair, shoe shine, and hat-cleaning shops Funeral service and crematories Miscellaneous personal services	# #	## ##	# # #	#	2 3 18	(D) 701 (D)	(D) 235 (D)	(D) 50 (D)	(D) 23 (D)
73	Business services	#	Ħ	Ħ	Ħ	95	25 148	10 200	2 526	834
731 734	AdvertisingServices to dwellings and other buildings	# # # #	#	#	#	3 24	(D) 2 196	(D) 836	(D) 159	(D) 109
737 73 9 2 73 9 4 Other 73	Computer and data processing services	# # #	##	# # #	# #	20 14 9 25	12 470 1 892 1 593 (D)	4 730 729 335 (D)	1 013 165 82 (D)	255 72 26 (D)
75	Automotive repair, services, and garages	#	#	Ħ	Ħ	85	18 208	4 971	1 171	348
751 752	Automotive rental and leasing, without drivers	#	## ##	#	#	1	(D) (D)	(D) (D)	(D) (D)	(D) (D) 323 1 6 5
753 7538 7531	General automotive repair shops Top and body repair shops	# #	Π H H	# #	# # # #	74 3 9 18	16 468 7 941 2 808	4 592 2 210 947	1 088 4 9 8 215	64
7534, 5, 9 754	Other automotive repair shopsAutomotive services, except repair	#	#	#	#	17 9	5 71 9 (D)	1 435 (D)	375 (D)	94 (D)
76	Miscellaneous repair services	#	Ħ	Ħ	Ħ	28	3 285	1 217	288	111
762 7622 7623, 9	Electrical and electronic repair shops	# # # #	#	#	#	10 3 7	1 221 (D) (D)	528 (D) (D) (D)	109 (D) (D)	44 (D) (D) (D)
764 763, 9	Reupholstery and furniture repairOther repair shops and related services	 	# # #	#	#	2 16	(0)	(D) (D)	(D) (D)	(D) (D)
78, 79	Amusement and recreation services, including motion pictures	#	#	Ħ	Ħ	50	10 833	3 282	627	448
781, 2 783 792	Motion picture production, distribution, and services Motion picture theaters Producers, orchestras, and entertainers	#	#	# #	#	- 4 6	(D) (D)	(D) (D)	(D) (D)	(D) (D)
793 79 ex. 792, 3	Bowling alleys and billiards and pool establishments	##	# # # #	#	##	33	2 338 6 094	723 1 968	189 343	115 246
80, ex. 806	Health services, except hospitals	#	Ħ	Ħ	Ħ	187	50 589	19 986	4 638	1 456
801 802 803	Offices of physicians	#	#	##	#	69 5 9 7	21 175 8 892 2 455	8 865 3 139 69 3	2 073 703 167	33 9 254 47
8041 8042	Offices of chiropractors	# # # # #	# # #	# #	#	16 7	1 227 570	279 126	67 24	3 9 13
805 804 9 , 807, 8, 9	Nursing and personal care facilitiesOther health services	#	#	#	#	6 23	7 504 8 7 66	3 9 70 2 9 14	951 653	596 168
81	Legal services	#	#	#	#	27	5 143	1 750	381	93
8 23, 4, 9 8 9 1	Selected educational services Engineering, architectural, and surveying services	#	#	#	#	21	(D) 3 754	(D) 1 715	(D) 424	(D) 98
893	Accounting, auditing, and bookkeeping services	11	#	#	#	23	2 525	963	234	89
83, 892, 9	Social and other services	#	Ħ	н	Ħ	27	(D)	(D)	(D)	(D)
83 8 9 2, 9	Social services	::	**	**	**	2 6 1	(D) (D)	(D) (D)	(D) (D)	(D) (D)

Tabl

SIC

10.10.100 2)	a, see appoints ()		All establis	shments			Establ	ishments with	payroll	
SIC code	Geographic area and kind of business or operation			Unincor busines opera						Paid employees for pay
		Number	Receipts (\$1,000)	Individual proprie- torships (number)	Partner- ships (number)	Number	Receipts (\$1,000)	Annual payroll (\$1,000)	First quarter payroll (\$1,000)	period including March 12 (number)
i	ST. LOUIS COUNTY									
	Total	Ħ	#	Ħ	Ħ	6 5 31	2 712 232	1 030 907	246 505	68 705
70	Hotels, motels, and other lodging places	Ħ	#	Ħ	Ħ	91	136 669	40 698	9 462	5 227
7011 7011 pt.	Hotels, motor hotels, and motels	#	#	#	#	81 27	135 541 95 906	40 409 29 511	9 428 6 979	5 198 3 591
7011 pt. 7011 pt. 7011 pt.	Hotels, 25 guestrooms or more Hotels, less than 25 guestrooms Motels, motor hotels, and tourist courts Motels, tourist courts	**	**	**	**	23 4 54	95 755 151 39 635	29 484 27 10 898	6 974 5 2 449	3 586 5 1 607
7011 pt. 7011 pt. 7011 pt.	Motes, tourist courts Motor hotels	#	##	#	#	49 5	(D)	(D) (D)	(D) (D)	(D) (D)
702, 3, 4 703 702, 4	Other lodging places	##	#	##	##	10 7 3	1 128 (D) (D)	289 (D) (D)	34 (D) (D)	29 (D) (D)
7 2	Personal services	#	#	Ħ	Ħ	935	136 423	52 10 3	12 280	6 421
721 7215 721 ex.	Laundry, cleaning, and garment services	##	# # #	# # #	# #	245 54 191	43 064 7 939 35 125	15 522 1 560 13 962	3 642 346 3 296	1 819 207 1 612
7215 7211 7216 Other 721	Power laundries, family and commercial* Dry-cleaning plants, except rug cleaning* Laundry and cleaning services, n.e.c.*	::	**	**	**	7 106 78	2 361 16 881 15 883	1 105 6 548 6 309	299 1 593 1 404	173 813 626
7212	Garment pressing and agents for laundnes and dry	**	**	**	**	14	1 620	444	136	73
7217 7217 7218 7214, 9	Linen supply* Carpet and upholstery cleaning	::	**	**	**	6 33 6 19	2 990 4 910 (D) (D)	1 163 2 125 (D) (D)	256 412 (D) (D)	139 221 (D) (D)
722	Photographic studios, portrait	##	##	Ħ	Ħ	35	11 249	2 811	631	355
723, 4 723 724	Beauty and barber shops Beauty shops Barber shops	# # #	##	#	# # #	468 414 54	40 558 37 661 2 897	20 800 19 451 1 349	4 703 4 369 334	2 409 2 278 131
725 726 729	Shoe repair, shoe shine, and hat-cleaning shops Funeral service and crematories Miscellaneous personal services	# # #	#	##	# # #	19 40 128	1 081 18 269 22 202	357 5 435 7 178	88 1 257 1 959	62 390 1 386
73	Business services	Ħ	Ħ	Ħ	Ħ	1 430	1 154 929	416 998	99 930	26 57 2
731 7311 7312 7313	Advertising agencies Advertising agencies Outdoor advertising services Radio, TV, publishers' advertising representatives	##	# ::	## ##	##	98 79 7 5	37 437 23 437 (D) 623	14 941 11 804 (D) 151	3 503 2 810 (D) 36	736 571 (D) 9
7319	Advertising, II.e.C.		**	**	**	7	(D)	(D)	(D)	(D)
734 7341 7 342 7349	Services to dwellings and other buildings Window cleaning Disinfecting and exterminating services Cleaning and maintenance services, n.e.c.	::	::	# ::	::	222 6 45 171	41 080 435 10 264 30 381	20 811 152 3 513 17 146	4 861 31 796 4 034	3 518 19 268 3 231
737 7372 7374	Computer and data processing services	#	#	#	#	168 69 64	648 292 31 395	216 396 14 564 (D)	51 868 3 418 (D)	6 639 676
7379	Computer related services, n.e.c.	••	**	**	**	35	(D) (D)	(D)	(D)	(D) (D)
7392 7394	Management, consulting, and public relations services Equipment rental and leasing services	#	#	#	#	268 95	158 161 52 446	58 204 11 997	14 638 2 633	3 816 862
Other 73 732 7331	Other business services	##	#	#	##	579 33 11	217 513 14 444 10 986	94 649 5 012 3 235	22 427 1 040 744	11 001 377 164
732 7331 7332 7333 7339	Blueprinting and photocopying services Commercial photography, art, and graphics Stenographic services; and reproduction services, n.e.c	**	**	**	**	16 84 21	4 920 16 097 2 663	1 278 5 360 1 075	260 1 224 321	87 319 107
736 7361	Personnel supply services Employment agencies		**	**	**	130 74	49 482 18 541	34 392 11 423	8 435 3 118	5 370 535
7362 7369	Help supply servicesFacilities management services		**	**	**	53 3	(D) (D)	(D) (D)	(D) (D)	(D) (D)
7391 7397 7393	Research and development laboratories	**	**	**	**	10 9 54	6 506 2 739 29 851	3 270 1 086 17 854	745 263 4 365	157 71 2 305
7395 7399 pt.	Detective agencies and protective services Photofinishing laboratories* Sign painting shops	**	**	**	**	22 8	11 552 1 060	3 676 496	776 92	542 24
7399 pt. 7399 pt. 735, 7396, 7399 pt.	Interior designing Telephone answering services Other business services, n.e.c.	**	**	**	**	28 16 137	7 447 1 767 57 999	1 441 782 15 692	324 174 3 664	105 99 1 274

10101100 27	A, see appendix Fj		All establis	shments			Establ	ishments with	payroll	
SIC code	Geographic area and kind of business or operation			Unincor busines opera	ses or					Paid employees
		Number	Receipts (\$1,000)	Individual proprie- torships (number)	Partner- ships (number)	Number	Receipts (\$1,000)	Annual payroll (\$1,000)	First quarter payroll (\$1,000)	for pay period including March 12 (number)
	ST. LOUIS COUNTY—Con.									
7 5	Automotive repair, services, and garages	Ħ	Ħ	#	Ħ	481	172 213	42 98 5	9 662	2 755
751	Automotive rental and leasing, without drivers	##	Ħ	tt	††	49	58 636	10 399	2 514	589
752 7523 7525	Automobile parking Parking lots Parking structures	##	##	#	#	16 13 3	16 558 (D) (D)	2 817 (D) (D)	426 (D) (D)	126 (D) (D)
753 7538 7538 pt. 7538 pt. 7531	Automotive repair shops	## ##	## ## ##	## ##	## ##	362 158 151 7 116	89 657 32 900 29 523 3 377 30 749	27 950 9 833 8 599 1 234 10 391	6 283 2 210 1 930 280 2 311	1 784 650 579 71 616
7534, 5, 9 7534 7535 7539 pt. 7539 pt. 7539 pt. 7539 pt. 7539 pt.	Other automotive repair shops Tire retreading and repair shops Paint shops Auto electrical and fuel system services Radiator repair Glass replacement and repair Brake, front end, and wheel alignment Exhaust system services (muffler shops)	#	**	***	***	88 4 9 1 13 14 5 25	26 008 1 163 1 947 (D) (D) 5 384 1 030 9 279	7 726 289 581 (D) (D) 1 644 323 2 210	1 762 64 121 (D) (D) 414 72 483	518 15 50 (D) (D) 85 22 168
7539 pt. 7539 pt.	Transmission repair shopsOther automotive repair shops, n.e.c	**	**	**	**	16 1	4 488 (D)	1 650 (D)	379 (D)	108 (D)
754 7542 7549	Automotive services, except repair	# #	#	::	::	54 40 14	7 362 4 511 2 851	1 819 1 142 677	439 258 181	256 178 78
76	Miscellaneous repair services	11	11	#	Ħ	259	85 265	25 305	6 072	1 482
762 7622 7623, 9 7623 7629	Electrical and electronic repair shops Radio and TV repair shops Other electrical and electronic repair shops Refrigeration and air-conditioning repair shops Electrical and electronic repair shops, n.e.c.	# # # •	## ## ## ••	†† †† ††	†† †† ††	98 37 61 18 43	38 160 11 296 26 864 7 421 19 443	11 439 3 238 8 201 2 501 5 700	2 839 759 2 080 548 1 532	672 232 440 120 320
764	Reupholstery and furniture repair	††	††	tt	††	32	(D)	(D)	(D)	(D)
763, 9 763 769 7692 7694 7699	Other repair shops and related services	##	**	## ##	##	129 7 122 11 5 106	(D) 1 218 (D) 1 120 (D) 25 245	(D) 294 (D) 309 (D) 8 861	(D) 61 (D) 66 (D) 1 926	(D) 28 (D) 26 (D) 529
78, 79	Amusement and recreation services, including motion pictures	#	#	#	Ħ	301	136 297	41 010	9 818	5 482
781, 2	Motion picture production, distribution, and services	##	tt	tt	tt	17	(D)	(D)	(D)	(D)
783 7832 7833	Motion picture theaters. Motion picture theaters, except drive-in Drive-in motion picture theaters	#	##	::	!!	32 27 5	20 200 (D)	3 273 (D)	(D) 822 (D)	(D) 685 (D)
792 7922 7929	Producers, orchestras, and entertainers Theatrical producers (except motion picture) and miscellaneous theatrical services Bands, orchestras, actors, and other entertainers and entertainment groups	**	**	**	**	45 11 34	13 331 4 692 8 639	4 050 1 585 2 465	1 655 390 1 265	486 174 312
793 7932 7933	Bowling alleys and billiards and pool establishments Billiard and pool establishments Bowling alleys	## ## ##	##	#	## ##	39 1 38	14 277 (D) (D)	4 835 (D) (D)	1 171 (D) (D)	750 (D) (D)
79 ex. 792, 3	Commercial sports and other amusement and recreation services _	††	††	tt	††	168	61 018	18 734	3 703	2 723
794 7941 7948	Commercial sports Professional sports clubs, managers, promoters Racing, including track operation	## ##	## ##	## ##	## ## ##	5 3 2	(D) (D)	(D) (D)	(D) (D)	(D) (D) (D)
79 ex. 792, 3, 4	Other amusement and recreation services	†† ••	†† ••	†† ••	##	163	(D)	(D)	(D)	(D)
791 7992 7993 7996 7997	Dance halls, studios, and schools Public golf courses Coin-operated amusement device operators Amusement parks Membership sports and recreation clubs	**	**	**	**	27 7 19 1 52	1 655 1 214 5 077 (D) 18 783	529 358 988 (D) 5 231	116 43 224 (D) 1 279	125 29 96 (D) 795
7999 7999 pt. 7999 pt. 7999 pt.	Amusement and recreation services, n.e.c. Concession operators of amusement devices, rides Carnivals, circuses, and fairs Other commercial recreation and amusements	**	**	**	**	57 5 - 52	8 132 844 7 288	2 864 189 2 675	588 15 - 573	411 18 393

[For meening of abbrevietions end symbols, see introductory text. For explenetion of terms end comperebility of 1977 end 1982 censuses, see appendix A. For Information on geographic ereas followed by Δ, see appendix F]

	A, See appendix FJ	All establishments Establishme Unincorporeted								
SIC code	Geographic area and kind of business or operetion				sses or					Peid employees for pay
		Number	Receipts (\$1,000)	Individual proprie- torships (number)	Pertner- ships (number)	Number	Receipts (\$1,000)	Annual payroll (\$1,000)	First quarter payroll (\$1,000)	period including March 12 (number)
	ST. LOUIS COUNTY—Con.									
80, ex. 806	Health services, except hospitals	Ħ	Ħ	#	#	1 936	568 856	267 802	64 091	13 127
801 802 803 8041 8042	Offices of physiciens Offices of dentists Offices of osteopethic physicians Offices of chiroprectors Offices of optometrists	#####	# # # # #	# # # #	# # # # #	956 530 70 83 56	312 829 89 110 16 751 8 319 10 130	155 840 36 540 8 363 2 245 3 299	38 350 8 842 1 937 472 855	4 762 2 298 309 200 261
805	Nursing end personal care facilities	Ħ	Ħ	#	#	45	52 880	25 881	5 981	3 131
8049, 807, 8, 9	Other health services	Ħ	##	#	tt	196	78 837	35 634	7 6 54	2 166
807 8071 8072 8049, 808,	Medical and dental laboratories Medical laboretories Dental laboretories Other health services, n.e.c.	####	##	##	##	79 34 45 117	58 077 44 964 13 113 20 760	25 810 20 373 5 437 9 824	5 439 4 224 1 215 2 215	1 416 1 023 393 750
81	Legal services	Ħ	Ħ	#	#	376	80 466	29 175	6 570	1 425
823, 4, 9	Selected educational services	Ħ	Ħ	#	#	52	16 135	5 419	1 204	458
82 3 824 829	Libraries and information centers	**	**	::	**	21 31	9 548 6 587	3 251 2 1 6 8	7 33 471	245 213
891	Engineering, architectural, end surveying services	#	Ħ	Ħ	Ħ	249	153 341	80 057	20 265	3 147
891 pt. 891 pt. 891 pt.	Architectural services Engineering services Surveying services	**	**	::	::	77 147 25	40 971 107 923 4 447	22 450 55 397 2 210	5 53 6 14 302 427	861 2 156 130
893	Accounting, euditing, and bookkeeping services	Ħ	#	Ħ	Ħ	285	55 592	22 568	5 535	1 464
83, 892, 9	Social end other services	#	Ħ	Ħ	Ħ	136	16 046	6 787	1 616	1 145
83 835 832, 3, 6, 9 892, 9	Social services Child day care services Other social services Other services	**	**	::	**	120 88 32 16	13 372 8 451 4 921 2 6 74	5 889 3 832 2 057 898	1 371 889 482 245	1 071 837 234 74

Table 7. Summary Statistics for Firms Subject to Federal Income Tax for Places With 300 Establishments or More: 1982

Tollowed by	A, see appendix F)									
			All establis	shments			Establ	ishments with	payroll	
SIC code	Geographic area and kind of business or operation			Unincor busines opera						Paid employees
		Number	Receipts (\$1,000)	Individual proprie- torships (number)	Partner- ships (number)	Number	Receipts (\$1,000)	Annual payroll (\$1,000)	First quarter payroll (\$1,000)	for pay period including March 12 (number)
	CAPE GIRARDEAU									
	Total	Ħ	Ħ	#	Ħ	319	75 481	30 7 50	7 107	2 273
70	Hotels, motels, and other lodging places	Ħ	#	Ħ	Ħ	7	7 128	1 811	411	270
7011 7011 pt. 7011 pt. 702, 3, 4	Hotels, motor hotels, and motels	# #	# # # #	#	##	7 2 5	7 128 (D) (D)	1 811 (D) (D)	411 (D) (D)	270 (D) (D)

	A, see appendix (1)		All establis	shments			Establ	ishments with	payroll	
SIC code	Geographic area and kind of business or operation			Unincor busines opera	ses or					Paid employees
		Number	Receipts (\$1,000)	Individual proprie- torships (number)	Partner- ships (number)	Number	Receipts (\$1,000)	Annual payroll (\$1,000)	First quarter payroll (\$1,000)	for pay period including March 12 (number)
	CAPE GIRARDEAU—Con.									
72	Personal services	Ħ	#	Ħ	#	43	(D)	(D)	(D)	(D)
721 7215 721 ex. 7215	Laundry, cleaning, and garment services	## ##	##	##	# # #	6	(D) (D)	(D) (D)	(D) (D)	(D) (D)
7211 7216 Other 721	Power laundries, family and commercial* Dry-cleaning plants, except rug cleaning* Laundry and cleaning services, n.e.c.*	**	**	**	**	5	(D) (D)	(D) (D)	(D) (D)	(D) (D)
722	Photographic studios, portrait	tt	##	tt	tt	3	(D)	(D)	(D)	(D)
723, 4 723 724	Beauty and barber shops	## ## ##	#	## ##	# # #	23 22 1	(D) 1 153 (D)	(D) 511 (D)	(D) 122 (D)	(D) 83 (D)
725 726 729	Shoe repair, shoe shine, and hat-cleaning shops	†† †† ††	##	## ## ##	# # #	1 3 7	(D) (D) (D)	(D) (D) (D)	(D) (D) (D)	(D) (D) (D)
73	Business services	#	Ħ	Ħ	Ħ	54	(D)	(D)	(D)	(D)
731 734 737 7392 7394 Other 73	Advertising Services to dwellings and other buildings Computer and data processing services Management, consulting, and public relations services Equipment rental and leasing services Other business services	#######################################	†† †† †† †† ††	## ## ## ##	# # # # #	3 12 7 5 8 19	(D) (D) (D) (D) (D) (D)	(D) (D) (D) (D)	(D) (D) (D) (D) (D)	(D) (D) (D) (D) (D)
75	Automotive repair, services, and garages	#	#	Ħ	Ħ	29	5 550	1 262	270	105
751 752 753 7538 7531 7534, 5, 9 754	Automotive rental and leasing, without drivers Automotive repair shops. General automotive repair shops Top and body repair shops. Other automotive repair shops. Automotive services, except repair	# # # # # #	## ## ## ## ## ##	## ## ## ## ##	## ## ## ## ##	4 - 22 6 9 7	717 (D) (D) (D) (D) (D)	109 (D) (D) (D) (D)	24 (D) (D) (D) (D) (D)	11 (D) (D) (D) (D) (D)
76	Miscellaneous repair services	#	Ħ	Ħ	Ħ	12	1 967	732	184	43
762 7622 7623, 9 764 763, 9	Electrical and electronic repair shops	## ## ## ##	†† †† †† ††	## ## ## ##	## ## ## ##	4 2 2 3 5	(D) (D) (D) (D)	(D) (D) (D) (D)	(D) (D) (D) (D)	(D) (D) (D) (D)
78, 7 9	Amusement and recreation services, including motion pictures	Ħ	Ħ	Ħ	Ħ	14	3 450	806	217	93
781, 2 783 792 793 79 ex. 792, 3	Motion picture production, distribution, and services Motion picture theaters Producers, orchestras, and entertainers Bowling alleys and billiards and pool establishments Commercial sports and other amusement and recreation services _	# # # #	†† †† †† ††	## ## ##	#######################################	1 4 - 1 8	(D) (D) (D) (D)	(D) (D) (D) (D)	(D) (D) (D) (D)	(D) (D) (D) (D)
80, ex. 806	Health services, except hospitals	Ħ	Ħ	Ħ	Ħ	101	(D)	(D)	(D)	(D)
801 802 803 8041 8042 805 8049, 807, 8, 9	Offices of physicians Offices of dentists Offices of osteopathic physicians Offices of chiropractors Offices of optometrists Nursing and personal care facilities Other health services	# # # # #	†† †† †† †† ††	## ## ## ## ##	## ## ## ##	53 25 1 8 6 3	24 166 4 621 (D) (D) (D) (D) (D)	13 395 1 808 (D) (D) (D) (D) (D)	3 193 444 (D) (D) (D) (D) (D)	339 113 (D) (D) (D) (D) (D)
81	Legal services	Ħ	Ħ	Ħ	Ħ	17	4 347	1 385	341	82
823, 4, 9	Selected educational services	Ħ	Ħ	#	Ħ	1	(D)	(D)	(D)	(D)
891	Engineering, architectural, and surveying services	Ħ	Ħ	Ħ	Ħ	9	643	281	74	23
893	Accounting, auditing, and bookkeeping services	#	#	#	#	24	3 717	1 481	371	119
8 3, 8 9 2 , 9	Social and other services Social services	#	#	#	#	8	677 (D)	237 (D)	46 (D)	31 (D)
892, 9	Other services	**	**	**	**	1.1	(D) (D)	(D) (D)	(D) (D)	(D) (D)

Tollowed by	A, see appendix FJ		All establis	shments			Establ	ishments with	payroll	
SIC code	Geographic area and kind of business or operation			busines	porated sses or ations					Paid employees
		Number	Receipts (\$1,000)	Individual proprie- torships (number)	Partner- ships (number)	Number	Receipts (\$1,000)	Annual payroll (\$1,000)	First quarter payroll (\$1,000)	for pay period including March 12 (number)
	CLAYTON									
	Total	#	#	Ħ	Ħ	701	236 355	91 382	22 268	6 389
70	Hotels, motels, and other lodging places	#	Ħ	Ħ	Ħ	4	1 0 670	3 960	963	581
7011 7011 pt. 7011 pt. 702, 3, 4	Hotels, motor hotels, and motels Hotels Motels, motor hotels, and tourist courts Other lodging places	# # #	#######################################	##	# #	4 3 1	10 670 (D) (D)	3 960 (D) (D)	963 (D) (D)	581 (D) (D)
72	Personal services	Ħ	Ħ	Ħ	Ħ	45	5 437	2 128	446	221
721 7215 721 ex. 7215	Laundry, cleaning, and garment services Coin-operated laundries and dry cleaning Other laundry, cleaning, and garment services	##	#	#	##	11 1 10	2 393 (D) (D)	801 (D) (D)	19 3 (D) (D)	83 (D) (D)
7211 7216 Other 721	Power laundries, family and commercial*	**	**	**	**	- 2 8	(D) 1 074	(D) 340	(D) 75	(D) 39
722	Photographic studios, portrait	††	tt	††	Ħ	2	(D)	(D)	(D)	(D)
72 3 , 4 72 3 724	Beauty and barber shops	# # #	##	##	##	22 19 3	1 927 1 716 211	974 865 109	180 1 54 26	95 88 7
72 5 726 729	Shoe repair, shoe shine, and hat-cleaning shops Funeral service and crematories Miscellaneous personal services	# #	##	# #	##	1 9	(D) (D)	(D) (D)	(D) (D)	(D) (D)
73	Business services	#	#	#	#	160	(D)	(D)	(D)	(D)
731 734 737 7392 7394 Other 73	Advertising Services to dwellings and other buildings Computer and data processing services Management, consulting, and public relations services Equipment rental and leasing services Other business services	# # # # # # # # # # # # # # # # # # # #	# # # # #	#######################################	#######################################	28 8 13 43 5 63	11 162 (D) 32 504 15 251 2 880 (D)	5 449 (D) 5 920 7 294 317 (D)	1 284 (D) 1 381 1 876 58 (D)	260 (D) 233 295 14 (D)
75	Automotive repair, services, and garages	#	Ħ	Ħ	Ħ	13	3 743	943	234	79
751 752 753 7538 7531 7534, 5, 9 754	Automotive rental and leasing, without drivers Automobile parking Automotive repair shops General automotive repair shops Top and body repair shops Other automotive repair shops Automotive services, except repair	## ## ## ## ##	# # # # #	#######################################	#######################################	2 8 1 - 1 - 2	(D) (D) (D) (D) (D)	00000	(D) (D) (D) (D) (D)	(D) (D) (D) (D) (D)
76	Miscellaneous repair services	#	Ħ	Ħ	Ħ	2	(D)	(D)	(D)	(D)
762 7622 7623, 9 764 763, 9	Electrical and electronic repair shops Radio and TV repair shops Other electrical and electronic repair shops Reupholstery and furniture repair Other repair shops and related services	# # # #	#######################################	#######################################	## ## ## ##	1 1 -	(D) (D) - - (D)	(D) (D)	(D) (D) - (D)	(D) (D) - (D)
78, 79	Amusement and recreation services, including motion pictures	#	Ħ	#	#	15	4 901	1 260	273	123
781, 2 783 792 793 79 ex. 792, 3	Motion picture production, distribution, and services	# # # #	## ## ## ##	#######################################	# # # # #	3 1 3 3 5	(D) (D) (D) (D) 977	(D) (D) (D) (D) 282	(D) (D) (D) (O)	(D) (D) (D) (D) 13
80, ex. 806	Health services, except hospitals	#	Ħ	Ħ	#	155	28 543	12 981	3 181	715
801 802 803 8041 8042 805 8049, 807, 8, 9	Offices of physicians Offices of dentists Offices of osteopathic physicians Offices of chiropractors Offices of optometrists Nursing and personal care facilities Other health services	# # # # # #	## ## ## ## ##	## ## ## ##	## ## ## ## ##	80 48 3 1 2 1 20	16 803 7 645 562 (D) (D) (D) 2 529	7 722 3 236 385 (D) (D) (D) 1 154	1 822 894 83 (D) (D) (D) 279	313 188 10 (D) (D) (D) 160
81	Legal services	Ħ	Ħ	Ħ	Ħ	215	59 694	20 730	4 968	1 025
823, 4, 9	Selected educational services	Ħ	Ħ	Ħ	11	5	2 059	749	174	99
891 893	Engineering, architectural, and surveying services	#	#	Ħ	#	33	11 728	5 680	1 465	266
83, 892, 9	Accounting, auditing, and bookkeeping services Social and other services	#	#	#	#	45 9	22 454 754	9 270	2 268 96	459 26
83 892, 9	Social services	::	**	**	::	6 3	(D) (D)	(D) (D)	(D) (D)	(D) (D)

			All establis	shments			Establ	ishments with	payroll	
SIC code	Geographic area and kind of business or operation			Unincor busines opera	ses or					Paid employees
		Number	Receipts (\$1,000)	Individual proprie- torships (number)	Partner- ships (number)	Number	Receipts (\$1,000)	Annual payroll (\$1,000)	First quarter payroll (\$1,000)	for pay period including March 12 (number)
	COLUMBIA									
	Total	#	#	Ħ	Ħ	479	132 375	51 117	12 419	3 933
70	Hotels, motels, and other lodging places	Ħ	#	Ħ	Ħ	22	15 460	3 918	885	67 7
7011 7011 pt.	Hotels, motor hotels, and motels	# #	#	#	# # #	21 8 13	(D) 10 616 (D)	(D) 2 832	(D) 644	(D) 490
7011 pt. 702, 3, 4	Motels, motor hotels, and tourist courtsOther lodging places	#	#	₩	₩	1	(0)	(D) (D)	(D) (D)	(D) (D)
72	Personal services	#	#	#	#	67	7 849	2 986	673	434
721 7215 721 ex.	Laundry, cleaning, and garment services	##	# # #	# #	## ##	12 2 10	1 755 (D) (D)	614 (D) (D)	146 (D) (D)	85 (D) (D)
7215 7211 7216	Power laundries, family and commercial* Dry-cleaning plants, except rug cleaning*	**	**	**	**	5	- 982	399	- 98	- 47
Other 721	Laundry and cleaning services, n.e.c.*	**	••		**	5	(D)	(D)	(D)	(D)
722 723, 4	Photographic studios, portrait	#	#	#	#	6 32	593 (D)	117 (D)	28 (D)	17 (D)
723 724	Beauty shops Barber shops	#	#	i ii	# # #	30 2	3 540 (D)	1 750 (D)	365 (D)	(D) 199 (D)
725 726 729	Shoe repair, shoe shine, and hat-cleaning shops Funeral service and crematories Miscellaneous personal services	# #	# # #	#	# # #	1 2 14	(D) (D) 1 089	(D) (D) 278	(D) (D) 82	(D) (D) 119
7 3	Business services	#	Ħ	Ħ	Ħ	69	3 0 7 96	12 530	3 368	1 008
731 734	Advertising	# # #	#	#	#	3 9	(D) (D)	(D) (D)	(D) (D)	(D) (D)
737 7392 7394 Other 73	Computer and data processing services Management, consulting, and public relations services Equipment rental and leasing services Other business services	# # #	#######################################	##	# # #	11 14 6 26	(D) 11 995 (D) (D)	(D) 5 335 (D) (D)	(D) 1 576 (D) (D)	(D) (D) (D) 237 (D) (D)
75	Automotive repair, services, and garages	Ħ	Ħ	Ħ	Ħ	46	7 6 81	1 987	468	188
751 752 753	Automotive rental and leasing, without driversAutomobile parkingAutomotive repair shops	#	#	#	#	3 - 40	(D) (D) (D)	(D) (D)	(D) (D) (D)	(D) (D) (D) (D) 31
7538 7531	General automotive repair shops Top and body repair shops	# # # #	# # # # # #	# # # # # #	# # # # # #	23 8	(D) 996	(D) (D) 334	(D) 80	(D) 31
7534, 5, 9 754	Other automotive repair shopsAutomotive services, except repair	₩	#	H	#	9	(D) (D)	(D) (D)	(D) (D)	(D) (D)
76 762	Miscellaneous repair services	#	#	#	#	21	2 139 1 292	699 493	167 108	66 43
7622 7623, 9 764 763, 9	Radio and TV repair shops Other electrical and electronic repair shops Reupholstery and furniture repair Other repair shops and related services	# # # #	#	#	##	4 7 2 8	(D) (D) (D) (D)	(D) (D) (D) (D)	0000	(D) (D) (D) (D)
78, 79	Amusement and recreation services, including motion pictures_	#	Ħ	Ħ	#	26	(D)	(D)	(D)	(D)
781, 2 783	Motion picture production, distribution, and services Motion picture theaters	# # #	Ħ	#	†† †† ††	2	(D) (D)	(D) (D)	(D) (D)	(D) (D)
792 793 79 ex. 792, 3	Producers, orchestras, and entertainers	# #	##	# #	##	2 3 11	(D) (D) (D)	(D) (D) (D)	(D) (D)	(D) (D) (D) (D) (D)
80, ex. 806	Health services, except hospitals	#	Ħ	Ħ	Ħ	143	(D)	(D)	(D)	(D)
801 802 803	Offices of physicians	#	## ##	#	# # # #	87 27 3	(D) (D) 712	(D) (D) 324	(D) (D) 88	(D) (D) 15
8041 8042	Offices of chiropractorsOffices of optometrists	#######################################	#	#	++ :	4 4	(D) 730	(D) 155	(D) 36	(D) 16
805 8049, 807, 8, 9	Nursing and personal care facilities Other health services	#	#	#	# ;	3 15	3 392 7 026	1 915 2 331	310 569	160 192
81	Legal services	Ħ	#	#	Ħ	31	(D)	(D)	(D)	(D)
823, 4, 9	Selected educational services	#	#	#	#	3 22	113 5 552	20 2 626	3 6 75	3 134
891 8 93	Engineering, architectural, and surveying services Accounting, auditing, and bookkeeping services	#	11	#	#	16	5 552 (D)	2 626 (D)	(D)	(D)
8 3, 8 9 2 , 9	Social and other services	#	#	#	#	13	(D)	(D)	(D)	(D)
83 892, 9	Social services	**	**	::	**	11 2	1 644 (D)	617 (D)	118 (D)	87 (D)

Tollowed by	Δ, see appendix F]		All establis	shments			Establ	ishments with	payroll	
SIC code	Geographic area and kind of business or operation			Unincor busines opera	ses or					Paid employees
		Number	Receipts (\$1,000)	Individual proprie- torships (number)	Partner- ships (number)	Number	Receipts (\$1,000)	Annual payroll (\$1,000)	First quarter payroll (\$1,000)	for pay period including March 12 (number)
	CREVE COEUR									
	Total	#	Ħ	Ħ	Ħ	349	155 100	71 869	18 0 53	3 064
70	Hotels, motels, and other lodging places	#	Ħ	Ħ	Ħ	1	(D)	(D)	(D)	(D)
7011 7011 pt. 7011 pt. 702, 3, 4	Hotels, motor hotels, and motels Hotels Motels, motor hotels, and tourist courts Other lodging places	# # #	## ## ##	#	# # # #	1 1 -	(D) (D)	(D) (D)	(D) (D)	(D) (D)
72	Personal services	#	Ħ	Ħ	Ħ	33	5 832	2 416	558	258
721 7215 721 ex. 7215	Laundry, cleaning, and garment services Coin-operated laundries and dry cleaning Other laundry, cleaning, and garment services	## ##	## ##	#	## ##	6 1 5	2 600 (D) (D)	756 (D) (D)	170 (D) (D)	5 8 (D) (D)
7211 7216 Other 721	Power laundries, family and commercial*	**	**	::	**	3 2	(D) (D)	(D) (D)	(D) (D)	(D) (D)
722	Photographic studios, portrait	tt l	#	tt	tt	1	(D)	(D)	(D)	(D)
723, 4 723 724	Beauty and barber shops	## ## ##	##	#	##	23 1 8 5	2 81 1 2 515 296	1 542 1 396 146	363 328 35	181 167 14
725 726 729	Shoe repair, shoe shine, and hat-cleaning shops Funeral service and crematories Miscellaneous personal services	#	## ##	#	# # #	1 2	(D) (D)	(D) (D)	(D) (D)	(D) (D)
73	Business services	#	Ħ	Ħ	Ħ	63	(D)	(D)	(D)	(D)
731 734 737 7392 7394 Other 73	Advertising	# # # # #	# # # # #	## ## ## ##	#######################################	2 5 13 1 8 3 22	(D) 929 12 098 3 018 597 (D)	(D) 471 5 711 1 257 121 (D)	(D) 114 1 267 262 37 (D)	(D) 87 267 65 16 (D)
75	Automotive repair, services, and garages	#	Ħ	Ħ	Ħ	4	(D)	(D)	(D)	(D)
751 752 753 7538 7531 7534, 5, 9 754	Automotive rental and leasing, without drivers Automobile parking Automotive repair shops General automotive repair shops Top and body repair shops Other automotive repair shops Automotive services, except repair	# # # # # #	## ## ## ## ##	## ## ## ## ##	##	2 1 1 1 -	00000	9999	(D) (D) (D)	(D) (D) (D) (D)
76	Miscellaneous repair services	#	Ħ	Ħ	Ħ	2	(D)	(D)	(D)	(D)
762 7622 7 6 23, 9 764 7 6 3, 9	Electrical and electronic repair shops	# # # # #	## ## ## ##	## ## ##	#######################################	2	- - (D)	- - (D)	- - - (D)	- - - (D)
78, 79	Amusement and recreation services, including motion pictures	#	Ħ	Ħ	Ħ	10	8 380	2 035	1 182	114
781, 2 783 792 793 79 ex. 792, 3	Motion picture production, distribution, and services	# # # #	## ## ## ##	## ## ##	# # # #	1 3 1 5	(D) (D) (D) (D)	0000	(D) (D) (D) (D)	(D) (D) (D) (D)
80, ex. 806	Health services, except hospitals	#	Ħ	Ħ	Ħ	178	60 916	34 278	8 586	1 219
801 802 803 8041 8042 805 8049, 807, 8, 9	Offices of physicians Offices of dentists Offices of osteopathic physicians Offices of chiropractors Offices of optometrists Nursing and personal care facilities Other health services	## ## ## ## ##	## ## ## ## ##	## ## ## ## ##	##	113 39 6 1 1 1	45 582 8 535 (D) (D) (D) 4 068	27 331 4 211 (D) (D) (D) 1 485	6 911 1 078 - (D) (D) (D) 317	707 233 (D) (D) (D) 121
81	Legal services	#	Ħ	Ħ	Ħ	8	70 5	244	46	22
823, 4, 9	Selected educational services	#	Ħ	Ħ	##	1	(D)	(D)	(D)	(D)
891	Engineering, architectural, and surveying services	#	#	#	#	21	35 246	18 666	4 483	658
893 83, 892, 9	Accounting, auditing, and bookkeeping services Social and other services	#	#	#	#	22 6	5 0 78 8 59	1 970 238	450 52	110
83 892, 9	Social services	**	**		::	5	(D) (D)	(D) (D)	(D) (D)	(D) (D)

			All establis	shments			Establ	ishments with	payroll	
SIC code	Geographic area and kind of business or operation			Unincor busines opera	ses or					Paid employees
		Number	Receipts (\$1,000)	Individual proprie- torships (number)	Partner- ships (number)	Number	Receipts (\$1,000)	Annual payroll (\$1,000)	First quarter payroll (\$1,000)	for pay period including March 12 (number)
	INDEPENDENCE									
	Total	#	Ħ	Ħ	Ħ	555	119 309	43 086	10 584	3 673
70	Hotels, motels, and other lodging places	#	#	#	#	8	5 3 <mark>5</mark> 5	1 198	255	171
7011 7011 pt. 7011 pt. 702, 3, 4	Hotels, motor hotels, and motels Hotels Motels, motor hotels, and tourist courts Other lodging places	## ## ##	## ## ##	# # #	# # #	7 1 6 1	(D) (D) (D)	(D) (D) (D)	(D) (D) (D)	(D) (D) (D)
72	Personal services	#	Ħ	Ħ	Ħ	101	12 064	4 439	1 118	666
721 7215 721 ex. 7215	Laundry, cleaning, and garment services Coin-operated laundries and dry cleaning Other laundry, cleaning, and garment services	# #	†† †† ††	# # #	# #	23 7 16	2 154 592 1 5 6 2	686 135 551	14 6 25 121	101 2 6 75
7211 7216 Other 721	Power laundries, family and commercial*	**	**	**	**	3 7 6	(D) 737 (D)	(D) 272 (D)	(D) 71 (D)	(D) 40 (D)
722	Photographic studios, portrait	##	##	tt 	## 	7	783	272	65	52
723, 4 723 724	Beauty and barber shops Beauty shops Barber shops	##	## ## ##	# #	##	51 45 6	3 734 3 344 390	1 896 1 713 183	416 361 55	220 203 17
725 72 6 729	Shoe repair, shoe shine, and hat-cleaning shops Funeral service and crematories Miscellaneous personal services	#	## ## ##	# # #	# #	4 16	1 685 3 708	588 997	171 320	33 260
73	Business services	#	##	Ħ	#	88	13 022	5 00 9	1 257	672
731 734 737 7392 7394 Other 73	Advertising	## ## ## ##	## ## ## ## ##	#######################################	#######################################	5 21 19 16 9	912 3 113 2 143 1 339 3 381 2 134	430 1 333 995 668 617 966	118 318 218 197 147 259	48 173 65 106 54 226
75	Automotive repair, services, and garages	#	#	#	#	71	21 886	4 117	944	306
751 752 753 7538 7531 7534, 5, 9 754	Automotive rental and leasing, without drivers Automobile parking	# # # # # # # # # # # # # # # # # # # #	## ## ## ## ##	###	# # # #	4 55 21 11 23 12	(D) 11 878 2 926 4 312 4 640 (D)	(D) 3 209 820 1 201 1 188 (D)	(D) 733 195 2 66 272 (D)	(D) - 232 70 74 88 (D)
76	Miscellaneous repair services	Ħ	#	Ħ	#	27	3 473	1 042	256	87
762 7 6 22 7 6 23, 9 764 763, 9	Electrical and electronic repair shops	## ## ## ##	## ## ## ##	# # # # #	##	9 4 5 3 15	1 578 890 688 178 1 717	55 6 344 212 41 445	140 81 59 9 107	38 25 13 5 44
78, 79	Amusement and recreation services, including motion pictures	#	Ħ	Ħ	#	28	8 930	1 989	431	266
781, 2 783 792 793 79 ex. 792, 3	Motion picture production, distribution, and services	## ## ## ##	## ## ## ##	# # # #	# # # #	4 2 4 18	(D) (D) 2 111 2 838	(D) (D) 720 883	(D) (D) 181 167	(D) (D) 94 101
80, ex. 806	Health services, except hospitals	Ħ	#	#	#	139	40 982	19 208	4 781	1 040
801 802 803 8041 8042 805 8049, 807,	Offices of physicians Offices of dentists Offices of osteopathic physicians Offices of chiropractors Offices of optometrists Nursing and personal care facilities Other health services	## ## ## ## ##	## ## ## ## ##	#######################################	## ## ## ## ##	53 37 12 12 4 6 15	20 386 7 685 2 848 1 077 507 5 279 3 200	10 459 3 289 1 461 271 108 2 242 1 378	2 776 744 337 85 26 519 294	363 199 51 33 7 29 6 91
8, 9	Legal services	#	Ħ	#	#	39	6 727	2 952	754	149
82 3, 4 , 9	Selected educational services	#	#	п	Ħ	-		-	-	•
891 893	Engineering, architectural, and surveying services	#	#	#	#	13	2 388	1 151	293	74
83, 8 9 2 , 9	Accounting, auditing, and bookkeeping services	#	11	#	#	20	2 877 1 605	1 225 756	324 171	99
83 892, 9	Social services	::	**	**	::	21	1 605	756	171	143

- Ionowed by	A, see appendix r ₁		All establi	shments			Establi	shments with	payroll	
SIC code	Geographic area and kind of business or operation			Unincor busines opera						Paid employees
		Number	Receipts (\$1,000)	Individual proprie- torships (number)	Partner- ships (number)	Number	Receipts (\$1,000)	Annual payroll (\$1,000)	First quarter payroll (\$1,000)	for pay period including March 12 (number)
	JEFFERSON CITY									
	Total	#	#	Ħ	Ħ	332	73 710	27 293	6 527	2 070
70	Hotels, motels, and other lodging places	#	Ħ	Ħ	Ħ	12	8 128	2 360	554	341
7011 7011 pt 7011 pt.	Hotels, motor hotels, and motels Hotels Motels, motor hotels, and tourist courts Other lodging places	## ## ##	##	#	## ##	12 4 8	8 128 4 496 3 632	2 360 1 280 1 080	554 285 269	341 177 164
702, 3, 4 72	Other lodging places Personal services	#	#	#	#	- 55	(D)	(D)	(D)	(D)
721	Laundry, cleaning, and garment services	++	#	11	tt	13	1 675	643	154	80
7215 721 ex. 7215	Coin-operated aundries and dry cleaning	#	#	#	#	2 11	(D) (D)	(D) (D)	(D) (D)	(D) (D)
7211 7216 Other 721	Power laundries, family and commercial* Dry-cleaning plants, except rug cleaning* Laundry and cleaning services, n.e.c.*	::	**	::	**	1 7 3	(D) 853 155	(D) 325 51	(D) 73 13	(D) 40 7
722	Photographic studios, portrait	#	Ħ	Ħ	††	3	220	40	9	8
723, 4 723 724	Beauty and barber shopsBeauty shopsBarber shops	# #	#	# # #	# # #	25 24 1	(D) (D) (D)	(D) (D) (D)	(D) (D) (D)	(D) (D) (D)
725 726 729	Shoe repair, shoe shine, and hat-cleaning shops Funeral service and crematories Miscellaneous personal services	# #	#	#	#	2 4 8	(D) (D) (D)	(D) (D) (D)	(D) (D) (D)	(D) (D) (D)
73	Business services	#	Ħ	Ħ	Ħ	54	11 685	3 940	868	29 5
731 734 737 7392 7394	Advertising	# # # #	# # # #	##	# # #	2 8 4 9	(D) (D) 3 469 1 159	(D) (D) 1 330 432	(D) (D) 287 102	(D) (D) 44 49 (D) 120
Other 73	Equipment rental and leasing services	#	#	#	##	3 28	(D) 4 075	(D) 1 402	(D) 276	
75 751	Automotive repair, services, and garages	#	#	#	#	26	6 099 (D)	1 612 (D)	352 (D)	130 (D)
752 753 7538	Automobile parking Automotive repair shops. General automotive repair shops.	i ++ I	# # # # #	 	 	1 18 6	(D) 3 181 (D)	(D) 1 013 (D)	(D) 229 (D)	(D)
7531 7534, 5, 9 754	Top and body repair shops Other automotive repair shops Automotive services, except repair	# # # # #	# # #	 	 	4 8 3	000	0000	(D) (D) (D)	30 00 00 00 00
76	Miscellaneous repair services	#	Ħ	Ħ	Ħ	10	(D)	(D)	(D)	(D)
762 7622 7623, 9 764 763, 9	Electrical and electronic repair shops Radio and TV repair shops Other electrical and electronic repair shops Reupholstery and furniture repair Other repair shops and related services	# # #	# # # # # # # # # # # # # # # # # # # #	# #	# # #	3 1 2 2	413 (D) (D) (D)	143 (D) (D) (D) (D)	32 (D) (D) (D)	11 (D) (D) (D) (D)
78, 79	Amusement and recreation services, including motion pictures	#	#	#	#	11	(D) 1 89 5	386	(D) 91	90
781, 2 783	Motion picture production, distribution, and services Motion picture theaters	#	#	#	#	3	(D)	- (D)	- (D)	- (D)
792 793 79 ex. 792, 3	Motion picture theaters	# #	# # #	# #	# #	2 6	(D) (D)	(D) (D)	(D) (D)	(D) (D)
80, ex. 806	Health services, except hospitals	#	Ħ	Ħ	Ħ	94	27 509	12 279	3 123	620
801 802 803	Offices of physicians Offices of dentists Offices of osteopathic physicians	#	#	# # #	# # #	39 25 9	15 947 3 562 1 663	7 748 1 007 951	2 063 244 256	208 78 47
8041 8042 805 8049, 807, 8, 9	Offices of chiropractors Offices of optometrists Nursing and personal care facilities Other health services	# # # # # #	# # # # # #	##	##	4 4 4 9	444 357 3 825 1 711	116 50 1 61 2 795	27 13 327 193	6 7 230 44
81	Legal services	Ħ	Ħ	Ħ	#	29	6 0 26	2 269	507	117
823, 4, 9	Selected educational services	Ħ	#	Ħ	#	1	(D)	(D)	(D)	(D)
891 893	Engineering, architectural, and surveying services Accounting, auditing, and bookkeeping services	#	#	#	#	15 18	(D) 3 086	(D) 851	(D) 215	(D) 75
83, 892, 9	Social and other services	#	#	#	#	7	(D)	(D)	(D)	(D)
83 892, 9	Social services	**	**	**	::	6	485 (D)	195 (D)	44 (D)	41 (D)
							(-)	ν-) .	(=)	(-,

			All establi	shments			Establ	ishments with	payroll	
SIC code	Geographic area and kind of business or operation			Unincor busines opera	sses or					Paid employees for pay
		Number	Receipts (\$1,000)	Individual proprie- torships (number)	Partner- ships (number)	Number	Receipts (\$1,000)	Annual payroll (\$1,000)	First quarter payroll (\$1,000)	period including March 12 (number)
	JOPLIN									
	Total	11	Ħ	Ħ	Ħ	421	93 686	37 318	8 996	2 731
70	Hotels, motels, and other lodging places	#	#	Ħ	Ħ	17	7 187	1 583	364	224
7011 7011 pt. 7011 pt.	Hotels, motor hotels, and motels Hotels Motels, motor hotels, and tourist courts	## ##	## ##	†† †† ††	## ## ##	16 4 12	(D) (D) (D)	(D) (D) (D)	(D) (D) (D)	(D) (D) (D)
702, 3, 4	Other lodging places	††	#	††	††	1	(D)	(D)	(D)	(D)
72	Personal services	11	11	#	#	59	8 128	2 891	717	399
721 7215 721 ex.	Laundry, cleaning, and garment services	# # # #	## ## ##	†† †† ††	†† ! †† ††	15 1 14	4 173 (D) (D)	1 650 (D) (D)	429 (D) (D)	189 (D) (D)
7215 7211 7216 Other 721	Power laundries, family and commercial* Dry-cleaning plants, except rug cleaning* Laundry and cleaning services, n.e.c.*	**	**	**	**	1 7 6	(D) (D) 3 452	(D) (D) 1 363	(D) (D) 356	(D) (D) 134
722	Photographic studios, portrait	tt	††	tt	tt	3	(D)	(D)	(D)	(D)
723, 4 723 724	Beauty and barber shops Beauty shops Barber shops	# # #	#† #† #†	# # #	†† †† ††	23 22 1	1 444 (D) (D)	645 (D) (D)	149 (D) (D)	103 (D) (D)
725 726 729	Shoe repair, shoe shine, and hat-cleaning shops Funeral service and crematories Miscellaneous personal services	## ## ##	†† †† ††	##	## ##	3 4 11	175 1 500 (D)	52 316 (D)	10 60 (D)	9 28 (D)
73	Business services	#	#	Ħ	Ħ	49	8 467	3 126	827	274
731 734 737 7392 7394	Advertising Services to dwellings and other buildings	#######################################	†† †† †† †† ††	## ## ## ## ##	†† †† †† ††	5 9 6 6 6	(D) 914 1 692 1 448 (D)	(D) 392 585 656 (D)	(D) 91 121 258 (D)	(D) 53 26 39 (D) 91
Other 73 75	Other business services Automotive repair, services, and garages	†† ††	#	†† ††	#	17 43	2 092 3 8 765	785 2 106	186 467	91 191
751	Automotive rental and leasing, without drivers	++	++	11	++	6	2 093	389 (D)	76	28
752 753 7538 7531 7534, 5, 9 754	Automobile parking Automotive repair shops General automotive repair shops Top and body repair shops Other automotive repair shops Automotive services, except repair	###	†† †† †† †† ††	†† †† †† †† ††	## ## ## ## ##	29 12 5 12 7	(D) 5 863 2 645 804 2 414 (D)	1 529 681 241 607 (D)	(D) 346 160 50 136 (D)	(D) 131 59 14 58 (D)
76	Miscellaneous repair services	#	#	#	#	13	1 551	511	126	52
762 7622 7623, 9 764 763, 9	Electrical and electronic repair shops Radio and TV repair shops Other electrical and electronic repair shops Reupholstery and furniture repair Other repair shops and related services	## ## ## ##	†† †† †† ††	†† †† †† ††	## ## ## ## ##	7 3 4	415 130 285 - 1 136	111 41 70 - 400	27 10 17 99	15 7 8 - 37
78, 79	Amusement and recreation services, including motion pictures	#	#	#	#	19	4 086	808	186	143
781, 2 783 792 793 79 ex. 792,	Motion picture production, distribution, and services	## ## ## ##	## ## ## ##	†† †† †† ††	†† †† †† ††	3 - 2 14	(D) (D) - (D) 1 494	(D) (D) (D) 404	(D) (D) (D) 78	(D) (D) (D) 55
80, ex. 806	Health services, except hospitals	Ħ	Ħ	#	#	160	41 394	20 147	4 477	1 037
801 802 803 8041 8042 805 8049, 807, 8, 9	Offices of physicians Offices of dentists Offices of osteopathic physicians Offices of chiropractors Offices of optometrists Nursing and personal care facilities Other health services	## ## ## ##	## ## ## ## ##	†† †† †† †† ††	†† †† †† †† ††	76 37 12 6 3 4 22	24 431 5 763 1 577 248 (D) (D) (D)	13 091 2 143 705 49 (D) (D)	3 002 530 153 10 (D) (D) (D)	422 188 40 8 (D) (D) (D)
81	Legal services	#	Ħ	Ħ	#	28	3 165	922	2 9 3	70
823, 4, 9	Selected educational services	#	Ħ	11	#	-	•	-	-	
891	Engineering, architectural, and surveying services	#	Ħ	#	#	11	6 737	3 619	1 143	184
893 83, 892, 9	Accounting, auditing, and bookkeeping services	# #	#	#	#	13 9	3 728 478	1 405	347 49	105 52
83 892, 9	Social servicesOther services	**	**	**	**	9	478	200	49	52

TOROWED BY	A, see appenux F1		All establi	shments			Establ	lishments with	payroll	
SIC code	Geographic area and kind of business or operation			Unincor busines opera	ses or				EiA	Paid employees for pay
		Number	Receipts (\$1,000)	Individual proprie- torships (number)	Partner- ships (number)	Number	Receipts (\$1,000)	Annual payroll (\$1,000)	First quarter payroll (\$1,000)	period including March 12 (number)
	KANSAS CITY									
	Total	Ħ	#	Ħ	Ħ	3 290	1 756 351	685 954	164 487	42 155
70	Hotels, motels, and other lodging places	#	#	Ħ	Ħ	64	125 593	40 5 59	9 368	5 158
7011 7011 pt.	Hotels, motor hotels, and motels	#	#	#	#	59 31	(D) 109 776	(D) 36 562	(D) 8 550	(D) 4 554
7011 pt. 7011 pt. 7011 pt.	Hotels, 25 guestrooms or more Hotels, less than 25 guestrooms Motels, motor hotels, and tourist courts	**	**	**	**	28 3 2 8	(D) (D)	(D) (D) (D)	(D) (D) (D)	(D) (D)
7011 pt. 7011 pt. 7011 pt.	Motels, tourist courts	#	##	<u> </u>	<u>!!</u>	25 3	(D) (D)	000	(D) (D)	(D) (D) (D) (D)
702, 3, 4 703	Other lodging places Trailering parks and camps	#	#	##	##	5	(D) (D)	(D) (D)	(D) (D)	(D) (D) (D)
702, 4 72	Rooming, boarding, and membership lodging Personal services	#	#	π #	π #	5 39 5	(D) 86 554	(D) 32 063	(D) 7 847	3 502
721 7215	Laundry, cleaning, and garment services Coin-operated laundries and dry cleaning	#	#	tt	#	122 32	44 022	16 667	4 134	1 672
721 ex. 7215	Other laundry, cleaning, and garment services	#	#	#	#	90	7 108 36 914	1 470 15 197	342 3 792	147 1 525
7211 7216 Other 721	Power laundries, family and commercial* Dry-cleaning plants, except rug cleaning* Laundry and cleaning services, n.e.c.*	**	**	**	**	2 56 32	12 009 (D)	(D) 4 916 (D)	(D) 1 27 8 (D)	(D) 59 8 (D)
7212 7213	Garment pressing and agents for laundries and dry cleaners	**	**	**	**	4	504 (D)	184 (D)	47 (D)	18 (D)
7217 7218 7214, 9	Linen supply* Carpet and upholstery cleaning	**	**	**	**	11 4 7	2 112 (D) (D)	950 (D) (D)	220 (D) (D)	184 (D) (D)
722	Photographic studios, portrait	#	Ħ	#	##	26	4 716	1 406	340	200
723, 4 723 724	Beauty and barber shops	##	#	##	# #	162 142 20	15 621 14 558 1 063	7 732 7 259 473	1 856 1 752 104	831 790 41
725 726 729	Shoe repair, shoe shine, and hat-cleaning shopsFuneral service and crematories	##	## ##	##	## ##	6 29 50	404 13 561 8 230	121 3 452 2 6 8 5	33 762 722	26 280 493
73	Business services	Ħ	#	Ħ	Ħ	694	369 725	154 636	37 015	12 422
731 7311 7312	Advertising	#	##	#	#	61 46 4	43 415 30 112 (D)	18 260 15 456 (D)	4 824 4 178 (D) (D)	784 638 (D)
7313 7319	Radio, TV, publishers' advertising representatives	**	**	**	**	8 3	(D) (D)	(D) (D)	(D) (D)	(D) (D) (D)
734 7341 7342	Services to dwellings and other buildings Window cleaning	##	<u>!!</u>	##	<u>;;</u>	104 3 14	29 573 (D) 1 868	17 97 8 (D) 904	4 072 (D) 17 8	2 835 (D) 61
7349 737	Cleaning and maintenance services, n.e.c. Computer and data processing services	**	**	++	**	8 7 56	(D) 61 363	(D) 25 557	(D) 6 269	(D) 1 106
7372 7374 7379	Computer programming and other software services Data processing services Computer related services, n.e.c.	::	::	**	**	16 30 10	14 250 36 188 10 925	3 3 8 0 18 677 3 500	731 4 777 761	139 824 143
7392 7394	Management, consulting, and public relations services Equipment rental and leasing services	#	#	#	#	102 44	44 185 23 159	1 8 153 5 102	4 051 1 210	1 202 299
Other 73 732	Other business services Credit reporting, collection agencies	#	#	##	#	327 19	16 8 030 11 272	69 586 3 806	16 5 8 9 941	6 196 285
7331 7332 7333	Direct mail advertising services Blueprinting and photocopying services Commercial photography, art, and graphics.	::	**	**	**	13 11 39	15 744 5 305 (D)	2 811 1 700 (D)	629 405 (D)	215 118 (D) 127
7339 736	Stenographic services; and reproduction services, n.e.c	••	**	**	**	70	3 600 (D)	1 452 (D)	486 (D)	127 (D)
7361 7362 7369	Employment agencies Help supply services Facilities management services	**	**	**	**	42 28	(D) 11 257	(D) 8 218	(D) 1 942	(D) 1 212 -
7391 7397	Research and development laboratories Testing laboratories and facilities	::	**	••	**	2 6	(D) (D)	(D) (D)	(D) (D)	(D) (D)
7393 7395 7399 pt.	Detective agencies and protective services Photofinishing laboratories* Sign painting shops	::	**	**	**	28 22 8	31 841 26 265 (D)	18 065 7 620 (D)	4 271 1 540 (D)	1 835 702 (D)
7399 pt. 7399 pt. 735, 7396, 7399 pt.	Interior designing'	**	**	**	**	8 8 71	2 252 1 258 (D)	755 661 (D)	171 151 (D)	(D) 50 80 (D)

	a, see appoints 11		All establi	shments			Establ	ishments with	payroll	
SIC code	Geographic area and kind of business or operation			Unincor busines opera	ses or					Paid employees for pay
		Number	Receipts (\$1,000)	Individual proprie- torships (number)	Partner- ships (number)	Number	Receipts (\$1,000)	Annual payroll (\$1,000)	First quarter payroll (\$1,000)	period including March 12 (number)
	KANSAS CITY—Con.									
7 5	Automotive repair, services, and garages	Ħ	#	Ħ	Ħ	374	126 734	29 368	6 900	2 157
751	Automotive rental and leasing, without drivers	tt	##	tt	11	31	45 385	7 598	1 860	472
752 7523 7525	Automobile parking Parking lots Parking structures	#	##	#	#	135 112 23	15 796 5 498 10 298	3 708 1 239 2 469	943 281 662	444 175 269
753 7538 7538 pt. 7538 pt. 7531	Automotive repair shops	##	## ##	## ## ##	## ## ##	189 72 68 4 55	62 388 13 613 12 735 878 25 452	17 098 4 144 3 832 312 5 947	3 817 928 858 70 1 240	1 099 299 275 24 380
7534, 5, 9 7534 7535 7539 pt. 7539 pt. 7539 pt.	Other automotive repair shops Tire retreading and repair shops Paint shops Auto electrical and fuel system services Radiator repair Glass replacement and repair	##	::	##	**	62 6 6 5 5	23 323 6 488 2 026 722 822 (D)	7 007 1 237 808 205 287 (D)	1 649 298 173 47 54 (D) 280	420 72 47 20 22 (D) 61 32 55 (D)
7539 pt. 7539 pt. 7539 pt. 7539 pt.	Brake, front end, and wheel alignment	**	::	**	**	10 6 12 4	3 027 1 703 2 453 (D)	1 143 438 738 (D)	280 95 178 (D)	61 32 55 (D)
754 7542 7549	Automotive services, except repair Car washes Other automotive services	##	##	##	##	19 13 6	3 165 1 647 1 518	964 446 518	280 110 170	142 91 51
7 6	Miscellaneous repair services	Ħ	#	Ħ	Ħ	140	5 2 080	16 663	4 052	1 004
762 7622 7623, 9 7623 7629	Electrical and electronic repair shops Radio and TV repair shops Other electrical and electronic repair shops Refrigeration and air-conditioning repair shops Electrical and electronic repair shops, n.e.c.	##	†† †† ††	## ## ## ••	## ## ##	45 19 26 8 18	16 039 7 901 8 138 1 254 6 884	4 608 2 197 2 411 384 2 027	1 123 549 574 84 490	310 155 155 21 134
764	Reupholstery and furniture repair	tt	11	tt	tt	22	3 098	1 148	269	105
763, 9 763 769 7692 7694 7699	Other repair shops and related services	##	##	##	## ** **	73 8 65 6 6 53	32 943 664 32 279 (D) (D) (D)	10 907 196 10 711 (D) (D) (D)	2 660 46 2 614 (D) (D) (D)	589 16 573 (D) (D) (D)
78, 79	Amusement and recreation services, including motion pictures	Ħ	#	Ħ	Ħ	130	204 048	38 335	9 226	2 174
781, 2	Motion picture production, distribution, and services	tt	††	Ħ	tt	23	99 964	3 009	792	198
783 7832 7833	Motion picture theaters	##	<u>::</u>	::	!!	20 14 6	12 767 11 272 1 495	1 757 1 416 341	379 331 48	292 250 42
792 7922	Producers, orchestras, and entertainers Theatrical producers (except motion picture) and miscellaneous	##	†† ••	#	††	26 7	9 292	1 098	249 123	103 25
7929	theatrical services Bands, orchestras, actors, and other entertainers and entertainment groups	**	**	**	**	19	1 274 8 018	475 623	126	78
793 7932 7933	Bowling alleys and billiards and pool establishments Billiard and pool establishments Bowling alleys	## ##	## ## ##	##	## ##	17 1 16	5 527 (D) (D)	1 871 (D) (D)	481 (D) (D)	277 (D) (D)
79 ex. 792,	Commercial sports and other amusement and recreation services _	tt	11	tt	tt	44	76 498	30 600	7 325	1 304
794 7941 7948	Commercial sports Professional sports clubs, managers, promoters Racing, including track operation	##	## ## ##	##	##	3 3 -	(D) (D)	(D) (D)	(D) (D)	(D) (D)
79 ex. 792, 3, 4	Other amusement and recreation services		#	#	##	41	(D)	(D)	(D)	(D)
791 7992 7993 7996 7997	Dance halls, studios, and schools Public golf courses Coin-operated amusement device operators Amusement parks Membership sports and recreation clubs	**	**	**	**	7 1 10 1 8	1 601 (D) 2 635 (D) 1 733	875 (D) 635 (D) 300	191 (D) 137 (D) 44	85 (D) 74 (D) 39
7999 7999 pt. 7999 pt. 7999 pt.	Amusement and recreation services, n.e.c. Concession operators of amusement devices, rides Carnivals, circuses, and fairs Other commercial recreation and amusements	**		**	**	14 - - 14	1 899 - 1 899	482 - - 482	94 - - 94	81 - - 81

Tollowed by	Δ, see appendix F]		All establis	shments			Establ	lishments with	payroll	
SIC code	Geographic area and kind of business or operation			Unincor busines opera						Paid employees
Sio code	Coographic area and kind of business of spoulier	Number	Receipts (\$1,000)	Individual proprie- torships (number)	Partner- ships (number)	Number	Receipts (\$1,000)	Annual payroll (\$1,000)	First quarter payroll (\$1,000)	for pay period including March 12 (number)
	KANSAS CITY—Con.									
80, ex. 806	Health services, except hospitals	#	Ħ	Ħ	Ħ	838	284 034	146 966	36 359	6 099
801 802 803 8041 8042	Offices of physicians Offices of dentists Offices of osteopathic physicians Offices of chiropractors Offices of optometrists	####	##	# # # #	# # #	424 228 38 13	190 270 33 349 7 550 1 060 4 444	107 869 12 225 3 731 326 2 261	27 050 2 823 952 94 651	2 721 870 157 29 68
805	Nursing and personal care facilities	#	#	#	#	33	22 032	10 436	2 438	1 538
8049, 807, 8, 9	Other health services	#	#	#	#	86	25 329	10 118	2 351	716
807 8071 8072 8049, 808, 9	Medical and dental laboratories Medical laboratories Dental laboratories Other health services, n.e.c.	##	# # #	##	#	29 13 16 57	14 649 10 398 4 251 10 680	5 848 3 782 2 066 4 270	1 343 851 492 1 008	350 203 147 366
81	Legal services	#	#	#	Ħ	338	180 262	67 723	14 396	2 809
823, 4, 9 823	Selected educational services		#	#	#	25	9 500	3 573	834	277
823 824 829	Correspondence schools and vocational schoolsSchools and educational services, n.e.c.	::	**	**	**	13 12	6 6 73 2 8 27	2 502 1 071	544 290	192 85
891	Engineering, architectural, and surveying services	#	#	#	#	104	226 540	118 586	29 042	4 286
891 pt. 891 pt. 891 pt.	Architectural services	::	::	**	**	42 55 7	22 285 199 559 4 696	9 835 106 394 2 357	2 592 25 938 512	397 3 783 106
893	Accounting, auditing, and bookkeeping services	#	Ħ	Ħ	Ħ	111	81 555	33 519	8 454	1 721
83, 892, 9	Social and other services	#	#	#	#	77 66	9 72 6 8 62 3	3 963 3 778	994	546 529
835 832, 3, 6, 9 892, 9	Child day care services Other social services Other services	**	**	**	**	40 26 11	2 943 5 680 1 103	1 310 2 468 185	323 637 34	249 280 17
	ST. CHARLES									
	Total	#	Ħ	Ħ	Ħ	322	70 750	27 459	6 450	2 273
70 7011	Hotels, motels, and other lodging places	#	# #	#	#	3	(D)	(D)	(D)	(D) (D)
7011 pt. 7011 pt. 702, 3, 4	Hotels Motels, motor hotels, and tourist courts Other lodging places	 	# # #	# # #	#	2	000	(O) (O)	(D) (D) (D)	(D) (D) (D)
72	Personal services	#	#	#	#	61	7 126	2 102	462	302
721 7215 721 ex. 7215	Laundry, cleaning, and garment services	# # #	##	##	# # #	8 2 6	785 (D) (D)	262 (D) (D)	62 (D) (D)	38 (D) (D)
7211 7216 Other 721	Power laundries, family and commercial*	::	**	••	**	5 1	(D) (D)	(D) (D)	(D) (D)	(D) (D)
722	Photographic studios, portrait	#	##	Ħ	#	8	(D)	(D)	(D)	(D)
723, 4 723 724	Beauty and barber shops Beauty shops Barber shops	#	# # #	# # #	#	32 28 4	1 842 1 735 107	983 93 6 47	221 210 11	137 133 4
725 726 729	Shoe repair, shoe shine, and hat-cleaning shops	# # #	# # #	#	##	1 1 11	(D) (D) 2 611	(D) (D) 349	(D) (D) 76	(D) (D) 60
73 731	Business services	#	#	#	#	40	7 884	3 015 (D)	688 (D)	301 (D)
731 734 737 7392 7394 Other 73	Services to dwellings and other buildings Computer and data processing services. Management, consulting, and public relations services. Equipment rental and leasing services. Other business services.	#######################################	# # # # #	# # # # #	#######################################	8 9 5 3 14	860 (D) 577 (D) 2 991	(D) 334 (D) 252 (D) 1 387	(D) 73 (D) 54 (D) 319	(D) 42 (D) 35 (D) 141
75	Automotive repair, services, and garages	#	#	#	#	32	7 384	2 154	522	141
751 752 753 7538 7531 7534, 5, 9 754	Automotive rental and leasing, without drivers Automotive repair shops. General automotive repair shops Top and body repair shops. Other automotive repair shops Automotive services, except repair	# # # # # #	# # # # # #	# # # # #	##	1 27 12 6 9	(D) 3 142 1 125 (D) (D)	(D) - (D) 935 417 (D) (D)	(D) (D) 197 100 (D) (D)	(D) (D) 63 19 (D) (D)

			All establis	shments			Establ	ishments with	payroll	
SIC code	Geographic area and kind of business or operation			Unincor busines opera	ses or					Paid employees
		Number	Receipts (\$1,000)	Individual proprie- torships (number)	Partner- ships (number)	Number	Receipts (\$1,000)	Annual payroll (\$1,000)	First quarter payroll (\$1,000)	for pay period including March 12 (number)
	ST. CHARLES—Con.									
76	Miscellaneous repair services	Ħ	#	Ħ	#	11	1 596	713	152	58
762 7622	Electrical and electronic repair shops	#	#	#	#	5	807 (D) (D)	433 (D)	88 (D) (D)	37 (D)
7623, 9 764 763, 9	Other electrical and electronic repair shops	#	H H	#	#	4 2 4	000	(O) (O) (O)	(0)	(D) (D) (D) (D) (D)
78, 7 9	Amusement and recreation services, including motion pictures	Ħ	#	#	Ħ	14	2 894	942	168	1 01
781, 2 783	Motion picture production, distribution, and services Motion picture theaters	#	#	#	#	2 1	(D) (D)	(D) (D)	(D)	(D)
792 793 79 ex. 792, 3	Producers, orchestras, and entertainers Bowling alleys and billiards and pool establishments Commercial sports and other amusement and recreation services	#	# # # #	##	#	2 9	(D) 1 070	(D) (D) 259	(D) (D) 36	(D) (D) (D) 24
80, ex. 806	Health services, except hospitals	#	#	#	Ħ	117	33 676	14 884	3 605	1 035
801 802 803	Offices of physicians Offices of dentists Offices of osteopathic physicians	#	###	#	#	46 36 1	12 700 5 589 (D)	6 804 2 086 (D)	1 643 502 (D)	255 159 (D)
8041 8042 805	Offices of chiropractors Offices of optometrists Nursing and personal care facilities	#	#	#	#	10 1 4	693 (D) (D)	(D) 193 (D) (D)	(D) 51 (D) (D)	(D) 23 (D) (D) 159
8049, 807, 8, 9	Other health services	#	₩	#	#	19	8 029	2 621	622	159
81	Legal services	#	#	Ħ	#	16	3 87 3	1 3 03	287	72
82 3, 4 , 9	Selected educational services	#	#	#	#	10	(D) 1 248	(D) 571	(D) 142	(D) 34
893	Engineering, architectural, and surveying services	# #	#	#	#	11	1 775	706	165	51
8 3, 8 9 2 , 9	Social and other services	Ħ	#	#	#	6	(D)	(D)	(D)	(D)
83 892, 9	Social services	::	**	::	::	6	(D)	(D)	(D)	(D) -
	ST. JOSEPH									
	Total	#	#	#	#	464	98 886	39 863	9 701	3 263
70 7011	Hotels, motels, and other lodging places Hotels, motor hotels, and motels	#	#	# #	#	15 9	(D) (D)	(D)	(D) (D)	(D)
7011 pt. 7011 pt. 702, 3, 4	Hotels	#	#	ii ii	##	1 8 6	(D) (D) 546	(D) (D) 172	(D) (D) 38	(D) (D) (D) 27
72	Personal services	#	#	#	#	79	(D)	(D) 628	(D) 147	(D) 78
721 7215 721 ex. 7215	Laundry, cleaning, and garment services Coin-operated laundres and dry cleaning Other laundry, cleaning, and garment services	#	# #	# # # # # # # # # # # # # # # # # # # #	# #	16 6 10	2 896 (D) (D)	(D) (D)	(D) (D)	(D) (D)
7211 7216 Other 721	Power laundries, family and commercial* Dry-cleaning plants, except rug cleaning* Laundry and cleaning services, n.e.c.*	**	**	**	::	7 3	(D) (D)	(D) (D)	(D) (D)	(D) (D)
722	Photographic studios, portrait	#	#	#	#	5	647	195	46	31
723, 4 723 724	Beauty and barber shops	#	#	#	#	45 43 2	3 101 (D) (D)	1 433 (D) (D)	350 (D) (D)	193 (D) (D)
725 726 729	Shoe repair, shoe shine, and hat-cleaning shops	#	##	##	#	1 4 8	(D) (D) 535	(D) (D) 204	(D) (D) 83	(D) (D) 73
73	Business services	#	#	#	#	68	13 456	6 700 2 468	1 6 17 571	573
731 734 737 7392 7394 Other 73	Advertising	##		# # # # # #	# # # # # #	6 13 6 11 5 27	4 747 1 262 1 398 1 992 861 3 196	609 489 1 226 274 1 634	114 124 276 53 479	124 92 29 83 20 225
75	Automotive repair, services, and garages	Ħ	#	#	#	49	11 760	3 078	719	256
751 752	Automotive rental and leasing, without driversAutomobile parking	#	#	#	#	6	(D)	(D)	(D) - 579	(D) - 201
753 7538 7531 7534, 5, 9 754	Automotive repair shops	###	# # # # # # # # # # # # # # # # # # #	#######################################	## ## ## ## ## ##	39 14 12 13	8 768 2 584 3 167 3 017 (D)	2 423 617 1 158 648 (D)	156 275 148 (D)	64 88 49 (D)

followed by	Δ, see appendix F]		All establis	shments			Establ	ishments with	payroll	
SIC code	Geographic area and kind of business or operation			Unincor busines opera						Paid employees
		Number	Receipts (\$1,000)	Individual proprie- torships (number)	Partner- ships (number)	Number	Receipts (\$1,000)	Annual payroll (\$1,000)	First quarter payroll (\$1,000)	for pay period including March 12 (number)
	ST. JOSEPH—Con.									
76	Miscellaneous repair services	Ħ	##	Ħ	Ħ	18	(D)	(D)	(D)	(D)
762 7622 7623, 9	Electrical and electronic repair shopsRadio and TV repair shops	##	#	#	#	5	(D)	(D)	(D)	(D)
7623, 9 764 763, 9	Radio and TV repair shops Other electrical and electronic repair shops Reupholstery and furniture repair Other repair shops and related services	# # # #	# # # # #	# # #	#	5 3 10	(D) (D) 1 442	(D) (D) 3 6 1	(D) (D) 91	(D) (D) 29
7 8, 7 9	Amusement and recreation services, including motion pictures	#	Ħ	Ħ	#	22	(D)	(D)	(D)	(D)
781, 2 783 792	Motion picture production, distribution, and services	#	##	## ##	#	3	(D)	(D)	(D) (D)	(D)
792 793 79 ex. 792, 3	Producers, orchestras, and entertainers Bowling alleys and billiards and pool establishments Commercial sports and other amusement and recreation services	# #	# # #	##	##	5 14	(D) 1 437 (D)	(D) 388 (D)	(D) 98 (D)	(D) (D) 94 (D)
80, ex. 806	Health services, except hospitals	#	#	Ħ	Ħ	128	(D)	(D)	(D)	(D)
801 802 803	Offices of physicians Offices of dentists Offices of osteopathic physicians	#	# # # #	# #	# #	60 32 3	24 513 (D) (D)	14 364 (D) (D)	3 572 (D) (D)	392 (D) (D) 14 16
8041 8042 8 05	Offices of chiropractors Offices of optometrists Nursing and personal care facilities Other health services	# # # #	†† †† ††	# #	#	9 6 7	389 90 6 (D)	236 (D)	14 67	14 16 (D)
8 049, 807, 8 , 9	Other health services	#	#	††	ii	11	(D)	(D)	(D) (D)	(D) (D)
81	Legal services	Ħ	Ħ	Ħ	Ħ	40	(D)	(D)	(D)	(D)
82 3, 4 , 9	Selected educational services	#	#	#	Ħ	2	(D)	(D)	(D)	(D)
891	Engineering, architectural, and surveying services	#	#	#	#	9	(D)	(D)	(D)	(D)
893 83, 892, 9	Accounting, auditing, and bookkeeping services	#	#	#	#	23 11	(D) 927	(D) 380	(D) 67	(D)
						11	927	380	67	59
83 8 92, 9	Social servicesOther services	**	**	••	••	-	-	•		•
	ST. LOUIS (IC)									
	Total	#	Ħ	Ħ	Ħ	2 397	1 217 586	478 375	112 313	31 413
70 7011	Hotels, motels, and other lodging places	#	#	#	#	36	66 466 65 090	21 555 21 135	4 466 4 373	2 620 2 536
7011 pt. 7011 pt.	Hotels, motor hotels, and motels Hotels Hotels, 25 guestrooms or more	#	## ##	##	#	29 15 12	55 294 (D)	18 5 8 8 (D)	3 823 (D)	2 241 (D)
7011 pt. 7011 pt. 7011 pt.	Hotels, less than 25 guestrooms Motels, motor hotels, and tourist courts Motels, tourist courts	#	<u>::</u>	<u>::</u>	<u>;;</u>	3 14 13	9 796 (D)	(D) 2 547 (D)	(D) 550 (D)	(D) 295 (D)
7011 pt.	Motor hotels	**	••	**	**	1	(D)	(D)	(D)	(D) (D)
702, 3, 4 703 702, 4	Other lodging places Trailering parks and camps Rooming, boarding, and membership lodging	# #	## ## ##	# # #	# #	7 - 7	1 376 - 1 376	420 - 420	93 - 93	8 4 84
72	Personal services	#	Ħ	Ħ	#	335	6 3 9 07	2 5 6 03	6 24 5	2 691
721 7215 721 ex.	Laundry, cleaning, and garment services Coin-operated laundnes and dry cleaning Other laundry, cleaning, and garment services	#	# # #	## ## ##	# #	114 22 92	33 647 1 686 31 961	14 347 545 13 802	3 528 129 3 399	1 422 86 1 336
7215 7211 7216	Power laundries, family and commercial* Dry-cleaning plants, except rug cleaning*	**	**	**	**	2 57	(D)	(D) (D)	(D) (D)	(D)
Other 721 7212	Garment pressing and agents for laundries and dry	••	**	••	••	33	21 562	9 234	2 243	(D) 743
7213 7217	cleaners Linen supply* Carpet and upholstery cleaning Industrial launderers*	::	**	**	**	9 10 6	494 12 752 (D)	98 5 799 (D)	26 1 381 (D)	19 463 (D)
7218 7214, 9	Industrial launderers*Other laundry, garment services, including diaper*	**	••	••		3 5	(D) (D)	(D) (D)	(D) (D)	(D) (D)
722	Photographic studios, portrait	#	##	##	#	10	2 125	611	165	81
723, 4 723 724	Beauty and barber shops Beauty shops Barber shops Barber shops	#	## ## ##	# # #	##	136 118 18	7 959 7 344 615	3 6 95 3 480 215	838 789 49	528 49 6 32
725 726 729	Shoe repair, shoe shine, and hat-cleaning shops Funeral service and crematories Miscellaneous personal services	##	#	# #	## ##	38 31	270 16 348 3 558	58 5 6 86 1 2 06	13 1 387 314	10 471 179

	Δ, see appendix F]		All establi	shments			Establ	ishments with	payroll	
SIC code	Geographic area and kind of business or operation			Unincor busines opera						Paid employees
		Number	Receipts (\$1,000)	Individual proprie- torships (number)	Partner- ships (number)	Number	Receipts (\$1,000)	Annual payroll (\$1,000)	First quarter payroll (\$1,000)	for pay period including March 12 (number)
	ST. LOUIS (IC)—Con.									
7 3	Business services	Ħ	#	#	Ħ	459	297 718	121 591	28 456	10 166
731 7311	Advertising	#	#	<u>!!</u>	#	45 28	54 678 44 852	20 990 18 465	4 866 4 256	955 713
7312 7313	Outdoor advertising services	**	**	**	**	1 12	(D) 9 020	(D) 2 293	(D) 557	(D) 77
7319	Advertising, n.e.c	**	**	**	**	4	(D)	(D)	(D)	(D)
734 7341	Services to dwellings and other buildingsWindow cleaning	!!	!!	11	#	52 3	22 180 241	14 785 160	3 254 109	2 549 93
7342 7349	Disinfecting and exterminating servicesCleaning and maintenance services, n.e.c.	**	i ::	**	***	6 43	1 147 20 792	447 14 178	73 3 072	41 2 415
737 7372	Computer and data processing services	**	11	!!	<u>!!</u>	21 2	(D) (D)	(D) (D)	(D) (D)	(D)
7374 7379	Data processing services	**	::	**	**	14 5	(D) (D)	(D) (D)	(D) (D)	000
7392 7394	Management, consulting, and public relations servicesEquipment rental and leasing services	#	#	#	#	82 29	31 083 8 412	14 910 1 545	3 397 421	624 114
Other 73 732	Other business services Credit reporting, collection agencies	11	!!	111	#	230 15	(D) 7 990	(D) 3 101	(D) 726	(D) 260
7331 7332	Direct mail advertising services	**	**	**	**	12	24 346 (D)	9 063 (D)	2 353 (D)	518
7333 7339	Commercial photography, art, and graphics Stenographic services; and reproduction services, n.e.c	**	**	**	::	38 16	10 892 2 317	4 024 928	994 216	(D) 235 55
736 7361	Personnel supply services	**	**	**	::	38 23	19 713 6 860	12 692 3 269	3 101 778	1 430 355
7362 7369	Help supply services Facilities management services	**	**	::	::	15	12 853	9 423	2 323	1 075
7391	Research and development laboratories		**		::	2	(D)	(D)	(D)	(D)
7397 7393	Testing laboratories and facilities			**	**	5 27	4 651 24 967	2 392 13 673	529 3 139	107 1 563
7395 7399 pt. 7399 pt.	Detective agencies and protective services Photofinishing laboratories* Sign painting shops Interior designing	**	**	**	**	8 8 6	(D) 1 543 (D)	(D) 540 (D)	(D) 136 (D)	(D) 38
7399 pt. 735, 7396, 7399 pt.	Telephone answering services Other business services, n.e.c.	**	**	**	::	8 42	936 36 415	563 8 863	152 2 012	(D) 87 539
7 5	Automotive repair, services, and garages	#	Ħ	#	#	307	1 30 7 93	29 126	6 741	1 883
751	Automotive rental and leasing, without drivers	++	#	#	#	27	57 572	8 080	1 956	456
752 7523 7525	Automobile parking	##	#	#	#	58 42 16	(D) (D) 9 103	(D) (D) 1 180	(D) (D) 263	(D) (D) 126
753	Automotive repair shops	#	#	111	#	204	(D)	(D)	(D)	(D) 356
7538 7538 pt. 7538 pt.	General automotive repair shops General automotive repair shops, except diesel Diesel repair shops	!!	#	!!	!!	88 81 7	19 522 15 225 4 297	5 938 4 395 1 543	1 348 950 398	273 83
7531	Top and body repair shops	#	#	#	#	59	15 601	5 798	1 287	324
7534, 5, 9 7534	Other automotive repair shops Tire retreading and repair shops	##	#	!!	11	57 2	(D) (D)	(D) (D)	(D) (D) 101	(D) (D) 51
7535 7539 pt.	Paint shopsAuto electrical and fuel system services	**	::	**		8 1	1 741 (D)	680 (D)	101 (D)	51 (D)
7539 pt. 7539 pt. 7539 pt.	Radiator repair Glass replacement and repair Brake, front end, and wheel alignment	**			**	7 8 7	3 642 2 261 2 910	1 297 622 1 065	(D) 297 203 235	48
7539 pt. 7539 pt. 7539 pt.	Exhaust system services (muffler shops) Transmission repair shops	**	**	**	**	6	2 324 2 389	578 705	138 181	(D) 65 48 55 35 59 30
7539 pt.	Other automotive repair shops, n.e.c.	**	**	**		5	2 005	480	83	
754 7542 7549	Automotive services, except repair	##	##	#	#	18 13 5	2 775 1 693 1 082	910 513 397	237 128 109	119 81 38
76	Miscellaneous repair services	#	Ħ	Ħ	#	136	71 432	24 377	6 27 9	1 356
762 7622	Electrical and electronic repair shops	#	##	#	#	36 11	18 180 1 810	7 517 831	1 960 215	398 62
7623, 9 7623	Other electrical and electronic repair shops	##	#	#	!!	25 9	16 370 1 521	6 686 531	1 745 121	336 34
7629	Electrical and electronic repair shops, n.e.c.		**	**		16	14 849	6 155	1 624	302
764 763, 9	Reupholstery and furniture repair	#	##	#	#	19	3 055 50 197	1 337 15 523	317 4 002	108 850
763 763 769	Watch, clock, and jewelry repair	!!	##	#	!!	12 69	1 542 48 655	574 14 949	216 3 786	38 812
7692 7694	Welding repair Armature rewinding shops	**	**			7 12	891 38 173	269 10 845	58 2 885	25 554 233
7699	Repair shops and related services, n.e.c.	**	**		1	50	9 591	3 835	843	233

	A, see appendix F)		All establis	shments			Establ	ishments with	payroll	
SIC code	Geographic area and kind of business or operation			Unincor busines opera	ses or					Paid employees
		Number	Receipts (\$1,000)	Individual proprie- torships (number)	Partner- ships (number)	Number	Receipts (\$1,000)	Annual payroll (\$1,000)	First quarter payroll (\$1,000)	for pay period including March 12 (number)
	ST. LOUIS (IC)—Con.									
78, 79	Amusement and recreation services, including motion pictures_	#	Ħ	11	Ħ	76	49 106	29 596	6 85 0	1 383
781, 2	Motion picture production, distribution, and services	Ħ	11	tt	11	8	4 373	2 176	527	97
783 7832 7833	Motion picture theaters	#	#	#	#	6 3 3	1 889 (D) (D)	499 (D) (D)	104 (D) (D)	93 (D) (D)
792 7922	Producers, orchestras, and entertainers Theatrical producers (except motion picture) and miscellaneous	#	Ħ	11	11	24	5 040	1 502	220	298
7929	theatrical services Bands, orchestras, actors, and other entertainers and entertainment groups		**	**	**	9 15	4 195 845	1 166 336	147 73	188 110
793	Bowling alleys and billiards and pool establishments	++	#	11	11	7	1 691	641	159	106
7932 7933	Billiard and pool establishmentsBowling alleys	#	#	#	##	1 6	(D) (D)	(D) (D)	(D) (D)	(D) (D)
79 ex. 792,	Commercial sports and other amusement and recreation services	#	##	Ħ	11	31	36 113	24 778	5 840	789
794 7941 7948	Commercial sports Professional sports clubs, managers, promoters Racing, including track operation	# #	#	†† †† ††	#	4 4 -	(D) (D)	(D) (D)	(D) (D)	(D) (D)
79 ex. 792, 3, 4	Other amusement and recreation services	#	#	††	#	27	(D)	(D)	(D)	(D)
791 7992	Dance halls, studios, and schoolsPublic golf courses	**	**	**	**	5	(D)	(D)	(D)	(D)
7993 7996 7997	Coin-operated amusement device operators Amusement parks	::	::	**	**	8 - 4	(D)	(D) (D)	(D) (D)	(D)
7999	Amusement and recreation services, n.e.c.		**	**	**	10	(D) 2 801	852	157	(D)
7999 pt. 7999 pt. 7999 pt.	Concession operators of amusement devices, rides Carnivals, circuses, and fairs Other commercial recreation and amusements	**	**	**	**	3	630 - 2 171	147 705	11	104
80, ex. 806	Health services, except hospitals	#	#	Ħ	Ħ	545	142 689	67 312	15 585	4 235
801	Offices of physicians	++	11	Ħ	#	305	69 790	34 936	8 207	1 254
802 803 8041	Offices of dentists Offices of osteopathic physicians Offices of chiropractors	# # # #	## ## ##	##	†† †† †† ††	118 5 24	15 766 399 2 208	6 373 77	1 508 21	439 13 54
8042	Offices of optometrists	#	#	# #	#	15	2 255	524 679	122 179	62
805	Nursing and personal care facilities	##	#	11	11	18	24 717	12 180	2 736	1 532
8049, 807, 8, 9 807	Other health services	#	#	††	#	60	27 554	12 543	2 812	881
8071 8072	Medical and dental laboratories Medical laboratories Dental laboratories	#	#	# # #	#	24 8 16	11 318 (D) (D)	4 562 (D) (D)	1 015 (D) (D)	338 (D) (D)
8049, 808, 9	Other health services, n.e.c.	††	ii	ii	#	36	16 236	7 981	1 797	543
81	Legal services	#	#	11	Ħ	288	146 939	46 328	10 882	1 989
823, 4, 9	Selected educational services	#	#	#	#	17	(D)	(D)	(D)	(D)
823 824 829	Libraries and information centers	**	**	**	::	11 6	(D) 395	(D) 112	(D) 30	(D) 16
891	Engineering, architectural, and surveying services	#	Ħ	#	Ħ	79	134 846	66 014	15 649	2 588
891 pt. 891 pt. 891 pt.	Architectural services Engineering services Surveying services	::	**	**	::	37 39 3	53 648 80 573 625	22 245 43 454 315	5 057 10 504 88	898 1 668 22
893	Accounting, auditing, and bookkeeping services	#	н	Ħ	#	72	92 587	38 878	9 118	1 727
83, 892, 9	Social and other services	#	Ħ	#	Ħ	47	(D)	(D)	(D)	(D)
83 835	Social services	::	::	**	::	43 21	11 147 1 790	4 188 737	967 171	511 141
832, 3, 6, 9 892, 9	Other social servicesOther services	::	::	**	::	22 4	9 357 (D)	3 451 (D)	796 (D)	370 (D)

tollowed by	Δ, see appendix F]		All establi	shments			Estab	ishments with	payroll	
SIC code	Geographic area and kind of business or operation		Receipts	busines opera Individual proprie- torships	Partner- ships		Receipts	Annual payroll	First quarter payroll	Paid employees for pay penod including March 12
	SPRINGFIELD	Number	(\$1,000)	(number)	(number)	Number	(\$1,000)	(\$1,000)	(\$1,000)	(number)
70	Total	#	#	#	#	1 130	316 548	123 863	29 011	8 917
70 7011	Hotels, motels, and other lodging places Hotels, motor hotels, and motels	11	#	#	# #	30 27	21 038 (D)	5 417 (D)	1 230 (D)	846 (D)
7011 pt. 7011 pt. 702, 3, 4	Hotels	# # #	#	#	##	6 21 3	(D) 9 737 (D)	(D) 2 248 (D)	(D) 531 (D)	(D) (D) 372 (D)
72	Personal services	Ħ	#	Ħ	Ħ	174	21 844	8 205	1 897	995
721 7215 721 ex. 7215	Laundry, cleaning, and garment services Coin-operated laundries and dry cleaning Other laundry, cleaning, and garment services	#	## ##	#	##	41 5 36	9 236 773 8 463	3 189 110 3 079	711 22 689	312 21 291
7211 7216 Other 721	Power laundries, family and commercial*	**	**	**	••	2 18 16	(D) 1 763 (D)	(D) 553 (D)	(D) 134 (D)	(D) 80 (D)
722	Photographic studios, portrait		##	#	tt	12	2 655	766	157	97
723, 4 723 724	Beauty and barber shops Beauty shops Barber shops	# #	# # #	#	#	83 78 5	(D) (D) 279	(D) (D) 113	(D) (D) 25	(D) (D) 12
725 726 729	Shoe repair, shoe shine, and hat-cleaning shops Funeral service and crematories Miscellaneous personal services	#	# # #	#	# # #	6 10 22	254 1 878 (D)	68 569 (D)	17 168 (D)	8 45 (D)
73	Business services	Ħ	#	Ħ	Ħ	177	53 884	20 370	4 880	1 911
731 734 737 7392 7394 Other 73	Advertising	##	## ## ## ## ##	## ## ## ##	#######################################	16 27 13 24 16 81	(D) 2 801 5 286 (D) (D) (D)	(D) 1 232 1 680 (D) (D) (D)	(D) 258 388 (D) (D) (D)	(D) 195 90 (D) (D) (D)
75	Automotive repair, services, and garages	Ħ	#	Ħ	Ħ	127	46 243	9 795	2 393	799
751 752 753 7538 7531 7534, 5, 9 754	Automotive rental and leasing, without drivers Automobile parking Automotive repair shops General automotive repair shops Top and body repair shops Other automotive repair shops Automotive services, except repair	# # # # # #	## ## ## ## ##	##	# # # # #	17 3 90 32 26 32	(D) 387 23 632 5 418 8 409 9 805 (D)	(D) 84 6 137 1 538 2 244 2 355 (D)	(D) 19 1 436 341 522 573 (D)	(D) 13 455 115 160 180 (D)
76	Miscellaneous repair services	Ħ	#	Ħ	#	54	9 157	2 617	621	217
762 7622 7623, 9 764 763, 9	Electrical and electronic repair shops	# # #	# # # #	## ## ## ##	#######################################	22 10 12 5 27	(D) (D) (D) 453 (D)	(D) (D) (D) 140 (D)	(D) (D) (D) 27 (D)	(D) (D) (D) 14 (D)
7 8, 7 9	Amusement and recreation services, including motion pictures	Ħ	##	#	Ħ	55	10 916	2 334	499	413
781, 2 783 792 793 79 ex. 792, 3	Motion picture production, distribution, and services	# # #	## ## ##	## ## ## ##	##	5 8 3 9 30	(D) (D) (D) 2 335 5 608	(D) (D) (D) 853 1 080	(D) (D) (D) 199 227	(D) (D) (D) 135 181
80, ex. 806	Health services, except hospitals	#	#	Ħ	11	3 0 9	109 519	58 798	13 5 28	2 55 7
801 802 803 8041 8042 805 8049, 807, 8, 9	Offices of physicians Offices of dentists Offices of osteopathic physicians Offices of chiropractors Offices of optometrists Nursing and personal care facilities Other health services	# # # # # #	## ## ## ## ##	## ## ## ## ##	# # # # # #	132 100 7 16 8 13 33	74 255 14 426 829 990 (D) 10 782 (D)	44 493 5 115 250 225 (D) 5 697 (D)	10 407 1 214 72 49 (D) 1 131 (D)	1 212 377 22 28 (D) 623 (D)
81	Legal services	#	11	Ħ	11	87	18 728	6 176	1 382	374
82 3, 4 , 9	Selected educational services	#	#	Ħ	#	6	2 122	934	24 9	76
891	Engineering, architectural, and surveying services	#	#	Ħ	Ħ	31	8 881	4 125	983	240
893	Accounting, auditing, and bookkeeping services	#	#	#	#	53	(D)	(D)	(D)	(D)
83, 892, 9	Social and other services		#	**	#	27 27	(D) (D)	(D) (D)	(D) (D)	(D)
892, 9	Other services	••	**	**	**	-		` -		-

Summary Statistics for Firms Subject to Federal Income Tax for Counties and for Places With 2,500 Inhabitants Table 8.

	8	Health services, except hospitals (SIC 81)	Receipts Num- Receipts (\$1,000)	1 900 281 1 955 536 191		8 258 12 1 150 8 258 12 1 150	258 12 1 258 12 1 600 3 851 3	258 12 1 600 3 749 -	258 12 1 600 3 600 3 651 3 651 5 651 5 651 5 651 651 651 651 651 6	258 12 11 1 1 1 1 1 1 1 1 1 1 1 1 1 1 1 1	258 12 1 1 600 1 1 1 1 1 1 1 1 1 1 1 1 1 1 1 1	258 12 1 1 1 1 1 1 1 1 1 1 1 1 1 1 1 1 1 1	258 258 600 749 749 749 749 749 749 749 749	2558 660 674 675 675 675 675 675 675 675 675	2558 660 6749 7449 7449 777 111 777 111 777 111 777 111 777 778 779 779 779 779 779 779	2558 660 674 674 675 675 675 675 675 675 675 675	258 258 258 660 7449 121 121 122 133 144 154 154 154 154 154 154 154	258 258 258 660 670 670 670 670 670 670 670	258	883	858 600 600 600 600 600 600 600 600 600 60	883	888. 0884 12 12 12 12 12 13 14 14 15 15 15 15 15 15 15 15 15 15 15 15 15
	operation groups	Health except (SIC 80	Num- ber	6 933	43	ნოო	9	39 . 66	800	27 15 12	4 500	500	80	4	151	130 128 2	94 to	7	202	25	115	171	7
		Amusement and recreation services, including motion pictures (SIC 78, 79)	Receipts (\$1,000)	539 447	1 263 1 263	<u>0</u> 00	0	933	900	44 (0,0)	500	2 7 9 9 9	(Q)		8 000 17	<u>6</u> 6 '	1 (0 (0 (0	267	1 749 491 (0)	4 152	3 925 3 450 (D)	<u>000</u>	18
	snq-Jo-pui	Amuse recreatic includir pic (SIC	Num- ber	1 384	φφ'	0	-	r . 4	-10-	257	400	യസ	4	,	28-29	222	<u> </u>	ო	±001-€	25	<u>0</u> 4 4 - -	ωα+-	е
peyroll	Selected kind-of-business or	Automotive repeir, services, and gerages (SIC 75)	Receipts (\$1,000)	730 133	¥00	335 335	211	737	234	000	<u>000</u>	\$ <u>0</u> 0	296	<u>Q</u>	8 462 484 7 681 297	13 030 11 760 1 270	1 794 1 382 412	(Q)	1 169 699	1 159	14 925 5 550 411 8 964	317	287
ents with		Automo servic ge (SI	Num- ber	2 659	o∞-	44'	ις.	27 . 8	, 4	±ως	2	004	4	က	δ 9 θ ε	54 5 5	24 18 6	2	4 8	15	29 6 10	44 '	n
Esteblishments with peyroll		Hotels, motels, end other lodging pieces (SIC 70)	Receipts (\$1,000)	530 244	2 131 2 131	<u>6</u> 0 '	299	<u>0</u> '0	ĵ	1 386 (D)	<u>0</u> 00	<u>@@</u> '	244	•	15 515 (D) 15 460 (D)	<u>6</u> 6 '	3 399 (D)	•	© 329 . © 524	(Q)	7 05 00 00	<u>6</u> 6 '	312
			Num- ber	924	oo '		ĸ	თ ' თ		0 1 0	8	88.	ო	•	- 22 25	÷ ÷	50°	•	oω'04	9	1722	ოო '	4
		Peid employees	for pey period including March 12 (no.)	225 259	£00	148 66 82	185	605	37	465 201 264	349 318 31	282 231 51	97	25	4 303 114 3 933 256	3 263 3 263 37	1 484 1 439 45	106	577 325 23 23 79 150	763	2 774 2 273 265 236	266 255 11	257
			First quarter peyroil (\$1,000)	731 544	1 549	246 106 140	252	1 648	9182	1 009 519 490	868 811 57	607 502 105	172	133	13 234 244 12 419 571	9 788 9 701 87	3 785 3 730 55	212	1 218 698 30 249 249	1 756	8 000 7 107 483 410	381 370 11	509
	Total		Annuel peyroll (\$1,000)	3 077 668	6 <u>6</u> <u>6</u>	1 101 485 616	1 070	7 322 6 638	311	4 567 2 376 2 191	3 500 3 236 264	2 616 2 334 282	766	603	54 431 903 51 117 2 411	40 288 39 863 425	15 659 15 361 298	906	5 331 2 863 221 1 222 1 025	8 927	35 004 30 750 2 204 2 050	1 667 1 618 49	1 942
			Receipts (\$1,000)	8 159 869	18 (5) (0) (0)	3 738 2 073 1 665	3 631	19 593	1 054	17 018 6 111 10 907	9 291 8 344 947	7 428 5 980 1 448	3 173	1 819	142 293 2 609 132 375 7 309	100 606 98 886 1 720	45 868 44 404 1 464	2 951	15 902 8 569 579 3 502 3 252	26 852	94 321 75 481 6 376 12 464	5 013 4 848 165	5 185
			Num- ber	25 587	136	34 1133	40	119	3=5	105 54 51	84° 9 ° ° ° ° ° ° ° ° ° ° ° ° ° ° ° ° ° °	2336	39	41	552 30 479 43	472 464 8	<u>8</u> 68	52	114 69 7 32	190	394 319 48 27	53 8	22
		orated ses or ions	Pertner- ships (no.)	=	===	###	=	===	= =	===	###	±==	#	=	====	## #	===	#	=====	=	====	===	±
hments		Unincorporated businesses or operations	Individuel proprie- torships (no.)	=	###	###	#	###	##	## #	= ==	===	=	=	####	===	###	=	=====	#	####	===	=
Ail establishments			Receipts (\$1,000)	=	===	===	=	‡ ‡ ‡	===	===	###	###	#	=	####	###	===	=	#####	#	####	===	=
			Num- ber	±	###	###	#	###	===	===	===	===	#	=	====	###	## #	=	####	=	####	###	±
		Geogrephic eree		Missour!	Adeir County	Andrew County Sevanneh	Atchison County	Audrein County Centralie (part)	Vandelle Baience of county	Barry County	Berton County	Bates CountyButler Balance of county	Benton County	Boilinger County	Boone County Control Centrelie (pert) Account Columbie Country Belance of county	Buchanan County	Butier County	Caldwell County	Calleway County Fulton Fulton Holts Summit Holts Summit Jefferson City (perl) A Belence of county	Cemden County	Cepe Girardeeu County Cepe Girardeeu Jeckson	Carroll County	Certer County

Summary Statistics for Firms Subject to Federal Income Tax for Counties and for Places With 2,500 Inhabitants or More: 1982—Con. Table 8.

		All esteblishments	nments								Establishments with	nts with pa	payroll						
							Total						Selected kir.	id-of-busine	Selected kind-of-business or operation groups	tion groups			
Geogrephic erea			Unincorporated businesses or operations	orated es or ons					Paid employees	Hotels, and lodging (SIC	Hotels, motels, and other lodging places (SIC 70)	Automotive repair, services, and gareges (SIC 75)		Amusement and recreation services, including motion pictures (SIC 78, 79)	ent and services, motion res 3, 79)	Health se except he (SIC 80, e	services, hospitals), ex. 806)	Legal services (SIC 81)	ervices 81)
	Num- ber	Receipts (\$1,000)	Individuel proprie- torships (no.)	Partner- ships (no.)	Num- ber	Receipts (\$1,000)	Annual payroll (\$1,000)	First quarter payroll (\$1,000)	for pay period including March 12 (no.)	Num- ber	Receipts (\$1,000)	Num- ber	Receipts (\$1,000)	Num- per	Receipts (\$1,000)	Num- ber	Receipts (\$1,000)	Num- ber	Receipts (\$1,000)
Missouri-Con.																			
Cass CountyBelton Harrisonville	===	###	###	===	160 56 52	15 658 5 672 6 310	4 992 2 208 1 647	1 164 535 385	549 216 180	900	<u>668</u>	€ 9 4	2 858 (D) 1 405	V40	- 866	38 13 13 13	4 286 1 243 1 559	21-8	2 079 (D) 1 596
Lee's Summit (perl) Δ Pleasant Hill	====	====		====	. 11 18 .	941 1 140 1 595	204 410 523	50 - 130 -	31 47 75		'''ê	8	''66	• • • •	' '@ '	' N ® ®	498 284 702	. 6	'@'@
Gedar CountyEl Dorado SpringsBalance of county	###	===	###	===	34 13 13	1 930 1 219 711	823 529 294	208 142 66	75 46 29	ω − α	<u>866</u>	00'	66,	ო ' ო	154	±8€	1 214 823 391	4 - c	\$ <u>6</u> 6
Chariton County	±	±	=	‡	28	3 167	798	256	146	2	(Q	Ŋ	388	ო	102	9	1 317	က	187
Christian County	####	====	####	====	53 17 31	5 896 329 2 743 2 824	2 378 84 1 326 968	577 21 326 230	259 14 147 98	ω'-α	ê'êê	7 7	606	0,	6,66	<u>0</u> - Θε	2 22 000 000	0''0	<u>@</u> ''@
Clark County	±	±	±	‡	22	1 752	443	94	78	-	Q	4	295	2	0	ĸ	728	8	Q)
Cley County	±==1	====	####	====	766 58 157	189 586 (D) 34 481	66 956 (D) 12 063	15 640 (D) 2 838	5 387 (D) 1 180	€6-	9 747 317 (D)	11,67	26 913 949 1 875	647	11 526 (D) 1 769	237 18 63	64 801 (D) 18 163	\$ 0.8	6 034 913
Kansas City (pert) A Liberty	===	===	===	===	202 110	45 068 21 607	16 468 8 945	3 767 2 151	1 492 642	. 4 0	5 728 (D)	151	2 823 3 093	. 80	. © <u>8</u>	49 37	10 318 10 618	. E E	1 980 1 637
North Kansas City Sugar Creek (part) Δ Balance of county	###	###	###	===	172	67 006 (D)	21 249 (D)	4 955 (D)	1 326 (D)	8.1	ê'ê	27	17 345	ი ' ო	(G) (G)	43	16 174 (D)	5 , 4	1 036 (D)
Clinton County	===	## #	===	===	842	11 416 6 236 5 180	4 362 2 052 2 310	1 023 427 596	527 243 284	8-8	<u>666</u>	540	2 (D) (D)	10 N W	<u> 200</u>	22 15 7	5 943 2 627 3 316	დოო	£@@
Cole County	###	±==	===	###	349 326 23	72 390 70 208 2 182	27 029 26 071 958	6 531 6 278 253	2 037 1 991 46	55 ,	<u>6</u> 6 '	36 10 10	7 165 6 099 1 066	202	- 866	2 83 8	26 658 (D)	88 '	6 026 6 026
Cooper County Boonville Balance of county Balance	===	‡‡‡	###	###	72 13 13	9 204 8 316 888	3 102 2 937 165	702 661 41	418 392 26	-103	ĕ <u>6</u> 6	V-1-0	<u>7</u> 60	N 29 -1	<u>%</u> 00	88,	3 731 3 731	~~ '	527 527
Crawford County Sullivan (part) A Sullivan (part) A Selance of county	===	###	===	===	25 4 50	5 807 86 5 721	2 103 28 2 075	392 8 384	277 10 267	თ'თ	829 - 829	4 ' 4	367	φ ' φ	286	= .=	2 712	0.0	560
Dade County	‡	‡	‡	=	16	842	204	49	31	•	'	ო	321	•	•	9	265	-	<u>Q</u>
Delles County	±	=	=	=	59	3 353	1 238	293	191	က	<u>Q</u>	•	•	•	<u>Q</u>	7	1 851	4	309
Daviess County	=	=	=	=	54	1 470	361	9/	26	-	<u>©</u>	-	<u>@</u>	8	<u>Q</u>	8	535	2	<u>©</u>
De Kalb County Cameron (part) ∆ Balance of county	###	±==	===	===	23 7 16	1 756 709 1 047	582 225 357	146 48 98	83 83 83	00'	<u>6</u> 6 '	0	<u></u>	0'0	ê'ê	4 ' 4	445	8,8	ê'ê
Dent County	###	## #	###	===	57 46 11	8 415 6 812 1 603	2 798 2 383 415	615 572 43	346 254 92	დ4−	1 347	e-α	<u>0</u> 000	E-2-9	1 026 205 821	871	3 579 (D)	ທທ່	632 632
Douglas County	===	###	###	###	19 7	3 618 2 962 656	1 139 973 166	247 213 34	132	'	<u>66</u> '	10 m m	<u>8</u> 60	•••		φφ'	1 470		<u>66</u> '

Summary Statistics for Firms Subject to Federal Income Tax for Counties and for Places With 2,500 Inhabitants or More: 1982—Con. Table 8.

		All establishments	thments								Establishments with payroll	nts with pa	yroll						
							Total						Selected kin	kind-of-business	ŏ	operation groups			
Geographic area			Unincor busines opera	Unincorporated businesses or operations					Paid employees		Hotels, motels, and other lodging places (SIC 70)	Automotive repair, services, and garages (SIC 75)		Amusement and recreation services, including motion pictures (SIC 78, 79)	lent and services, motion ries 8, 79)	Health sexcept I	Health services, except hospitals (SIC 80, ex. 806)	Legal services (SIC 81)	arvices 81)
	Num- ber	Receipts (\$1,000)	Individual proprie- torships (no.)	Partner- ships (no.)	Num- ber	Receipts (\$1,000)	Annual payroll (\$1,000)	First quarter payroll (\$1,000)	for pay period including March 12 (no.)	Num- ber	Receipts (\$1,000)	Num- ber	Receipts (\$1,000)	Num- ber	Receipts (\$1,000)	Nun- per	Receipts (\$1,000)	Num- ber	Receipts (\$1,000)
Missouri-Con.																			
Dunklin County	### #	====	####	####	130 44 12	17 513 9 246 6 119 2 148	5 206 2 304 1 887 1 015	1 226 557 431 238	699 225 320 154	ω-α·	<u>666</u> '	36 12	 050 00 00 00 00	დოო '	<u>;</u> 66 '	324 33	3 422 (D)	£ 1 4 .	1 426 1 024 402
Pranklin County ————————————————————————————————————	++++++	######################################	=======	#######	298 27 17 17 102 63	40 746 2 244 2 244 1 652 4 595 8 302 17 233 6 720	13 581 803 1 233 2 828 6 467 1 721	2 993 179 125 278 688 1 415 308	1 428 86 62 197 285 613 185	89-40	2 949 1 512 1 512 1 60 9 12	F440000	4 919 458 458 1 008 1 745	00', 4ωπο	4 600 825 660 815 815	67 7 8 12 8 9 9	16 853 (D) 741 3 755 9 982 (D) (D)	<u>®</u> 0104-	2 8 9 9 9 9 9 9 9 9 9 9 9 9 9 9 9
Gasconade County Hermann Balance of county	###	###	###	###	25 22	3 693 2 245 1 448	1 327 909 418	170	162 81 81	ω − α	¥@@	υ ← 4	2 0 0	w w w	\$ <u>0</u> 0	£ 02 cs	1 860 1 434 426	mm '	189
	±	#	=	#	37	3 664	1 389	331	190	-	Q	4	215	-	Q)	41	2 294	4	204
Greene County	====	####	====	####	1 229 1 130 1 72	333 676 4 920 316 548 12 208	128 973 1 715 123 863 3 395	30 172 423 29 011 738	9 445 207 8 917 321	8, 08 e	(D) - 21 038 (D)	139	50 266 (D) 46 243 (D)	62 7	(D) - 10 916 (D)	329 309 13	112 731 1 245 109 519 1 967	89 2 87	(D) 18 728
Grundy County Trenton	‡ ‡ ‡	===	===	===	8 8 8	6 656 6 137 519	1 883 1 789 94	425 407 18	256 243 13	99-	8 ² ©©	დოს	479 235 244	44 '	<u> </u>	71	2 874 2 874	44 '	828 828
Harrison CountyBethany	===	###	###	###	45 17	3 482 2 683 799	904 708 196	222 175 47	140 90 50	ωα -	<u></u>	400	\$ <u>0</u> 0	ю N Ю	≅ <u>©</u> ©	06 -	± ₹©©	44 '	328 328
Henry County	####	####	####	####	98 10 10 10 10 10 10 10 10 10 10 10 10 10	14 449 11 982 1 795 672	6 032 5 184 705 143	1 423 1 212 1 182 29	604 467 115 22	44 ' '	485	∞ to ₁ to	758 (D) (O)	ως-α	<u>9</u> 999	144	8 333 1 115 (D) 5	თაო⊷	936 768 00 00
Hickory County	=	#	=	‡	4	535	138	35	22	•	,	•	•	ო	117	2	Q)	•	•
	=	=	#	#	24	2 769	888	211	115	-	<u>Q</u>	-	<u>Q</u>	-	0	7	1 729	n	154
Fayette	===	###	###	===	45 18 18	3 648 1 914 1 734	1 183 563 620	280 129 151	212	m , w	<u> </u>	-100	£60	0	<u>0</u> 00	13	1 709 791 918	4 to t-	<u>7</u> 00
Howell County	===	===	===	###	114 85 29	14 893 11 741 3 152	4 666 3 721 945	1 187 966 221	479 377 102	40-	<u> </u>	20 120 8	1 913 1 063 850	თდო	1 474 865 609	26 8	4 461 3 432 1 029	99-	1 1 1 1 1 1 1 1 1 1
	=	#	#	=	40	4 197	1 135	240	164	ις	1 051	4	241	4	<u>Q</u>	Ξ	1 070	ო	126
Jackson County Blue Sprigs Buckrier Grandview Independence (part) A Kansas City (part) A	######	#####	######	######	4 246 129 8 87 555 3 027	1 923 089 21 543 488 19 522 119 309 1 673 051	752 652 7 704 103 7 367 43 086 658 792	181 522 1 775 23 1 717 10 584 158 191	47 839 679 16 893 3 673 39 648	71 28 55	119 184 (D) 5 355 (D)	505 11 17 17 350	148 058 1 243 198 3 473 21 886 106 318	186 6 7	213 667 1 324 1 293 8 930 197 516	1 076 40 2 1139 781	348 094 6 913 (D) 3 991 40 982 272 663	381 39 318	183 697 (D) (D) 6 727 173 546

Summary Statistics for Firms Subject to Federal Income Tax for Counties and for Places With 2,500 Inhabitants or More: 1982-Con. Table 8.

		Legal services (SIC 81)	Receipts (\$1,000)	•	8 6 5 7 7 7	4 670 3 (D) 3 165 604 (D)	3 200 252 (D) 510 510	1 5 5 6 0 0	Q	675 675	£60	86 (0, (0,	471	\$ <u>00</u>	% <u>©</u> © '	945 945	321	600
		Legal s	Num- ber		o – u · ·	28 4 4 1	0286-11	<u>+ €</u> −	2	oo '	ω αφ''''	νε.4.	4	7 9 1	rows.	, տտ	4	910-
	S	Health services, except hospitals (SIC 80, ex. 806)	Receipts (\$1,000)		7 606 1 757 13 275	41 550 2 745 37 491 783 531	20 183 5 576 2 644 880 3 476 (D)	10 240 9 567 673	586	5 (0) (0)	6 695 668 3 207 1 542 1 278	6 615 4 240 (D) 1 167 (D)	6	6 326 3 105 3 221	2 4 02 2 4 08 (D)	₹ 600	1 712	- 400
	tion group	Health except (SIC 80	Num- ber		39 51	189 - 25 1149 + 4	25 19 25 19 25 19 36	32 7	S	26 24 2	£60 . 00 c	35 4 4 8 8	r.	14 7	26 17 9	288	. 15	211
	kind-of-business or operation groups	Amusement and recreation services, including motion pictures (SIC 78, 79)	Receipts (\$1,000)		2 082 1 377 00) 7	4 (28 (36 (36 (36 (36) (36) (36) (36) (36) (3	5 803 1 531 2 (D) (D) 2 866	- 600	Q	993	960 188 (D)	28 (O, (O),	<u>0</u>	<u>66</u> '	\$600	2 <u>0</u> 0	7	<u>\$</u> 60
	ind-of-bus	Amuse recreati includi pi (SIC	Num- ber		1-2-0	28 - 22 - 4	86 - 7 - 4 - 1 - 1 - 1	2007	2	₽4−	060.14	60,4,	2	00 '	e+0'	46-	က	10 m cv
payroll	Selected k	Automotive repair, services, and garages (SIC 75)	Receipts (\$1,000)		6 0 27 800008		11 550 2 819 1 258 461 918 (D)	<u>%</u> 66	<u>0</u>	3 518 (0)(0)	4 6 6 6 6 6 7 8 8 8 8 8 8 8 8 8 8 8 8 8 8	4 6,66	520	<u>\$</u> 00	666,	2 003 2 003	253	900
ents with		Automo servic ga (SI	Num- ber		47 13 13	65 - 04 - 04 - 21	73 7 7 7 8 8 9	126	e	584	± 60 , 04	שטימט	9	10	0-F'	== ,	4	329
Establishm		Hotels, motels, and other lodging places (SIC 70)	Receipts (\$1,000)		<u>6666</u> ,	2 613 266 . (D)	178 199 199 199 199 199 199 199 199 199 19	<u>6</u> 6 '	(D)	1 137 (Ö)	1 295		<u>O</u>	999	\$ <u>0</u> 000	800	763	246 246
			Num- ber		0,	20 . 4 ± 2 8			-	£5.	r e	φ''n m m	-	-103	au	7 9 1	9	ee '
		Paid employees	for pay period including March 12 (no.)		766 135 1 674 59 296	2 996 (D) 243 2 406 104 (D) (D)	2 320 551 246 163 280 280 17	666 510 156	83	572 488 84	522 154 181 78 109	386 242 10 85 49	135	480 191 289	384 233 139 12	622 556 66	244	164 34 34
			First quarter pc/roll (\$1,000)		2 144 300 6 000 95 693	9 249 (D) 504 8 034 232 (D)	4 695 1 081 549 336 522 29 2 178	1 378 1 113 265	138	1 072 966 106	1 104 285 361 361 211 247	840 572 572 175 85	200	942 430 512	698 435 244 19	1 283 1 164 119	299	320 274 46
	Total		Annual payroll (\$1,000)		8 934 1 168 22 049 453 2 996		20 732 4 742 2 373 1 277 2 396 182 9 762	6 541 5 437 1 104	556	4 662 4 232 430	4 318 1 132 1 536 749 901	3 169 1 983 30 773 383	841	4 020 1 936 2 084	2 872 1 721 1 060 91	5 545 5 072 473	1 432	1 201 1 018 183
			Receipts (\$1,000)		23 596 2 696 49 190 1 387		62 120 13 819 7 132 4 999 7 352 626 28 192	19 191 15 773 3 418	2 039	16 565 14 487 2 078	13 828 3 764 5 103 2 328 2 633	10 430 6 008 172 2 161 2 089	2 784	10 948 5 565 5 383	8 162 4 829 2 850 483	16 469 15 246 1 223	5 843	4 164 3 425 739
			Num- ber		149 10 219 9 53	544 2 74 391 30	423 84 89 59 7 7	119 80 39	23	103 12	96 32 31 13 20	89 37 25 22	22	82 36 36	545°	109	49	95 16
		rated as or ons	Partner- ships (no.)		=====	======	######################################	===	=	===	######	=====	#	‡‡‡	====	###	#	###
ments		Unincorporated businesses or operations	Individual proprie- torships (no.)		#####		######	===	=	###	######	#####	=	###	####	###	#	###
All establish	All establishm		Receipts (\$1,000)		####	######	######	## #	=	‡ ‡‡	######	#####	‡	===	####	===	=	###
All establishments Establishments establishments establishments with payroll			Num- ber		#####	* ######	######	###	#	===	######	=====	‡	###	####	###	±	###
		Geographic area		Missouri-Con.	Jackson County — Con. Lee's Summit (part) A Oak Grove (part) A Sugar Creek (part) A Sugar Creek (part) A	Jasper County Carl Junction Carl Junction Carl Junction Jobin (part) A Webb City Balance of county	Jefferson County————————————————————————————————————	Johnson County Warrensburg Balance of county	Knox County	Laclede County Lebanon Balance of county	Lafayette County Higginsville Lexington Oak Grove (part) Δ Odessa Balance of county	Lawrence County Aurora Monett (part) A Mount Vernon Balance of county	Lewis County	Lincoln County Troy	Linn County Brookfield Marceline Balance of county	Livingston County Chillicothe Balance of county	McDonald County	Macon County

Summary Statistics for Firms Subject to Federal Income Tax for Counties and for Places With 2,500 Inhabitants or More: 1982—Con. Table 8.

[For meaning of ebbreviations and symbols, see introductory text. For explanation of terms and comperability of 1977 and 1982 censuses, see eppendix A. For information on geogrephic erees followed by A, see appendix F]

Summary Statistics for Firms Subject to Federal Income Tax for Counties and for Places With 2,500 Inhabitants or More: 1982-Con. Table 8.

For meaning of abbreviations and symbols, see introductory text. For explanation of terms and comparability of 1977 and 1982 censuses, see appendix A. For information on geographic areas followed by A, see appendix F.

Establishments with payroll	Selected kind-of-business or	Automotive repair, services, and garages (SIC 75)	Num- Receipts ber (\$1,000)		19 3 299 18 (D)	14 1 890 7 1 112 2 (D) 5 (D)	1 023 1 1 023 1 2 (D)	26 20 530 11 17 593 7 1 702 8 1 235	7 1 351 6 (D) 1 (D)	16 1 504 5 480 11 1 024	3 155	8 <u>9</u> 00	12 7 7 (D) 5 (D)	5 - 4 1 1 (D) . (D)	1 (D)	2 (D)	85 18 208 1 (D) 11 32 157 32 7 384 8 1 642 7 7 924 26 (D)	(D)	4 4 . 395
Establishment		Hotels, motels, and other lodging places (SIC 70)	Receipts (\$1,000)		2 190 (D)	5 872 5 636 (D)	\$000	10 476 (D) (D)	<u>©'</u>	2 446 (D)	<u>(</u>)	<u>66</u> '	1 293	<u> </u>	1 540	<u>0</u>	%0'0'00		245
			Num- ber		οω · ω	£11.	4-0-	7211	- '-	თო დ		,	~~.		7	~	£t . e . 97		
		Paid employees	for pay period including March 12 (no.)		1 427 1 222 205	1 328 1 108 147 73	405 159 190 56	1 825 1 015 133 677	268 144 124	1 027 153 874	101	<u>6</u> 66	700 636 64	% <u>0</u> 40	95	29	2 273 2 297 2 273 5 568 1 000	211	231 195 36
			First quarter payroll (\$1,000)		2 957 2 572 385	2 675 2 172 404 99	894 353 459 82	2 529 2 529 1 586	509 322 187	2 047 258 1 789	140	£60 8	1 572 1 469 103	558 (D) (D)	121	138	11 729 465 853 853 6 450 1 214 1 214 2 334	434	597 529 68
	Total		Annual payroll (\$1,000)		13 339 11 583 1 756	11 895 9 935 1 458 502	3 470 1 338 1 702 430	18 366 10 694 894 6 778	2 363 1 432 931	8 941 1 107 7 834	267	3 213 (D) (D)	6 114 5 679 435	2 441 1 854 (D)	670	625	50 513 2 172 3 863 27 459 5 862 1 745 9 412	1 643	2 369 2 008 361
			Receipts (\$1,000)		39 808 35 234 4 574	34 712 29 096 3 559 2 057	9 543 3 875 4 014 1 654	59 270 38 232 3 753 17 285	7 209 4 805 2 404	20 109 3 532 16 577	1 756	7 626 (D)	17 759 16 098 1 661	7 151 (D) 5 421 (D)	2 772	2 371	140 361 4 652 11 234 70 750 18 595 5 564 29 566	4 213	8 246 6 880 1 366
			Num- ber		205 188 17	173 135 16 22	252 13	183 61 104	39	94 37 57	22	10	114 97 17	59 15 15	24	22	678 17 62 322 77 39	19	50 20
		rated as or ons	Partner- ships (no.)		####	====	### #	====	===	===	=	±==	===	====	=	=	######################################	#	±==
ments		Unincorporated businesses or operations	Individual proprie- torships (no.)		####	####	====	====	===	= ==	‡	===	###	####	ŧ	=	++++++	#	‡ ‡‡
All establishments			Receipts (\$1,000)		####	####	====	====	###	###	ŧ	## #	###	====	=	=	++++++	=	###
			Num- ber		====	====	####	####	= ==	===	±	###	‡‡‡	####	ŧ	=	#######	=	###
		Geographic area		Missouri Con.	Pettis County	relps County	Pike County Bowling Green Louisiana Balance of county	Platte County Kansas City (part) Δ Riverside	olk County	Pulaski County	Putnam County	Ralls County Hannibal (part) ∆ Balance of county	Randolph County	Ray County Excelsior Springs (part) Δ. Richmond Balance of county	Reynolds County	Ripley County	St. Charles County Lake St. Louis Lake St. Louis Charlen St. Charles St. Peters St. Peters St. Peters Balance of county	St. Clair County	Ste. Genevieve County Ste. Genevieve Balance of county

Summary Statistics for Firms Subject to Federal Income Tax for Counties and for Places With 2,500 Inhabitants or More: 1982-Con. Table 8.

[For meaning of abbreviations and symbols, see introductory text. For expienation of terms and comparability of 1977 and 1982 censuses, see appendix A. For information on geographic areas followed by A, see appendix F]

		Legal services (SIC 81)	Receipts (\$1,000)		1 689 	80 466 (D) (D) (D)	1 499 (D) 59 694 (D)	\$ <u>0</u> <u>0</u> <u>6</u> <u>8</u> ,	4 6 4 <u>0</u> ,	960 936 (D)	0'000	99	1 740	2 008 838 120 120
		Legal (SIC	Num- ber		ā 5 .	376	. 52 8 52 8	∞−0°°'	404-	, , 64-	- 'e	m + + + m	יימיי	3 - 10
:	S	Health services, except hospitals (SIC 80, ex. 806)	Receipts (\$1,000)		12 446 1 022 (D) 9 078 1 439 (D)	568 856 3 604 (D) 661	(D) 7 537 24 255 28 543 4 981	60 916 2 468 4 240 3 688 600	3 245 32 577 4 165 (D) 676	3 404 21 010 4 195 2 376	2 280 1 241 7 667 627 917	11 608 39 040 90 049	845 4 253 1 071 (D)	5 747 39 328 12 641 (D) 3 965
	tion group	Health except (SIC 80	Num- ber		45 0 8 9 5 7 7 7 7 7 7 7 7 7 7 7 7 7 7 7 7 7 7	1 936 27 2 	29 78 155 28	178 12 20 20 5	121224	288 80 199	@ 0 \Q 0 @	25	2000	20 116 87 37
	Selected kind-of-business or operation groups	Amusement and recreation services, including motion pictures (SIC 78, 79)	Receipts (\$1,000)		2 202 690 589	136 297 2 130 983	(D) 2 219 4 901 5 098	8 380 (D) 559	3 831 (D) 2 697	4 519 3 909 (D) 879	<u>66666</u>	2 613	1 989 (D)	(0) 1 512 621
	ind-of-bus	Amuse recreetic includii pic (SIC	Num- ber		<u>υ</u> φ.α4ε	06 8 4 . t	, ឧឧଧ୍	<u>δ-ω4</u> ,	3 2 7	4 , 0 0 4	N−604	8 7	. , &	405,4
peyroll	Selected k	Automotive repair, services, and garages (SIC 75)	Receipts (\$1,000)		1 967 336 (D) 786 495 (D)	172 213 5 121 (D) 8 019	1 691 4 738 14 571 3 743 (D)	1 78 52 52 52	4 024 7 377 (D) 4 628	1 627 2 807 (D)	23 (5) (5) (6)	4 840 (D) 4 415 890 6 289	382 2 423 356 888 (D)	1 973 2 491 572 1 841
ents with		Automo servi ga (S)	Num- ber		<u>0</u> 4 , 1 4 4	481 13 2 7	£ ± 5 £ 4	4-4-4	840	®€044	V '-	8-460	ω∞44⊢	4,647
Establishments with peyroll		Hotels, motels, and other lodging places (SIC 70)	Receipts (\$1,000)		2 8 8 9 9 9 9 9 9 9 9 9	136 669 (D) (D)	(D) 21 465 10 670 208	6''66	.6666	''00'	' ' ' ' (Q)	@'@'@	' ' <u>(</u>) ' '	6 622 (D)
			Num- ber		ωN-ω	20,-0,	, <u>, 6</u> 46	- 1 1 - 01	, 6, -0, 0			- '0'-	11-11	4 ' 01 - 1
		Paid employees	for pay period including March 12 (no.)		1 204 129 152 613 613 134	68 705 557 244 53 570 570 49	145 1 443 2 369 6 389 789	3 064 149 677 677 388 168	1 906 1 906 477 50 (D)	571 37 1 386 594 414	1 345 67 361 83 941	1 554 17 330 37 2 354	178 193 827 101 141	828 862 1 543 259 863
			First querter payroll (\$1,000)		2 735 228 351 1 579 293 284	246 505 1 291 616 131 2 174 125	402 4 364 7 478 22 268 2 056	18 053 379 2 283 814 319	3 321 5 036 1 629 248 (D)	1 371 144 5 139 2 553 1 134	1 318 187 1 144 1 152 3 802	2 076 43 1 040 84 8 813	314 468 2388 2255 421	2 542 5 541 3 947 1 792
	Total		Annual payrolf (\$1,000)		11 824 1 039 1 406 6 602 1 486 1 291	1 030 907 5 671 2 187 2 187 9 795 9 795	1 482 18 595 30 235 91 382 8 686	71 869 1 681 9 641 3 606 1 459	13 658 20 959 7 147 887 (D)	5 207 651 21 216 10 223 4 157	5 516 709 5 148 777 14 772	9 754 172 4 295 389 38 910	1 428 2 129 9 992 1 162 1 777	11 103 24 146 16 700 2 290 7 381
			Receipts (\$1,000)		32 165 3 086 3 963 15 926 4 288 4 902	2 712 232 19 349 4 323 1 069 33 225 1 549	4 666 49 801 78 936 236 355 24 042	155 100 5 716 26 603 9 904 4 431	26 549 58 966 17 147 1 971 (D)	12 913 1 711 48 480 22 211 8 360	13 627 1 550 12 976 2 233 40 351	31 192 551 12 779 1 185 85 582	2 688 5 995 22 616 3 067 5 412	28 347 43 946 41 437 5 057 20 160
			Num- ber		767 38 38 31 31	6 531 22 22 8 50 17	27 167 193 701 116	349 103 73 23	103 274 41 41 16 82	61 7 225 90 41	55 15 43 11	114 29 9 221	13 111 20 17	69 133 242 18 135
		preted ses or ons	Partner- ships (no.)		######################################	######	####	± = ===	=====	######	=====	=====	=====	#####
hments		Unincorporeted businesses or operations	Individuel proprie- torships (no.)		######	######	#####	######################################	#####	=====	=====	=====	#####	=====
All esteblishments			Receipts (\$1,000)		######	######	####	+ ++++	#####	#####	#####	#####	#####	#####
			Num- ber		#### ##	======	#####	#####	#####	#### #	#####	######################################	#####	#####
	_	Geographic area		Missouri-Con.	St. Francois County	St. Louis County Ballwin Ballwin Beliefonteine Neighbors Bel-Ridge Berkeley Bleck Jack	Breckenridge Hills Brentwood Bridgeton Cleyton Crestwood	Creve Coeur Dellwood Des Peres Ellisville Eureka	Ferguson Florisant Florisant Frontenac Glendale Hazelwood	Jennings Kinloch Kirwodd Ladue Menchester	Maplewood Moline Acres Northwood Northwoods Olivette	Overland Pacific (part) A Pecific (part) A Pegedale Pine Lewn Richmond Heights Pine Lewn Pine Pine Pine Pine Pine Pine Pine Pin	Riverview Rock Hill St. Ann St. John Shrewsbury	Sunset Hills Town and Country University City Valley Park Webster Groves

Summary Statistics for Firms Subject to Federal Income Tax for Counties and for Places With 2,500 Inhabitants or More: 1982-Con. Table 8.

[For meaning of abbreviations and symbols, see introductory text. For explanation of terms and comparability of 1977 and 1982 censuses, see appendix A. For information on geographic areas followed by A, see appendix F]

		All establishments	nments								Establishments with payroll	nts with pa	yroll						
							Total						Selected kin	nd-of-busir	kind-of-business or operation groups	tion group	s		
Geographic area			Unincorporated businesses or operations	orated ses or ons					Paid employees	Hotels and lodgin (Sk	Hotels, motels, and other lodging places (SIC 70)	Automotive repair, services, and garages (SIC 75)		Amusen recreation including picti	Amusement and recreation services, including motion pictures (SIC 78, 79)	Health except (SIC 80)	Health services, except hospitals (SIC 80, ex. 806)	Legal (SIC	Legal services (SIC 81)
	Num- ber	Receipts (\$1,000)	Individual proprie- torships (no.)	Partner- ships (no.)	Num- ber	Receipts (\$1,000)	Annual payroll (\$1,000)	First quarter payroll (\$1,000)	for pay period including March 12 (no.)	Num- ber	Receipts (\$1,000)	Num- ber	Receipts (\$1,000)	Num- ber	Receipts (\$1,000)	Num- ber	Receipts (\$1,000)	Num- ber	Receipts (\$1,000)
Missouri – Con.																			
St. Louis County—Con. Woellston Terrace——— Balance of county————	###	###	===	###	11 27 2 208	2 225 15 351 (D)	6 072 (D)	1 534 (D)	74 655 (D)	. 7-6	7 771 52 485	9 - 181	1 525 (D) 56 030	128	71 167	1 5 574	(D) 2 260 215 809	42	6 316
St. Louis (IC)	#	‡	#	#	2 397	1 217 586	478 375	112 313	31 413	36	66 466	307	130 793	9/	49 106	545	142 689	288	146 939
Saline County Marshall Balance of county	###	‡ ‡ ‡	===	‡ ‡‡	98 74 24	12 917 9 942 2 975	3 834 3 002 832	869 684 185	465 361 104	ω ω'	<u>6</u> 6'	0.00-	600	4-0	<u> </u>	21 ₈	4 250 3 325 925	σω-	£ <u>6</u> 0
Schuyler County	=	±	=	#	F	813	346	82	33	2	<u>O</u>	-	<u>Q</u>	•	•	2	(a)	•	٠
Scotland County	‡	=	#	‡	22	1 509	421	94	02	-	0	၈	<u>0</u>	-	<u>Q</u>	သ	909	2	0
Scott County	#### #	######	#####	=====	192 7 141 1 31	38 256 1 085 573 30 912 5 686	11 878 258 189 10 015	2 578 81 56 2 091 350	1 205 32 42 981 150	7 ' ' ' 60	4 616 (D)	ដែលជិត	2 271 (D) 1 600 465	ω''ω'	1 198	14 , 66 4	14 595 571 (D) 13 207 (D)	8	€ 2 100,00,00 10,00,00
Shannon County	#	‡	#	#	20	2 531	897	202	105	2	0	-	0	9	292	လ	0	-	0
Shelby County	#	#	#	=	21	1 646	327	80	48	-	0	4	433	-	<u>O</u>	2	185	ო	0
Stoddard County	== =	###	###	## #	115 75 40	20 486 16 098 4 388	8 364 6 716 1 648	3 324 2 947 377	1 990 1 784 206	-103	% (<u>0</u> 0	±2.0	779 453 326	mm '	386 386	35 11	10 898 8 272 2 626	3 0 6	1 091 130
Stone County	‡	±	=	‡	22	14 004	5 334	940	440	15	1 823	က	397	7	<u>O</u>	7	<u>Q</u>	4	266
Sullivan County	‡	±	=	‡	4	3 319	1 223	321	158	-	Q	က	<u>Q</u>	•	•	က	0	7	<u>Q</u>
Taney County Branson Balance of county	###	## #	±==	== =	225 85 140	41 641 16 713 24 928	12 440 4 641 7 799	2 287 941 1 346	1 415 466 949	888	20 247 8 339 11 908	±95	1 343 556 787	37 15 22	10 075 1 936 8 139	27 14 13	5 750 3 526 2 224	თოდ	% (C) (C)
Texas County Mountain Grove (parl) A Balance of county	±==	‡ ‡‡	## #	## #	59 - 59	8 132 8 132	1 916	389	169	- '-	ê'ê	ਨ , ਨ	3 666	0,0	@'@	9 . 16	2 473 2 473	0 ' 0	238
Vernon County	‡‡‡	###	###	###	74 65 9	10 745 9 924 821	3 478 3 317 161	829 807 22	370 359 11	44 '	<u>6</u> 6 '	σ∞-	2 2 2 2 0 0	1 × 4	936 530 406	55 .	4 592 4 592	99'	1 224 1 224
Warren County	###	###	===	===	3000	10 482 7 889 2 593	1 771 1 218 553	406 266 140	250 170 80	904	<u> </u>	V-1-9	8,00	4 - 0	7500	500	2 076 1 648 428	001	<u>66</u> '
Washington CountyBalance of county	= ==	###	## #	###	36 27 9	11 247 10 619 628	2 287 2 060 227	560 492 68	186 156 30	400	<u> 5</u> 00	2	<u> </u>	0	666	0 × E	1 946 1 524 422	00'	<u>66</u> '
Wayne County	‡	‡	#	#	26	4 665	1 480	345	188	2	471	4	<u>Q</u>	4	0	ß	2 035	0	<u>0</u>
Webster County	###	±==	±==	###	28 28	4 598 1 757 2 841	1 179 495 684	235 115 120	164 83		1 1 1	mm '	191	ოიო	1 745	51884	785 512 273	4 to to	6 <u>0</u> 0
	#	=	#	‡	Ξ	443	131	58	21	•	•	-	<u>O</u>	•	•	2	<u>@</u>	2	<u>@</u>
Wright County Mountain Grove (part) Δ Balance of county	###	###	== =	===	53 33 25 32	6 840 3 912 2 928	2 477 1 167 1 310	609 286 323	299 151 148	'	<u>66</u> '	5/8	<u>%</u> 66	040	<u>6</u> 66	စ် ဧ ဧ	3 956 1 859 2 097	ν 4ω	473 288 185

Table 9. Counties Ranked by Volume of Receipts of Firms Subject to Federal Income Tax: 1982

[includes only establishments with peyroll. For meaning of abbreviations and symbols, see introductory text. For explenetion of terms and comparebility of 1977 and 1982 censuses, see appendix A. For information on geographic erees followed by Δ, see eppendix F]

			Cumula	tive				Cumula	tive
Geographic eree				Percent	Geogrephic area			-	Percent
	Rank ¹	Receipts (\$1,000)	Receipts (\$1,000)	of Stete total		Rank ¹	Receipts (\$1,000)	Receipts (\$1,000)	of State total
Missouri	(X)	8 159 869	8 159 869	100.0	Missouri – Con.				
St. Louis	1	2 712 232	2 712 232	33.2	LinnTexas	56 57	8 162 8 132	7 943 470 7 951 602 7 959 228	97.3 97.4
JecksonSt. Louis (IC)	2	1 923 089 1 217 586	4 635 321 5 852 907	56.8 71.7	Pemiscot	58	7 626 7 626	7 951 602	97.5
Greene	4 5	333 676 189 586	6 186 583 6 376 169	75.8 78.1	RallsBetes	59 60	7 428	7 966 854 7 974 282	97.6 97.7
					Polk	61 62	7 209 7 151	7 981 491 7 988 642	97.8 97.9
BooneSt. Charles	6 7 8	142 293 140 361	6 518 462 6 658 823	79.9 81.6	Wright	63 64	6 840 6 656	7 995 482 8 002 138	98.0 98.1
Buchenan Jasper	9	100 606 99 742	6 759 429 6 859 171	82.8 84.1	Mississippi	65	6 220	8 008 358	98.1
Cape Girardeau	10	94 321	6 953 492	85.2	New Madrid	66 67	6 170 5 896	8 014 528 8 020 424	98.2 98.3
Cole Jefferson	11 12	72 390 62 120	7 025 882 7 088 002	86.1 86.9	McDonald	68	5 843 5 807	8 026 267 8 032 074	98.4 98.4
Platte Butler	13 14	59 270 45 868	7 147 272 7 193 140	87.6 88.2	Montgomery	69 70	5 199	8 037 273	98.5
Taney	15	41 641	7 234 781	88.7	Carter	71 72	5 185 5 013	8 042 458 8 047 471	98.6 98.6
Franklin Pettis	16 17	40 746 39 808	7 275 527 7 315 335	89.2 89.7	Wayne	73 74 75	4 665 4 598	8 052 136 8 056 734	98.7 98.7
ScottPhelps	18	38 256 34 712	7 353 591 7 388 303	90.1 90.5	St. Clair		4 213	8 060 947	98.8
St. Francois	20	32 165	7 420 468	90.9	Iron Macon	76 77	4 197 4 164	8 065 144 8 069 308	98.8 98.9
Carnden	21	26 852	7 447 320	91.3 91.6	Moniteau	78 79	3 770 3 738	8 073 078 8 076 816	98.9 99.0
MarionNewton	22 23 24	25 190 23 138 20 486	7 472 510 7 495 648 7 516 134	91.9 92.1	Gasconade	80	3 693	8 080 509	99.0
StoddardPulaski	25 25	20 109	7 536 243	92.1	Gentry	81 82	3 664 3 648	8 084 173 8 087 821	99.1 99.1
Audrain	26	19 593	7 555 836	92.6	Atchison Douglas	83 84 85	3 631 3 618	8 091 452 8 095 070	99.2 99.2
JohnsonAdair	27 28	19 191 18 652	7 575 027 7 593 679	92.8 93.1	Harrison	86	3 482 3 358	8 098 552 8 101 910	99.2 99.3
Randolph Dunklin	29 30	17 759 17 513	7 611 438 7 628 951	93.3 93.5	Dallas Sullivan	87 88	3 353 3 319	8 105 263 8 108 582	99.3 99.4
Barry	31	17 018	7 645 969	93.7	Benton	89 90	3 173 3 167	8 111 755 8 114 922	99.4 99.4
Laclede	32 33	16 565 16 469	7 645 969 7 662 534 7 679 003	93.9 94.1	Caldwell	91	2 951	8 117 873	99.5
CallawayCass	34 35	15 902 15 658	7 694 905 7 710 563	94.3 94.5	Oregon	92 93	2 799 2 784	8 120 672 8 123 456	99.5 99.6
					Reynolds	94 95	2 772 2 769	8 126 228 8 128 997	99.6 99.6
Miller Howell Henry	36 37 38	14 976 14 893 14 449	7 725 539 7 740 432 7 754 881	94.7 94.9 95.0	Shannon	96	2 531	8 131 528	99.7
Stone	38 39 40	14 004	7 768 885	95.2	Monroe	97 98	2 442 2 371	8 133 970 8 136 341	99.7 99.7
Lafayette		13 828	7 782 713	95.4	KnoxCedar	99 100	2 039 1 930	8 138 380 8 140 310	99.7 99.8
Saline Nodaway	41 42	12 917 12 041	7 795 630 7 807 671	95.5 95.7	Osage	101	1 828	8 142 138	99.8
Clinton Washington	43 44	11 416 11 247	7 819 087 7 830 334	95.8 96.0	Bollinger	102 103	1 819 1 756	8 143 957 8 145 713	99.8 99.8
Lincoln	45	10 948	7 841 282	96.1	PutnamClark	104 105	1 756 1 752	8 147 469 8 149 221	99.8 99.9
Verrion	46 47	10 745 10 482	7 852 027 7 862 509	96.2 96.4	Shelby	106	1 646	8 150 867	99.9
LawrencePike	48 49	10 430 9 543	7 872 939 7 882 482	96.5 96.6	Scotland	107 108	1 509 1 470	8 152 376 8 153 846	99.9 99.9
Morgan	50	9 397	7 891 879	96.7	Maries Ozark	109 110	1 260 1 096	8 155 106 8 156 202	99.9 100.0
BartonCooper	51 52	9 291 9 204	7 901 170 7 910 374	96.8 96.9	Mercer	111 112	1 034 842	8 157 236 8 158 078	100.0 100.0
Dent Perry	53 54 55	8 415 8 273	7 918 789 7 927 062	97.0 97.1	Schuyler	113	813 535	8 158 891 8 159 426	100.0
Ste. Genevieve	55	8 246	7 935 308	97.2	Worth	115	443	8 159 869	100.0

¹Counties with suppressed receipts (if applicable) are listed at end of table rather than by rank to avoid disclosing data for individual companies.

Table 10. Places With 2,500 Inhabitants or More Ranked by Volume of Receipts of Firms Subject to Federal Income Tax: 1982

[Includes only establishments with payroll. For meaning of abbreviations and symbols, see introductory text. For explanation of terms and comparability of 1977 and 1982 censuses, see appendix A. For information on geographic areas followed by A. see appendix FI

			Cumula	ntive				Cumula	tive
Geographic area	Rank ¹	Receipts (\$1,000)	Receipts (\$1,000)	Percent of State total	Geographic area	Rank ¹	Receipts (\$1,000)	Receipts (\$1,000)	Percent of State total
Missouri	(X)	8 159 869	8 159 869	100.0	Missouri-Con.				
Kansas City St. Louis (IC) Springfield Clayton Creve Coeur	1 2 3 4 5	1 756 351 1 217 586 316 548 236 355 155 100	1 756 351 2 973 937 3 290 485 3 526 840 3 681 940	21.5 36.4 40.3 43.2 45.1	Cameron Ste. Genevieve Salem Jackson Harrisonville	81 82 83 84 85	6 945 6 880 6 812 6 376 6 310	5 918 166 5 925 046 5 931 858 5 938 234 5 944 544	72.5 72.6 72.7 72.8 72.9
Columbia Independence St. Joseph Joplin Independence Independence St. Joseph Independence Indepe	6 7 8 9 10	132 375 119 309 98 886 93 686 85 582	3 814 315 3 933 624 4 032 510 4 126 196 4 211 778	46.7 48.2 49.4 50.6 51.6	Monett Trenton Malden Aurora Rock Hill	86 87 88 89 90	6 283 6 137 6 119 6 008 5 995	5 950 827 5 956 964 5 963 083 5 969 091 5 975 086	72.9 73.0 73.1 73.2 73.2
Bridgeton	11 12 13 14 15	78 936 75 481 73 710 70 750 67 006	4 290 714 4 366 195 4 439 905 4 510 655 4 577 661	52.6 53.5 54.4 55.3 56.1	Butler	91 92 93 94 95	5 980 5 716 5 672 5 607 5 565	5 981 066 5 986 782 5 992 454 5 998 061 6 003 626	73.3 73.4 73.4 73.5 73.6
Florissant	16 17 18 19 20	58 966 49 801 49 190 48 480 44 404	4 636 627 4 686 428 4 735 618 4 784 098 4 828 502	56.8 57.4 58.0 58.6 59.2	Wentzville	96 97 98 99 100	5 564 5 421 5 412 5 103 5 057	6 009 190 6 014 611 6 020 023 6 025 126 6 030 183	73.6 73.7 73.8 73.8 73.9
Town and Country	21 22 23 24 25	43 946 41 437 40 351 35 234 34 481	4 872 448 4 913 885 4 954 236 4 989 470 5 023 951	59.7 60.2 60.7 61.1 61.6	De Soto	101 102 103 104 105	4 999 4 920 4 848 4 829 4 805	6 035 182 6 040 102 6 044 950 6 049 779 6 054 584	74.0 74.0 74.1 74.1 74.2
Berkeley	26 27 28 29 30	33 225 31 192 31 181 29 096 28 819	5 057 176 5 088 368 5 119 549 5 148 645 5 177 464	62.0 62.4 62.7 63.1 63.5	Sullivan	106 107 108 109 110	4 681 4 666 4 652 4 431 4 418	6 059 265 6 063 931 6 068 583 6 073 014 6 077 432	74.3 74.3 74.4 74.4 74.5
Sunset Hills	31 32 33 34 35	28 347 26 603 26 549 24 042 23 596	5 205 811 5 232 414 5 258 963 5 283 005 5 306 601	63.8 64.1 64.4 64.7 65.0	Charleston Bellefontaine Neighbors Flat River Louisiana Desloge	111 112 113 114 115	4 413 4 323 4 288 4 014 3 963	6 081 845 6 086 168 6 090 456 6 094 470 6 098 433	74.5 74.6 74.6 74.7 74.7
St. Ann	36 37 38 39 40	22 616 22 211 21 607 21 543 20 160	5 329 217 5 351 428 5 373 035 5 394 578 5 414 738	65.3 65.6 65.8 66.1 66.4	Mountain Grove Δ	116 117 118 119 120	3 912 3 875 3 764 3 753 3 559	6 102 345 6 106 220 6 109 984 6 113 737 6 117 296	74.8 74.8 74.9 74.9 75.0
Grandview	41 42 43 44 45	19 522 19 349 18 595 17 520 17 233	5 434 260 5 453 609 5 472 204 5 489 724 5 506 957	66.6 66.8 67.1 67.3 67.5	Waynesville	121 122 123 124 125	3 532 3 425 3 187 3 086 3 067	6 120 828 6 124 253 6 127 440 6 130 526 6 133 593	75.0 75.1 75.1 75.1 75.2
Frontenac Branson Dexter Moberly Farmington	46 47 48 49 50	17 147 16 713 16 098 16 098 15 926	5 524 104 5 540 817 5 556 915 5 573 013 5 588 939	67.7 67.9 68.1 68.3 68.5	Ava Marceline Pacific Ozark Oak Grove	126 127 128 129 130	2 962 2 850 2 795 2 743 2 696	6 136 555 6 139 405 6 142 200 6 144 943 6 147 639	75.2 75.2 75.3 75.3 75.3
Warrensburg	51 52 53 54 55	15 773 15 351 15 246 14 487 13 819	5 604 712 5 620 063 5 635 309 5 649 796 5 663 615	68.7 68.9 69.1 69.2 69.4	Riverview	131 132 133 134 135	2 688 2 683 2 609 2 328 2 245	6 150 327 6 153 010 6 155 619 6 157 947 6 160 192	75.4 75.4 75.4 75.5 75.5
Maplewood Normandy Jennings	56 57 58 59 60	13 627 12 976 12 913 12 779 11 982	5 677 242 5 690 218 5 703 131 5 715 910 5 727 892	69.6 69.7 69.9 70.0 70.2	Northwoods Wellston California Mount Vernon Savannah	136 137 138 139 140	2 233 2 225 2 218 2 161 2 073	6 162 425 6 164 650 6 166 868 6 169 029 6 171 102	75.5 75.5 75.6 75.6 75.6
West Plains O'Fallon Excelsior Springs Potosi Marshall	61 62 63 64 65	11 741 11 234 10 681 10 619 9 942	5 739 633 5 750 867 5 761 548 5 772 167 5 782 109	70.3 70.5 70.6 70.7 70.9	Glendale	141 142 143 144 145	1 971 1 914 1 815 1 795 1 757	6 173 073 6 174 987 6 176 802 6 178 597 6 180 354	75.7 75.7 75.7 75.7 75.7
Maryville Nevada Ellisville Kennett Neosho	66 67 68 69 70	9 926 9 924 9 904 9 246 8 967	5 792 035 5 801 959 5 811 863 5 821 109 5 830 076	71.0 71.1 71.2 71.3 71.4	KinlochSt. Clair	146 147 148 149 150	1 711 1 652 1 558 1 550 1 549	6 182 065 6 183 717 6 185 275 6 186 825 6 188 374	75.8 75.8 75.8 75.8 75.8 75.8
Eldon	71 72 73 74 75	8 615 8 569 8 360 8 344 8 316	5 838 691 5 847 260 5 855 620 5 863 964 5 872 280	71.6 71.7 71.8 71.9 72.0	Palmyra Portageville Sugar Creek New Madrid El Dorado Springs	151 152 153 154 155	1 451 1 412 1 387 1 296 1 219	6 189 825 6 191 237 6 192 624 6 193 920 6 195 139	75.9 75.9 75.9 75.9 75.9
UnionCarthageWarrentonCrystal City	76 77 78 79 80	8 302 8 266 7 889 7 352 7 132	5 880 582 5 888 848 5 896 737 5 904 089 5 911 221	72.1 72.2 72.3 72.4 72.4	Pine Lawn Raymore Chaffee Bel-Ridge Vandalia	156 157 158 159 160	1 185 1 140 1 085 1 069 1 054	6 196 324 6 197 464 6 198 549 6 199 618 6 200 672	75.9 76.0 76.0 76.0 76.0


See footnotes at end of table.

Table 10. Places With 2,500 Inhabitants or More Ranked by Volume of Receipts of Firms Subject to Federal Income Tax: 1982—Con.

[includes only establishments with payroll. For meaning of abbreviations and symbols, see introductory text. For explanation of terms and comparability of 1977 and 1982 censuses, see appendix A. For information on geographic areas followed by Δ, see appendix F]

			Cumula	tive				Cumula	tive
Geographic area	Rank ¹	Receipts (\$1,000)	Receipts (\$1,000)		Geographic area	Rank ¹	Receipts (\$1,000)	Receipts (\$1,000)	Percent of State total
Missouri-Con.					Missouri – Con.				
Pleasant Hill East Prairie Pevely	161 162 163	941 940 626	6 201 613 6 202 553 6 203 179	76.0 76.0 76.0	NixaCarl Junction	167	329	6 205 148	76.0 (X)
Holts Summit Scott City Buckner	164 165 166	579 573 488	6 203 758 6 204 331 6 204 819	76.0 76.0	Fredericktown Hazelwood Kirksville	8888	0000	8888	× × × × × × × × × × × × × × × × × × ×

¹Places with suppressed receipts (if applicable) are listed at end of table rather than by rank to avoid disclosing data for individual companies.



APPENDIX A. General Explanation

CENSUS COVERAGE AND METHODOLOGY

Structure and method of enumeration—Firms in the 1982 Census of Service Industries were divided into the nonmail universe and mail universe. The coverage and the method of obtaining census information from each follow:

1. The nonmail universe consists of selected small employers, i.e., single-establishment firms with payroll below a specified cutoff. (The term "employers" refers to firms with one or more paid employees at any time during 1982 as shown in the active administrative records of other Federal agencies, whether or not they were subject to payment of Federal Insurance Contributions Act (FICA) taxes.) Although the cutoff varied by kind of business, small employers generally were firms with one to four employees; they represented about 10 percent of total receipts of establishments covered in the census.

Data on receipts, payroll, and employment for employer firms below the cutoff were derived or estimated from administrative records of other Federal agencies, except for a 10-percent sample of small employer firms in classifications for which specialized data requirements precluded reliance solely on administrative records sources.

- 2. The mail universe consists of firms for which information was obtained basically by means of a mail canvass and includes:
 - a. Large employers, i.e., all employer firms above the size cutoff referred to in section 1. above. Within this category, a report of company organization is conducted periodically to identify firms which operated establishments at more than one location and to obtain information on payroll and mid-March employment at each location. The 1981 Report of Company Organization was used as a coverage check in the census. In the census mailing package containing the appropriate 1982 questionnaires, multiestablishment firms also were sent a form to use in updating the list of establishments with those opened since 1981.
 - b. The 10-percent sample of small employer firms in classifications for which specialized data requirements precluded reliance solely on administrative records sources (see section 1 above). These were sent the census mailing packages containing the appropriate 1982 questionnaire.

Method of classifying kinds of business—The service industries classifications for all establishments were based on the Standard Industrial Classification (SIC) Manual.¹ However, the method of assigning these classifications, and the level of detail at which establishments were classified, differed between the non-mail and mail universes as follows:

The nonmail universe was classified on the basis
of the most current census kind-of-business
classification available from one of the Bureau's current sample surveys or the 1977 census. Otherwise,
the classification was obtained from the administrative records of other Federal agencies.

If the census or administrative record classification proved inadequate (none corresponded to a 1982 census classification in the detail required for employers), the firm was sent a brief inquiry requesting information necessary to assign a 1982 census kind-of-business code.

 Establishments in the mail universe were classified on the basis of their self-designation, answers to questions on receipts by type of service provided, and other special inquiries.

COMPARABILITY OF THE 1977 AND 1982 CENSUSES

The 1977 and 1982 censuses were conducted under similar conditions and procedures except for the following:

Geographic areas — The boundaries of a number of areas for which data are shown in the 1982 census are not the same as in the 1977 census because of annexations, other boundary changes, redefinitions of SMSA's, and changes in qualifying criteria since 1977.

In 1977, separate data were published for certain census-defined, unincorporated places with 25,000 inhabitants or more. For 1982, data for census-defined, unincorporated places are no longer shown separately, but are included as part of the "remainder of county" statistics. In addition, improved methods, used in the 1982 census for determining the proper geographic areas into which businesses are tabulated within a given county, resulted in a number of businesses that were not tabulated as part of the "remainder of county" statistics in previous censuses being included within the "remainder of county" for 1982.

¹Standard Industrial Classification Manual: 1972. For sale by Superintendent of Documents, U.S. Government Printing Office, Washington, D.C. 20402. Stock No. 041-001-00066-6. 1977 Supplement, Stock No. 003-005-00176-0.

In 1977, special economic urban areas (see Geographic Areas Covered in introductory text) in New England qualified for separate publication if they had an urban population of at least 2,500 and a total population of at least 10,000. For 1982, the urban population requirement has been eliminated, and the area must have a population of 10,000 to qualify for separate publication.

Nonemployer firms—In 1977 and prior censuses, the combined data for all establishments (nonemployer firms plus establishments of employer firms) were presented for selected kind-of-business classifications, including all 2-digit major industry groups. For these censuses, data for nonemployer firms were obtained from administrative records of the Internal Revenue Service (IRS) based on business tax returns. For 1982, data for nonemployers and the combined data for all establishments are not available. These data could not be published as planned because many businesses were miscoded by the IRS into various miscellaneous categories rather than in the specific kinds of business. As a result, when the IRS supplied the Bureau of the Census with the kind-of-business codes derived from information reported for 1982 by businesses on IRS form 1040, Schedule C, the Bureau found that there were proportionately far more businesses classified in miscellaneous categories for 1982 than for 1977. The Bureau of the Census and the IRS are taking steps to ensure that data can be published for all establishments by kind of business in the 1987 and subsequent censuses.

Scope—In the 1977 Census of Service Industries, data were presented in the Geographic Area Series of reports in two separate segments. One segment was comprised of establishments of firms subject to Federal income tax and classified in industries covered in censuses prior to 1977.2 The second segment was comprised of two sections. One section included establishments of firms which were subject to Federal income tax but classified in industries which were not covered in the censuses prior to 1977.3 Also included in this section was arrangement of passenger transportation (SIC 4722). The other section included all firms that were exempt from Federal income tax under provisions of section 501 or 521 of the Internal Revenue Code.⁴ Establishments of firms subject to Federal income tax were tabulated separately from those exempt from Federal income tax. The 1982 Census of Service Industries eliminates this segmentation. However, the taxable/tax-exempt distinction is maintained.

Some industries covered in the 1977 census were not covered for 1982: SIC's 806, 821, 822, 863, and 865. SIC 4722, which was included in the 1977 Census of Service Industries, is now published as part of the 1982 report, Selected Statistics for Transportation Industries, part of the 1982 Census of Transportation.

Federal income tax status/kind-of-business combinations—In the 1977 Census of Service Industries, firms were classified based on Federal income tax filing requirements. This classification was based primarily upon the response to an inquiry on the census questionnaire. Establishments which indicated that all or part of their income was exempt from Federal income tax under provision of section 501 or 521 of the IRS code were classified as tax-exempt; establishments indicating no such exemption were classified as taxable. For establishments in the nonmail universe, the tax status classification was based upon the type of tax return filed by the firm or organization.

For the most part, in 1977, establishments were grouped for publication according to their tax status. However, a few kinds of business⁵ were assumed to be exempt from Federal income tax, and were tabulated with the tax-exempt category. Establishments of firms that were exempt from Federal income tax, but which were in a kind of business not generally expected to be exempt, were tabulated in a miscellaneous kind-of-business category.

For the 1982 census, the same kinds of business⁵ are definitionally considered exempt from Federal income tax, certain kinds of business⁶ are tabulated according to their tax status, and the remaining kinds of business are definitionally considered subject to Federal income tax. The miscellaneous kind-of-business category of firms exempt from Federal income tax has been eliminated.

Volume measure—For 1982, as in previous censuses, the basic dollar volume measure for firms subject to Federal income tax is receipts; however, for 1982 the basic dollar volume measure for the tax-exempt category is revenue. For 1977, expenses was used as the basic measure. For 1982, expenses data are shown in table 2 for comparison to 1977. (See definitions of receipts, revenue, and expenses in the Explanation of Terms section below.)

EXPLANATION OF TERMS

Establishments—An establishment is a single physical location at which business is conducted. It is not necessarily identical with a company or enterprise, which may consist of one establishment or more. Statistics for service industries represent a summary of reports for individual establishments rather than companies. For cases where a census report was received, separate information was obtained for each location where business was conducted. When administrative records of other Federal agencies were used instead of a census report, no information was available on the number of locations operated. Estimates of this number were derived from a sample and will be provided in the service industries report, Miscellaneous Subjects (SC82-I-4). Each census report was tabulated according to the physical location at which

²SIC's 701; 703; 72; 73; 75; 76; 78; 79; 8072; 81; 891.

³SIC's 702; 704; 80 ex. 8072; 82; 83; 89 ex. 891.

[&]quot;SIC's 4722; 84; 86 ex. 866; and other SIC's also mentioned in footnotes 2 and 3.

⁵SIC's 84; 86 ex. 866; 8111 pt..

⁶7011 pt., 7032, 7041, 7391, 7392, 7397, 7922, 7929, 7997, 7999 pt., 8051, 8059, 8081, 8091, 82, 83, and 8922.

the business was conducted. The count of establishments in this publication represents the number in business at the end of the year.

A comparison of the number of establishments in business at the end of the year versus the number active any time during the year for the United States as a whole is presented by kind-of-business group in appendix G of the United States Summary report included as part of this series.

When two activities or more were carried on at a single location under a single ownership, all activities generally were grouped together as a single establishment. The entire establishment was classified on the basis of its major activity and all data for it were included in that classification. However, when distinct and separate economic activities (for which different industry classification codes were appropriate) were conducted under the same ownership at a single location, and when conditions prescribed by the SIC manual for recognizing the existence of more than one establishment were met, separate establishment reports for each of the different activities were obtained in the census.

Leased service departments (separately owned businesses operated as departments or concessions of another service establishment or of a retail business under another ownership, such as a separately owned shoe shine parlor in a barber shop or a beauty salon in a department store) are treated as separate service establishments for census purposes. Leased retail departments located in service establishments (e.g., a gift shop located in a hotel) are considered separate retail establishments.

Firms—A firm is a business organization or entity consisting of one domestic establishment (location) or more under common ownership or control. For economic census purposes, the terms "firm" and "company" are synonymous.

Receipts (Basic dollar volume measure for service establishments of firms subject to Federal income tax)—Includes receipts from customers or clients for services rendered, from the use of facilities, and from merchandise sold during 1982 whether or not payment was received in 1982, except for health practitioners, legal services, and architectural, engineering and surveying services, which reported on a cash basis (payments received in 1982 regardless of when services were rendered). Gasoline, liquor, tobacco, and other excise taxes, which are paid by the manufacturer or wholesaler and included in the cost of goods purchased, are also included.

Receipts are net after deductions for refunds and allowances for merchandise returned by customers. Receipts do not include sales, occupancy, admissions, or other taxes collected from customers and remitted directly by the firm to a local, State, or Federal tax agency; nor do they include nonoperating income from such sources as interest, investments, or sale or rental of real estate.

Receipts in this report do not include service receipts of manufacturers, wholesalers, retail establishments, or other businesses whose primary activity is other than service. They do, however, include receipts other than

from services rendered (e.g., sale of merchandise to individuals or other businesses) by establishments primarily engaged in performing services and classified in the service industries.

Although the count of establishments in this report represents the number in business at the end of the year, the receipts figures include receipts of all establishments in business at any time during the year.

Revenue (Basic dollar volume measure for firms exempt from Federal income tax)—Includes revenue from customers or clients for services rendered and merchandise sold during 1982 whether or not payment was received in 1982. Also included are income from interest, dividends, gross contributions, gifts, and grants (whether or not restricted for use in operations), rents, royalties, dues and assessments from members and affiliates, and net receipts from fundraising activities. Receipts from taxable business activities, as well as tax-exempt activities, are included.

Revenue does not include sales, admissions, and other taxes collected by the organization from customers or clients and paid directly to a local, State, or Federal tax agency; income from the sale of real estate, investments, or other assets; receipts of separately operated departments, concessions, etc., which are leased to others; and amounts transferred to operating funds from capital or reserve funds.

Expenses—Expenses include payroll, employee benefits, interest and rent, taxes, cost of supplies used for operation, depreciation expense, fees paid for fundraising, and other expenses charged to operations during 1982.

Expenses in this report exclude outlays for purchase of real estate; construction and all other capital improvements; funds invested; assessments or dues paid to the parent or other chapters of the same organization; and, for fundraising organizations, funds transferred to charities and other organizations.

Annual payroll—Payroll includes all forms of compensation such as salaries, wages, commissions, bonuses, vacation allowances, sick-leave pay, and the value of payments in kind (e.g., free meals and lodgings), paid during the year to all employees. Tips and gratuities received by employees from patrons and reported to employers are included. For corporations, it includes amounts paid to officers and executives; for unincorporated businesses, it does not include profit or other compensation of proprietors or partners. Payroll is reported before deductions for social security, income tax, insurance, union dues, etc. This definition of payroll is the same as that used by the Internal Revenue Service on form 941.

First quarter payroll—This item consists of payroll, as defined above, paid to persons employed at any time during the quarter January to March 1982.

Paid employees for pay period including March 12—Paid employees consist of the full-time and part-time employees, including salaried officers and executives of

corporations, who were on the payroll in the pay period including March 12. Included are employees on paid sick leave, paid holidays, and paid vacations; not included are proprietors and partners of unincorporated businesses. The definition of paid employees is the same as that used on IRS form 941.

Legal form of organization—The legal form of organization for firms in the mail universe was based on the response to the organization status inquiry on the various census forms. The legal form of organization of nonmail firms was generally based on administrative records of other Federal agencies.

Limited data are published in this series of reports for individual proprietorships and partnerships. A later service industries report, Establishment and Firm Size (Including Legal Form of Organization), SC82-I-1, will present data by the following legal forms of organization for firms subject to Federal income taxes:

- 1. Corporations.
- 2. Individual proprietorships.
- 3. Partnerships.
- 4. Other.

Auxiliary establishments—Each company included in this census was asked to identify and report separately auxiliary locations whose primary functions were to manage, administer, service, or support the activities of the other establishments of the company. Data for auxiliaries which primarily support service establishments are presented for selected industrial classifications in tables included in the United States Summary report of this series. Data for auxiliaries are presented for more detailed industry breakdowns in a subsequent report issued as part of the 1982 Enterprise Statistics reports.

KIND-OF-BUSINESS CLASSIFICATIONS

Services, as defined in the 1972 SIC manual, include establishments primarily engaged in rendering a wide variety of services to individuals and business establishments.

Establishments covered by the census were assigned kind-of-business classifications according to the industry classifications defined in the 1972 SIC manual. When a more detailed classification than defined in the SIC manual was needed, additional kinds of business were identified within an SIC industry.

Some of the kind-of-business titles and/or codes used on several of the report forms are different from those in the 1972 SIC manual. The code variations do not affect the data tabulated in these publications, since all necessary adjustments are made during the data processing stage.

The basis for a kind-of-business classification is described above in Method of Classifying Kinds of Business. Descriptions for those kinds of business for which data are provided in this report follow.

Hotels, Rooming Houses, Camps, and Other Lodging Places (SIC Major Group 70)

This group includes establishments engaged in providing lodging, or lodging and meals, and camping facilities. Hotels which provide accommodations for permanent residents, tourist homes, and residential mobile home parks are classified in Major Group 65, Real Estate.

Hotels, motor hotels, and motels (SIC 7011)—The SIC manual combines hotels and motels into a single classification, Hotels, motels, and tourist courts.

For large geographic areas, however, data are presented for the following subdivisions of this classification:

- 1. Hotels, 25 guestrooms or more.
- 2. Hotels, less than 25 guestrooms.
- 3. Motels, tourist courts.
- 4. Motor hotels.

The classification of individual establishments into hotels, motor hotels, and motels and tourist courts was based primarily on the respondent's self-designation.

Rooming and boarding houses (SIC 702)—Establishments renting rooms, with or without board, on a fee basis to permanent or transient guests. Homes for the aged, for children, and for the handicapped that provide additional services, other than nursing care, are classified in Residential care (SIC 836) and homes that provide nursing care in Nursing and personal care facilities (SIC 805). Houses run by membership organizations are classified in Organization hotels and lodging houses, on membership basis (SIC 704).

Sporting and recreational camps (SIC 7032)—Sporting and recreational camps providing lodging and meals or lodging only. These include children's camps, fishing camps, hunting camps, and dude ranches.

Trailering parks and camp sites for transients (SIC 7033)—Establishments providing overnight or short-term sites for trailers, campers, or tents. Residential mobile home parks are classified in Major Group 65, Real Estate.

Organization hotels and lodging houses, on membership basis (SIC 704) — Lodging houses and hotels operated by membership organizations for the benefit of their members and guests, and not open to the general public. Commercial hotels operated by such organizations are classified in Hotels, motor hotels, and motels (group 701). Resident homes for the aged and others in need of residential, social, and personal care are classified in Residential care (SIC 836).

Personal Services (SIC Major Group 72)

This group includes establishments primarily engaged in providing services generally involving the care of one's

personal appearance or apparel, such as barber and beauty shops, dry-cleaning plants, laundries, and photographic studios.

For establishments classified in SIC 721, data for collecting and distributing units (branch outlets, pickup stations, terminals, or depots) owned and operated by a firm which does its own work are merged with those for the firm which owned them, and are not considered as separate establishments.

Power laundries, family and commercial (SIC 7211) — Establishments primarily engaged in operating mechanical laundries with steam or other power. Independently owned agencies for laundry plants are classified in SIC 7212. Laundries using small power equipment of household type are classified in SIC 7219. Excluded are establishments which have power laundry equipment, but which are primarily engaged in a specialty, such as industrial laundering, linen rental, or diaper service. These are classified in other categories within SIC 721.

Garment pressing, and agents for laundries and dry cleaners (SIC 7212)—Establishments primarily engaged in providing laundry and dry-cleaning services, but which have laundry and/or dry-cleaning work done by others. Independently owned collecting and distributing agencies serving dry-cleaning plants or power laundries are included in this classification.

Linen supply (SIC 7213)—Establishments primarily engaged in supplying, on a rental basis, such laundered linens as uniforms, aprons, table covers, bed linens, and towels. Establishments included in this classification may or may not operate their own power laundry facilities.

Diaper service (SIC 7214)—Establishments primarily engaged in supplying diapers (including disposable) and other baby linens to homes, usually on a rental basis. Such establishments may or may not operate their own power laundry facilities.

Coin-operated laundries and dry cleaning (SIC 7215) — Establishments primarily engaged in the operation of coin-operated laundry and/or dry-cleaning equipment. Included are establishments known as laundromats, launderettes, self-service dry cleaners, etc. Establishments which operate coin-operated laundering machines in apartment houses and similar locations are included. Establishments which rent coin-operated laundering machines (e.g., to apartment houses) are classified in SIC 7394.

For large geographic areas, data are presented for the following subdivisions of this classification:

- 1. Coin-operated laundries and dry-cleaning stores.
- 2. Coin-operated laundry machine routes.

Dry-cleaning plants, except rug cleaning (SIC 7216) — Plants primarily engaged in dry cleaning or dyeing apparel and household fabrics other than rugs for the general public. Establishments primarily engaged in cleaning and repairing rugs are classified in SIC 7217. Independently

owned agencies for cleaning plants are classified as SIC 7212. Establishments known as ''tailor shops'' or ''cleaners'' are included in this classification only if they do their own cleaning.

Carpet and upholstery cleaning (SIC 7217)—Plants primarily engaged in cleaning carpets and upholstered furniture. Establishments primarily engaged in rug repairing are classified in SIC 7699.

Industrial launderers (SIC 7218)—Establishments primarily engaged in supplying laundered or dry-cleaned work uniforms, wiping towels, safety equipment (gloves, flame resistant clothing, etc.), dust control items (treated mats or rugs, mops, tool dust covers, cloths, etc.), and similar items to industrial or commercial users. These items may belong to the industrial launderers and be supplied to users on a rental basis, or they may be the customer's own goods. Establishments included in this industry may or may not operate their own laundry or drycleaning facilities.

Laundry and garment services, n.e.c. (SIC 7219)—Establishments primarily engaged in furnishing other laundry services, including repairing, altering, and storing clothes for individuals, and in the operation of Chinese, French, and other hand laundries. Custom tailors and fur shops making fur apparel to custom order are classified in retail trade.

Photographic studios, portrait (SIC 722)—Establishments primarily engaged in photography for the general public. Included in this classification are portrait photographers and school, home, and transient photographers. Establishments primarily engaged in commercial photography are classified in SIC 7333. Establishments primarily engaged in film developing and/or print processing for the trade or for the general public are included in SIC 7395; those engaged in motion picture film processing are classified in SIC 7819.

Beauty shops (SIC 723)—Establishments primarily engaged in providing beauty services or both beauty and barber services. Schools for the instruction of beauticians are also included provided a clinic is operated in which a charge is made for services performed by students. Beauty shop concessions (owned and operated by concessionaires) in hotels, department stores, etc., are included. However, beauty shops owned by another business and operated as part of that other business (e.g., hotels, department stores) are not included.

Barber shops (SIC 724)—Establishments primarily engaged in providing barber services. Barber colleges are also included provided a charge is made for services performed by students. Barber shop concessions (owned and operated by concessionaires) in hotels and other places are included. However, barber shops owned by another business and operated as part of that other business (e.g., hotels) are not included.

Shoe repair, shoe shine, and hat-cleaning shops (SIC 725)—Establishments primarily engaged in repairing footwear, shining shoes, or cleaning and blocking hats. Shoe repair, shoe shine, or hat-cleaning departments operated as part of other service or retail establishments, such as valet shops, laundries; shoe stores, and department stores, are not included as separate service establishments unless independently owned and operated.

Funeral service and crematories (SIC 726) — Establishments primarily engaged in preparing the dead for burial, conducting funerals, and cremating the dead. Receipts include funeral merchandise sold and services provided directly by the establishments, such as caskets, burial clothing, and ambulance service. Also included in the receipts are reimbursements for expenditures made to other establishments for funeral-related merchandise sales and services, such as flower sales and livery service. Cemeteries, and crematories operated in conjunction with cemeteries, are classified in SIC 6553; crematories and burial services for pets, in SIC 0752.

Miscellaneous personal services (SIC 729) — Establishments primarily engaged in providing personal services, not elsewhere classified, such as Turkish baths; reducing salons; costume and formal wear rental; operation of coin-operated personal service machines, such as weighing machines, public lockers (except cold storage), pay toilets, etc.; social escort service; checkroom concessions; dressmaking service (material owned by customer); and income tax return preparation service. Establishments operating coin-operated amusement machines, such as pinball machines and juke boxes, are classified in SIC 7993. Coin-operated machine rental is classified in SIC 7394. Establishments which operate coin-operated laundering machines in apartment houses and similar locations are classified in SIC 7215.

For large geographic areas, data are presented for the following subdivisions of this classification:

- 1. Reducing salons and health clubs, except resorts.
- 2. Tax preparation services.
- 3. Other personal services, n.e.c.

Business Services (SIC Major Group 73)

This group includes establishments primarily engaged in providing services, not elsewhere classified, to business enterprises on a fee or contract basis.

Advertising agencies (SIC 7311)—Establishments primarily engaged in preparing advertising (writing copy, art work, graphics, and other creative work); providing advertising consultation; and placing advertising in periodicals, newspapers, radio, television, or other advertising media, for clients on a commission or fee basis. Establishments which place advertising with media only (media buying services) are classified in SIC 7319. Establishments which provide commercial art for advertising, but do not place the advertising with media, are

classified in SIC 7333. Establishments which write copy, but do not place advertising with media, are classified in SIC 8999. Establishments which solicit advertising for nonaffiliated radio, television, newspapers, or magazines are classified in SIC 7313.

Outdoor advertising services (SIC 7312)—Establishments primarily engaged in the preparation and presentation of poster displays and painted and electric displays (principally outdoors) on panels, bulletin boards, and frames. Such establishments may (as incidental services) construct, repair, and maintain display boards and post advertisements. Sign painting shops are classified in SIC 7399. Shops which make neon signs to order are classified in manufacturing. Establishments primarily engaged in erecting signs are classified in construction.

Radio, TV, and publishers' advertising representatives (SIC 7313) — Establishments primarily engaged in soliciting advertising on a fee basis for (nonaffiliated) newspapers, magazines, and other publications or for radio and television stations. Advertising sales offices operated by these media are classified as auxiliaries and are not included in this census.

Advertising, n.e.c. (SIC 7319)—Establishments primarily engaged in furnishing advertising services, not elsewhere classified, such as handbill distribution, distribution of samples, and transit advertising. Establishments which are primarily engaged in providing commercial art or graphics for the advertising industry are classified in SIC 7333. Establishments primarily engaged in mail advertising services, compiling and selling mailing lists, and related services are classified in SIC 7331.

Consumer credit reporting agencies, mercantile reporting agencies, and adjustment and collection agencies (SIC 732)—Establishments primarily engaged in mercantile and consumer credit reporting or the collection or adjustment of claims. Centralized charge services are classified in SIC major group 61. Insurance adjustment agencies and loan companies are also excluded from this census.

For large geographic areas, data are presented for the following subdivisions of this classification:

- 1. Adjustment and collection agencies.
- 2. Mercantile reporting agencies.
- 3. Consumer credit reporting agencies.

Direct mail advertising services (SIC 7331)—Establishments primarily engaged in furnishing services for direct mail advertising, such as creating, producing, and mailing of direct mail advertising. This industry also includes establishments primarily engaged in compiling and selling mailing lists. Establishments primarily engaged in reproducing direct mail copy to order, but which perform none of the other direct mail advertising services, are classified in SIC 7339. Establishments engaged only in printing the copy are classified in manufacturing.

Blueprinting and photocopying services (SIC 7332)— Establishments primarily engaged in reproducing drawings, plans, maps, or other copy, by blueprinting or photocopying. Printing, including "quick printing," is classified in manufacturing.

Commercial photography, art, and graphics (SIC 7333)—Establishments engaged in performing graphics, commercial art, or commercial photography services for advertising agencies, publishers, and other business and industrial users. Producers of still and slide films are included here. Establishments engaged in medical photography and art are classified in SIC 8091. Art, except commercial and medical, is classified in SIC 8999. Establishments primarily engaged in portrait photography are classified in SIC 7221.

For large geographic areas, data are presented for the following subdivisions of this classification:

- 1. Commercial photography.
- 2. Commercial art.
- 3. Graphic arts and related design and commercial photography, n.e.c.

Stenographic services; and reproduction services, n.e.c. (SIC 7339)—Establishments primarily engaged in furnishing stenographic services and establishments primarily engaged in mimeographing, rotoprinting, multilithing, and reproduction services. Not included in this industry are establishments primarily engaged in printing (included in manufacturing), blueprinting and photocopying (SIC 7332), and duplicating in connection with direct mail advertising (SIC 7331).

Window cleaning (SIC 7341)—Establishments primarily engaged in cleaning windows in structures.

Disinfecting and exterminating services (SIC 7342) — Establishments primarily engaged in providing disinfecting and deodorizing services and in exterminating insects, rodents, and other pests.

Cleaning and maintenance services, n.e.c. (SIC 7349) — Establishments primarily engaged in furnishing, to structures, cleaning and maintenance services, not elsewhere classified, such as janitorial services, floor waxing, and office cleaning. General building maintenance service is included, but general repair contractors primarily engaged in building repair and maintenance work, or in the cleaning of building exteriors by sand or steam blasting, or in cleaning up after construction, are classified in construction.

News syndicates (SIC 735)—Establishments primarily engaged in furnishing news, pictures, features, etc., and in supplying news reporting services to newspapers, periodicals, and radio and television broadcasters. Non-profit syndicates operated on a membership basis and commercial (nonmembership) news syndicates are both included in this classification. Separate establishments of newspaper and periodical publishers which are engaged in gathering news are classified as auxiliaries.

Employment agencies (SIC 7361)—Establishments primarily engaged in providing placement and employment services to employers or those seeking employment. Modeling agencies and nurses' registries are included. Theatrical, radio, and television employment agencies are classified in SIC 7922; motion picture casting bureaus, in SIC 7819; and establishments engaged in furnishing help to other businesses, in SIC 7362.

Help supply services (SIC 7362)—Establishments primarily engaged in supplying help (except agricultural) to other businesses on a contract basis. The help supplied is on the payroll of the supplying establishment. Included are establishments known as 'labor pools' and 'contract labor offices.' Establishments primarily engaged in providing placement and employment services are classified in SIC 7361.

For large geographic areas, data are presented for the following subdivisions of this classification:

- 1. Office help supply services.
- 2. Help supply, except office workers.

Facilities management services (SIC 7369) — Establishments, not elsewhere classified, primarily engaged in providing personnel to operate specified facilities or to provide services on a fee or contract basis within another business (or government) establishment or installation. Establishments primarily providing one specialized service are classified in the specialized industry, e.g., janitorial service is included in SIC 7349. Management service only is classified in SIC 7392. Computer facilities management is classified in SIC 7374. Establishments which provide both management and staff to operate a business are classified according to the type of activity of the business operated.

Computer programming and other software services (SIC 7372)—Establishments primarily engaged in providing services in computer programming, systems design and analysis, and other computer software. Establishments primarily engaged in the reproduction and sale of prepackaged computer programs and other software may be included here. When not computer related, these services are classified in SIC 7392.

Data processing services (SIC 7374)—Establishments primarily engaged in providing data processing services to others. Service may consist of complete processing and preparation of reports from data supplied by the customer or it may be specialized, such as keying or making data processing equipment available to others on an hourly or time-sharing basis. Also included are establishments primarily engaged in the management and operation of the computer and data processing facilities of others on a continuing basis.

For large geographic areas, data are presented for the following subdivisions of this classification:

- Data processing services, except facilities management.
- 2. Computer facilities management.

Computer related services, n.e.c. (SIC 7379) — Establishments primarily engaged in providing computer-related services, not elsewhere classified. Renting and leasing of computers and related data processing equipment is included here, except for finance leasing, which is classified in SIC major group 61. Direct leasing by computer manufacturers is classified in manufacturing or wholesale trade. Also included here are establishments engaged in repair and maintenance of computers, and computer consulting services.

Research and development laboratories (SIC 7391)—Establishments primarily engaged in laboratory or other physical research and development activities on a fee or contract basis. Research and development laboratories which perform supporting services for other establishments of the same company are classified as auxiliary to the establishments serviced and are not included here. Also excluded from this classification are establishments engaged in speculative research and development with the intent to manufacture the products of the research or to license others for the use of the patents or processes developed. Nonprofit research agencies funded primarily by investments, grants, or contributions are classified in SIC 8922.

Management, consulting, and public relations services (SIC 7392)—Establishments primarily engaged in furnishing a wide variety of general or specialized management, consulting, or public relations services, such as business analysis, business research, efficiency planning, industrial management, market research, personnel management, and traffic consulting, on a contract or fee basis. Establishments primarily engaged in computer related systems analysis, systems engineering, operations research, and other software services, including computer programming services, are classified in SIC 7372. Management and operation of a business, where operating staff as well as management are provided, is classified in the industry of the establishment managed, e.g., hotel management and operation.

For large geographic areas, data are presented for the following subdivisions of this classification:

- 1. Management and administrative services.
- 2. Public relations services.
- 3. Management consulting services.
- 4. Economic and sociological research.
- 5. Consulting services, n.e.c.

Detective agencies and protective services (SIC 7393)—Establishments primarily engaged in providing personnel for detective, investigative, patrolling, night watching, or personal protection services for businesses and/or individuals. Establishments primarily engaged in installation, maintenance, and monitoring of mechanical protective devices, such as burglar and fire alarm systems, are classified here, but establishments engaged only in the installation of such devices are included in construction,

and establishments engaged only in the sale and installation of such devices are classified in wholesale or retail trade. Armored car services are also included in this industry.

For large geographic areas, data are presented for the following subdivisions of this classification:

- 1. Detective agencies and guard services.
- 2. Armored car services.
- 3. Burglar and fire alarm systems.

Equipment rental and leasing services (SIC 7394)— Establishments primarily engaged in renting or leasing (except finance leasing) of machinery, tools, and other equipment, including heavy construction and earth moving equipment. Establishments primarily engaged in finance leasing are classified in SIC major group 61. Establishments renting and leasing automobiles and trucks without drivers are classified in SIC 751; those renting automobiles with drivers, in SIC major group 41. Establishments renting trucks with drivers are classified in transportation; personal items such as lockers (other than refrigerated), clothes, and pillows, in SIC 7299; amusement and recreation items such as bicycles, canoes, and beach chairs and accessories, in SIC 7999; and commercial boats, in SIC major group 44. Direct leasing of machinery or equipment by the manufacturer is classified in manufacturing or wholesale trade. Establishments primarily leasing computer time, including time-sharing services, are classified in SIC 7374; those leasing or renting computers or data processing equipment, in SIC 7379.

For large geographic areas, data are presented for the following subdivisions of this classification:

- 1. Equipment rental.
- 2. Equipment leasing, except finance leasing.
- 3. Leasing or rental of heavy construction equipment without operators.
- 4. Rental of heavy construction equipment with operators.

Photofinishing laboratories (SIC 7395)—Establishments primarily engaged in the developing of films and in photoprinting and enlarging for the trade and/or for the general public. Data for retail outlets (kiosks) for the pickup and delivery of film, which are owned and operated by photofinishing laboratories, are merged with data for the laboratory which owns them, and are not treated as separate establishments. Establishments primarily engaged in processing motion picture films for the motion picture and television industries are classified in SIC 7819.

Trading stamp services (sales offices) (SIC 7396) — Establishments primarily engaged in selling trading stamps or merchandise coupons to merchants. The redemption stores of trading stamp companies are not included here, but are classified as auxiliary to this industry.

Testing laboratories and facilities (SIC 7397) — Establishments primarily engaged in product testing on a fee or contract basis. Testing laboratories which perform supporting services for other establishments of the same company are classified as auxiliary to the establishments serviced and are not included here. Noncommercial testing laboratories are also included in this category. Testing services for education or personnel (not providing instruction or training) are classified in SIC 7392.

Business services, not elsewhere classified (SIC 7399)—Establishments primarily engaged in furnishing business services, not elsewhere classified, such as auctioneers' establishments (service only), business brokers, drafting service, independent lecture bureaus, inspection service, printing brokers, notary publics, and decorating or trimming shop windows.

For large geographic areas, data are presented for the following subdivisions of this classification:

- Sign painting shops—Establishments primarily engaged in making signs to individual order or in doing office door and window lettering. Establishments primarily engaged in making signs other than on a custom basis and neon sign manufacturers are classified in manufacturing.
- 2. Interior designing—Establishments primarily engaged in advising clients on the selection of furniture, draperies, rugs, and other interior decorations on a fee or commission basis. Establishments providing an interior designing service, but primarily engaged in the sale of merchandise, are not included. Painting and papering contractors who frequently call themselves "interior decorators" are classified in construction.
- 3. Telephone answering services—Establishments primarily engaged in transmitting telephone messages to their clients.
- 4. Water softening services—Establishments primarily engaged in softening water by chemical treatment or other method.
- 5. Packaging and labeling services—Establishments primarily engaged in packaging and labeling products, on a contract or fee basis, in packages or other containers normally intended for retail distribution. Companies primarily engaged in packing, crating, and otherwise preparing goods for shipping are classified as transportation.
- 6. Miscellaneous business services, n.e.c.—Establishments primarily engaged in furnishing business services, not elsewhere classified.

Automotive Repair, Services, and Garages (SIC Major Group 75)

This group includes establishments primarily engaged in furnishing automotive repair, parking, rental, and other services to the general public. Similar facilities owned and operated by concerns for their own use and not available to the general public are treated as auxiliary establishments of those concerns and are not included here. Automobile repair departments maintained by establishments engaged in the sale of new automobiles are classified in retail trade, as are gasoline service stations (where sales of merchandise (including fuel) exceed repair receipts). Automobile driving instruction is classified in SIC 8299.

Automotive rental and leasing, without drivers (SIC 751)—Establishments primarily engaged in daily or extended-term rental or leasing of passenger automobiles, trucks, truck tractors and trailers, and other automotive equipment without drivers. Establishments primarily engaged in renting automobiles with drivers are out of scope; those renting or leasing trucks with drivers are classified in SIC group 421; and those renting or leasing heavy construction and earth moving equipment are classified in SIC 7394. Establishments primarily engaged in finance leasing are classified in SIC major group 61.

For large geographic areas, data are presented for the following subdivisions of this classification:

- Passenger car rental, without drivers (SIC 7512 Part)—Establishments primarily engaged in the shortterm rental of passenger cars without drivers. Data for separate automotive rental offices or concessions (e.g., airport locations) in the same metropolitan area, for which a common fleet is maintained, are merged, and are not considered separate establishments.
- 2. Passenger car leasing, except finance leasing (SIC 7512 Part)—Establishments primarily engaged in extended-term leasing of passenger cars without drivers. These establishments may or may not provide maintenance of the vehicle as part of the lease contract.
- 3. Truck rental, without drivers (SIC 7513 Part)— Establishments primarily engaged in the short-term rental of trucks, truck tractors, or semitrailers without drivers.
- 4. Truck leasing, except finance leasing (SIC 7513 Part)—Establishments primarily engaged in extended-term leasing of trucks, truck tractors, or semitrailers without drivers. These establishments may or may not provide maintenance of the vehicle as part of the lease contract.
- 5. Utility trailer and recreational vehicle rental (SIC 7519)—Establishments primarily engaged in the rental (usually short term) of utility and house trailers and recreational vehicles.

Parking lots (SIC 7523)—Establishments primarily engaged in the temporary open air parking of automobiles, usually on an hourly, daily, or monthly basis. Establishments which are a combination of parking lot and structure are classified in SIC 7525. Excluded are municipal parking lots and lots operated by establishments or institutions primarily engaged in other activities, e.g., department stores, hospitals, restaurants. Valet parking is classified in SIC 7299.

Parking structures (SIC 7525)—Establishments primarily engaged in the temporary parking or live storage of automobiles within a structure. Long-time or dead storage of automobiles is not included. Establishments which are a combination of structure and lot are included in this classification. Excluded are municipal parking structures and structures operated by establishments or institutions primarily engaged in other activities, e.g., office buildings, apartment buildings, universities. Valet parking is classified in SIC 7299.

Top and body repair shops (SIC 7531)—Establishments primarily engaged in the repair of automotive tops, bodies, and interiors.

Tire retreading and repair shops (SIC 7534)— Establishments primarily engaged in repairing and retreading automotive tires. Establishments classified here may either retread customers' tires or retread tires for sale or exchange to the user or the trade.

Paint shops (SIC 7535)—Establishments primarily engaged in automotive painting and refinishing.

General automotive repair shops (SIC 7538) — Establishments primarily engaged in the general repair of automotive vehicles. Establishments primarily engaged in the specialized repair of individual engine components, not elsewhere classified, are classified in SIC 7539. Establishments primarily engaged in repair of motorcycles are classified in SIC 7699.

For large geographic areas, data are presented for the following subdivisions of this classification:

- 1. General automotive repair shops, except diesel.
- 2. Diesel repair shops.

Automotive repair shops, n.e.c. (SIC 7539)— Establishments primarily engaged in specialized automotive repair, not elsewhere classified, such as fuel service, brake relining, and exhaust system repair.

For large geographic areas, data are presented for the following subdivisions of this classification:

- Auto electrical and fuel system services—Establishments primarily engaged in providing automotive engine tune-ups and in repairing automotive electrical systems and fuel components, including carburetors.
- 2. Radiator repair Establishments primarily engaged in the repair and cleaning of automotive radiators.
- Glass replacement and repair—Establishments primarily engaged in the repair and replacement of automotive glass.
- 4. Brake, front end, and wheel alignment—Establishments primarily engaged in relining, repairing, and adjusting automotive brakes; wheel alignment; and repairing and installing springs, axles, and shock absorbers.
- 5. Exhaust system services (muffler shops)—Establishments primarily engaged in the installation or

- repair of automotive exhaust systems (mufflers). The sale of the mufflers or tailpipes is considered to be incidental to the installation of these products.
- 6. Transmission repair shops—Establishments primarily engaged in the repair of automotive transmissions. If transmissions are sold and installed, the sale of the transmission is considered incidental to the installation. If the transmissions are repaired on a factory basis, the establishment is classified in manufacturing.
- 7. Other automotive repair shops, n.e.c.—Establishments primarily engaged in specialized automotive repairs, not elsewhere classified, such as frame repair, piston ring service and repair, speedometer repair, heater and air-conditioning repair, etc.

Car washes (SIC 7542)—Establishments primarily engaged in washing cars (custom car wash) or furnishing facilities for the self-service washing of cars and trucks. Waxing and polishing are also classified here.

Other automotive services (SIC 7549)—Establishments primarily engaged in furnishing automotive services, not elsewhere classified, such as lubricating service, towing service, diagnostic service, undercoating service, inspection service, etc.

Miscellaneous Repair Services (SIC Major Group 76)

This group includes establishments primarily engaged in miscellaneous repair services, not elsewhere classified. Repair departments of retail dealers or manufacturers are not included unless operated as separate establishments and reported as such. This group does not include some repair services of which the more important are: automotive repair services, classified in SIC major group 75; garment and shoe repair, classified in major group 72; and computer maintenance and repair services, classified in SIC 7379. Excluded are ship and boat repair, and railroad repair shops which are included in the census of manufactures.

Radio and TV repair shops (SIC 7622) — Establishments primarily engaged in repairing radio and television sets; phonographs, high fidelity (hi-fi) or stereophonic equipment, and tape recorders; in installing and repairing television, amateur and citizens' band antennas; or in installing and servicing radio transmitting and receiving equipment in homes or offices, or in small boats, automobiles, or other vehicles. Establishments primarily engaged in selling radio and television sets are classified in retail trade. Repair departments of radio and television dealers are not included here unless operated and reported as separate establishments.

Refrigeration and air-conditioning repair shops (SIC 7623)—Establishments primarily engaged in servicing and repairing household and commercial electrical refrigerators and air-conditioning and refrigeration equipment.

Establishments primarily engaged in servicing and repairing gas refrigerators are classified in SIC 7699. Establishments primarily engaged in installing refrigeration and air-conditioning systems are classified in construction.

Electrical and electronic repair shops, n.e.c. (SIC 7629)—Establishments primarily engaged in the servicing and repair of electrical and electronic equipment and electrical appliances (washing machines, vacuum cleaners, irons, toasters, etc.), not elsewhere classified. Radio and television repair shops are classified in SIC 7622. Refrigeration repair shops are classified in SIC 7623. Electrical contractors and electrical shops engaged primarily in house wiring are included in construction. Armature rewinding and the repair of electric motors are classified in SIC 7694. Repair of computers and related equipment is classified in SIC 7379.

Watch, clock, and jewelry repair (SIC 763)—Establishments primarily engaged in the repair of watches, clocks, and jewelry.

Reupholstery and furniture repair (SIC 764)—Establishments primarily engaged in furniture reupholstering and repair. Establishments primarily engaged in selling upholstery materials, making slipcovers, draperies, etc., to order, or in upholstering new frames to individual order are classified in retail trade, as are establishments making furniture and cabinet work on a custom basis to individual order.

Welding repair (SIC 7692)—Establishments primarily engaged in repair work by welding. Automotive welding is classified here. Welding in connection with the manufacture of a product is classified as manufacturing. Welding contractors doing welding work on the construction site are classified in construction, SIC 1799.

Armature rewinding shops (SIC 7694)—Establishments primarily engaged in rewinding armatures and rebuilding or repairing electric motors. Establishments classified here may either repair customers' equipment or repair or rebuild for sale or exchange to users or to the trade. Establishments primarily engaged in the repair of electrical appliances are classified in SIC 7629.

Repair shops and related services, n.e.c. (SIC 7699) — Establishments primarily engaged in specialized repair services, not elsewhere classified, such as farm machinery and equipment repair; lawnmower, saw, knife, and tool sharpening and repair; bicycle repair; lock and gun repair; musical instrument repair; and the repair of typewriters and business machines. Repair services which involve primarily electrical or electronic equipment or components are classified in SIC 7629; however, primarily mechanical repair of electrically powered equipment, for example, electric sewing machine repair, is included here.

For large geographic areas, data are presented for the following subdivisions of this classification:

 Farm machinery and equipment repair shops— Establishments primarily engaged in the repair of farm machinery and equipment.

- Lawnmower, saw, knife, tool sharpening and repair — Establishments primarily engaged in sharpening and repairing lawnmowers, saws, knives, and tools.
- Sewer and septic tank cleaning services—Establishments primarily engaged in cleaning or repairing sewers and septic tanks. Establishments which install septic tanks are classified in construction.
- 4. Other repair and related services, n.e.c.—Establishments primarily engaged in specialized repair services, not elsewhere classified, such as aircraft flight instrument repair (except electrical), blacksmith shops, bicycle repair, boiler repair, camera repair, dental instrument repair, furnace and chimney cleaning, gunsmith shops, key duplicating shops, motorcycle repair, musical instrument repair, taxidermists, typewriter repair, umbrella repair, and venetian blind repair.

Motion Pictures (SIC Major Group 78)

This group includes establishments producing and distributing motion pictures, exhibiting motion pictures in commercially operated theaters, and furnishing services to the motion picture industry. The term 'motion pictures' includes similar productions for television or other media using film, tape, or other means.

Motion picture production, except for TV (SIC 7813) — Establishments primarily engaged in the production of motion pictures for exhibition other than for television. Establishments engaged in both production and distribution are included here.

Motion picture, tape production for TV (SIC 7814)—Establishments primarily engaged in the production of motion pictures and of tapes, including commercials, for television exhibition. Establishments engaged in both production and distribution are included here.

Services allied to motion picture production (SIC 7819)—Establishments primarily engaged in performing services independent of motion picture production, but allied thereto, such as motion picture film processing, editing, and titling. Also included are casting bureaus, wardrobe and studio property rental, rental and repair of cameras and other motion picture equipment, stock footage film libraries, and television tape services (editing, transfers, etc.).

Motion picture film exchanges (SIC 7823)—Establishments primarily engaged in renting films to exhibitors other than in the field of television. Establishments engaged in both distribution and production are included in SIC 7813.

Film or tape distribution for TV (SIC 7824)—Establishments primarily engaged in renting film or tape to exhibitors in the field of television. Establishments engaged in both distribution and production are in SIC 7814.

Services allied to motion picture distribution (SIC 7829)—Establishments primarily engaged in performing auxiliary services to motion picture distribution, such as film delivery service, film purchasing and booking agencies, and film libraries.

Motion picture theaters, except drive-in (SIC 7832) — Commercially operated conventional "four-wall" theaters primarily engaged in the indoor exhibition of motion pictures. Establishments primarily engaged in the commercial exhibition of motion pictures on an itinerant basis with portable projection and sound equipment are included here.

Drive-in motion picture theaters (SIC 7833)—Commercially operated theaters, commonly known as open-air or drive-in, primarily engaged in the outdoor exhibition of motion pictures.

Amusement and Recreation Services, Except Motion Pictures (SIC Major Group 79)

This group includes establishments primarily engaged in providing amusement, recreation, or entertainment on payment of a fee or admission charge, except motion pictures. Gambling businesses, where legal, are also included in this major group; however, combined gambling and lodging facilities with 25 guestrooms or more are classified in SIC 7011.

Dance halls, studios, and schools (SIC 791)—Establishments primarily engaged in operating public dance halls or ballrooms and dance studios and schools. The renting of dance halls or ballrooms to operators is classified as real estate and excluded from this census.

For large geographic areas, data are presented for the following subdivisions of this classification:

- 1. Public dance halls or ballrooms.
- Dance schools, including children's and professional.

Theatrical producers (except motion pictures), bands, orchestras, and entertainers (SIC 792)—This classification includes the subgroups indicated below, shown separately for large geographic areas:

- Producers of live theatrical productions (SIC 7922 Part) — Establishments primarily engaged in presenting live theatrical productions. Theaters which are normally rented to theatrical producers are classified as real estate operations and excluded from this census.
- 2. Producers of radio and TV shows, except tape (SIC 7922 Part)—Establishments primarily engaged in producing shows for presentation on radio, television, in night clubs, etc.
- Artists' and entertainers' managers or agents, concert bureaus, booking agents (SIC 7922 Part) — Establishments primarily engaged in representing performers and producers for a fee or commission.

- 4. Other theatrical services (SIC 7922 Part)—Businesses engaged in theatrical services, not elsewhere classified, such as ticket agencies; theatrical, television, and radio employment agencies; theatrical equipment rental and design; lighting; etc.
- 5. Dance groups and artists (SIC 7929 Part)—Companies, groups, and artists primarily engaged in the presentation of ballet; modern, folk, or ethnic dance; and similar dance presentations.
- 6. Symphony orchestras, opera companies, and chamber music organizations (SIC 7929 Part)—Symphony orchestras, opera companies, and chamber music organizations (including chamber orchestras) organized for the presentation of their musical specialty.
- 7. Other music and entertainment presentations (SIC 7929 Part) Dance and stage bands, orchestras (except symphony or chamber), combos, quintets, soloists, and similar musical organizations, groups, and artists, as well as other entertainers operating on a contract or fee basis for restaurants, night clubs, radio and television, etc. Also included are promoters of a variety of entertainment.

Billiard and pool establishments (SIC 7932) — Establishments primarily engaged in providing facilities for playing billiards and pool.

Bowling alleys (SIC 7933)—Establishments primarily engaged in providing facilities for bowling.

Professional sports clubs, managers, promoters (SIC 7941)—Operators and promoters of professional and semi-professional athletic clubs, promoters of athletic events, and managers of individual professional athletes. Receipts of such establishments do not include revenue from radio or television broadcasts, from sales of players, from concession operators, or from noncustomer sources. Establishments primarily engaged in renting stadiums and athletic fields to sports promoters and clubs are classified as real estate.

For large geographic areas, data are presented for the following subdivisions of this classification:

- 1. Baseball clubs.
- 2. Football clubs.
- 3. Other professional sports clubs.
- 4. Managers and promoters.

Racing, including track operation (SIC 7948)—Promoters and participants in racing activities, including race track operators, operators of racing stables, jockeys, race horse trainers, and race car owners and operators. Establishments which own race tracks, but do not engage in promotion of racing events, are classified in real estate and are not included in the censuses. Stables and kennels primarily engaged in the breeding or boarding of horses and dogs are classified in agriculture.

For large geographic areas, data are presented for the following subdivisions of this classification:

- 1. Auto race track operation.
- 2. Horse race track operation.
- 3. Dog race track operation.
- 4. Racing stables and racing, n.e.c.

Public golf courses (SIC 7992)—Establishments privately operated and primarily engaged in the operation of golf courses open to the public on a fee basis. Municipally owned and operated golf courses are not included. Membership golf and country clubs are included in SIC 7997. Miniature golf courses and golf driving ranges are classified in SIC 7999.

Coin-operated amusement device operators (SIC 7993)—Establishments primarily engaged in operating coin-operated amusement devices either in their own or in other places of business. Such amusement machines include juke boxes, pinball machines, mechanical games, slot machines (where legal), and similar types of amusement equipment. Amusement arcades or parlors are also included. Establishments primarily engaged in rental of such devices are classified in SIC 7394.

Amusement parks (SIC 7996)—Establishments known as amusement parks, theme parks, kiddie parks, etc., which group together a number of attractions such as mechanical rides, amusement devices, refreshment stands, picnic grounds, etc. Individual ride operators or concessionaires operating within the park are classified in SIC 7999. Carnivals operating without a fixed exhibition site are also classified in SIC 7999. Owners of the grounds who do not operate the amusement park are classified in real estate.

Membership sports and recreation clubs (SIC 7997)—Sports and recreation clubs which maintain facilities restricted to use by members and their guests. Country, golf, tennis, yacht, and swimming clubs are included in this industry. Such establishments are classified here regardless of the proportion of receipts derived from food or liquor sales. Health clubs are classified in SIC 7299. Membership organizations engaged in civic, social, or fraternal activities are classified in SIC 864.

Amusement and recreation services, n.e.c. (SIC 7999)—Establishments primarily engaged in the operation of sports, amusement, and recreation services, not elsewhere classified, such as bathing beaches, swimming pools, riding academies and schools, etc. Membership sports and recreation clubs not open to the general public are classified in SIC 7997.

For large geographic areas, data are presented for the following subdivisions of this classification:

 Concession operators of amusement devices and rides—Concession operators of mechanical rides or of amusement devices in amusement parks, carnivals, circuses, or fairs; or operators of independently operated rides or devices of this type.

- 2. Carnivals and circuses Establishments operating a group of amusement, service, and/or retail units and generally known as carnivals, which do not have any fixed exhibition site; or companies engaged in the operation of circuses having acrobatic and animal shows and individual circus acts. Side shows are included here.
- 3. Fairs Establishments primarily engaged in arranging and operating the exhibitions and related activities usually associated with county or State fairs. Carnivals and side shows which may be part of the fair, but which are independently owned and operated, are included in the subgroup, "Carnivals and circuses." Other amusement device concessions independently owned and operated are included in the subgroup "Concession operators of amusement devices and rides."
- 4. Commercial museums, art galleries, and botanical and zoological gardens—Museums, art exhibitors, and botanical and zoological gardens which are supported primarily by admission charges. Commercial art galleries or art dealers primarily selling to the general public are classified in retail trade, SIC 5999. Museums, art galleries, and botanical and zoological gardens supported primarily by contributions, grants, etc., are classified in SIC major group 84.
- 5. Roller skating rinks—Establishments primarily engaged in operating rinks for roller skating open to the general public for a fee.
- 6. Ice skating rinks—Establishments primarily engaged in operating rinks for ice skating open to the general public for a fee.
- 7. Other amusement and recreation services, n.e.c. Establishments primarily engaged in the commercial operation of sports, amusement, and recreation services, not elsewhere classified. Included are establishments engaged in instruction for sports or recreation, such as baseball, bridge, golf, judo, karate, skiing, swimming, tennis, etc. It also includes establishments renting articles for amusement and recreation, such as beach chairs and accessories, bicycles, golf carts, small boats and canoes, saddle horses, etc.

Other establishments in this classification include commercially operated athletic clubs or gymnasiums, bathing beaches, domino parlors, gambling establishments (where legal), golf driving ranges, miniature golf, riding academies and stables, shooting galleries, slot-car tracks, ski lifts, day camps, and establishments engaged in the commercial operation of swimming pools open to the general public for a fee. Municipally operated golf courses and swimming pools are excluded from this census. Privately owned tourist attractions, such as natural wonders or manmade exhibits, are included.

Health Services, Except Hospitals (SIC Major Group 80, except 806)

This grouping includes establishments primarily engaged in furnishing medical, surgical, and other health services

to persons. Associations or groups primarily engaged in providing medical or other health services to members are included, but those which only provide insurance covering hospitalization or medical costs are classified in Insurance (major group 63).

Health care facilities were primarily coded based on self-designation. Where multiple levels of care were indicated, but were not apparently separate operations, the facility was generally classified based on the highest level of care provided. Veterinarians are classified in Veterinary services (SIC group 074) and are out of scope. Hospitals (SIC 806) are excluded from the 1982 Census of Service Industries.

Offices of physicians (SIC 801)—Establishments of licensed practitioners having the degree of M.D. or equivalent and engaged in the practice of general or specialized medicine and surgery. Establishments, such as group clinics, in which a group of physicians is associated for the purpose of practicing the profession, are included here. Clinics not owned by physicians are classified in Outpatient care facilities (SIC 808). Osteopathic physicians are classified in SIC 803.

Associations of physicians formed solely for the sharing of expenses (including payroll) and facilities, and not for the purpose of jointly practicing their profession, are also included here. Receipts are not applicable for these associations since their operations are funded by reimbursements from member firms, and not considered operating receipts for medical services provided; neither are such entities tabulated as separate operating establishments. However, their payroll and employment data are included in statistics presented for this category.

Offices of dentists (SIC 802)—Establishments of licensed practitioners having the degree of D.D.S. (or D.D. Sc.) or D.M.D. and engaged in the practice of general or specialized dentistry, including dental surgery. Associations of dentists formed for the sharing of expenses are also included (see SIC 801 for treatment of such associations).

Offices of osteopathic physicians (SIC 803)—Establishments of licensed practitioners having the degree D.O. and engaged in the practice of general or specialized osteopathic medicine.

Offices of chiropractors (SIC 8041)—Establishments of licensed practitioners engaged in the practice of chiropraxis.

Offices of optometrists (SIC 8042)—Establishments of licensed practitioners engaged in the practice of optometry. Establishments where receipts are primarily from the sale of optical goods prescribed as a result of eye examinations performed at another establishment are classified in Miscellaneous retail stores, n.e.c. (SIC 5999).

Offices of health practitioners, n.e.c. (SIC 8049)—Establishments of licensed health practitioners engaged in practice in health fields, not elsewhere classified, such as acupuncturists, chiropodists, midwives, nutritionists, occupational therapists, and psychologists.

Skilled nursing care facilities (SIC 8051)—Establishments primarily engaged in providing care and treatment for patients who require continuous health care with inpatient beds, but not hospital services. These establishments must have an organized medical staff, including physician services, and continuous nursing services. Included here are extended care facilities, as well as other types of continuous nursing care facilities.

Nursing and personal care facilities, n.e.c. (SIC 8059) — Establishments primarily engaged in providing some nursing and health-related personal care with inpatient beds, but not continuous nursing services. These establishments have at least one shift with a licensed or registered nurse to provide routine health care and observation. Included are rest homes, convalescent homes, and other institutions where health care is a major element. Residential facilities, such as homes for the retarded and aged, which provide personal care, but where health care is incidental, are classified in Residential care (SIC 836).

Medical laboratories (SIC 8071)—Establishments primarily engaged in providing professional, analytic, or diagnostic services to the medical profession or to the patient as prescribed by a physician. Laboratories engaged in the manufacture of medical or pharmaceutical products are included in the census of manufactures. Laboratories engaged in medical research are classified in Research and development laboratories (SIC 7391) or Noncommercial educational, scientific, and research organizations (SIC 892).

Dental laboratories (SIC 8072)—Establishments primarily engaged in making dentures and artificial teeth to order for the dental profession. The manufacture of teeth other than to order is classified in manufacturing.

Outpatient care facilities (SIC 808)—Establishments primarily engaged in outpatient care with permanent facilities and with medical services to provide diagnosis, treatment, or both for patients who are ambulatory and do not require inpatient care. Associations or groups formed primarily to provide medical or other health services to their members, and which themselves provide these services, are included. Health care programs which contract out the provision of services are classified in Accident and health insurance (SIC 6321) and are out of scope of the census. Included in this industry are alcoholism treatment clinics, family planning clinics, health maintenance organizations (HMO's), kidney treatment centers, medical clinics (not owned by licensed health practitioners), physical therapy clinics, and rehabilitation centers (medical treatment).

Health and allied services, n.e.c. (SIC 809)—Establishments primarily engaged in rendering health and allied services, n.e.c., such as blood banks, blood donor stations, childbirth preparation classes, medical photography and art, oxygen tent services, and visiting nurse associations. Establishments of registered or practical nurses in independent practice are classified in Offices of health practitioners, n.e.c. (SIC 8049). Ambulance services are classified in Local passenger transportation, n.e.c. (SIC 4119) and are out of scope.

Legal Services (SIC Major Group 81)

This major group includes establishments engaged in offering legal advice or legal services, the head or heads of which are members of the bar. Associations of lawyers formed solely for the sharing of expenses (including payroll) and not for the purpose of jointly practicing their profession are also included. Receipts are not applicable for these associations since their operations are funded by reimbursements from member firms, and not considered operating receipts for legal services provided. Neither are such entities considered separate operating establishments; however, their payroll and employment data are included in statistics presented for this category. Nonprofit legal services (including legal aid societies) are classified here.

Selected Educational Services (SIC's 823, 824, 829)

This grouping includes establishments furnishing formal academic or technical courses, correspondence schools, commercial and trade schools, and libraries. Elementary and secondary schools; colleges, universities, and professional schools; and junior colleges and technical institutes are out of scope of the census.

Libraries and information centers (SIC 823)— Establishments primarily engaged in lending books (free or fixed charge) and disseminating information to the general public, such as circulating libraries and centers for documentation.

Correspondence schools (SIC 8241)—Establishments primarily engaged in furnishing educational courses by mail. Offices maintained by such schools for the sale of correspondence courses are classified as auxiliary establishments and are not included here.

Data processing schools (SIC 8243)—Establishments primarily engaged in offering data processing courses in programming and in computer and peripheral equipment operation, including keypunch operation.

Business and secretarial schools (SIC 8244) — Establishments primarily engaged in offering courses in business machines operation (except data processing), office procedures, and secretarial and stenographic skills.

Vocational schools, except vocational high schools, n.e.c. (SIC 8249)—Establishments primarily engaged in offering specialized trade or commercial courses, not elsewhere classified, but not academic training. This industry includes apprentice training, aviation schools, commercial art schools, and practical nursing schools. Schools for the instruction of beauticians are classified in SIC 723; and barber schools in SIC 724.

Schools and educational services, n.e.c. (SIC 829)— Specialized nondegree granting schools, not elsewhere classified, such as music schools, drama schools, language schools, and civil service and other short-term examination preparatory schools. Vocational counseling (excluding rehabilitation) is also included here. Educational testing is included in Management, consulting, and public relations services (SIC 7392).

Social Services (SIC Major Group 83)

This major group includes establishments providing social services and rehabilitation services to those persons with social or personal problems requiring special services, and to the handicapped and the disadvantaged. Also included are organizations soliciting funds to be used directly for these and related services, as well as community development and planning agencies.

Individual and family social services (SIC 832)—Establishments primarily engaged in providing one or more of a variety of individual and family social, counseling, welfare, or referral services, including refugee, disaster, and temporary relief services. This industry also includes offices of specialists providing counseling and referral services and settlement houses, neighborhood centers, and senior citizens' centers. Organizations engaged in community improvement, neighborhood development, or social change are classified in Social services, n.e.c. (SIC 839).

Job training and vocational rehabilitation services (SIC 833)—Establishments primarily engaged in providing training and vocational rehabilitation services for the unemployed, the underemployed, the handicapped, and to persons who have a job market disadvantage because of lack of education, job skill or experience, skill obsolescence, or personal characteristics or problems. Included are upgrading and job development services, skill training, world-of-work orientation, and vocational rehabilitation counseling. Also included are establishments primarily engaged in providing work experience for rehabilitees, as well as offices of specialists providing rehabilitation and job counseling.

Child day care services (SIC 835)—Establishments primarily engaged in care of infants or children, or in providing prekindergarten education where medical care or delinquency correction is not a major element. These establishments may or may not have substantial educational programs. Establishments providing babysitting services are classified in Miscellaneous personal services (SIC 7299).

Residential care (SIC 836)—Establishments primarily engaged in the provision of residential social and personal care for children, the aged, and special categories of persons with some limits on ability for self-care, but where medical care is not a major element. Included here are group foster homes; halfway group homes; homes for the retarded, the aged, the deaf, and blind; juvenile correctional homes; and rehabilitation (residential) centers.

Social services, n.e.c. (SIC 839)—Establishments primarily engaged in providing social services, not elsewhere classified, including community improvement, social change, and neighborhood development. Also included are organizations primarily engaged in soliciting contributions on their own account and administering appropriations and allocating funds among other agencies engaged in social welfare services; establishments primarily engaged in the prevention of criminal or antisocial behavior; and regional planning agencies. Establishments which raise funds on a fee basis are classified in Business services, n.e.c. (SIC 7399). Civic, social, fraternal and political organizations are included in Major Group 86, Membership Organizations.

Philanthropic trusts and foundations are out of scope and classified in Major Group 67, Holding and Other Investment Offices, unless they are actually engaged in providing social welfare services.

Noncommercial Museums, Art Galleries, and Botanical and Zoological Gardens (SIC Major Group 84)

This major group includes museums, art galleries, and botanical and zoological gardens, which are not operated commercially. Funding of these establishments is not primarily from admission charges. These establishments are of historical, educational, or cultural interest.

Noncommercial museums and art galleries (SIC 8411)—Establishments primarily engaged in noncommercial operation of museums and art galleries. Historical, cultural, and educational societies whose functions are primarily providing attractions for the public (funded primarily through contributions and grants) are included here. Establishments primarily operating museums and art galleries commercially (funded primarily from admissions) are included in Amusement and recreation services, n.e.c. (SIC 7999). Art galleries or art dealers primarily selling to the general public are classified in retail trade.

Noncommercial arboreta, botanical and zoological gardens (SIC 8421)—Establishments primarily engaged in the noncommercial operation of arboreta and botanical and zoological gardens. Establishments primarily operating commercial exhibits (funded primarily from admissions) are included in Amusement and recreation services, n.e.c. (SIC 7999).

Selected Membership Organizations (SIC's 861, 862, 864, 869)

This grouping includes organizations operating on a membership basis for the promotion of the interests of the members. Also included are organizations which are not operated on a membership basis, but for the promotion of the interests of a constituency or group of supporters. This grouping does not include establishments operated by membership organizations which are elsewhere classified, such as hotels open to the general public, golf and country clubs, fraternity and sorority houses, and credit unions.

Establishments of religious organizations operated for worship or for promotion of religious activities, such as churches, convents, religion schools and missions, are classified in Religious organizations (SIC 866) and are out of scope of the census. Also excluded are Labor unions and similar labor organizations (SIC 863) and Political organizations (SIC 865).

Business associations (SIC 861) — Membership organizations engaged in promoting business interests of their members, such as better business bureaus, boards of trade, chambers of commerce, industrial standards committees, merchants associations, real estate boards, and trade associations. Farmers' cooperative marketing associations are classified in wholesale trade. Security and commodity exchanges are classified in SIC 623 and are out of scope. Civic and social businessmen's clubs are included in Civic, social, and fraternal organizations (SIC 864).

Professional membership organizations (SIC 862)— Membership organizations of professional persons for the advancement of the interests of their profession, such as bar associations, engineering associations, and scientific membership organizations.

Civic, social, and fraternal associations (SIC 864) — Membership organizations engaged in civic, social, or fraternal activities, such as alumni associations, citizens' associations, fraternities, scout organizations, singing societies, university clubs, veterans' organizations, youth associations, consumer education and public advocacy groups (except organizations primarily engaged in research). Bars and restaurants owned and operated by organizations, for members and guests only, are also classified here. Hotels and lodging houses operated by organizations for members and their guests, including fraternity and sorority houses, are classified in Organization hotels and lodging houses, on membership basis (SIC 704). Membership sports and recreation clubs are classified in SIC 7997.

Membership organizations, n.e.c. (SIC 869) — Membership organizations, not elsewhere classified, such as athletic regulatory associations, automobile owners' associations, farm bureaus, historical clubs, and humane societies.

Miscellaneous Services (SIC Major Group 89)

This major group includes establishments engaged in performing services, not elsewhere classified, such as those rendered by engineers, architects, surveyors, accountants, artists, lecturers, and writers, and establishments primarily engaged in noncommercial educational, scientific, and other general welfare research activities.

Engineering, architectural, and surveying services (SIC 891)—Establishments primarily performing professional services in the fields of architecture, engineering, and land

surveying. Graphic arts and related design are classified in SIC 7333; drafting services, in SIC 7399; systems engineering or design (not computer related), in SIC 7392; and computer related systems engineering or design, in SIC 7372. Establishments primarily engaged in construction contracting are classified in construction. Landscape architects are classified in agricultural services.

For large geographic areas, data are presented for the following subdivisions of this classification:

- 1. Architectural services.
- 2. Engineering services.
- 3. Surveying services.


Noncommercial educational, scientific, and research organizations (SIC 892)—Establishments primarily engaged in noncommercial research into and dissemination of information for public health, education, or general welfare, such as archaeological expeditions, educational research, medical research, and research institutes. Establishments included here operate primarily on funds from endowments, contributions, and grants. Establishments primarily engaged in physical research on a contract or fee (commercial) basis are included in Research and development laboratories (SIC 7391), and those primarily engaged in nonphysical research on a commercial basis are included in Management, consulting, and public relations services (SIC 7392).

Accounting, auditing, and bookkeeping services (SIC 893)—Establishments primarily engaged in furnishing accounting, auditing, or bookkeeping services. Such establishments may, as part of providing such service, use

data processing and tabulation techniques, although those techniques do not qualify as primary activities. Establishments primarily providing income tax preparation services for individuals without accounting, auditing, and bookkeeping services are classified in Miscellaneous personal services (SIC 7299).

Services, n.e.c. (SIC 899) - Establishments primarily providing services, not elsewhere classified, such as artists (excluding commercial and medical artists), authors, scientific consultants (working on their own account), inventors, lecturers, music arrangers, newspaper columnists, radio commentators, song writers, weather forecasters, and writers. Establishments primarily providing commercial art services are classified in Commercial photography, art, and graphics (SIC 7333); writers of advertising copy who also place advertising with the media are classified in Advertising agencies (SIC 7311); business and management consultants are classified in Management, consulting and public relations services (SIC 7392), engineering consultants in Engineering, architectural, and surveying services (SIC 891); computer consulting in Computer related services, n.e.c. (SIC 7379); and advertising consulting in Advertising agencies (SIC 7311).

There is evidence that among small employer establishments (for which kind-of-business information is obtained from administrative records), many service establishments are classified incorrectly in this industry because there is insufficient information to determine the correct kind-of-business classification. Therefore, the published data probably overstate the number of establishments and level of activity for this category.



APPENDIX B. General Questions



U.S. DEPARTMENT OF COMMERCE BUREAU OF THE CENSUS

1982 CENSUS OF SERVICE INDUSTRIES

OF THE CO.		O.M.B. AF	PROVAL NO 0607-0383	EXPIRE	S 11/84
NOTICE — Response to this inquiry is required by law (title 13, U.S. Code). By the same law, your report to the Census Bureau is confidential. It may be seen only by sworn Census employees and may be used only for statistical purposes. The law also		pertaining to this report Census File Number (CFN)	Employer Identification Number		
provides that copies retained in your files are Immune from legal process. Please Complete this form and RETURN TO	Γ				
DUE DATE: FEBRUARY 15, 1983					
If you cannot file by the due date, a time extension request should be sent to the above address; please include your 11-digit Census File Number (CFN).					
Note — Please read the accampanying instructions before answering the questions.	L				
	Please correct error	s in name, address, and ZIP code.	ENTER street and numb	er if not si	hown.
Item 1 - EMPLOYER IDENTIFICATION NUMBER		Item 4 - ORGANIZATIONAL	STATUS		
Is the Employer Identification (EI) Number shown is as that used for this establishment on its latest 19 Quarterly Federal Tax Return, Treasury Form 941?	82 Employer's	Mark (X) the ONE box which establishment during 1982.			
094 1 YES 2 NO - Enter current El No		003 1 Individual prop	rietorship o 🗍 Corpora 9 🦳 Other –		
(9 digits)		2 ☐ Partnership s ☐ Government —	_	Specify	
Item 2 - PHYSICAL LOCATION OF ESTABLISHM	ENT	Item 5 - TAX STATUS			
NOTE: P.O. boxes or rural routes are not physica	l locations.	a. Is this establishment oper	ated on a not-for-profit ba	isis?	
a. Same as shown in mailing label. If differen	it, indicate change.	oos 1 YES	2 NO - S/	KIP to item	7 6
NUMBER AND STREET		b. Was all or part of the inco- exempt from Federal inco- the Internal Revenue Code	me taxes under section 50		
CITY TOWN VILLAGE, ETC. STATE	ZIP CODE	004 1 YES	2 NO		
b. Is this establishment physically located inside of the city, town, village, etc.?	the legal boundaries			s sands	Dol- lars (000)
09s 1 ☐ YES 2 ☐ NO 3 ☐ No legal bounda	ries 4 🔲 Don't know	FIGURES report either	Acceptable 1	125	628
c. Type of municipality where physically located		Item 6 - DOLLAR VOLUME If the answer to item 5b was	Mil.	Thou.	Dol.
096 1 ☐ City, village, 2 ☐ Town or or borough township	3 Other or don't know	to part b; otherwise, complete skip to item 7. a. OPERATING RECEIPTS of	e part a and 010		
d. Name of county where physically located		establishments in 1982		1	
Item 3 – OPERATIONAL STATUS a. How many months during 1982 did this firm or organization actively operate	Number of months	b. REVENUE and EXPENSE establishments (1) REVENUE in 1982	or tax-exempt	1 1	
this establishment?			0.40	1	
b. Mark (X) the ONE box which best describes this establishment at the end of 1982.		(2) EXPENSES in 1982 (in		1 70	0.1
001 1 In operation	Figures only	Item 7 - PAYROLL AND EM a. Payroll in 1982, before de		Thou.	Dol.
2 Temporarily or seasonally inactive	Month Day Year	(1) Total ANNUAL payroll		1 1	
3 ☐ Ceased operation — Give date →		(2) EIRST QUARTER	031	1 1	
4 Sold or leased to another operator — Give date at right —		(2) FiRST QUARTER payr b. Employment in 1982	UII	Number	
NAME OF NEW OWNER OR OPERATOR		Number of paid employees period including March 12,	1982. (Include	Number	
		both full- and part-time em Item 8 - KIND OF BUSINESS			
NUMBER AND STREET		Mark (X) the ONE box which accounted for this establishm or revenue in 1982,	best describes the activit		
C17Y STATE	ZIF CODE	(Categories appropriate	to individual form)	

PENALTY FOR FAILURE TO REPORT

CONTINUE ON PAGE 2

(Items 9 through 15 (where applicable) vary by form and contain questions on data such as sources of receipts, hotel rooms, laundry equipment, exported services, theater capacity, and personnel and payroll by type.)

The following items represent the last three items (although item numbers vary) used on all forms.

N	ЭТЕ		em 13 only if your port form, begins w		umber (CFN), shown	in the addr	ess label			
It	em 13 – OWNER	SHIP, CONTR	OL, AND LOCATIONS	OF OPERATION						
a	Is this establis owned or contro another entity?		097 1 ☐ YES → 2 ☐ NO	NTER DWNING DR	R CONTROLLING ENTI	El No. (9 dig		IP CDD	E	
b.	Does this estable own or control entity or entities	any other	098 1 ☐ YES → 2 ☐ NO	NTER DWNED DR	CDNTRDLLED ENTITY	El No. (9 dig		CDDE		
c.	at the end of 19)82? ———			n the address label (or as			075	Numbe	er
	Continue with s	ame format in	item 14 (or attach a se	parate sheet) if ne	ecessary.		<u> </u>			
	NAME, ADDRE	SS, AND ZIP	CDDE				Receipts or revenue	Mil. 081	Thou.	Dol.
1	KIND-DF-BUSI	NESS DESCRI	PTION				Annual payroll	082		
							Census use	088		
	NAME, ADDRE	SS, AND ZIP	CDDE				Receipts or revenue	Mil. 081	Thou.	Dol.
2	KIND-DF-BUSI	NESS DESCRI	PTION				Annual payroll	082	 	
							Census use	088		
					may be essential in under					
Name	of person to cor	tact regarding	this report - Print or	type	Period covered by this report —>	FROM: Mo	Year -	ro:	Mo. Y	ear
Telep		Area code	Number	Extension	Signature of authorized	person		ate		
FDRM							US GOVERNME	T PRINTING O	FEICE 1982 - 5	59-111/33

APPENDIX C.

Kind-of-Business Titles and Reporting-Form Numbers

Listed below are service industries kind-of-business titles and their corresponding reporting-form numbers. Requests for copies of any of these forms, including the inquiries used to classify establishments by kind of business, should be directed to the Business Division, Bureau of the Census, Washington, D.C. 20233.

SIC code	Title	Reporting form CB-	SIC	Title	Reportin form CB
70	HOTELS, ROOMING HOUSES, CAMPS, AND OTHER LODGING PLACES		73	BUSINESS SERVICESCon.	
			7392 pt.	Management and administrative services	730
7011 pt.	Hotels, 25 guestrooms or more	7001		Public relations services	730
7011 pt.	Hotels, less than 25 guestrooms		7392 pt.	Management consulting services	730
7011 pt.	Motels, tourist courts		7392 pt.	Economic and sociological research	730
011 pt.	Motor hotels		7392 pt.	Consulting services, n.e.c	730
702	Rooming and boarding houses	7002	7393 pt.	Detective agencies and guard services	730
032	Sporting and recreational camps Trailering parks and camp sites for transients	7002 7002		Armored car services Burglar and fire alarm systems	730 730
04	Organization hotels and lodging houses, on		7373 pc.	Bulgial and life alarm systems	, 50
	membership basis	7002	7394 pt.	Equipment rental	730
			7394 pt.	Equipment leasing, except finance leasing	730
2	PERSONAL SERVICES		7394 pt.	Leasing and rental of heavy construction	730
			7394 pt.	Rental of heavy construction equipment with	/ 30
211	Power laundries, family and commercial	7201	/334 pc.	operators	730
212	Carment pressing and agents for laundries and	7 20 1			
213	dry cleanersLinen supply	7201	7395	Photofinishing laboratories	730
214	Diaper service		7396	Trading stamp services (sales offices)	730
215 pt.	Coin-operated laundries and dry-cleaning stores	7201	7397	Testing laboratories and facilities	730
215 pt.	Coin-operated laundry machine routes		7399 pt.	Sign painting shops	730
216	Dry-cleaning plants, except rug cleaning	7201		Interior designing	730
217	Carpet and upholstery cleaning	7 20 1		Telephone answering services	730
218	Industrial launderers	7201	7399 pt.	Water softening services	730
219	Laundry and garment services, n.e.c	7 20 1	7399 pt.	Packaging and labeling services	730 730
22	Photographic studios, portrait	7303	/337 pc.	Miscerialieous business services, mercer.	1 ,30
23	Beauty shops	7203			
24	Barber shops	7203	75	AUTOMOTIVE REPAIR, SERVICES, AND GARAGES	
25	Shoe repair, shoe shine, and hat-cleaning shops	7203			
26	Funeral service and crematories	7 20 2	7512 pt.	Passenger car rental, without drivers	750
29 pt. 29 pt.	Reducing salons and health clubs, except resorts	7203	7512 pt.	Passenger car leasing, except finance leasing	750 750
29 pt. 29 pt.	Tax preparation services	7 203 7 203	7513 pt. 7513 pt.	Truck rental, without drivers Truck leasing, except finance leasing	750
27 pc.	Other personal services, meetings	, 203	7519	Utility trailer and recreational vehicle rental	750
3	BUSINESS SERVICES		7523	Parking lots	750
311	Advertising agencies	7301	7525	Parking structures	750
312	Outdoor advertising services	7301	7531	Top and body repair shops	750
313	Radio, TV, publishers' advertising representatives.	7301	7534	Tire retreading and repair shops	7.50
319	Advertising, n.e.c	7301	7535	Paint shops	750
			7538 pt.	General automotive repair shops, except diesel	750
32 pt.	Adjustment and collection agencies	7302	7538 pt.	Diesel repair shops	7.50 7.50
32 pt. 32 pt.	Mercantile reporting agencies Consumer credit reporting agencies	7302 7302	P	Auto electrical and fuel system services	750
, pe.	consumer credit reporting agencies	,302	7539 pt.	Glass replacement and repair	7.50
331	Prince and advantage of the second	7308	7539 pt.	Brake, front end, and wheel alignment	7 50
332	Direct mail advertising services Blueprinting and photocopying services	7308	7539 pt.	Exhaust system services (muffler shops)	750
333 pt.	Commercial photography	7303	7539 pt.	Transmission repair shops	7.50
333 pt.	Commercial art	7303	7539 pt.	Other automotive repair shops, n.e.c	7.50
333 pt.	Craphic arts and related design and commercial		7542	Car washes	750
	photography, n.e.c	7303	7549	Other automotive services	750
339	Stenographic services; and reproduction	7308			
	services, n.e.c	/308	76	MISCELIANEOUS REPAIR SERVICES	
341	Window cleaning	7308			
42	Disinfecting and exterminating services	7308	7622	Radio and TV repair shops	760
49	Cleaning and maintenance services, n.e.c	7308	7623	Refrigeration and air-conditioning repair	
5 61	News syndicates Employment agencies	7308 7308	7629	shops Electrical and electronic repair shops, n.e.c	760 760
362 pt.	Office help supply services	7308	763	Watch, clock, and jewelry repair snops, n.e.c	760
362 pt.	Help supply, except office workers	7308	764	Reupholstery and furniture repair	760
369	Facilities management services	7308			
272		730/	7692	Welding repair	760
372 374 pt.	Computer programming and other software services	7304	7694 7699 pt.	Farm machinery and equipment repair shops	760 760
574 рс.	Data processing services, except facilities management	7304	7699 pt.	Lawnmower, saw, knife, tool sharpening and	/ 60
374 pt.	Computer facilities management	7304	, oss per	repair	760
		7304	7699 pt.	Sewer and septic tank cleaning services	760
379	Computer related services, n.e.c	7504	1033 pc.	Court and copera commenced contractions	, 0.

SIC	Title	Reporting form CB-	SIC code	Title	Reporting form CB-
78	MOTION PICTURES		80	HEALTH SERVICES, EXCEPT HOSPITALSCon.	
7813	Motion picture production, except for TV	7801	8051	Skilled nursing care facilities	8004
7814	Motion picture, tape production for TV	7801	8059	Nursing and personal care facilities, n.e.c	8004
7819	Services allied to motion picture production	7802	8071	Medical laboratories	8003
7823	Motion picture film exchanges	7801	8072	Dental laboratories	8003
7824	Film or tape distribution for TV	7801	808	Outpatient care facilities	8004
7829	Services allied to motion picture distribution	7802	809	Health and allied services, n.e.c	8004
7832	Motion picture theaters, except drive-in	7803			
7833	Drive-in motion picture theaters	7803	81	LEGAL SERVICES	
79	AMUSEMENT AND RECREATION SERVICES, EXCEPT	ł	81 pt.	Offices of lawyers	8100
	MOTION PICTURES		81 pt.	Legal aid societies and similar legal services	8100
707		=005	, , , , , , , , , , , , , , , , , , ,	and the state of t	0100
791 pt.	Public dance halls or ballrooms	7905	022 / 0	CRIT COURT DEVICE STORY COURT COURT	
791 pt.	Dance schools, including children's and professionals'	7905	823, 4, 9	SELECTED EDUCATIONAL SERVICES	
7922 pt.	Producers of live theatrical productions	7901	823	Libraries and information centers	8200
7922 pt.	Producers of radio and TV shows, except tape	7901	8241	Correspondence schools	8200
7922 pt.	Artists' and entertainers' managers or	///	8243	Data processing schools	8200
F	agents, concert bureaus, booking agents	7901	8244	Business and secretarial schools	8200
7922 pt.	Other theatrical services	7901	8249	Vocational schools, except vocational high	
7929 pt.	Dance groups and artists	7901		schools, n.e.c	8 200
7929 pt.	Symphony orchestras, opera companies, and		829	Schools and educational services, n.e.c	8200
	chamber music organizations	7901	1		
7929 pt.	Other music and entertainment presentations	7901	83	SOCIAL SERVICES	
7932	Billiard and pool establishments	7902	832	7-16-6 1-1 1 6 61 61 61	0200
7933	Bowling alleys	7902	833	Individual and family social services	8300
7941 pt.	Baseball clubs	7902	033	services	8300
7941 pt.	Football clubs	7902	835	Child day care services	8300
7941 pt.	Other professional sports clubs	7902	836	Residential care	8300
7941 pt.	Managers and promoters	7902 7902	839	Social services, n.e.c	8300
7948 pt. 7948 pt.	Auto racetrack operation	7902			
7948 pt.	Dog racetrack operation	7902	84	NONCOMMERCIAL MUSEUMS, ART GALLERIES, AND	i
7948 pt.	Racing stables and racing, n.e.c	7902		BOTANICAL AND ZOOLOGICAL GARDENS	
7992	Public golf courses	7905	8411	Nessessial success and autocallusts	700/
7993	Coin-operated amusement device operators	7905	8421	Noncommercial museums and art galleries Noncommercial arboreta, botanical, and	7904
7996	Amusement parks	7902	0421	zoological gardens	7904
7997	Membership sports and recreation clubs	7903		20010g1ca1 gardens	7 704
7999 pt.	Concession operators of amusement devices, rides	7905	0.6		
7999 pt.	Carnivals and circuses	7905	86	SELECTED MEMBERSHIP ORGANIZATIONS	
7999 pt.	Fairs	7905	861	Dusiness associations	9600
7999 pt.	Commercial museums, art galleries, and		862	Business associations Professional membership organizations	8600 8600
	botanical and zoological gardens	7904	864	Civic, social, and fraternal associations	8600
7999 pt.	Roller skating rinks	7905	869	Membership organizations, n.e.c	8600
7999 pt.	Ice skating rinks	7905			
7999 pt.	Other amusement and recreation services, n.e.c	7905	89	MISCELLANEOUS SERVICES	
80	HEALTH SERVICES, EXCEPT HOSPITALS		001 6		0001
801	Offices of physicians	8001	891 pt. 891 pt.	Architectural services	8901 8901
802	Offices of physicians	8001		Surveying services	8901
803	Offices of osteopathic physicians	8001	892 pc.	Noncommercial educational, scientific, and	0901
8041	Offices of chiropractors	8001	,,,,,,,,,,,,,,,,,,,,,,,,,,,,,,,,,,,,,,,	research organizations	7305
8042	Offices of optometrists	8001	893	Accounting, auditing, and bookkeeping services	8902
8049	Offices of health practitioners, n.e.c	8001	899	Services, n.e.c	8902


APPENDIX D. Standard Metropolitan Statistical Areas

[Titles and definitions shown for SMSA's are those established by the Office of Management and Budget, as of January 1982]

Standard Metropolitan Statistical Areas

SMSA and definition	SMSA and definition
Columbia, Mo. Boone County, Mo.	St. Joseph, Mo. Andrew County, Mo. Buchanan County, Mo.
Joplin, Mo.¹ Jasper County, Mo. Newton County, Mo. Kansas City, MoKans. Johnson County, Kans. Wyandotte County, Kans. Cass County, Mo. Clay County, Mo. Jackson County, Mo. Platte County, Mo. Ray County, Mo.	St. Louis, MoIII. Clinton County, III. Madison County, III. Monroe County, III. St. Clair County, III. Franklin County, Mo. Jefferson County, Mo. St. Charles County, Mo. St. Louis County, Mo. St. Louis city, Mo. St. Louis city, Mo. Christian County, Mo. Greene County, Mo.

¹New SMSA since 1977 Economic Censuses. ²Independent of any county and considered a county equivalent.



APPENDIX E.

Percent of Receipts/Revenue Based on Administrative Records and Estimation for the State: 1982

Table E-1. Firms Subject to Federal Income Tax

[includes only establishments with payroll. For meaning of abbreviations and symbols, and for more information on reliability of data, see introductory text]

	Kind of business or operation	Percent of receipts‡-				Percent of receipts‡-	
SIC code		From administra- tive records ¹	Estimated ²	SIC code	Kind of business or operation	From administra- tive records ¹	Estimated
	Total	1	1	7 3	Business services—Con.		
70	Hotels, motels, and other lodging places	0	1	7394 7394 pt	Equipment rental and leasing services	1	
7011	Hotels, motor hotels, and motels	0	1	7394 pt. 7394 pt. 7394 pt.	Equipment rental Equipment leasing, except finance leasing Leasing and rental of heavy construction equipment without operators	1	2
7011 pt. 7011 pt. 7011 pt. 7011 pt.	Hotels, 25 guestrooms or more	0 0 1	0 0 3 1	7394 pt.	equipment without operators Rental of heavy construction equipment with operators	2 2	
7011 pt. 7011 pt.	Motels, tourist courts		0	Other 73 732	Other business services Credit reporting, collection agencies Adjustment and collection agencies Mercantile reporting agencies Consumer credit reporting agencies		
702, 3, 4 703 7032 7032 7033 702, 4 702 704	Other lodging places Trailering parks and camps Sporting and recreational camps Trailering parks and camp sites for transients Rooming, boarding, and membership lodging Rooming and boarding houses Organization hotels and lodging houses, on membership basis	2 2 1 5	2 0 0	732 pt. 732 pt. 732 pt. 732 pt.		1	(D)
7033 702, 4	Rooming, boarding, and membership lodging	1	4	7331	Direct mail advertising services		;
704	Organization hotels and lodging houses, on membership hasis	,	0	7332	Blueprinting and photocopying services		
72	Personal services	1	1	7333 7333 pt. 7333 pt.	Commercial photography, art, and graphics	1	
721 7215	Laundry, cleaning, and garment services	1 2	1	7333 pt. 7333 pt.	Commercial art Graphic arts and related design and commercial photography, n.e.c.	0	1
7215 pt.	Coin-operated laundries and dry-cleaning stores	1	2	7339	Stenographic services; and reproduction services, n.e.c.	1	
7215 pt. 721 ex.	Coin-operated laundry machine routes Other laundry, cleaning, and garment services	2	1	736 7361	Personnel supply services Employment agencies	(D)	(D
7215 7211 7216	Power laundries, family and commercial*	1	1	7362 7362 pt.	Help supply services	0	
Other 721 7212	Dry-cleaning plants, except rug cleaning* Laundry and cleaning services, n.e.c.* Garment pressing and agents for laundries	1	1	7362 pt. 7369	Personnel supply services Employment agencies Help supply services Office help supply services Help supply, except office workers Facilities management services		(D
7213 7217	and dry cleaners Linen supply* Carpet and upholstery cleaning	2 0 1	2	7391 7397	Research and development laboratories Testing laboratories and facilities	1 0	
7218 7214, 9	Industrial launderers* Other laundry, garment services, including diaper*	1	o 1	7393 7393 pt. 7393 pt. 7393 pt.	Detective agencies and protective services Detective agencies and guard services Armored car services Burglar and fire alarm systems	0 0	
7214 7219	Diaper service* Laundry and garment services, n.e.c	(D) (D)	(D) (D)	7395		,	
722	Photographic studios, portrait		1	7399 pt. 7399 pt. 7399 pt.	Photofinishing laboratories* Sign painting shops Interior designing Telephone answering services	1 2 1	2
723, 4 723 724	Beauty and barber shops Beauty shops Barber shops	2 2 2	2 2 2	735, 7396, 7399 pt. 735	Other business services, n.e.c.	1	
725 726	Shoe repair, shoe shine, and hat-cleaning shops Funeral service and crematories	2	1	7396 7399 pt. 7399 pt.	News syndicates	(D) 2 0	(D
729 729 pt.	Miscellaneous personal services Reducing salons and health clubs, except resorts Tax preparation services Other personal services, n.e.c.	1	2	7399 pt.	Miscellaneous business services, n.e.c Automotive repair, services, and garages	1	
729 pt. 729 pt.	Tax preparation services		1	1	Automative rental and lessing without drivers	0	
73	Business services		1	751 7512 pt. 7512 pt. 7513 pt.	Passenger car rental, without drivers Passenger car leasing, except finance leasing	0 0	
731			1	7513 pt. 7513 pt. 7519	Passenger car rental, without drivers Passenger car rental, without drivers Passenger car leasing, except finance leasing Truck rental, without drivers Truck leasing, except finance leasing Utility trailer and recreational vehicle rental	0	
7311 7312	Advertising	0	2 0	7519			
7313 7319	Radio, TV, publishers' advertising representativesAdvertising, n.e.c	0 2	0	7523 7525	Automobile parking Parking lots Parking structures	0	
734	Services to dwellings and other buildings	1	1	753 7538	Automotive repair shops General automotive repair shops	1 2	
7341 7342	Window cleaning	7	1	7538 pt.	General automotive repair shops, except diesel	2	
7349	Cleaning and maintenance services, n.e.c.	1	i	7538 pt. 7531	Diesel repair shops Top and body repair shops	0	
737 7372	Computer and data processing services Computer programming and other software	0	0	7534, 5, 9	Other automotive repair shops	1	
7374 7374 pt.	services Data processing services Data processing services, except facilities	0	0	7534 7535 7539 pt.	Tire retreading and repair shops Paint shops Auto electrical and fuel system services	0 1 1	(
7374 pt. 7379	management Computer facilities management Computer related services, n.e.c.	0 0	0 5 0		Radiator repairGlass replacement and repair	1	-
7392	Management, consulting, and public relations	1	3	7539 pt. 7539 pt. 7539 pt.	Brake, front end, and wheel alignment Exhaust system services (muffler shops) Transmission repair shops	2	
7392 pt. 7392 pt.	Services Management and administrative services Public relations services	0 2	1 1	7539 pt. 7539 pt.	Other automotive repair shops, n.e.c.	0	2
7392 pt. 7392 pt. 7392 pt. 7392 pt. 7392 pt.	Management consulting services Economic and sociological research Consulting services, n.e.c.	1 0	1 8		Automotive services, except repair Car washes Other automotive services	2 3 2	2

See footnotes at end of table.

Table E-1. Firms Subject to Federal Income Tax-Con.

[includes only establishments with payroll. For meaning of abbreviations and symbols, and for more information on reliability of data, see introductory text]

(molados om	y establishmente with payron. Tor meaning or abbreviation	1		T		T	
		Percent of r	eceipts‡-			Percent of r	eceipts‡-
SIC code	Kind of business or operation	From administra-	Estimated ²	SIC code	Kind of business or operation	From administra-	Estimated ²
76	Miscellaneous repair services	1	1	78, 79	Amusement and recreation services, including motion pictures—Con.	uve records.	Estimated
				79 ex. 792,	Commercial sports and other amusement and		
762	Electrical and electronic repair shops	1	1	3	recreation services—Con.		
7622 7623, 9	Radio and TV repair shopsOther electrical and electronic repair shops	2	0 2	79 ex. 792, 3, 4	Other amusement and recreation services	1	1
7623 7629	Refrigeration and air-conditioning repair shops _ Electrical and electronic repair shops, n.e.c	2 1	2 2	791 791 pt. 791 pt.	Dance halls, studios, and schools Public dance halls or ballrooms Dance schools, including children's and	1 3	1 0
764	Reupholstery and fumiture repair	2	1	701 p	professionals'		1
704	reapholotoly and furniture repair	_		7992 7993	Public golf coursesCoin-operated amusement device operators	2	1
				7996	Amusement parks	0	0
763, 9 763	Other repair shops and related services Watch, clock, and jewelry repair	1 2	1	7997	Membership sports and recreation clubs	1	2
769 7692	Watch, clock, and jewelry repair Miscellaneous repair and related services Welding repair	1 4	1 2	7999 7999 pt.	Amusement and recreation services, n.e.c Concession operators of amusement devices,	2	1
7694	Armature rewinding shops	0	0	7999 pt.	rides Carnivals, circuses, and fairs	3 0	3 3
7699 7699 pt.	Repair shops and related services, n.e.c Farm machinery and equipment repair shops_ Lawnmower, saw, knife, tool sharpening and	2 3	3	7999 pt.	Carnivals and circuses	(D)	(0)
7699 pt.	Lawnmower, saw, knife, tool sharpening and repair	2	1	7999 pt. 7999 pt.	FairsOther commercial recreation and	(D)	
7699 pt. 7699 pt.	Sewer and septic tank cleaning services Other repair and related services, n.e.c	1	2	7999 pt.	amusements Commercial museums, art galleries, and	2	1
7000 PL	Cutor repair and related services, in.e.e.	-		7999 pt.	botanical and zoological gardens	(D)	(D)
				7999 pt.	Roller skating rinkslce skating rinks Other amusement and recreation services,	(D)	(D)
78, 7 9	Amusement and recreation services, including motion pictures	0	1	7999 pt.	n.e.c	2	1
	monon protection	•	· ·	80, ex. 806	Health services, except hospitals	1	1
				801	Offices of physicians	1	1
781, 2 7813	Motion picture production, distribution, and services_ Motion picture production, except for TV	0	0	803	Offices of dentistsOffices of osteopathic physicians	1	1
7814 7819	Motion picture, tape production for TV Services allied to motion picture production	0 (D)	(D)	8041 8042	Offices of osteopathic physicians Offices of chiropractors Offices of optometrists	1 0	2
7823 7824	Motion picture, tape production for TV Services allied to motion picture production Motion picture film exchanges Film or tape distribution for TV	0	0	805	Nursing and personal care facilities	1	
7829	Services allied to motion picture distribution	(D)	(D)	8051 8059	Skilled nursing care facilities	0	2
				8049, 807,	Nursing and personal care facilities, n.e.c Other health services	1	2
783	Motion picture theaters	0	0	8, 9 807	Medical and dental laboratories		
7832 7833	Motion picture theaters, except drive-in Drive-in motion picture theaters	0	0	8071	Medical laboratories	0	i
	·			8072 8049, 808, 9	Dental laboratoriesOther health services, n.e.c	1	3
792	Producers, orchestras, and entertainers	0	1	8049	Offices of health practitioners, n.e.c.	3	1
7922	Producers, orchestras, and entertainers Theatrical producers (except motion picture) and miscellaneous theatrical services	0	3	808 809	Outpatient care facilities Health and allied services, n.e.c	1	2
7922 pt. 7922 pt.	Producers of live theatrical productions Producers of radio and TV shows, except tape _	0	3	81	Legal services	1	1
7922 pt.	Artists' and entertainers' managers or agents,			823, 4, 9	Selected educational services		3
7922 pt.	concert bureaus, booking agents Other theatrical services Bands, orchestras, actors, and other entertainers	0 1	8 5	823	Libraries and information centers	0	0
7929	Bands, orchestras, actors, and other entertainers and entertainment groups	0	0	824 8241	Correspondence schools and vocational schools	0	2 0
7929 pt. 7929 pt.	Dance groups and artists	(D)	(D)	8243 8244	Data processing schools	(D) (D)	(D) (D)
·	Symphony orchestras, opera companies, and chamber music organizations	(D)	(D)	8249	Vocational schools, except vocational high	1	(5)
7929 pt.	Other music and entertainment presentations	0	0	829	schools, n.e.cSchools and educational services, n.e.c	0 2	4
793	Davidson allows and billiands and and			891	Engineering, architectural, and surveying services_	0	0
	Bowling alleys and billiards and pool establishments	1	1	891 pt. 891 pt.	Architectural services Engineering services	0	0
7932 7933	Billiard and pool establishments Bowling alleys	2 1	3 1	891 pt.	Surveying services	4	1
				893	Accounting, auditing, and bookkeeping services	1	1
79 ex. 7 92,	Commercial sports and other amusement and			83, 892, 9	Social and other services	1	3
3 794	recreation services Commercial sports	1 0	1 3	83 835	Social servicesChild day care services	1 2	3 2
7941	Professional sports clubs, managers, promoters	0	,	832, 3, 6, 9 832	Other social services Individual and family social services	1 2	3 4
7941 pt. 7941 pt.	Baseball clubs Football clubs		(D) (D) ² (D) 0	833	Job training and vocational rehabilitation		
7941 pt.	Other professional sports clubs	(D) (D) ² (D) o	(U)	836	services	0 2	0 4
7941 pt. 7948	Managers and promoters Racing, including track operation	(D) 0	(D) 0	839	Social services, n.e.c	1	3
7948 pt. 7948 pt.	Auto race track operation Horse race track operation	0	0	892, 9 892	Other services Noncommercial educational, scientific, and	2	2
7948 pt. 7948 pt.	Dog race track operation Racing stables and racing, n.e.c	0 2	ő	899	research organizationsServices, n.e.c.	0 3	7 0
7 5 TO PL	ridding stables and facility, fl.e.c.		U	033	COLVICES, ILC.C.	3	

[‡] Coverage symbols: 0—Less than 10 percent; 1—10 to 19 percent; 2—20 to 29 percent; 3—30 to 39 percent; 4—40 to 49 percent; 5—50 to 59 percent; 6—60 to 69 percent; 7—70 to 79 percent; 8—80 to 89 percent; 9—90 percent or more.

¹Includes receipts information obtained from administrative records of other Federal agencies. ²Includes receipts information which was imputed based on historic company ratios or administrative records, or on industry averages.


Table E-2. Firms Exempt From Federal Income Tax

[includes only establishments with payroll. For meaning of abbreviations and symbols, and for more information on reliability of data, see introductory text]

		Percent of revenue‡-				Percent of revenue‡-	
SIC code	Kind of business or operation	From administrative records ¹	Estimated ²	SIC code	Kind of business or operation	From administrative records ¹	Estimated ²
	Total	0	1	805, 8, 9	Selected health services	0	0
7011 pt., 7032, 704	Hotels, camps, and membership lodging	0	1	805 8051 8059	Nursing and personal care facilities Skilled nursing care facilities	0	0 0
7011 pt. 7032	HotelsSporting and recreational camps	0	5 0	808 809	Nursing and personal care facilities, n.e.c. Outpatient care facilities Health and allied services, n.e.c.	0	1
7032	Organization hotels and lodging houses, on membership basis		1	81	Legal aid societies and similar legal services	(D)	(D)
7391, 2, 7	Research, testing, and consulting services	(D)	(D)	823, 4, 9	Selected educational services	1	0
			, ,				
7391 7392	Research and development laboratories Management, consulting, and public relations	(D)	(D)	823 824	Libraries and information centersCorrespondence schools and vocational schools	(D) (D)	(D) (D)
7397	services Testing laboratories and facilities	(D)	2 (D)	8241, 9	Correspondence and vocational schools, except vocational high schools, n.e.c.	3	0
792, 7997,	Selected amusement, recreation, and related			8243, 4	Data processing, business, and secretarial schools	(D)	(D)
7999 pt., 84	services	0	0	829	Schools and educational services, n.e.c.	0	Ť
-				83	Social services	0	0
792 7922	Producers, orchestras, and entertainers Theatrical producers (except motion picture) and	0	0	835	Child day care services	o	1
	miscellaneous theatrical services	0	0	832, 3, 6, 9	Other social services	0	ò
7929	Bands, orchestras, actors, and other entertainers and entertainment groups	o	0	832 833	Individual and family social services Job training and vocational rehabilitation services_	0 0	0
		, i		836	Residential care	ŏ	1
7999 pt., 84	Museums, art galleries, and botanical and zoological gardens	(D)	(D)	839	Social services, n.e.c	0	1
7999 pt.	Commercial museums, art galleries, and botanical		, ,	861, 2, 4, 9	Selected membership organizations	1	1
84	and zoological gardensNoncommercial museums, art galleries, and	(D)	(D)	861	Business associations	1	1
	botanical and zoological gardens	0	2	864	Civic, social, and fraternal associations	1 1	Ó
8411 8421	Noncommercial museums and art gallenes Noncommercial arboreta, botanical and	(D)	(D)	862, 9 862	Other membership organizations Professional membership organizations	0	3
	zoological gardens	(D)	(D)	869	Membership organizations, n.e.c.	ŏ	5
7997 7999 pt.	Membership sports and recreation clubs	1 (D)	0 (D)	892	Noncommercial educational, scientific, and research organizations	o	0

[‡] Coverage symbols: 0—Less than 10 percent; 1—10 to 19 percent; 2—20 to 29 percent; 3—30 to 39 percent; 4—40 to 49 percent; 5—50 to 59 percent; 6—60 to 69 percent; 7—70 to 79 percent; 8—80 to 89 percent; 9—90 percent or more.

¹Includes revenue information obtained from administrative records of other Federal agencies. ²Includes revenue information which was imputed based on historic company ratios or administrative records, or on industry averages.



APPENDIX F. Geographic Notes

Cameron is in Clinton and De Kalb Counties.

Centralla is in Audrain and Boone Counties; it annexed into Audrain County in November 1977.

Excelsior Springs is in Clay and Ray Counties.

Hannibal is in Marion and Ralls Counties.

Independence is in Clay and Jackson Counties.

Jefferson City is in Callaway and Cole Counties.

Joplin is in Jasper and Newton Counties.

Kansas City is in Clay, Jackson, and Platte Counties.

Lee's Summit is in Cass and Jackson Counties.

Monett is in Barry and Lawrence Counties.

Monroe City is in Marion and Monroe Counties.

Mountain Grove is in Texas and Wright Counties; it annexed into Texas County in March 1980.

Oak Grove is in Jackson and Lafayette Counties.


Pacific is in Franklin and St. Louis Counties.

Sikeston is in New Madrid and Scott Counties.

Sugar Creek is in Clay and Jackson Counties.

SullIvan is in Crawford and Franklin Counties.


Windsor is in Henry and Pettis Counties; it annexed into Pettis County in April 1972, but the annexation was not reported to the Bureau of the Census until the 1978 Boundary and Annexation Survey.



TEAR HERE

REFERENCE MATERIALS • ORDER FORMS • PUBLICATION CORRECTIONS


Please send me the items marked (X) below.						
Corrections (if there are any) for this publication—Service Industries, Missouri, SC82-A-26						
If you purchase several different reports from the 1982 Economic Censuses, you should complete this form from each of the reports and return it to the address shown below to receive publication corrections. However, you should complete the following on only one of the forms.						
☐ Guide to the 1982 Economic Censuses and Related Statistics						
☐ Monthly Product Announcement—A monthly notice of all products released by the Census Bureau during the previous month—useful primarily to persons who plan to purchase publications, tapes, etc., in the future.						
Publication announcements and order forms — Mark (X) subjects in which you are interested.						
Retail Trade		Economic Censuses of Outlying Areas (Puerto Rico, Guam, Virgin Islands, and Northern Mariana Islands)		Governments		
☐ Wholesale Trade	G			☐ Foreign Trade		
☐ Service Industries	☐ Er	nterprise S	tatistics	☐ Population		
☐ Construction Industries		inority- and wned Busi		Housing		
☐ Manufacturing	□ A	griculture		☐ International Statistics		
☐ Mineral Industries	□ c	ounty Busi	ness Patterns	Geography		
☐ Transportation		uarterly Fir	nancial Report	Guides, Catalogs, etc.		
Name				Mail completed form to		
Organization			12.	*		
Address/PO Box DUSD Bureau of the Census						
City		State	ZIP Code	Washington, D.C. 20233		





The Monthly Product Announcement is a free list describing all Census Bureau products that become available each month. Included are order forms for requesting materials from the Census and the U.S. Government Printing Office.

Computer Tape Files
Microfiche
Printed Maps
Publications




Subscribe to the Monthly Product Announcement.	Complete the coupon below.	No charge.
--	----------------------------	------------

Name

Organization

Mail to:

Data User Services Division
Customer Services (Publications)
Bureau of the Census
Washington, D.C. 20233



PUBLICATION PROGRAM

1982 CENSUS OF SERVICE INDUSTRIES

Publications of the 1982 Census of Service Industries, containing data on service industries establishments in the United States, are described below. Publications order forms for specific reports may be obtained from any Department of Commerce district office or from Data User Services Division, Customer Services (Publications), Bureau of the Census, Washington, D.C. 20233. The first results were issued in preliminary reports. Final detailed statistics are issued in separate paper-bound reports, which subsequently are assembled and reissued in cloth-bound volumes.

Final Reports

Geographic area series - 52 reports (SC82-A-1 to -52)

A separate paperbound report is being published for establishments with payroll for each State, the District of Columbia, and the United States. Each report presents general statistics for establishments of firms subject to Federal income tax, on number of establishments, receipts, payroll, and employment, by varied service classifications, for the United States, States, the District of Columbia, SMSA's, counties, and places with 300 service establishments or more, by kind of business. Greater kind-of-business detail is shown for larger areas. In addition, for places with 2,500 inhabitants or more and for all counties, statistics are provided on number of establishments and receipts for five major kind-ofbusiness groups. For establishments of firms exempt from Federal income tax, statistics are presented on number of establishments, revenue, payroll, and employment by varied service classifications, for the United States, States, the District of Columbia, and SMSA's. Greater kind-ofbusiness detail is shown for larger areas. For each State, the District of Columbia, and the United States, 1982 data are provided on receipts/revenue and employees per establishment, and on receipts/revenue and payroll per employee. Comparative statistics showing percent changes in receipts/expenses and payroll between 1977 and 1982 also are shown.

Industry series - 5 reports (SC82-I-1 to -5)

The first report (SC82-I-1) presents data based on size of establishment, size of company or firm (firm size is based on all establishments operated by a firm within the same kind of business or kind-of-business group for which data are presented), and legal form of organization. Establishment statistics are presented by receipts/revenue size and by employment size; statistics for firms, by receipts revenue size (including concentration by largest firms), by employment size, and by number of establishments operated (single units and multiunits). Statistics are presented for establishments with payroll by kind of business on the number of establishments, receipts revenue, payroll, and employment for the United States.

A report (SC82-I-2) on capital expenditures, depreciable assets, and operating expenses presents data for firms with payroll for the United States by major kinds of business. Operating expenses include annual payroll, supplemental labor costs, purchased services, etc. Receipts data also are provided.

Three other reports (SC82-I-3 to -5) contain data for hotels, motels, and other lodging places; the motion picture industry; and other miscellaneous subjects. Data are presented for the United States as a whole and, where feasible, for States and SMSA's.

Final Report Volumes

- Volume I. 1982 Census of Service Industries—Summary and Industry Statistics. Includes data previously issued in series SC82-I.
- Volume II. 1982 Census of Service Industries—Geographic Area Statistics. Includes data previously issued in series SC82-A.

Microfiche

Every final report in the 1982 Census of Service Industries also will be available on microfiche.

Public-Use Computer Tapes

Selected data—detailed information by geographic area—also are available on public-use computer tapes. For the selected data, these tapes will provide the same information found in the final reports. Public-use computer tapes are available for users who wish to summarize, rearrange, or process large amounts of data. These tapes, with corresponding technical documentation, are sold by Data User Services Division, Customer Services (Tapes), Bureau of the Census, Washington, D.C. 20233.

OTHER ECONOMIC CENSUS REPORTS

Data on retail trade wholesale trade, construction industries, manufactures mineral industries, transportation, enterprise statistics, minority owned business enterprises, and women-owned businesses also are available from the 1982 Economic Censuses. A separate series of reports covers the censuses of outlying areas—Puerto R co, Virgin Islands of the United States, Guam, and the Northern Marianas. Separate announcements describing these reports are available free of charge from Data User Services Division Customer Services (Publications). Bureau of the Census, Washington, D.C. 20233

Superintendent of Documents U.S. Government Printing Office Washington, D.C. 20402

Official Business
Penalty for Private Use, \$300



POSTAGE AND FEES PAID U.S. DEPARTMENT OF COMMERCE COM-202

Special Fourth-Class
Rate-Book



