LIBRARY BUREAU OF THE CENSUS



1982

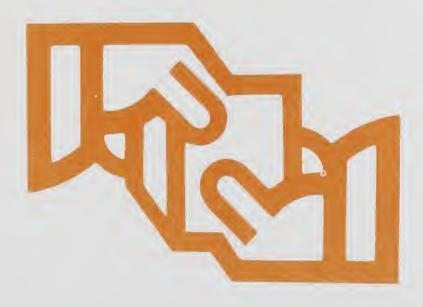
Census HD 9981.4 .U54x 1984 [v.1] pt.49 c.3

Census of Service Industries

SC82-A-49

GEOGRAPHIC AREA SERIES

West Virginia



The publications
from the 1982 Economic and
Agriculture Censuses are dedicated
to the memory of Shirley Kallek,
Associate Director for Economic Fields.
During her career at the Bureau of the
Census (1955 to 1983), she continually
directed efforts to improve
the timeliness and accuracy of
economic statistics.

1982

Census of Service Industries

SC82-A-49

GEOGRAPHIC AREA SERIES

West Virginia

Issued November 1984



U.S. Department of Commerce

Malcolm Baldrige, Secretary Clarence J. Brown, Deputy Secretary Sidney Jones, Under Secretary for Economic Affairs

> BUREAU OF THE CENSUS John G. Keane, Director



BUREAU OF THE CENSUS

John G. Keane, Director C. L. Kincannon, Deputy Director

Charles A. Waite, Associate Director for Economic Fields

John H. Berry, Assistant Director for **Economic and Agriculture Censuses**

> **BUSINESS DIVISION** Howard N. Hamilton, Chief

ACKNOWLEDGMENTS - Many persons participated in the various activities of the 1982 Census of Service Industries. Primary direction of the program was performed by Shirley Kallek, Associate Director for Economic Fields (until May 1983), Charles A. Waite, her successor, and Michael G. Farrell, Assistant Director for Economic and Agriculture Censuses (until August 1984), and John H. Berry, his successor.

This report was prepared in the Business Division under the general direction of Gerald F. Cranford, Chief (until December 1983), and Howard N. Hamilton, his successor. Bobby E. Russell, Assistant Division Chief for Census Programs, was responsible for the overall planning and management of the census of service industries; he also coordinated Business Division's activities with other divisions.

Planning and implementing this report were under the direction of Sidney O. Marcus, Chief, Service Census Branch, with primary staff assistance by Jack B. Moody, Rockwell Livingston, Leatrice D. Hines, Thomas E. Bell, Tom S. Hinman, Kathryn B. Cheza, Helen M. Reilly, and Donna L. Nafzinger. Alvin H. Barten, Chief, Cross Industries Branch, with primary staff assistance by Edward D. Walker, coordinated activities, specifications, and procedures with the other economic censuses. Computer programs were developed under the general supervision of Howard R. Dennis, Assistant Division Chief for Data Processing. William C. Wester, Chief, Census Programming Branch, assisted by Steven G. McCraith, Judith A. McKay, William E. Jagg, and Robert J. Hemmig, was primarily responsible for planning and implementing the programs. The computer programs were developed by Leonard S. Sammarco, Jane M. Jaworski, Ann Chen Liau, Janice S. Farquhar, Donald K. Salzman, and Christina Arledge. Emory G. Fuller and Pearl E. Young were responsible for scheduling and control of computer processing. Quality control and sample design were under the direction of Nash J. Monsour, Assistant Division Chief for Research and Methodology, with primary staff assistance by Joseph K. Garrett, Carl A. Konschnik, and Michael Z. Shimberg. Dorothy J. Reynolds, Assistant Division Chief for Current Programs, provided valuable assistance in coordinating the current survey interface.

Systems and procedures for mailout, receipt, correspondence, data input, industry classification, other clerical processing, administrative record processing, and quality control, along with the associated electronic computer programs, were developed in the Economic Surveys Division, W. Joel Richardson, Chief.

Planning, design, review, and composition of report forms were performed in the Administrative Services Division, Robert L. Kirkland, Chief.

Publication planning, design, editorial review, composition, and printing procurement were performed in the Publications Services Division, Raymond J. Koski, Chief.

Geographic coding procedures and associated computer programs were developed in the Geography Division, Robert W. Marx, Chief.

Mailout preparation and receipt operations, clerical and analytical review activities, data keying, and geocoding review were performed in the Data Preparation Division, Don L. Adams, Chief.

Computer processing was performed in the Computer Services Division, C. Thomas DiNenna, Chief (until February 1984), and John E. Halterman, his successor.

Photocomposition programs for the statistical tables were developed in the Systems Support Division, Larry J. Patin, Chief (until October 1983), and Arnold E. Levin, his successor.

The overall planning and review of the census operations were performed by the staff of the office of the Assistant Director for Economic and Agriculture Censuses.

Special acknowledgment is also due the many businesses whose cooperation has contributed to the publication of these data.

Library of Congress Cataloging in Publication Data

Census of service industries (1982) 1982 census of service industries.

Contents: [1] Geographic area series - [2] Industry

Supt. of Doc. no.: C 3.257/3: SC82-A-

Service industries—United States—Statistics.

I. United States. II. Title. Bureau of the Census.

HD9981.4.C46

1984

338.4'7'000973

83-600218

For sale by Superintendent of Documents, U.S. Government Printing Office, Washington, D.C. 20402.

INTRODUCTION

ECONOMIC CENSUSES OVER TIME

The early beginnings of America's industrial output were first measured in the United States in the 1810 Decennial Census and again in 1820, when questions on manufacturing were included with those for population. Beginning with the 1840 Decennial Census, there were enumerations of manufactures and mineral industries at 10-year intervals up to and including the year 1900 for manufactures and 1940 for mineral industries. The latter census was again taken for 1954, 1958, 1963, and 1967.

Because of the increasing dominance of manufacturing in the early 20th century, Congress directed that quinquennial censuses of manufactures be taken beginning in 1905. However, from 1919 through 1939, these censuses were conducted every 2 years. The need for warrelated current surveys in the early 1940's postponed the next census of manufactures until 1948 (for 1947). That census was again taken for 1954, 1958, 1963, and 1967.

Retail and wholesale trade data were first collected in 1930, and in 1933 information on selected service industries was added to the data-collection operation. These business censuses, as they were called, were again taken for 1935, 1939 (as part of the 1940 decennial program), 1948, 1954, 1958, 1963, and 1967.

Information on construction industries was first obtained in 1930 and again for 1935 and 1939. Data for the full spectrum of construction industries were not gathered again until 1968 (for 1967).

The need for transportation data to supplement information available from existing governmental or private sources was recognized by Congress in the late 1950's and early 1960's. The census of transportation (consisting of several surveys) was first taken for 1963 and again for 1967.

Since 1967, all of the above censuses have been taken quinquennially as part of the Census Bureau's economic census program. (For the 1977 censuses, the coverage of the service industries was broadened from "selected services" to all services, except religious organizations and private households. A total of 41 additional four-digit standard industrial classifications1 (SIC's) in 7 SIC major groups was added to the scope of the census. While most of the industries included for the first time for 1977 were covered again for 1982, some were not, i.e., hospitals; elementary and secondary schools; colleges, universities, and professional schools; junior colleges and technical institutes; labor unions and similar labor organizations; and political organizations.)

The first manufacturing census for an outlying area was conducted in Puerto Rico for the year 1909. Thereafter, with the exception of 1929, a census was taken at 10-year intervals through 1949. The first censuses of retail trade, wholesale trade, and selected service industries in Puerto Rico were conducted for 1939. These censuses also were taken for the years 1949, 1954, 1958, 1963, and 1967. A census of construction industries was first introduced in Puerto Rico for 1967. These censuses of Puerto Rico have been taken since then for the years 1972, 1977, and 1982.

Censuses of manufactures, retail trade, wholesale trade, and selected service industries were conducted in Guam and the Virgin Islands of the United States for 1958, 1963, 1967, 1972, 1977, and 1982. Censuses of mineral industries were taken in the Virgin Islands of the United States for the years 1958, 1963, and 1967 but not since that time. A census of construction industries was also undertaken in these areas for 1972, 1977, and 1982.

Retail trade, wholesale trade, selected service industries, manufacturing, and construction industries were canvassed for the first time in the Northern Mariana Islands in 1983 (for 1982).

For 1982, the economic censuses and agriculture censuses were conducted concurrently.

USES OF THE ECONOMIC CENSUSES

The economic censuses are the major source for facts about the structure and functioning of the Nation's economy and provide essential information for government, business, industry, and the general public. They provide an important part of the framework for such composite measures as the gross national product, inputoutput measures, indexes of industrial production, and indexes measuring productivity and price levels. Information from the censuses is used to establish sampling frames and as benchmarks for current surveys of business activity, which are essential for measuring short-term economic conditions.

State and local governments use census data to assess business activities within their jurisdictions. The private sector uses the data to forecast general economic conditions; analyze sales performance; lay out sales territories; allocate funds for advertising; decide on locations for new plants, warehouses, or stores; and measure potential markets in terms of size, geographic areas, kinds of business, and kinds of products made or sold.

Following every census, thousands of businesses and other users purchase reports. Likewise, census facts are widely disseminated by trade associations, business journals, and newspapers. Volumes containing census statistics are available in most major public and college libraries. All 1982 data are available on microfiche from the U.S. Government Printing Office and most data on

^{&#}x27;Standard Industrial Classification Manual: 1972. For sale by Superintendent of Documents, U.S. Government Printing Office, Washington, D.C. 20402. Stock No. 041-001-00066-6. 1977 Supplement. Stock No. 003-005-00176-0.

computer tape from the Census Bureau. Finally, the more than 50 State Data Centers also are suppliers of economic census statistics.

AUTHORITY AND SCOPE OF THE ECONOMIC CENSUSES

The economic censuses are required by law under title 13 of the United States Code, sections 131, 191, and 224, which directs that they be taken at 5-year intervals for the years ending in 2 and 7. The 1982 Economic Censuses covered manufacturing, mining, construction industries, retail trade, wholesale trade, service industries, and selected transportation activities. Special programs also cover minority-owned and women-owned businesses. The next economic censuses are scheduled to be taken in 1988 for the year 1987.

CENSUS OF SERVICE INDUSTRIES

The 1982 Census of Service Industries, part of the 1982 Economic Censuses, covered service industries as defined in the Standard Industrial Classification (SIC) Manual,¹ except Hospitals (SIC 806), Elementary and secondary schools (SIC 821), Colleges, universities, professional schools, and junior colleges (SIC 822), Labor unions and similar labor organizations (SIC 863), Political organizations (SIC 865), Religious organizations (SIC 866), Private households (SIC 881), and governmental organizations classified in the covered industries.

Data are presented for establishments in the following classifications:

SIC code	Title
70	Hotels, rooming houses, camps, and other lodging places
72	Personal services
73	Business services
75	Automotive repair, services, and garages
76	Miscellaneous repair services
78, 79	Amusement and recreation services, including motion pictures
80, ex. 806	Health services, except hospitals
81	Legal services
823, 4, 9	Selected educational services
83	Social services
84	Noncommercial museums, art galleries, and botanical and zoological gardens
861, 2, 4, 9	Selected membership organizations
89	Miscellaneous services

This series of reports presents data for service establishments of firms subject to Federal income tax and

¹Standard Industrial Classification Manual: 1972. For sale by Superintendent of Documents, U.S. Government Printing Office, Washington, D.C. 20402. Stock No. 041-001-00066-6. 1977 Supplement, Stock No. 003-005-00176-0.

(in separate tables) for firms which are exempt from Federal income tax under provisions of section 501 of the Internal Revenue Code. For 1982, only establishments with some payroll during the year are included; for previous census years, all establishments are included. For a more detailed explanation, see appendix A.

Many of the "kinds of business" or operation included in this report are not commercial in the sense of a "forprofit" activity; and the terms used to describe commercial business units often are not descriptive of such services. However, in the aggregate measurement of the production and delivery of goods and services in the economy, an attempt is made to maintain as much conformity of measures as practicable. Therefore, while some of the data measures, concepts, or terms (such as "business," "establishment," and "firm") are not usually associated with many of the noncommercial and professional activities, it must be recognized that they refer to an economic unit, such as a physical location or legal entity, involved in the production or distribution of goods or rendering of services.

The basic tabulations in this report do not include data for establishments which are auxiliary (primary function is providing a service, such as warehouses) to service establishments within the same organization. Data for auxiliaries are presented for selected industrial classifications in tables included in the United States Summary report issued as part of this series. Data for auxiliaries are presented for more detailed industry breakdowns in a subsequent report issued as part of the 1982 Enterprise Statistics reports.

For the 1982 Census of Service Industries, large- and medium-size firms, plus all firms known to operate more than one establishment, were sent questionnaires to be completed and returned to the Bureau by mail. For most very small firms, data from existing administrative records of other Federal agencies were used instead. These records provided basic information on location, kind of business, receipts, payroll, number of employees, and legal form of organization. In addition, more detailed information for selected kinds of business was obtained on the various questionnaires.

Appendix A gives a more detailed explanation of census coverage and methodology.

CENSUS DISCLOSURE RULES

In accordance with Federal law governing census reports, no data are published that would disclose the operations of an individual establishment or business. However, the number of establishments in a kind-of-business classification is not considered a disclosure, so this information may be released even though other information is withheld.

GEOGRAPHIC AREAS COVERED

This report series presents data for the following areas:

- 1. The United States as a whole.
- 2. Each State and the District of Columbia.

- 3. Each standard consolidated statistical area (SCSA) defined by the Office of Management and Budget as of January 1, 1982, meeting the criteria published in the 1975 Standard Metropolitan Statistical Areas manual or Federal Register, January 3, 1980, Vol. 45, No. 2.23 An SCSA is an area used to facilitate the presentation and analysis of data for large concentrations of metropolitan populations. It includes two or more contiguous standard metropolitan statistical areas which have a population of at least 1,000,0004 and which meet specific criteria of urban character and of social and economic integration.
- 4. Each standard metropolitan statistical area (SMSA) defined by the Office of Management and Budget as of January 1, 1982, meeting the criteria published in the 1975 Standard Metropolitan Statistical Areas manual or Federal Register, January 3, 1980, Vol. 45, No. 2.3 An SMSA is an integrated economic and social unit with a population nucleus of at least 50,000 inhabitants.4 Each SMSA consists of one or more counties meeting standards of metropolitan character; in New England, cities and towns rather than counties are the component geographic units.
- 5. The area within the State outside standard metropolitan statistical areas.
- 6. Each county or county equivalent. 5 6
- 7. Each municipality of 2,500 inhabitants or more incorporated as a city, borough, village, or town.4 5

For the economic censuses, boroughs and census areas in Alaska, boroughs in New York, and towns in New York and Wisconsin are not included in this category.

8. Special economic urban areas (SEUA's), which include townships in New Jersey and Pennsylvania and towns in New England with 10,000 inhabitants or more.⁴

²Standard Metropolitan Statistical Areas, Revised Edition 1975 (for SMSA's prior to January 3, 1980). For sale by Superintendent of Documents, U.S. Government Printing Office, Washington, D.C. 20402 and Federal Register (for SMSA's since January 3, 1980), Vol. 45, No. 2, pages 956-963. Available from Office of Information and Regulatory Affairs, Office of Management and Budget, Washington, D.C. 20503.

On June 30, 1983, the Office of Management and Budget announced newly defined metropolitan statistical areas (MSA's), consolidated metropolitan statistical areas (CMSA's), and primary metropolitan statistical areas (PMSA's) into which previously defined SMSA's and SCSA's were restructured. The 1982 Economic Censuses publications do not present data for the newly defined areas. These areas were defined after 1982 publication plans were almost complete. Inclusion of the newly defined areas would have materially delayed the publication of the 1982 Economic Censuses reports. However, limited 1977 data for the new areas will be published in the 1984 edition of the State and Metropolitan Area Data Book, and limited 1982 data will be published in the 1985 edition.

*According to 1980 Census of Population.

Those defined as of January 1, 1982.

DOLLAR VALUES

All dollar values presented in this report are expressed in current dollars, i.e., 1982 data are expressed in 1982 dollars and 1977 data in 1977 dollars. Consequently, when making comparisons to prior years, users of the data should consider the inflation that has occurred.

RELIABILITY OF DATA

All data compiled in this report originated from either census questionnaires or administrative records of other Federal agencies and, therefore, are not subject to sampling errors. However, the data are subject to nonsampling errors. Nonsampling errors can be attributed to many sources: inability to identify all cases in the actual universe; definition and classification difficulties; differences in the interpretation of questions; errors in recording or coding the data obtained; and other errors of collection, response, coverage, and estimation for missing or misreported data.

The accuracy of these tabulated data is determined by the joint effects of the various nonsampling errors. No direct measurement of these effects has been obtained except for estimation for missing or misreported data; however, precautionary steps were taken in all phases of the collection, processing, and tabulation of the data in an effort to minimize the effects of nonsampling errors.

The Bureau of the Census obtains on computer tape limited information extracted from administrative records of other Federal agencies. This information is used in conjunction with other information available to the Census Bureau to develop estimates for small employers and other establishments for which responses were not received in time for publication. For an indication of the extent that data included in these reports were obtained from the administrative records of other Federal agencies and from estimation, rather than reports directly from respondents, see appendix E. Also, see appendix A for a more detailed explanation of census coverage and methodology.

MICROFICHE AND COMPUTER TAPES

The data in this report series are also available on microfiche and computer tapes. Microfiche reports are sold by the U.S. Government Printing Office. Computer tapes are sold by the Data User Services Division, Customer Services (Tapes), Bureau of the Census, Washington, D.C. 20233.

SPECIAL TABULATIONS

Special tabulations of data collected in the 1982 Census of Service Industries may be obtained, depending on availability of time and personnel, on computer tape or in tabular form. The data will be in summary form and subject to the same rules prohibiting disclosure of confidential information (including name, address, kind of business, or other data for individual business establishments or companies) as are the regular publications.

See appendix F for Alaska, Louisiana, Maryland, Missouri, Montana, Nevada, Virginia, and District of Columbia county equivalents.

Special tabulations are prepared on a cost basis. A request for a cost estimate, as well as exact specifications on the type and format of the data to be provided, should be directed to the Chief, Business Division, Bureau of the Census, Washington, D.C. 20233.

To discuss a special tabulation before submitting specifications, call 301-763-5282.

ABBREVIATIONS AND SYMBOLS

The following abbreviations and symbols are used in this publication:

- * See kind-of-business descriptions in appendix A for treatment of plant outlets.
- ** Data not provided because establishments without payroll are classified only at a broader kind-of-business level by the Internal Revenue Service.
- Represents zero.

- Not available. Data for most establishments without payroll were extracted from information reported by businesses on Internal Revenue Service (IRS) Form 1040, Schedule C. These data could not be published as planned because many businesses were miscoded by IRS into miscellaneous categories rather than being classified in the specific kind of business.
- (D) Withheld to avoid disclosing data for individual companies; data are included in broader kind-of-business totals.
- (IC) Independent city.(NA) Not available.(NC) Not comparable.(X) Not applicable.
- n.e.c. Not elsewhere classified. pt. Part.
- r Revised.
 SIC Standard Industrial Classification.
 SCSA Standard Consolidated Statistical Area.
- SMSA Standard Metropolitan Statistical Area.

Users' Guide for Locating Statistics in This Report by Table Number

Information shown in tables								Table							
information snown in tables	1a	1b	2a	2b	За	3b	4a	4b	5a	5b	6	7	8	9	10
GEOGRAPHIC AREAS															
The State	×	х	Х	Х	Х	Х	x	X					X	X	>
trea of the State not in any SMSA counties in the State									Х	X	١x	¹X	X ² X	x	² ×
DATA ITEMS ³															
stablishments	×	X	X	Х			X X	X	X X	X	X X	×	×		
Revenue	X	×	X	X			×	×	X	X	×	X	×		
First quarter payroll	x	x					x	x	X.	x	x	x	X		
including March 12 977 to 1982 comparative statistics	X	Х	X				X	X	×	X	X	X	X		
(receipts, payroll)			^	X											
Receipts per establishment					X	X									
xpenses per establishment					X	×									
Expenses per employee					X	X									
Employees per establishment					X	X									
Counties ranked by volume of receipts														X	
receipts															2)

Includes areas with 300 or more service establishments of firms subject to Federal income tax.

²Includes places with 2,500 inhabitants or more, according to the 1980 Census of Population.

³See Explanation of Terms, appendix A.

Users' Guide for Locating Statistics in the 1982 Census of Service Industries Reports

		Inform	nation show	n in repor	ts by kind	of busines	s or indust	try categ	ory	
Report and geographic area	Number of estab- lish- ments	Receipts/ Revenue (\$1,000)	Payroll (\$1,000)	Number of employ- ees	Selected ratios	Receipts size and employ- ment size of establish- ments and firms	Concentration ratio of largest firms		Legal form of organi- zation	Selected topics
GEOGRAPHIC AREA SERIES										
United States State	x x x x x	x x x x x	x x x x x	× × × × ×	××					
ESTABLISHMENT AND FIRM SIZE (INCLUDING LEGAL FORM OF ORGANIZATION)										
CAPITAL EXPENDITURES, DEPRECIABLE ASSETS, AND OPERATING EXPENSES	×	X	х	х		х	X	×	×	
United States		X	х						х	X
AND OTHER LODGING PLACES United States	X X X	X X X	× ×	X X						×
MOTION PICTURE INDUSTRY										
United States State	X X X	× × ×	××	X X						×
MISCELLANEOUS SUBJECTS										
United States State	X X X	X X X	X X X	X X X						X X X

West Virginia

CONTENTS

[Page numbers listed here omit the prefix that appears as part of the number of each page]

User User	eduction	VI VII
TAB	BLES	
1b. 2a. 2b. 3a. 3b. 4a. 4b. 5a. 5b. 6. 7. 8. 9.	Summary Statistics for Firms Subject to Federal Income Tax for the State: 1982 Comparative Statistics for Firms Subject to Federal Income Tax for the State: 1982 and 1977 Comparative Statistics for Firms Subject to Federal Income Tax for the State: 1982 and 1977 Selected Ratios for Firms Subject to Federal Income Tax for the State: 1982 Selected Ratios for Firms Exempt From Federal Income Tax for the State: 1982 Summary Statistics for Firms Subject to Federal Income Tax for the State: 1982 Summary Statistics for Firms Subject to Federal Income Tax for Standard Metropolitan Statistical Areas: 1982 Summary Statistics for Firms Exempt From Federal Income Tax for Standard Metropolitan Statistical Areas: 1982 Summary Statistics for Firms Subject to Federal Income Tax for the Area Outside Standard Metropolitan Statistical Areas: 1982 Summary Statistics for Firms Exempt From Federal Income Tax for the Area Outside Standard Metropolitan Statistical Areas: 1982 Summary Statistics for Firms Subject to Federal Income Tax for Counties With 300 Establishments or More: 1982 Summary Statistics for Firms Subject to Federal Income Tax for Places With 300 Establishments or More: 1982 Summary Statistics for Firms Subject to Federal Income Tax for Counties and for Places With 2,500 Inhabitants or More: 1982 Counties Ranked by Volume of Receipts of Firms Subject to Federal Income Tax: 1982 Places With 2,500 Inhabitants or More Ranked by Volume of Receipts of Firms Subject to Federal Income Tax: 1982	1 1 1 2 2 2 2 3 3 4
—— ДРР	PENDIXES	
A. B. C. D. E.	General Explanation General Questions Kind-of-Business Titles and Reporting-Form Numbers Standard Metropolitan Statistical Areas Percent of Receipts/Revenue Based on Administrative Records and Estimation for the State: 1982 Geographic Notes	B- C- D- E-

SUMMARY OF FINDINGS

FIRMS SUBJECT TO FEDERAL INCOME TAX

Data from the 1982 Census of Service Industries show that West Virginia's 7,424 service industries establishments of firms with payroll that were subject to Federal income tax had receipts totaling \$1.8 billion and payroll of \$633 million.

For establishments with payroll, receipts of offices of physicians totaled \$377 million, compared to \$188 million in 1977. Other leading service kinds of business in 1982 were hotels, motor hotels, and motels with receipts of \$169 million; legal services with \$130 million in receipts; and offices of dentists, \$82 million.

Receipts per establishment averaged \$237 thousand in 1982. Armature rewinding averaged \$1.3 million per establishment; nursing and personal care facilities, \$852 thousand; hotels, motor hotels, and motels, \$692 thousand; and outdoor advertising services, \$576 thousand.

Receipts per employee averaged \$35 thousand in 1982. Automotive rental and leasing services, without drivers had receipts per employee of \$71 thousand, which contrasts sharply with the \$11 thousand per employee average for child day care services and help supply services.

There were 50,243 paid employees (full- and part-time) working in service industries in the State as of mid-March 1982. Hotels, motor hotels, and motels had 6,545

employees; offices of physicians, 6,147 employees; and nursing and personal care facilities, 3,554.

Kanawha County led all counties in the State, accounting for 22 percent of the State total for service industries receipts. Charleston had the largest receipts among the places in the State, with 16 percent of the State total.

ORGANIZATIONS EXEMPT FROM FEDERAL INCOME TAX

Data from the census show that West Virginia's 1,241 service industries establishments of firms and other organizations with payroll that were exempt from Federal income tax had revenue totaling \$264 million, expenses of \$247 million, and payroll of \$112 million in 1982.

For establishments in the tax-exempt category, outpatient care facilities had revenue of \$46 million. Other leading classifications were civic, social, and fraternal associations with revenue of \$36 million; and individual and family social services, \$25 million.

There were 12,166 paid employees (full- and part-time) working in establishments of organizations exempt from Federal income tax as of mid-March 1982. Civic, social, and fraternal associations had 1,984 employees; outpatient care facilities, 1,671; and individual and family social services, 1,650.

Table 1a. Summary Statistics for Firms Subject to Federal Income Tax for the State: 1982

	g of abbreviations and symbols, see autoductory text. For explanation to		All establi				Establishments with payroll						
SIC code	Kind of business or operation			Unincor busines opera						Paid employees			
		Number	Receipts (\$1,000)	Individual proprie- torships (number)	Partner- ships (number)	Number	Receipts (\$1,000)	Annual payroll (\$1,000)	First quarter payroll (\$1,000)	for pay period including March 12 (number)			
	Total	Ħ	11	Ħ	Ħ	7 424	1 759 317	633 366	148 845	50 243			
70	Hotels, motels, and other lodging places	#	Ħ	Ħ	#	274	172 794	57 132	12 234	6 671			
7011 7011 pt.	Hotels, motor hotels, and motels	#	#	#	#	244 55	168 796 78 981	56 170 30 664	12 104 6 444	6 545 3 039			
7011 pt. 7011 pt.	Hotels, 25 guestrooms or more Hotels, less than 25 guestrooms Motels, motor hotels, and tourist courts	**	**	••	••	55 35 20	77 866 1 115	30 459 205	6 396 48	2 982 57			
7011 pt. 7011 pt. 7011 pt.	Motels, motor notels, and tounst courts Motels, tourist courts Motor hotels	#	#	#	#	189 173 16	89 815 66 870 22 945	25 506 18 625 6 881	5 660 4 068 1 592	3 506 2 613 893			
702, 3, 4	Other lodging places		Ħ	Ħ	++	30	3 998	962	130	126			
703 702, 4	Trailening parks and camps Rooming, boarding, and membership lodging	#	#	#	#	21 9	3 400 598	808 154	86 44	84 42			
72	Personal services	#	Ħ	· #	#	1 327	145 602	48 544	11 236	6 21 2			
721 7215	Laundry, cleaning, and garment services Coin-operated laundries and dry cleaning Other laundry, cleaning, and garment services	#	#	#	#	255 82	42 591 4 730	14 531 1 058	3 009 252	1 753 213			
721 ex. 7215			#	#	ii	173	37 861	13 473	2 757	1 540			
7211 7216 Other 721	Power laundries, family and commercial* Dry-cleaning plants, except rug cleaning* Laundry and cleaning services, n.e.c.*	**	**	**	**	12 111 50	4 850 12 848 20 163	1 982 4 795 6 696	479 1 056 1 222	356 713 471			
7212	Garment pressing and agents for laundnes and dry		••	**	**	7	(D)	(D)	(D)	(D) 330			
7213 7217 7218	Linen supply* Carpet and upholstery cleaning Industrial launderers* Other laundry, garment services, including diaper*	**	**	**	**	7 25 6	10 574 1 570 7 721	3 864 481 2 271	946 62 196	330 49 78			
7214, 9	Other laundry, garment services, including diaper*	**	**	**	**	5	(D)	(D)	(D)	(D)			
722	Photographic studios, portrait	#	#	Ħ	##	49	5 451	1 263	299	241			
723, 4 723 724	Beauty and barber shops Beauty shops	#	#	#	#	666 616 50	33 935 31 464 2 471	15 068 13 988 1 080	3 490 3 237 253	2 138 2 029 109			
	Shoe repair, shoe shine, and hat-cleaning shops	#	#	#		14	950	348	81	49			
725 726 729	Funeral service and crematoriesMiscellaneous personal services	#	#	Ħ	#	219 124	48 473 14 202	13 171 4 163	3 167 1 190	1 010 1 021			
73	Business services	#	Ħ	Ħ	#	723	201 021	74 593	18 145	7 072			
731 7311	Advertising	#	#	#	#	32 18	12 211 (D)	4 653 (D)	1 175 (D)	308 (D) 133			
7312 7313 7319	Outdoor advertising services Radio, TV, publishers' advertising representatives Advertising, n.e.c.	**	**	**	**	11 1 2	6 339 (D) (D)	1 806 (D) (D)	492 (D) (D)	133 (D) (D)			
734		#	#	#	#	153	22 432	10 909	2 525	1 558			
7341 7342	Services to dwellings and other buildings Window cleaning Disinfecting and exterminating services Cleaning and maintenance services, n.e.c.	**	**	**	**	8 48	787 8 6 49	412 3 295	90 725	55 291			
7349 737	Computer and data processing services					97 47	12 996 20 879	7 202 7 846	1 710	1 212			
7372 7374	Computer programming and other software services Data processing services	# #	#	#	#	13 17	1 812 8 333	845 2 433	196 572	47 187			
7379	Computer related services, n.e.c		**	**	**	17	10 734	4 568	980	189			
7392 7394	Management, consulting, and public relations services	#	#	#	#	87 80	15 026 41 256	6 401 10 656	1 451 2 389	433 664			
Other 73 732	Other business services Credit reporting, collection agencies	##	#	#	#	324 64	89 217 8 329	34 128 3 432	8 857 793	3 686 404			
7331 7332 7333	Direct mail advertising services Blueprinting and photocopying services Commercial photography, art, and graphics	**	**	**	**	4 11 13	(D) 1 445 1 373	(D) 310 366	(D) 75 87	(D) 35 34			
7339	Stenographic services; and reproduction services, n.e.c.	••	••	**	**	7	958	367	94	27			
736 7361	Personnel supply services	**	••	**	**	42 20 21	11 352 (D)	8 438 (D)	2 818 (D)	979 (D) 922			
7362 7369	Help supply services	**	**	**	**	1	10 065 (D)	7 632 (D)	2 591 (D)	(D)			
7391 7397	Research and development laboratories Testing laboratories and facilities		**	**	**	6 23	1 498 8 507	607 3 448	133 851	35 235			
7393 7395 7399 pt.	Detective agencies and protective services — — — — — — — — — — — — — — — — — — —	**	**	**	**	51 11 7	12 380 (D) 910	7 459 (D) 326	1 768 (D) 70	1 040 (D) 30			
7399 pt. 7399 pt.	Interior designing Telephone answering services	::	**	**	**	5 7	643 1 134	182 294	49 71	24 53			
735, 7396, 7399 pt.	Other business services, n.e.c.	**	**	**	**	73	13 383	4 420	1 056	446			
7 5	Automotive repair, services, and garages	#	#	Ħ	#	630	108 514	26 501	6 370	2 567			
751	Automotive rental and leasing, without drivers		Ħ	Ħ	#	35	18 001	2 740	724	255			
752 7523 7525	Automobile parking	!!	#	#	#	48 40 8	3 930 3 194 736	979 738 243	248 184 64	156 118 38			

Table 1a. Summary Statistics for Firms Subject to Federal Income Tax for the State: 1982—Con.

			All establis	hments		Establishments with payroll						
SIC code	Kind of business or operation			Unincor busines opera	ses or					Paid employees		
		Number	Receipts (\$1,000)	Individual proprie- torships (number)	Partner- ships (number)	Number	Receipts (\$1,000)	Annual payroll (\$1,000)	First quarter payroli (\$1,000)	for pay period including March 12 (number)		
7 5	Automotive repair, services, and garages—Con.											
753 7538 7538 pt. 7538 pt. 7531	Automotive repair shops	#	#	## ##	#	450 188 178 10 150	78 342 33 084 28 944 4 140 17 528	20 364 9 188 8 088 1 100 4 372	4 859 2 218 1 962 256 1 051	1 831 820 729 91 440		
7534, 5, 9 7534 7535 7539 pt. 7539 pt. 7539 pt. 7539 pt. 7539 pt. 7539 pt. 7539 pt.	Other automotive repair shops Tire retreading and repair shops Paint shops Auto electrical and fuel system services Radiator repair Glass replacement and repair Brake, front end, and wheel alignment Exhaust system services (mulfiler shops) Transmission repair shops Other automotive repair shops, n.e.c.	#	#	***	#	112 20 8 9 16 13 6 7 25 8	27 730 9 697 1 127 2 149 3 520 4 090 618 2 150 3 660 719	6 804 2 050 370 625 855 920 150 575 1 098 161	1 590 449 100 142 216 231 29 108 281 34	571 160 44 50 84 59 14 45 101		
754 7542 7549	Automotive services, except repair Car washes Other automotive services	##	#	##	##	97 59 38	8 241 3 950 4 291	2 418 1 113 1 305	539 258 281	325 203 122		
7 6	Miscellaneous repair services	#	Ħ	Ħ	#	361	15 3 9 1 3	52 481	13 354	3 27 3		
762 7622 7623, 9 7623 7629	Electrical and electronic repair shops Radio and TV repair shops Other electrical and electronic repair shops Refrigeration and air-conditioning repair shops Electrical and electronic repair shops, n.e.c.	# # # # # # # # # # # # # # # # # # # #	#	## ## ## ## ## ## ## ## ## ## ## ## ##	##	99 42 57 20 37	18 582 7 056 11 526 3 142 8 384	5 987 2 023 3 964 897 3 067	1 429 490 939 206 733	425 169 256 58 198		
764	Reupholstery and furniture repair	#	tt	tt	#	36	1 853	490	106	59		
763, 9 763 769 7692 7694 7699	Other repair shops and related services	#	**	#	#	226 3 223 27 44 152	133 478 539 132 939 3 029 57 050 72 860	46 004 191 45 813 1 028 21 045 23 740	11 819 41 11 778 267 5 496 6 015	2 789 15 2 774 107 1 107 1 560		
78, 79	Amusement and recreation services, including motion pictures	#	Ħ	Ħ	#	419	112 931	28 133	6 114	3 719		
781, 2	Motion picture production, distribution, and services	#	tt	tt	#	•	-	-				
783 7832 7833	Motion picture theaters. Motion picture theaters, except drive-in Drive-in motion picture theaters	#	#	##	##	85 50 35	16 562 13 658 2 904	2 932 2 300 632	575 497 78	552 468 84		
792 7922 7929	Producers, orchestras, and entertainers Theatrical producers (except motion picture) and miscellaneous theatrical services Bands, orchestras, actors, and other entertainers and entertainment groups	**	## ••	**	**	12 2 10	5 661 (D)	457 (D) (D)	97 (D) (D)	61 (D) (D)		
793 7932 7933	Bowling alleys and billiards and pool establishments Billiard and pool establishments Bowling alleys	##	#	##	#	56 10 46	12 413 482 11 931	4 248 99 4 149	1 105 19 1 086	679 11 668		
79 ex. 792,	Commercial sports and other amusement and recreation services _	#	tt	#	#	266	78 295	20 496	4 337	2 427		
794 7941 7948	Commercial sports Professional sports clubs, managers, promoters Racing, including track operation	#	#	##	#	18 2 16	(D) (D) (D)	(D) (D) (D)	(D) (D)	(D) (D) (D)		
79 ex. 792, 3, 4	Other amusement and recreation services	#	#	## **	#	248	(D)	(D)	(D)	(D)		
791 7992 7993 7996 7997	Dance halls, studios, and schools Public golf courses Coin-operated amusement device operators Amusement parks Membership sports and recreation clubs	**	**	**	**	25 20 56 1 59	936 (D) 12 978 (D) 8 736	253 (D) 3 042 (D) 3 061	63 (D) 633 (D) 578	80 (D) 254 (D) 396		
7999 7999 pt. 7999 pt. 7999 pt.	Amusement and recreation services, n.e.c. Concession operators of amusement devices, rides Carnivals, circuses, and fairs Other commercial recreation and amusements	**	**	**	**	87 4 3 80	10 615 (D) (D) 9 845	3 141 (D) (D) 2 995	619 (D) (D) 600	397 (D) (D) 379		
80, ex. 806	Health services, except hospitals	Ħ	Ħ	Ħ	Ħ	2 235	5 83 084	246 569	57 611	13 3 98		
801 802 803 8041 8042	Offices of physicians Offices of dentists Offices of osteopathic physicians Offices of chiropractors Offices of optometrists	# # # # # # # # # # # # # # # # # # # #	##	#	# # # #	1 223 544 35 74 151	376 571 82 435 6 505 8 636 18 427	175 483 25 304 1 792 2 167 3 591	40 963 5 790 444 432 819	6 147 2 151 149 194 378		
805	Nursing and personal care facilities	##	#	##	##	65	55 378	26 777	6 505	3 554		
8049, 807, 8, 9 807 8071 8072 8049, 808,	Other health services Medical and dental laboratories Medical laboratories Dental laboratories Other health services, n.e.c.	# # #	# # # # #	# # # # #	# # #	143 53 18 35 90	35 132 15 026 8 479 6 547 20 106	11 455 4 871 2 189 2 682 6 584	2 658 1 239 669 570 1 419	825 334 127 207 491		
9	Legal services	"	#	" #	#	742	129 648	32 624	7 335	2 449		

Table 1a. Summary Statistics for Firms Subject to Federal Income Tax for the State: 1982—Con.

[For meaning of abbreviations and symbols, see introductory text. For explanation of terms and comparability of 1977 and 1982 censuses, see appendix A]

			All establis	shments		Establishments with payroll						
SIC code	Kind of business or operation			busine	porated sses or ations					Paid employees		
		Number	Receipts (\$1,000)	Individual proprie- torships (number)	Partner- ships (number)	Number	Receipts (\$1,000)	Annual payroll (\$1,000)	First quarter payroll (\$1,000)	for pay period including March 12 (number)		
823, 4, 9	Selected educational services	Ħ	Ħ	Ħ	Ħ	21	5 846	2 200	552	251		
823 824 829	Libraries and information centers Correspondence schools and vocational schools Schools and educational services, n.e.c.	**	**	**	**	10 11	4 986 860	1 928 272	493 59	223 28		
891	Engineering, architectural, and surveying services	Ħ	Ħ	Ħ	#	253	72 041	35 902	8 696	2 004		
891 pt. 891 pt. 891 pt.	Architectural services Engineering services Surveying services	**	**	**	**	48 128 77	12 776 51 907 7 358	5 273 26 854 3 775	1 342 6 390 964	289 1 356 359		
893	Accounting, auditing, and bookkeeping services	Ħ	Ħ	Ħ	Ħ	303	50 314	18 587	4 644	1 347		
83, 892, 9	Social and other services	Ħ	Ħ	Ħ	Ħ	136	23 609	10 100	2 554	1 280		
83 835 832, 3, 6, 9 892, 9	Social services Child day care services Other social services. Other services	**	**	**	** ** **	119 52 67 17	20 071 3 443 16 628 3 538	8 685 1 593 7 092 1 415	2 194 401 1 793 360	1 188 316 872 92		

Table 1b. Summary Statistics for Firms Exempt From Federal Income Tax for the State: 1982

SIC code	Kind of business or operation	Establishments (number)	Revenue (\$1,000)	Annual payroll (\$1,000)	First quarter payroll (\$1,000)	Paid employees for pay period including March 12 (number)
	Total	1 241	263 833	112 375	26 901	12 166
7011 pt., 7032, 704	Hotels, camps, and membership lodging	50	4 571	1 224	240	202
7011 pt. 7032 704	HotelsSporting and recreational campsOrganization hotels and lodging houses, on membership basis	2 13 35	(D) (D) 2 876	(D) (D) 628	(D) (D) 160	(D) (D) 136
7391, 2, 7	Research, testing, and consulting services	2	(D)	(D)	(D)	(D)
7391 7392 7397	Research and development laboratories	2	(D)	(D)	(D) - -	(D) - -
792, 7997, 7999 pt., 84	Selected amusement, recreation, and related services	74	17 2 57	6 7 2 5	1 198	634
792 7922	Producers, orchestras, and entertainers Theatrical producers (except motion picture) and miscellaneous	9	1 355	646	133	71
	theatrical services	4	690	348	58	30
7929	Bands, orchestras, actors, and other entertainers and entertainment groups	5	665	298	75	41
7999 pt., 84	Museums, art galleries, and botanical and zoological gardens	9	1 165	581	131	57
7999 pt. 84	Commercial museums, art galleries, and botanical and zoological gardens Noncommercial museums, art galleries, and botanical and	4	265	119	30	13
8411 8421	zoological gardens Noncommercial museums and art galleries Noncommercial arboreta, botanical and zoological gardens	5 5	900 900 -	462 462	101 101 -	44 44 -
7997 7999 pt.	Membership sports and recreation clubs	51 5	13 276 1 461	5 278 220	918 16	499 7
805, 8, 9	Selected health services	128	81 585	39 449	9 386	3 344
805 8051 8059 808 809	Nursing and personal care facilities	17 8 9 90 21	23 369 15 154 8 215 46 262 11 954	12 708 8 585 4 123 23 434 3 307	2 994 2 060 934 5 589 803	1 393 838 555 1 671 280
81	Legal aid societies and similar legal services	13	2 707	1 686	368	98
823, 4, 9	Selected educational services	28	5 848	1 931	458	182
823 824 8241, 9	Libraries and information centers Correspondence schools and vocational schools Correspondence and vocational schools, except vocational high	12 11	1 604 1 726	351 407	81 93	59 40
	schools, n.e.c. Data processing, business, and secretarial schools	11	1 726	407	93	40
8243, 4 829	Schools and educational services, n.e.c.	5	2 318	1 173	284	83

Table 1b. Summary Statistics for Firms Exempt From Federal Income Tax for the State: 1982—Con.

[Includes only establishments with payroll. For meaning of abbreviations and symbols, see introductory text. For explanation of terms and comparability of 1977 and 1982 censuses, see appendix A]

SIC code	Kind of business or operation	Establishments (number)	Revenue (\$1,000)	Annual payroll (\$1,000)	First quarter payroll (\$1,000)	Paid employees for pay period including March 12 (number)
83	Social services	390	84 359	36 331	9 029	4 840
835 832, 3, 6, 9 832 833 836 839	Child day care services Other social services Individual and family social services Job training and vocational rehabilitation services Residential care Social services, n.e.c.	48 342 146 44 34 118	6 130 78 229 25 068 13 217 6 671 33 273	3 529 32 802 13 905 6 135 2 957 9 805	887 8 142 3 494 1 491 698 2 459	481 4 359 1 650 1 018 348 1 343
861, 2, 4, 9	Selected membership organizations	548	62 6 20	21 524	5 217	2 690
861 864 862, 9 862 869	Business associations Civic, social, and fraternal associations Other membership organizations Professional membership organizations Membership organizations, n.e.c.	85 389 74 27 47	12 063 36 019 14 538 4 407 10 131	4 016 12 153 5 355 1 505 3 850	1 011 2 903 1 303 379 924	238 1 984 468 97 371
892	Noncommercial educational, scientific, and research organizations	8	(D)	(D)	(D)	(D)

Table 2a. Comparative Statistics for Firms Subject to Federal Income Tax for the State: 1982 and 1977

			All	establishmer	its		Establishments with payroll							
					Receipts		F	Receipts		Ann	nual payroll			
SIC code	Kind of business or operation	1982 (number)	1977 (number)	1982 (\$1,000)	1977 (\$1,000)	Percent change 1977 to 1982	1982 (\$1,000)	1977 (\$1,000)	Percent change 1977 to 1982	1982 (\$1,000)	1977 (\$1,000)	Percen change 1977 to 1982		
	Total	Ħ	16 341	#	1 187 633	(NA)	1 759 317	(D)	(D)	633 366	(D)	(D		
70	Hotels, motels, and other lodging places	Ħ	5 56	#	100 706	(NA)	172 794	97 069	78.0	57 1 32	30 432	87.7		
7011 7011 pt. 7011 pt. 7011 pt. 7011 pt. 7011 pt. 7011 pt.	Hotels, motor hotels, and motels	# #	338 82 256	# # # # # # # # # # # # # # # # # # # #	95 543 38 942 56 601	(NA) (NA) (NA)	168 796 78 981 77 866 1 115 89 815 66 870 22 945	94 204 38 781 37 824 957 55 423 38 900 16 523	79.2 103.7 105.9 16.5 62.1 71.9 38.9	56 170 30 664 30 459 205 25 506 18 625 6 881	29 635 15 166 14 944 222 14 469 9 834 4 635	89.5 102.2 103.6 -7.7 76.3 89.4 48.5		
702, 3, 4 703 702, 4	Other lodging places Trailening parks and camps Rooming, boarding, and membership lodging	# #	(NC) 155 (NC)	# #	(NC) 3 966 (NC)	(X) (NA) (X)	3 998 3 400 598	(NC) 1 996 (NC)	(X) 70.3	962 808	(NC) 518 (NC)	(X 56.0		
72	Personal services	#	4 069	#	126 579	(NA)	145 602	106 120	37.2	48 544	36 244	33.9		
721	Laundry, cleaning, and garment services	"	440	"	36 489	(NA)	42 591	33 871	25.7	14 531	12 161	19.5		
7215	Coin-operated laundries and dry	#	194	#	5 792	(NA)	4 730	4 005	18.1	1 058	812	30.3		
721 ex. 7215 7211	Other laundry, cleaning, and garment services	Ħ	246	#	30 697	(NA)	37 861	29 866	26.8	13 473	11 349	18.7		
7216	commercial* Dry-cleaning plants, except rug	**	••	**	••	**	4 850	5 203	-6.8	1 982	2 578	-23.1		
Other 721 7212	cleaning*Laundry and cleaning services, n.e.c.*_	**	**	**	**	::	12 848 20 163	9 935 14 728	29.3 36.9	4 795 6 696	3 747 5 024	28.0 33.3		
7213 7217 7218	Garment pressing and agents for laundries and dry cleaners Linen supply* Carpet and upholstery cleaning Industrial launderers*	::	**	**	**	::	(D) 10 574 1 570 7 721	123 5 646 445 8 296	(D) 87.3 252.8 -6.9	(D) 3 864 481 2 271	36 1 701 149 3 052	(D) 127.2 222.8 -25.6		
7214, 9	Other laundry, garment services, including diaper*	**	**	**	••	**	(D)	218	(D)	(D)	86	(D)		
722	Photographic studios, portrait	Ħ	183	#	4 775	(NA)	5 451	3 246	67.9	1 263	773	63.4		
723, 4 723 724	Beauty and barber shops Beauty shops Barber shops	#	2 330 1 690 640	#	38 807 30 831 7 976	(NA) (NA) (NA)	33 935 31 464 2 471	27 538 24 604 2 934	23.2 27.9 -15.8	15 068 13 988 1 080	12 658 11 526 1 132	19.0 21.4 -4.6		
725 728 729	Shoe repair, shoe shine, and hat-cleaning shops	#	68 263 785	# # #	1 428 35 599 9 481	(NA) (NA) (NA)	950 48 473 14 202	940 34 364 6 161	1.1 41.1 130.5	348 13 171 4 163	305 8 490 1 857	14.1 55.1 124.2		

Table 2a. Comparative Statistics for Firms Subject to Federal Income Tax for the State: 1982 and 1977—Con.

		All establishments						Est	ablishment	s with payroll		
				ı	Receipts			Receipts		An	nual payroll	
SIC code	Kind of business or operation	1982 (number)	1977 (number)	1982 (\$1,000)	1977 (\$1,000)	Percent change 1977 to 1982	1982 (\$1,000)	1977 (\$1,000)	Percent change 1977 to 1982	1982 (\$1,000)	1977 (\$1,000)	Percent change 1977 to 1982
73	Business services	tt	1 668	Ħ	' 11 1 36 2	(NA)	201 021	'9 8 9 0 3	103.3	74 593	138 237	95.1
731 7311 7312 7313	Advertising	<u>::</u>	114	##	7 229	(NA)	12 211 (D) 6 339	6 194 1 953 2 518	97.1 (D) 151.7	4 653 (D) 1 806	2 699 1 025 889	72.4 (D) 103.1
7319	representativesAdvertising, n.e.c.	**	**	**	**	**	(D) (D)	(D)	(D) (D)	(D) (D)	(D) (D)	(D) (D)
734 7341 7342 7349	Services to dwellings and other buildings Window cleaning Disinfecting and exterminating services _ Cleaning and maintenance services,	##	267	##	15 747	(NA)	22 432 787 8 649	14 764 521 5 208	51.9 51.1 66.1	10 909 412 3 295	8 056 303 2 039	35.4 36.0 61.6
707	n.e.c.				** E 060	(818)	12 996	9 035	43.8	7 202	5 714	26.0
737 7372	Computer and data processing services Computer programming and other software services	**	39	†† **	5 263	(NA)	20 879 1 812	5 116 574	308.1 215.7	7 846 845	1 910 264	310.8 220.1
7374 7379	Data processing services Computer related services, n.e.c	**	**	**	**	**	8 333 10 734	3 602 '2 987	131.3 259.4	2 433 4 568	1 246 '1 645	95.3 177.7
7392 7394	Management, consulting, and public relations services	#	368 138	#	8 644 20 978	(NA) (NA)	15 026 41 256	4 884 19 358	207.7 113.1	6 401 10 656	1 861 4 549	244.0 134.2
Other 73 732	Other business servicesCredit reporting, collection agencies	! !	742	11	′53 501 **	(NA)	89 217 8 329	'48 587 (D)	83.6 (D)	34 128 3 432	'19 162 (D)	78.1 (D)
7331 7332 7333	Direct mail advertising services Blueprinting and photocopying services Commercial photography, art, and	**	**	::	**	**	(D) 1 445	(D) (D)	(D) (D) (D)	(D) 310	(D) (D) (D)	(D) (D)
7339	graphicsStenographic services; and reproduction	**	**	**	**	**	1 373	(D)	(D)	366	(D)	(D)
	services, n.e.c.	**	**	**	**	**	958	(D)	(D)	367	(D)	(D)
736 7361 7362 7369	Personnel supply services	**	**	**	**	**	11 352 (D) 10 065 (D)	(D) 1 349 5 679 (D)	(D) (D) 77.2 (D)	8 438 (D) 7 632 (D)	(D) 712 3 974 (D)	(D) (D) 92.0 (D)
7391 7397 7393	Research and development laboratories _ Testing laboratories and facilities Detective agencies and protective	**	**	**	**	**	1 498 8 507	(D) 3 736	(D) 127.7	607 3 448	(D) 1 452	(D) 137.5
7395 7399 pt.	ServicesPhotofinishing laboratories*	**	**	**	**	**	12 380 (D) 910	5 084 11 561 501	143.5 (D) 81.6	7 459 (D) 326	2 955 1 937 143	152.4 (D) 128.0
7399 pt. 7399 pt. 735, 7396, 7399 pt.	Interior designing	**	**	**	**	**	643 1 134 13 383	(D) 451 8 436	(D) 151.4 58.6	182 294 4 420	(D) 240 2 985	(D) 22.5 48.1
7 5	Automotive repair, services, and garages _	Ħ	1 391	#	99 8 0 8	(NA)	108 514	88 866	22.1	26 501	20 459	29.5
751	Automotive rental and leasing, without drivers	tt	69	##	18 656	(NA)	18 001	18 262	-1.4	2 740	2 612	4.9
752 7523 7525	Automobile parking Parking lots Parking structures	#	54	##	2 948	(NA)	3 930 3 194 736	2 919 (D) (D)	34.6 (D) (D)	979 736 243	836 (D) (D)	17.1 (D) (D)
753 7538 7538 pt.	Automotive repair shops General automotive repair shops, General automotive repair shops,	#	1 026 550	##	68 874 33 542	(NA) (NA)	78 342 33 084	60 699 28 204	29.1 17.3	20 364 9 188	15 177 7 577	34.2 21.3
7538 pt. 7531	except diesel Diesel repair shops Top and body repair shops		319	**	13 781	(NA)	28 944 4 140 17 528	20 509 '5 788 11 662	41.1 -28.5 50.3	8 088 1 100 4 372	5 279 '1 548 2 778	53.2 -29.0 57.4
7534, 5, 9 7534 7535	Other automotive repair shops Tire retreading and repair shops Paint shops	#	157	##	21 551	(NA)	27 730 9 697 1 127	20 833 10 008 982	33.1 -3.1 14.8	6 804 2 050 370	4 822 2 256 222	41.1 -9.1 66.7
7539 pt. 7539 pt. 7539 pt. 7539 pt.	Auto electrical and fuel system services Radiator repair Glass replacement and repair Brake, front end, and wheel alignment_	**	**	**	**	**	2 149 3 520 4 090 618	1 709 2 293 1 205 573	25.7 53.5 239.4 7.9	625 855 920 150	467 437 184 226	33.8 95.7 400.0 -33.6
7539 pt. 7539 pt. 7539 pt.	Exhaust system services (muffler shops) Transmission repair shops Other automotive repair shops, n.e.c.	**	**	**	**	**	2 150 3 660 719	822 2 935 306	161.6 24.7 135.0	575 1 098 161	182 759 89	215,9 44.7 80.9
754 7542 7549	Automotive services, except repair Car washes Other automotive services	##	242	!!	9 330	(NA)	8 241 3 950 4 291	6 986 4 260 2 726	18.0 -7.3 57.4	2 418 1 113 1 305	1 834 1 106 728	31.8 .6 79.3
76	Miscellaneous repair services	#	1 250	Ħ	'126 427	(NA)	153 913	116 601	32.0	52 481	'3 7 0 98	41.5
762 7622 7623, 9	Electrical and electronic repair shops Radio and TV repair shops Other electrical and electronic repair	#	455 303	#	'16 877 9 675	(NA) (NA)	18 582 7 056	′12 237 6 712	51.9 5.1	5 987 2 023	'2 976 1 530	101.2 32.2
7623	shopsRefrigeration and air-conditioning repair	##	152	11	7 202	(NA)	11 526	'5 525	108.6	3 964	'1 446	174.1
7629	shops Electrical and electronic repair shops, n.e.c.	**	**	**	**	**	3 142 8 384	1 568 '3 957	100.4	897 3 067	473 '973	89.6 215.2
764	Reupholstery and furniture repair	#	206	++	'3 856	(NA)	1 853	'2 135	-13.2	490	681	-28.1

Table 2a. Comparative Statistics for Firms Subject to Federal Income Tax for the State: 1982 and 1977—Con.

		All establishments					Establishments with payroll							
					Receipts			Receipts		An	nual payroll			
SIC code	Kind of business or operation	1982 (number)	1977 (number)	1982 (\$1,000)	1977 (\$1,000)	Percent change 1977 to 1982	1982 (\$1,000)	1977 (\$1,000)	Percent change 1977 to 1982	1982 (\$1,000)	1977 (\$1,000)	Percent change 1977 to 1982		
76	Miscellaneous repair services—Con.													
763, 9 763 769	Other repair shops and related services Watch, clock, and jewelry repair Miscellaneous repair and related	#	589	#	105 694	(NA)	133 478 539	102 229 '377	30.6 43.0	46 004 191	33 441 189	37.6 1.1		
7692 7694 7699	services Welding repair Armature rewinding shops Repair shops and related services,	**	**	**	**	**	132 939 3 029 57 050	101 687 3 416 35 241	30.7 -11.3 61.9	45 813 1 028 21 045	33 252 1 234 12 489	37.8 -16.7 68.5		
78, 7 9	Amusement and recreation services, Including motion pictures	##	1 036	#	94 819	(NA)	72 860 112 931	63 030 87 2 93	15.6 29.4	23 740 28 133	19 529 18 718	21.6 50.3		
781, 2	Motion picture production, distribution, and services	++	9	#	(D)	(NA)	-		-	-		-		
783 7832 7833	Motion picture theaters Motion picture theaters, except drive-in Drive-in motion picture theaters	#	103	#	12 518	(NA)	16 562 13 658 2 904	(D) 8 315 (D)	(D) 64.3 (D)	2 932 2 300 632	(D) 1 463 (D)	(D) 57.2 (D)		
792 7922	Producers, orchestras, and entertainers Theatrical producers (except motion picture) and miscellaneous theatrical	#	279	##	3 947	(NA)	5 661	2 075	172.8	457	513	-10.9		
7929	services Bands, orchestras, actors, and other entertainers and entertainment groups			**	••	**	(D) (D)	1 416 659	(D) (D)	(D) (D)	353 160	(D) (D)		
793 7932 7933	Bowling alleys and billiards and pool establishments	#	100 42 58	# #	13 406 2 011 11 395	(NA) (NA) (NA)	12 413 482 11 931	12 640 1 425 11 215	-1.8 -66.2 6.4	4 248 99 4 149	3 561 229 3 332	19.3 -56.8 24.5		
79 ex. 792, 3 794 7941	Commercial sports and other amusement and recreation servicesCommercial sportsProfessional sports clubs, managers,	#	545	#	(D)	(NA) (NA)	78 295 (D)	(D) 42 103	(D) (D)	20 496 (D)	(D) 7 343	(D) (D)		
7948 79 ex. 792,	promotersRacing, including track operation Other amusement and recreation	#	**	#	::	(NA) (NA)	(D) (D)	(D) (D)	(D) (D)	(D) (D)	(D) (D)	(D) (D)		
79 6x. 792, 3, 4 791 7992 7993	services Dance halls, studios, and schools Public golf courses Coin-operated amusement device	#	**	##	**	(NA)	(D) 936 (D)	(D) 568 1 741	(D) 64.8 (D)	(D) 253 (D)	(D) 119 479	(D) 112.6 (D)		
7996 7997	operators Amusement parks Membership sports and recreation clubs	**	**	**	::	**	12 978 (D) 8 736	4 174 (D) 3 807	210.9 (D) 129.5	3 042 (D) 3 061	1 255 (D) 1 354	142.4 (D) 126.1		
7999 7999 pt.	Amusement and recreation services,	**		**	**	**	10 615	(D)	(D)	3 141	(D)	(D)		
7999 pt. 7999 pt.	Concession operators of amusement devices, ridesCarnivals, circuses, and fairsOther commercial recreation and	**	**	::	**	**	(D) (D)	(D) (D)	(D) (D)	(D) (D)	(D) (D)	(D) (D) 158.2		
80, ex. 806	Health services, except hospitals	tt	2 595	#	305 467	(NA)	9 845 5 83 084	4 362 289 695	125.7 101.3	2 995 246 569	1 160 99 0 22	149.0		
801 802 803 8041 8042	Offices of physicians Offices of dentists Offices of osteopathic physicians Offices of chiropractors Offices of optometrists	##	1 163 554 34 57 131	## ## ## ##	196 554 50 980 3 647 2 875 13 083	(NA) (NA) (NA) (NA) (NA)	376 571 82 435 6 505 8 636 18 427	188 281 49 164 3 461 2 493 12 250	100.0 67.7 88.0 246.4 50.4	175 483 25 304 1 792 2 167 3 591	66 819 13 117 715 467 1 613	162.6 92.9 150.6 364.0 122.6		
805 8049, 807,	Nursing and personal care facilities Other health services	†† ††	263 393	#	21 274 17 054	(NA) (NA)	55 378 35 132	19 856 14 190	178.9 147.6	26 777 11 455	10 046 6 245	166.5 83.4		
8, 9 807 8071 8072 8049, 808,	Medical and dental laboratories	##	73 25 48 320	##	8 449 3 522 4 927 8 605	(NA) (NA) (NA) (NA)	15 026 8 479 6 547 20 106	7 959 3 279 4 680 6 231	88.8 158.6 39.9 222.7	4 871 2 189 2 682 6 584	3 064 1 240 1 824 3 181	59.0 76.5 47.0 107.0		
81	Legal services	Ħ	1 039	#	82 435	(NA)	129 648	73 87 8	75.5	32 624	13 467	142.3		
82 3, 4 , 9	Selected educational services	#	336	#	5 8 91	(NA)	5 846	(D)	(D)	2 200	(D)	(D)		
823 824 829	Libraries and information centers Correspondence schools and vocational schools Schools and educational services, n.e.c	**	::	::	**	::	4 986 860	(D) 868	(D) 9	1 928 272	(D) 285	(D) -4.6		
891	Engineering, architectural, and surveying services	#	423	#	49 629	(NA)	72 041	47 905	50.4	35 902	20 424	75.8		
891 pt. 891 pt. 891 pt.	Architectural services Engineering services Surveying services	**	**	::	**	::	12 776 51 907 7 358	9 656 31 961 6 288	32.3 62.4 17.0	5 273 26 854 3 775	3 532 13 481 3 411	49.3 99.2 10.7		
893	Accounting, auditing, and bookkeeping services	#	745	#	32 225	(NA)	50 314	28 354	77.4	18 587	10 0 7 5	84. 5		
83, 892, 9 83	Social and other services	#	1 233	#	23 542	(NA)	23 609	12 119 10 958	94.8	10 100 8 685	5 511 5 038	83.3 72.4		
835 835, 3, 6, 9 892, 9	Social services Child day care services Other social services Other services	**	::	::	**	::	20 071 3 443 16 628 3 538	10 958 1 023 9 935 1 161	83.2 236.6 67.4 204.7	1 593 7 092 1 415	415 4 623 473	283.9 53.4 199.2		

Table 2b. Comparative Statistics for Firms Exempt From Federal Income Tax for the State: 1982 and 1977

[Includes only establishments with payroll. For meaning of abbreviations and symbols, see introductory text. For explanation of terms and comparability of 1977 and 1982 censuses, see appendix A]

		Establish	nments		Expenses		<i>F</i>	Annual payroll	
SIC code	Kind of business or operation	1982 (number)	1977 (number)	1982 (\$1,000)	1977 (\$1,000)	Percent change 1977 to 1982	1982 (\$1,000)	1977 (\$1,000)	Percent change 1977 to 1982
	Total	1 241	(NC)	246 660	(NC)	(X)	112 375	(NC)	(X)
7011 pt., 7032, 704	Hotels, camps, and membership lodging	50	(NC)	4 109	(NC)	(X)	1 224	(NC)	(X)
7391, 2, 7	Research, testing, and consulting services	2	(NC)	(D)	(NC)	(X)	(D)	(NC)	(X)
792, 7997, 79 99 pt. , 84	Selected amusement, recreation, and related services	ř4	(NC)	17 139	(NC)	(X)	6 725	(NC)	(X)
805, 8, 9	Selected health services	128	125	7 9 57 6	52 006	53.0	39 449	24 926	58.3
805 808 809	Nursing and personal care facilities Outpatient care facilities Health and allied services, n.e.c.	17 90 21	15 83 27	23 437 44 580 11 559	8 223 31 594 12 189	185.0 41.1 -5.2	12 708 23 434 3 307	4 628 15 853 4 445	174.6 47.8 -25.6
81	Legal ald societies and similar legal services	13	4	2 748	1 220	125.2	1 686	755	123.3
823, 4, 9	Selected educational services	28	37	4 625	3 364	37.5	1 931	1 274	51.6
83	Social services	390	304	75 662	32 987	129.4	36 331	16 542	119.6
835 832, 3, 6, 9	Child day care servicesOther social services	48 342	44 260	5 960 69 702	2 924 30 063	103.8 131.9	3 529 32 802	1 858 14 684	89.9 123.4
861, 2, 4, 9	Selected membership organizations	548	570	57 817	39 601	46.0	21 524	13 686	57. 3
861 864 862, 9	Business associations	85 389 74	87 425 58	11 515 32 587 13 715	6 816 23 841 8 944	68.9 36.7 53.3	4 016 12 153 5 355	2 727 8 318 2 641	47.3 46.1 102.8
89 2	Noncommercial educational, scientific, and research organizations	8	9	(D)	(D)	(D)	(D)	(D)	(D)

Table 3a. Selected Ratios for Firms Subject to Federal Income Tax for the State: 1982

[For meaning of abbreviations and symbols, see introductory text. For explanation of terms and comparability of 1977 and 1982 censuses, see appendix A]

				Establishment	s with payroll		
SIC code	Kind of business or operation	All	Rece	ipts			Establishments
SIC code	Kind of dusiness of operation	establishments — Receipts per establishment (dollars)	Per establishment (dollars)	Per employee ¹ (dollars)	Annual payroll per employee ¹ (dollars)	Employees per establishment ¹ (number)	without payroll— Receipts per establishment (dollars)
	Total	Ħ	236 977	35 016	12 606	7	Ħ
70	Hotels, motels, and other lodging places	Ħ	630 635	25 9 0 2	8 564	24	Ħ
7011 7011 pt. 7011 pt. 7011 pt. 7011 pt. 7011 pt. 7011 pt.	Hotels, motor hotels, and motels	## ## ## ##	691 787 1 436 018 2 224 743 55 750 475 212 386 532 1 434 063	25 790 25 989 26 112 19 561 25 618 25 591 25 694	8 582 10 090 10 214 3 596 7 275 7 128 7 705	27 55 85 3 19 15	## ##
702, 3, 4 703 702, 4	Other lodging places Trailering parks and camps Rooming, boarding, and membership lodging	## ##	133 267 161 905 66 444	31 730 40 476 14 238	7 635 9 619 3 667	4 4 5	## ##
72	Personal services	Ħ	109 723	23 439	7 815	5	Ħ
721 7215 721 ex.	Laundry, cleaning, and garment services Coin-operated laundries and dry cleaning Other laundry, cleaning, and garment services	## ##	167 024 57 683 218 850	24 296 22 207 24 585	8 289 4 967 8 749	7 3 9	##
7215 7211 7216 Other 721 7212 7213 7217 7218 7214, 9	Power laundries, family and commercial*	00 00 00 00 00	404 167 115 748 403 260 (D) 1 510 571 62 800 1 286 833 (D)	13 624 18 020 42 809 (D) 32 042 32 041 98 987 (D)	5 567 6 725 14 217 (D) 11 709 9 816 29 115 (D)	30 6 9 (D) 47 2 13 (D)	**
722	Photographic studios, portrait	#1	111 245	22 618	5 241	5	tt
723, 4 723 724	Beauty and barber shops	## ##	50 953 51 078 49 420	15 872 15 507 22 670	7 048 6 894 9 908	3 3 2	#
725 726 729	Shoe repair, shoe shine, and hat-cleaning shops Funeral service and crematories Miscellaneous personal services	#	67 857 221 338 114 532	19 388 47 993 13 910	7 102 13 041 4 077	4 5 8	## ##

See footnotes at end of table.

Table 3a. Selected Ratios for Firms Subject to Federal Income Tax for the State: 1982—Con.

[For meaning of abbreviations and symbols, see introductory text. For explanation of terms and comparability of 1977 and 1982 censuses, see appendix A]

	g of abbreviations and symbols, see introductory text. For explanation of			Establishments			
SIC code	Kind of business or operation	All	Recei	pts			Establishments
SIO COGE	National distributions of operation	establishments— Receipts per establishment (dollars)	Per establishment (dollars)	Per employee ¹ (dollars)	Annual payroll per employee ¹ (dollars)	Employees per establishment ¹ (number)	without payroll— Receipts per establishment (dollars)
73	Business services	Ħ	278 037	28 425	10 548	10	Ħ
731 7311 7312 7313 7319	Advertising	#	381 594 (D) 576 273 (D) (D)	39 646 (D) 47 662 (D) (D)	15 107 (D) 13 579 (D) (D)	10 (D) 12 (D) (D)	**
734 7341 7342 7349	Services to dwellings and other buildings Window cleaning Disinfecting and exterminating services Cleaning and maintenance services, n.e.c.	##	146 614 98 375 180 188 133 979	14 398 14 309 29 722 10 723	7 002 7 491 11 323 5 942	10 7 6 12	!! **
737 7372 7374 7379	Computer and data processing services	**	444 234 139 385 490 176 631 412	49 359 38 553 44 561 56 794	18 548 17 9 7 9 13 011 24 169	9 4 11 11	::
7392 7394	Management, consulting, and public relations services Equipment rental and leasing services	#	172 713 515 700	34 702 62 133	14 783 16 048	5 8	## ##
Other 73 732 7331 7332 7333 7339	Other business services Credit reporting, collection agencies Direct mail advertising services Blueprinting and photocopying services Commercial photography, art, and graphics Stenographic services; and reproduction services, n.e.c	# # # # # # # # # # # # # # # # # # # #	275 361 130 141 (D) 131 364 105 615 136 857	24 204 20 616 (D) 41 286 40 382 35 481	9 259 8 495 (D) 8 857 10 765 13 593	11 6 (D) 3 3 4	## ***
736 7361 7362 7369	Personnel supply services Employment agencies Help supply services Facilities management services	**	270 286 (D) 479 286 (D)	11 596 (D) 10 916 (D)	8 619 (D) 8 278 (D)	23 (D) 44 (D)	**
7391 7397 7393 7395 7399 pt. 7399 pt. 7399 pt. 735, 7396, 7399 pt.	Research and development laboratories Testing laboratories and facilities Detective agencies and protective services Photofinishing laboratories' Sign painting shops Interior designing Telephone answering services Other business services, n.e.c.	**	249 667 369 870 242 745 (D) 130 000 128 600 162 000 183 329	42 800 36 200 11 904 (D) 30 333 26 792 21 396 30 007	17 343 14 672 7 172 (D) 10 867 7 583 5 547 9 910	6 10 20 (D) 4 5 8 6	00 00 00 00 00
7399 pt. 7 5	Automotive repair, services, and garages	#	172 244	42 27 3	10 324	4	#
751	Automotive rental and leasing, without drivers	#	514 314	70 592	10 745	7	tt
752 7523 7525	Automobile parkingParking lotsParking structures	::	81 875 79 850 92 000	25 192 27 068 19 368	6 276 6 237 6 395	3 3 5	!!
753 7538 7538 pt. 7538 pt. 7531	Automotive repair shops	#	174 093 175 979 162 607 414 000 116 853	42 786 40 346 39 704 45 495 39 836	11 122 11 205 11 095 12 088 9 936	4 4 4 9 3	## ## ##
7534, 5, 9 7534 7535 7539 pt. 7539 pt. 7539 pt. 7539 pt. 7539 pt. 7539 pt. 7539 pt. 7539 pt.	Other automotive repair shops Tire retreading and repair shops Paint shops Auto electrical and fuel system services Radiator repair Glass replacement and repair Brake, front end, and wheel alignment Exhaust system services (muffler shops) Transmission repair shops Other automotive repair shops, n.e.c.		247 589 484 850 140 875 238 778 220 000 314 615 103 000 307 143 146 400 89 875	48 564 60 606 25 614 42 980 41 905 69 322 44 143 47 778 36 238 51 357	11 916 12 813 8 409 12 500 10 179 15 593 10 714 12 778 10 871 11 500	5866552642	## *** *** ***
754 7542 7549	Automotive services, except repair	##	84 959 66 949 112 921	25 357 19 458 35 172	7 440 5 483 10 697	3 3 3	##
76	Miscellaneous repair services	π	426 352	47 025	16 035	9	Ħ
762 7622 7623, 9 7623 7629	Electrical and electronic repair shops Radio and TV repair shops Other electrical and electronic repair shops Refrigeration and air-conditioning repair shops Electrical and electronic repair shops, n.e.c.	##	187 697 168 000 202 211 157 100 226 595	43 722 41 751 45 023 54 172 42 343	14 087 11 970 15 484 15 466 15 490	4 : 4 4 4 3 5	## ## ••
764	Reupholstery and furniture repair	#1	51 472	31 407	8 305	2	tt
763, 9 763 769 7692 7694 7699	Other repair shops and related services Watch, clock, and jewelry repair Miscellaneous repair and related services Welding repair Armature rewinding shops Repair shops and related services, n.e.c.	# # # # # # # # # # # # # # # # # # #	590 611 179 667 596 139 112 185 1 296 591 479 342	47 859 35 933 47 923 28 308 51 536 46 705	16 495 12 733 16 515 9 607 19 011 15 218	12 5 12 4 25 10	## ***
78, 7 9	Amusement and recreation services, including motion pictures	#	269 5 2 5	30 366	7 565	9	Ħ
781, 2	Motion picture production, distribution, and services	#1	-	-	-	-	Ħ
783 7832 7833	Motion picture theaters	::	194 847 273 160 82 971	30 004 29 184 34 571	5 312 4 915 7 524	6 9 2	##
792 7922 7929	Producers, orchestras, and entertainers Theatrical producers (except motion picture) and miscellaneous theatrical services Bands, orchestras, actors, and other entertainers and entertainment groups	***	471 750 (D) (D)	92 803 (D) (D)	7 492 (D) (D)	5 (D) (D)	**

See footnotes at end of table.

Table 3a. Selected Ratios for Firms Subject to Federal Income Tax for the State: 1982—Con.

				Establishment	s with payroll		
SIC code	Kind of business or operation	All	Receip	ots			Establishments
310 0000	Killa of busiless of operation	establishments— Receipts per establishment (dollars)	Per establishment (dollars)	Per employee¹ (dollars)	Annual payroll per employee¹ (dollars)	Employees per establishment ¹ (number)	without payroll— Receipts per establishment (dollars)
78, 79	Amusement and recreation services, including motion pictures—Con.						
793 7932 7933	Bowling alleys and billiards and pool establishments	#	221 661 48 200 259 370	18 281 43 818 17 861	6 256 9 000 6 211	12 1 15	## ## ##
79 ex. 792,	Commercial sports and other amusement and recreation services	##	294 342	32 260	8 445	9	Ħ
3 794 7941 7 94 8	Commercial sports Professional sports clubs, managers, promoters Racing, including track operation	# #	(D) (D) (D)	(D) (D) (D)	(D) (D) (D)	(D) (D) (D)	# #
79 ex. 792,	Other amusement and recreation services	11	(D)	(D)	(D)	(D)	Ħ
3, 4 7 9 1	Dance halls, studios, and schoolsPublic golf courses	**	37 440 (D)	11 700 (D)	3 163	3 (D)	**
7992 7993 7996 7997	Coin-operated amusement device operators Amusement parks Membership sports and recreation clubs		231 750 (D) 148 068	51 094 (D) 22 061	(D) 11 976 (D) 7 730	(D) 5 (D) 7	**
7999 7999 pt. 7999 pt. 7999 pt.	Amusement and recreation services, n.e.c. Concession operators of amusement devices, ndes Carnivals, circuses, and fairs Other commercial recreation and amusements	**	122 011 (D) (D) 123 063	26 738 (D) (D) 25 976	7 912 (D) (D) 7 9 02	5 (D) (D) 5	**
80, ex. 806	Health services, except hospitals	Ħ	260 888	43 520	18 40 3	6	Ħ
801 802 803 8041 8042	Offices of physicians Offices of dentists Offices of osteopathic physicians Offices of chiropractors Offices of optometrists	1 11	307 908 151 535 185 857 116 703 122 033	61 261 38 324 43 658 44 515 48 749	28 548 11 764 12 027 11 170 9 500	5 4 4 3 3	# # # # #
805	Nursing and personal care facilities	#	851 969	15 582	7 534	55	Ħ
8049, 807,	Other health services	#	245 678	42 584	13 885	6	Ħ
8, 9 807 8071 8072 8049, 808, 9	Medical and dental laboratories Medical laboratories Dental laboratories Other health services, n.e.c.	# # # #	283 50 9 471 056 187 057 223 400	44 988 66 764 31 628 40 949	14 584 17 236 12 957 13 409	6 7 6 5	# # #
81	Legal services	н	174 728	52 939	13 321	3	Ħ
823, 4, 9	Selected educational services	Ħ	278 381	23 291	8 765	12	Ħ
823 824 829	Libraries and information centers Correspondence schools and vocational schools Schools and educational services, n.e.c.		498 600 78 182	22 359 30 714	8 646 9 714	22 3	**
891	Engineering, architectural, and surveying services	#	284 747	35 949	17 915	8	Ħ
891 pt. 891 pt. 891 pt.	Architectural services Engineering services Surveying services	**	266 167 405 523 95 558	44 208 38 279 20 496	18 246 19 804 10 515	6 11 5	**
893	Accounting, auditing, and bookkeeping services	#	166 05 3	3 7 3 5 3	13 799	4	Ħ
83, 892, 9	Social and other services	Ħ	173 596	18 445	7 891	9	Ħ
83 835 832, 3, 6, 9 892, 9	Social services Child day care services Other social services Other services	**	168 664 66 212 248 179 208 118	16 895 10 896 19 069 38 457	7 311 5 041 8 133 15 380	10 6 13 5	** ** **

¹Based on number of employees for pay period including March 12.

Table 3b. Selected Ratios for Firms Exempt From Federal Income Tax for the State: 1982

[Includes only establishments with payroll. For meaning of abbreviations and symbols, see introductory text. For explanation of terms and comparability of 1977 and 1982 censuses, see appendix A]

		Revenu	e	Expens	es		
SIC code	Kind of business or operation	Per establishment (dollars)	Per employee ¹ (dollars)	Per establishment (dollars)	Per employee¹ (dollars)	Annual payroll per employee ¹ (dollars)	Employees per establishment ¹ (number)
	Total	212 597	21 686	198 759	20 275	9 237	10
7011 pt., 7032, 704	Hotels, camps, and membership lodging	91 420	22 629	82 180	20 342	6 059	4
7391, 2, 7	Research, testing, and consulting services	(D)	(D)	(D)	(D)	(D)	(D)
792, 7997, 7999 pt., 84	Selected amusement, recreation, and related services	233 203	27 219	231 608	27 033	10 607	9
805, 8, 9	Selected health services	637 383	24 397	621 688	23 7 97	11 797	26
805 808 809	Nursing and personal care facilities Outpatient care facilities Health and allied services, n.e.c	1 374 647 514 022 569 238	16 776 27 685 42 693	1 378 647 495 333 550 429	16 825 26 679 41 282	9 123 14 024 11 811	82 19 13
81	Legal ald societies and similar legal services	208 231	27 622	211 385	28 041	17 204	8
823, 4, 9	Selected educational services	201 714	31 033	165 179	25 412	10 610	7
83	Social services	216 305	17 430	194 005	15 633	7 506	12
835 832, 3, 6, 9	Child day care services	127 708 228 740	12 744 17 947	124 167 203 807	12 391 15 990	7 337 7 525	10 13
861, 2, 4, 9	Selected membership organizations	114 270	23 279	105 505	21 493	8 001	5
861 864 8 6 2, 9	Business associations Civic, social, and fraternal associations Other membership organizations	141 918 92 594 196 459	50 6 85 18 155 31 064	135 471 83 771 185 338	48 382 16 425 29 306	16 874 6 126 11 442	3 5 6
892	Noncommercial educational, scientific, and research organizations	(D)	(D)	(D)	(D)	(D)	(D)

¹Based on number of employees for pay period including March 12.

Table 4a. Summary Statistics for Firms Subject to Federal Income Tax for Standard Metropolitan Statistical Areas: 1982

			All establi	shinents			Establi	shments with p	payroll	
SIC code	Geographic area and kind of business or operation				porated sses or ations					Paid employees
		Number	Receipts (\$1,000)	Individual proprie- torships (number)	Partner- ships (number)	Number	Receipts (\$1,000)	Annual payroll (\$1,000)	First quarter payroll (\$1,000)	for pay period including March 12 (number)
	CHARLESTON SMSA									
	Total	Ħ	Ħ	#	#	1 382	397 590	147 115	34 695	10 999
70	Hotels, motels, and other lodging places	#	Ħ	Ħ	#	31	27 702	8 431	1 902	1 139
7011 pt. 7011 pt. 7011 pt. 702, 3, 4	Hotels, motor hotels, and motels Hotels Motels, motor hotels, and tourist courts Other lodging places	# # # #	## ## ##	###	# # #	28 7 21 3	(D) (D) 18 994 (D)	(D) (D) 5 793 (D)	(D) (D) 1 256 (D)	(D) (D) 653 (D)
72	Personal services	#	Ħ	Ħ	#	195	26 015	8 856	2 210	1 351
721 7215 721 ex.	Laundry, cleaning, and garment services Coin-operated laundries and dry cleaning Other laundry, cleaning, and garment services	#	##	# # #	†† †† ††	38 11 27	7 449 882 6 56 7	2 713 219 2 494	658 49 609	373 48 325
7215 7211 7216 Other 721	Power laundries, family and commercial* Dry-cleaning plants, except rug cleaning* Laundry and cleaning services, n.e.c.*	::	**	**	**	2 1 6 9	(D) 2 745 (D)	(D) 1 227 (D)	(D) 284 (D)	(D) 160 (D)
722	Photographic studios, portrait	#	tt	tt	++	8	1 169	309	78	53
723, 4 ⁻ 723 724	Beauty and barber shops Beauty shops Barber shops	#	†† †† ††	†† †† ††	# # #	94 84 10	5 940 5 3 6 9 571	2 872 2 580 292	705 6 34 71	360 331 29
725 726 729	Shoe repair, shoe shine, and hat-cleaning shops Funeral service and crematories Miscellaneous personal services	#	# # #	# # #	# # #	3 28 24	382 6 826 4 249	132 1 515 1 315	30 375 3 6 4	18 134 413
73	Business services	#	Ħ	#	#	191	67 373	27 557	€ 562	2 688
731 734 737 7392 7394 Other 73	Advertising	# # # #	## ## ## ##	# # # # #	# # # # # # # # # # # # # # # # # # # #	9 31 11 29 22 89	3 842 8 635 6 598 7 604 13 711 26 983	1 256 4 557 2 636 3 134 3 566 12 408	282 1 027 591 707 819 3 136	85 672 134 224 202 1 371

			All establis	shments			Establis	shments with p	payroll	
SIC code	Geographic area and kind of business or operation			Unincor busines opera	ses or					Paid employees
		Number	Receipts (\$1,000)	Individual proprie- torships (number)	Partner- ships (number)	Number	Receipts (\$1,000)	Annual payroli (\$1,000)	First quarter payroll (\$1,000)	for pay period including March 12 (number)
	CHARLESTON SMSA—Con.									
75	Automotive repair, services, and garages	tř	Ħ	Ħ	11	110	(D)	(D)	(D)	(D)
751 752 753 7538 7531 7534, 5, 9 754	Automotive rental and leasing, without drivers Automobile parking	#######################################	# # # # #	# # # # #	# # # # #	9 26 60 23 22 15 15	10 505 2 880 11 412 4 020 3 365 4 027 (D)	1 708 627 3 262 1 385 763 1 114 (D)	446 153 845 342 209 294 (D)	160 88 323 105 113 105 (D)
76	Miscellaneous repair services	#	tt	Ħ	#	60	21 022	6 817	1 662	357
762 7622 7623, 9 764 763, 9	Electrical and electronic repair shops	# # # #	##	# # # #	#######################################	22 7 15 5 33	5 669 2 519 3 150 (D)	1 628 568 1 060 (D) (D)	418 139 279 (D) (D)	121 43 78 (D) (D)
78, 79	Amusement and recreation services, including motion pictures	#	Ħ	Ħ	#	59	14 030	3 130	796	441
781, 2 783 792 793 79 ex. 792,	Motion picture production, distribution, and services	# # # # # # # # # # # # # # # # # # # #	# #	#######################################	##	11 4 8 36	3 49 0 (D) (D) 4 485	551 (D) (D) 1 344	114 (D) (D) 331	88 (D) (D) 182
80, ex. 806	Health services, except hospitals	#	Ħ	Ħ	#	426	119 976	50 688	11 341	2 359
801 802 803 8041 8042 805 8049, 807, 8, 9	Offices of physicians Offices of dentists Offices of osteopathic physicians Offices of chiropractors Offices of optometrists Nursing and personal care facilities Other health services	# # # # # # # # # # # # # # # # # # # #	# # # # # #	##	# # # # # #	242 105 5 9 29 6 30	77 881 16 252 (D) (D) 3 945 8 733 11 267	36 945 5 427 (D) (D) 614 3 780 3 382	8 331 1 145 (D) (D) 132 870 763	1 108 416 (D) (D) 66 461 268
81	Legal services	++	Ħ	Ħ	#	154	45 012	13 000	2 945	732
823, 4, 9	Selected educational services	tt	Ħ	Ħ	11	5	(D)	(D)	(D)	(D)
891	Engineering, architectural, and surveying services	Ħ	Ħ	Ħ	#	65	25 776	13 142	3 331	612
893	Accounting, auditing, and bookkeeping services Social and other services	#	Ħ	#	#	67	14 531 8 456	5 455 3 361	1 359 895	346 293
83, 892, 9 83 892, 9	Social services Other services	::	::	#	::	14	6 496 1 96 0	2 577 784	689 206	248 45
	CUMBERLAND, MDW. VA., SMSA									
70	Total	#	#	†† ††	#	436	66 417	23 687 1 614	5 507 386	2 075 267
7011 7011 pt. 7011 pt. 702, 3, 4	Hotels, motor hotels, and motels Hotels Motels, motor hotels, and tourist courts Other lodging places	# # #	# # # #	# # # #	## ## ## ##	11 2 9 2	(D) (D) (D) (D)	(D) (D) (D) (D)	(D) (D) (D) (D)	(D) (D) (D) (D)
72	Personal services	##	Ħ	Ħ	Ħ	90	8 188	2 320	510	364
721 7215 721 ex. 7215	Laundry, cleaning, and garment services Coin-operated laundries and dry cleaning Other laundry, cleaning, and garment services	# #	##	# # #	##	14 2 12	2 468 (D) (D)	771 (D) (D)	163 (D) (D)	89 (D) (D)
7211 7216 Other 721	Power laundries, family and commercial* Dry-cleaning plants, except rug cleaning* Laundry and cleaning services, n.e.c.*	::	**	::	**	7 5	469 (D)	164 (D)	34 (D)	31 (D)
722 723, 4	Photographic studios, portrait	# #	#	#	#	56	522 2 281	96 94 0	20 204	12 17 0
723, 4 723 724 725	Beauty shops	#	#	# # #	#	56	2 281 - (D)	94 0 (D)	204 204 (D)	170
726 726 729 73	Funeral service and crematories Miscellaneous personal services Business services	# #	#	## ## ##	#	11 3 27	2 647 (D) 4 315	435 (D) 1 379	86 (D)	(D) 56 (D)
731		1	tt	Ħ			- 1	-	-	
734 737 7392 7394 Other 73	Advertising	# # # #	# # # # # # # # # # # # # # # # # # # #	# #	# # # #	5 4 2 2 14	488 644 (D) (D) 2 786	186 242 (D) (D) 889	36 66 (D) (D) 202	28 26 (D) (D) 98

appendix D			All establis	shments			Establis	shments with p	ayroli	
SIC code	Geographic area and kind of business or operation			Unincor busines opera						Paid employees
		Number	Receipts (\$1,000)	Individual proprie- torships (number)	Partner- ships (number)	Number	Receipts (\$1,000)	Annual payroli (\$1,000)	First quarter payroll (\$1,000)	for pay period including March 12 (number)
	CUMBERLAND, MDW. VA., SMSA—Con.									
75	Automotive repair, services, and garages	#	Ħ	#	Ħ	41	4 632	1 170	273	114
751 750	Automotive rental and leasing, without drivers	#	Ħ	#	#	2	(D)	(D)	(D)	(<u>p</u>)
751 752 753 7538	Automobile parking Automotive repair shops General automotive repair shops	# # # # # # # # # # # # # # # # # # #	# # # # #	# # # # # #	#	35 12	4 172 1 895	1 068 480	(D) (D) 252 112	98 40
7531 7534, 5, 9	General automotive repair shops Top and body repair shops Other automotive repair shops Automotive services, except repair	#	Ħ	#	#	9	1 107 1 170	330 258	68 72	(D) (D) 98 40 25 33 (D)
754 76	Automotive services, except repair		#	#	tt	3 13	(D) 2 045	(D) 579	(D) 149	(D) 47
762	Electrical and electronic repair shops		++		#	7	1 031	355	94	20
7622 7623, 9	Radio and TV repair shops Other electrical and electronic repair shops	# # #	#	###	! #1	3 4	(0)	(D) (D) (D) (D)	(D) (D) (D)	(D) (D) (D)
764 763, 9	Other electrical and electronic repair shops	#	₩	H	#	2 4	(D) (D) (D)	(6)	(8)	(0)
78, 79	Amusement and recreation services, including motion pictures	#	Ħ	#	Ħ	29	4 079	922	218	160
781, 2 783 792	Motion picture production, distribution, and services	# # #	#	#	# #	5	(0)	(D) (D)	000	(D) (D) (D) 51
793 79 ex. 792,	Bowling alleys and billiards and pool establishments	#	###	###	##	18	(D) 1 519	(D) 321	(6)	(D) 51
3 80, ex. 806	Health services, except hospitals	#	#	#	#	168	31 178	13 411	3 159	761
801	Offices of physicians				#	103	20 317	9 879	2 330	365
802 803	Offices of dentists	#	#	\mathbb{H}	#	36	4 884	1 443	331	127
8041 8042 805	Offices of optometrists Nursing and personal care facilities Other health services	# # #	# # # # #	# # # # # #	#######################################	10	566 1 412 3 445	136 314 1 493	34 79 359	20 28 208
8049, 807, 8, 9	Other health services	#	Ħ	ii	Ħ	8	554	146	26	13
81	Legal services	#	Ħ	Ħ	#	27	2 903	865	182	72
823, 4, 9 891	Selected educational services	#	#	#	#	7	-	-	-	- 27
893	Engineering, architectural, and surveying services Accounting, auditing, and bookkeeping services	#	#	#	#	16	597 1 710	362 762	50 196	62
83 , 892, 9	Social and other services	#	#	#	#	5	682	303	67	41
83 892, 9	Social servicesOther services	::	**	::	::	5	682	303	67	41 -
	HUNTINGTON-ASHLAND, W. VAKYOHIO, SMSA									
	Total	#	Ħ	#	Ħ	1 257	265 903	103 442	23 733	8 228
70	Hotels, motels, and other lodging places	Ħ	Ħ	Ħ	#	36	18 380	5 318	1 211	8 28
7011 7011 pt.	Hotels, motor hotels, and motels	# #	#	#	##	34 5	(D) (D)	(D) (D)	(D) (D) 898	(D) (D) 597
7011 pt. 702, 3, 4	Motels, motor hotels, and tourist courtsOther lodging places	#	#	#	#	29	14 360 (D)	4 034 (D)	(D)	(D)
72	Personal services	##	Ħ	Ħ.	Ħ	220	29 687	9 910	1 948	1 112
721 7215	Laundry, cleaning, and garment services Coin-operated laundries and dry cleaning	#	#	#	#	45 16	12 032 1 374	3 926 280	587 70	341 66
721 ex. 7215 7211	Other laundry, cleaning, and garment services	#	π ••	π.	#	29	10 658	3 646 (D)	517 (D)	275 (D)
7216 Other 721	Dry-cleaning plants, except rug cleaning*	**	**	**	**	17 9	2 247 (D)	855 (D)	180 (D)	(D) 124 (D)
722	Photographic studios, portrait	##	##	Ħ	#	11	1 021	173	46	71
723, 4 723 724	Beauty and barber shops	#	# # #	#	##	105 95 10	5 716 5 144 572	2 516 2 336 180	581 534 47	338 316 22
725 726 729	Shoe repair, shoe shine, and hat-cleaning shops	#	#	#	# # #	3 28 28	181 7 656 3 081	70 2 083 1 142	18 458 258	7 151 204
7 3	Business services		#	Ħ	#	132	27 397	12 830	3 146	1 468
731 734	Advertising Services to dwellings and other buildings	#	#	#	#	6 34	1 098 4 772	455 2 241	129 572	39 370
734 737 7392 7394 Other 73	Computer and data processing services Management, consulting, and public relations services Equipment rental and leasing services Other business services		# # # # # # # # # # # # # # # # # # # #	#######################################	######	9 10 19 54	3 683 1 083 4 812 11 949	1 741 564 1 445 6 384	388 152 316 1 589	39 370 86 69 89 815

			All establis	shments			Establis	shments with p	ayroll	
SIC code	Geographic area and kind of business or operation			Unincor busines opera	sses or					Paid employees
		Number	Receipts (\$1,000)	Individual proprie- torships (number)	Partner- ships (number)	Number	Receipts (\$1,000)	Annual payroll (\$1,000)	First quarter payroll (\$1,000)	for pay period including March 12 (number)
	HUNTINGTON-ASHLAND, W. VAKYOHIO, SMSACon.									
7 5	Automotive repair, services, and garages	#	#	Ħ	11	106	18 753	4 723	1 108	431
751 752 753 7538 7531 7534, 5, 9 754	Automotive rental and leasing, without drivers Automobile parking Automotive repair shops General automotive repair shops Top and body repair shops Other automotive repair shops Automotive services, except repair	# # # # # #	# # # # # #	## ## ## ##	# # # # # #	3 88 29 34 25 11	2 044 (D) 15 623 6 548 4 746 4 329 (D)	205 (D) 4 177 1 810 1 192 1 175 (D)	64 (D) 972 416 282 274 (D)	28 (D) 342 146 94 102 (D)
76 762 7622 7623, 9 764 763, 9	Miscellaneous repair services Electrical and electronic repair shops Radio and TV repair shops Other electrical and electronic repair shops Reupholstery and furniture repair Other repair shops and related services	# # # # # # # # # # # # # # # # # # # #	# # # # # # # # # # # # # # # # # # # #	# #####	# #####################################	57 21 12 9 10 26	10 232 2 948 1 239 1 709 403 6 881	3 702 1 238 422 816 104 2 360	884 271 98 173 23 590	94 39 55 15 169
78, 7 9	Amusement and recreation services, including motion pictures	#	Ħ	Ħ	#	64	13 617	3 3 39	681	488
781, 2 783 792 793 79 ex. 792, 3	Motion picture production, distribution, and services Motion picture theaters Producers, orchestras, and entertainers Bowling alleys and billiards and pool establishments Commercial sports and other amusement and recreation services	# # #	## ## ## ##	#######################################	##	10 6 48	3 899 2 024 7 694	746 1 758	136 - 178 367	117 161 210
80, ex. 806	Health services, except hospitals	#	Ħ	Ħ	#	392	99 682	47 401	10 796	2 229
801 802 803 8041 8042 805 8049, 807, 8, 9	Offices of physicians Offices of dentists Offices of osteopathic physicians Offices of chiropractors Offices of optometrists Nursing and personal care facilities Other health services	# # # # # # # # # # # # # # # # # # # #	## ## ## ## ##	######################################	##	205 106 2 20 20 13 26	65 115 17 194 (D) (D) 2 885 8 525 3 472	33 436 6 859 (D) (D) 624 4 149 1 427	7 413 1 620 (D) (D) 155 942 450	1 040 460 (D) (D) 57 532 74
81	Legal services	#	Ħ	Ħ	#	120	22 323	5 463	1 215	414
823, 4, 9	Selected educational services	#	Ħ	Ħ	#	6	1 446	5 8 5	148	86
891	Engineering, architectural, and surveying services	#	#	Ħ	#	35	5 801	2 503	698	146
893 83, 892, 9	Accounting, auditing, and bookkeeping services	#	#	#	11	56 33	12 3 59 6 22 6	4 946 2 722	1 233 665	319 429
83 892, 9	Social services	**	**	**	**	30	(D) (D)	(D) (D)	(D) (D)	(D) (D)
	PARKERSBURG-MARIETTA, W. VAOHIO, SMSA									
	Total	#	Ħ	Ħ	#	736	190 044	68 320	16 226	5 445
70	Hotels, motels, and other lodging places	# #	#	#	#	24	14 165 14 028	4 117	929 922	522 518
7011 7011 pt. 7011 pt. 702, 3, 4	Hotels, motor hotels, and motels Hotels Motels, motor hotels, and tourist courts Other lodging places	# #	# # # #	# # # #	# # # #	1 19 4	(D) (D) 137	(D) (D) 23	(D) (D) 7	(D) (D) 4
72	Personal services	#	Ħ	Ħ	Ħ	129	15 082	5 023	1 174	675
721 7215 721 ex. 7215	Laundry, cleaning, and garment services	##	## ##	##	## ## ##	23 9 14	3 861 622 3 239	1 174 161 1 013	276 40 236	149 29 120
7211 7216 Other 721	Power laundries, family and commercial* Dry-cleaning plants, except rug cleaning* Laundry and cleaning services, n.e.c.*	••	::	••	::	9 5	(D) 1 892 (D)	(D) 623 (D)	(D) 142 (D)	(D) 82 (D)
722	Photographic studios, portrait	#	#	#	#	8	711	151	35	26
723, 4 723 724	Beauty and barber shops	#	##	#	#	70 67 3	4 574 4 481 93	2 170 2 116 54	527 515 12	300 295 5
725 726 729	Shoe repair, shoe shine, and hat-cleaning shopsFuneral service and crematories	#	##	##	#	11 15	3 8 99 (D)	(D) 950 (D)	(D) 172 (D)	(D) 69 (D)
73	Business services	#	#	Ħ	#	106	44 732	14 148	3 716	1 242
731 734 737 7392 7394 Other 73	Advertising Services to dwellings and other buildings Computer and data processing services. Management, consulting, and public relations services. Equipment rental and leasing services Other business services	#	# # # # # #	##	# # # # #	6 26 4 15 12 43	2 404 4 393 (D) 2 544 2 904 (D)	1 468 2 327 (D) 1 195 930 (D)	333 571 (D) 279 203 (D)	77 312 (D) 72 57 (D)

appendix D		All establishments				Establishments with payroll					
SIC code	Geographic area and kind of business or operation				porated sses or ations					Paid employees	
		Number	Receipts (\$1,000)	Individual proprie- torships (number)	Partner- ships (number)	Number	Receipts (\$1,000)	Annual payroll (\$1,000)	First quarter payroll (\$1,000)	for pay period including March 12 (number)	
	PARKERSBURG-MARIETTA, W. VAOHIO, SMSA-Con.										
7 5	Automotive repair, services, and garages	#	Ħ	#	Ħ	69	13 730	3 102	730	274	
751 752 753 7538 7531 7534, 5, 9 754	Automotive rental and leasing, without drivers Automobile parking Automotive repair shops General automotive repair shops Top and body repair shops Other automotive repair shops Automotive services, except repair	# # # # #	## ## ## ## ##	#######################################	# # # # # #	5 54 19 11 24 10	2 337 10 399 2 599 1 285 6 515 994	413 2 399 646 331 1 422 290	101 555 166 72 317 74	26 203 66 28 109 45	
76	Miscellaneous repair services	#	Ħ	#	Ħ	36	7 853	2 645	684	180	
762 7622 7623, 9 764 763, 9	Electrical and electronic repair shops	## ## ## ##	## ## ## ##	## ## ## ##	## ## ##	6 3 3 5 25	1 240 470 770 228 6 385	419 168 251 57 2 169	90 45 45 13 581	30 18 12 9 141	
78, 79	Amusement and recreation services, including motion pictures	#	Ħ	#	Ħ	43	8 646	2 016	437	254	
781, 2 783 792 793 79 ex. 792, 3	Motion picture production, distribution, and services	# # # # #	# # # #	# # # # #	#######################################	10 5 28	1 858 1 877 4 911	281 560 1 175	59 151 227	60 73 121	
8 0, ex. 80 6	Health services, except hospitals	#	Ħ	Ħ	Ħ	202	66 0 58	29 539	6 707	1 712	
801 802 803 8041 8042 805 8049, 807, 8, 9	Offices of physicians Offices of dentists Offices of osteopathic physicians Offices of chiropractors Offices of optometrists Nursing and personal care facilities Other health services	# # # # # #	†† †† †† †† †† ††	# # # # # #	# # # # #	104 42 11 7 14 15 9	35 241 7 820 1 945 (D) 2 760 11 403 (D)	17 600 2 453 1 047 (D) 441 5 605 (D)	3 993 554 214 (D) 110 1 273 (D)	524 201 47 (D) 55 718 (D)	
81	Legal services	#	Ħ	Ħ	Ħ	66	8 5 66	2 210	5 2 6	188	
823, 4, 9	Selected educational services	#	Ħ	Ħ	Ħ	1	(D)	(D)	(D)	(D)	
891	Engineering, architectural, and surveying services	11	Ħ	#	#	17	4 241	2 896	662	174	
893 83, 892, 9	Accounting, auditing, and bookkeeping services Social and other services	#	#	#	#	27 16	5 438 (D)	1 953 (D)	498 (D)	141 (D)	
83 892, 9	Social servicesOther services	**	**	**	**	14	(D) (D)	(D) (D)	(D) (D)	(D) (D)	
	STEUBENVILLE-WEIRTON, OHIO-W. VA., SMSA										
	Total	11	11	Ħ	#	554	113 133	44 076	10 292	3 924	
70	Hotels, motels, and other lodging places	11	#	Ħ	#	11	3 5 07	992	226	156	
7011 7011 pt. 7011 pt.	Hotels, motor hotels, and motels Hotels Motels, motor hotels, and tourist courts	# # # #	†† ††	# #	# # # #	9	(D) (D)	(D)	(D) (D)	(D)	
7011 pt. 702, 3, 4	Other lodging places		#			2	(D)	(D)	(D)	(D) (D)	
72 721	Personal services Laundry, cleaning, and garment services	#	## ##	#	#	112	10 577 2 839	3 287 699	777 171	498 99	
7215 721 ex. 7215	Coin-operated laundries and dry cleaning Other laundry, cleaning, and garment services	#	# # **	# # #	#	7 17	198 2 641	33 666	10 161	12 87	
7211 7216 Other 721	Power laundries, family and commercial*	**	**	**	**	11 6	879 1 762	248 418	59 102	48 39	
722	Photographic studios, portrait	##	##	#	#	8	(D)	(D)	(D) 270	(D) 218	
723, 4 723 724	Beauty and barber shops Beauty shops Barber shops	#	# # #	# # #	#	55 53 2	2 765 (D) (D)	1 293 (D) (D)	(D) (D)	(D) (D)	
725 726 729	Shoe repair, shoe shine, and hat-cleaning shops	#	# # #	## ## ##	#	18 7	3 850 (D)	960 (D)	232 (D)	96 (D)	
73	Business services	##	#	#	#	40	11 824	5 326	1 2 53	662	
731 734 737 7392 7394 Other 73	Advertising	# # # #	# # # # #	##	# # # # # # # # # # # # # # # # # # # #	8 2 5 6 19	1 024 (D) 1 315 1 463 (D)	424 (D) 516 189 (D)	100 (D) 109 44 (D)	67 (D) 67 14 (D)	

Sic Code				All establis	shments			Establis	shments with p	payroll	
STEUBENVILLE-WEIRTON, OHIO-W. VA., SMSA.—Con. 11	SIC code	Geographic area and kind of business or operation			busines	sses or					employees
Automotive repair, services, and garages			Number		proprie- torships	ships	Number		payroll	quarter payroll	period including March 12
Automotion reason and feeting, without greaters		STEUBENVILLE-WEIRTON, OHIO-W. VA., SMSA-Con.									
Automobile patients	75	Automotive repair, services, and garages	#	Ħ	Ħ	Ħ	44	6 043	1 417	333	157
Autorobie light include and the property of th	751 752	Automotive rental and leasing, without driversAutomobile parking	#		#	#	4			(D)	8 (D)
### Miscellaneous repair tendress	7538	General automotive repair shops	#	#	#	#]	9	1 690	354	289 87	42
Page	7534, 5, 9	Other automotive repair shops	#	#	11	#	11	1 997	589	137	49
### Packs and 17 spair shops Packs and 18 spair shops	76	Miscellaneous repair services	#	Ħ	Ħ	Ħ	22	4 385	1 033	211	85
7.8 Amusement and recreation services including motion pictures production, distribution, and services 11	7622	Radio and TV repair shops		††	#		4	(D)	218 (D)	(D)	19 (D)
7.8 Amusement and recreation services including motion pictures production, distribution, and services 11	764	Reupholstery and furniture repair	† †	tt.	#	tt	1	000	000	(D)	(D) (D)
Molician joictive fleaters 150 1 1 1 1 1 1 1 1 1	78, 79	Amusement and recreation services, including motion pictures	Ħ			Ħ	47			1 115	
Search S	783	Motion picture theaters	#	#	1 11	1 11					35
890, ex. 908 Realth services, except hospitals	793	Bowling alleys and billiards and pool establishments	#	## ##	#	#	6	1 442	493	144	92
Second contents 1		Health services, except hospitals	#	Ħ		#	180	46 244	22 411	5 407	1 268
1	801	Offices of dentities	#	#				25 259 6 990			
8049, 907. Other freelth services	803 8041	Offices of osteopathic physicians	#	#	#	#	3 4	316 1 99	52 34	11 6	8 7
81 Legal services	805	Nursing and personal care facilities	# #	tt i	#	1 11	13	10 761	5 240	1 302	611
823, 4, 9 Selected educational services	8, 9										
Engineering, architectural, and surveying services											
83, 892, 9 Social and other services 11											
Social services	893		#	Ħ	Ħ	Ħ	19	3 398	1 178	301	90
WHEELING, W. VAOHIO, SMSA Total			1								
Total	892, 9	Other services	**	**	**		-	- 1 500	-	129	-
Hotels, moter lodging places		WHEELING, W. VAOHIO, SMSA									
Hotels, motor hotels, and motels			Ħ	Ħ	Ħ	#	774		64 128	15 030	5 088
Total Control Contro				Ħ	#						
Total Control Contro	7011 pt.	Hotels	#1	††	#		5	(D)	(D)	(D)	(D) (D) 185
T21		Other lodging places	#	##	††	11					(D)
7216 Coin-operated laundnes and dry cleaning T216 Coin-operated laundnes and dry cleaning T216 T215 Cother laundry, cleaning, and garment services T1 T1 T1 T2 T3 T4 T4 T4 T4 T4 T4 T4	721	Launday cleaning and garment services		11				5 717	2 393		
Power laundries, family and commercial*	721 ex.	Other laundry, cleaning, and garment services		#	#	#	3 25			556	267
722 Photographic studios, portrait	7211 7216	Power laundries, family and commercial* Dry-cleaning plants, except rug cleaning*	**	**	**	**	17	(D)	(D)	(D) (C)	(D)
Pearly shops			#	Ħ	tt	11					
725 Shoe repair, shoe shine, and hat-cleaning shops	723	Beauty shops	#	11	11		58	3 700	1 856	406	283
729 Miscellaneous personal services	725	Shoe repair, shoe shine, and hat-cleaning shops	11	11		++	2		(D)		
731 Advertising	726 729	Miscellaneous personal services	#	#	11	#	13	(D)	(D)	(D)	(D)
7392 Management consulting and public relations services TT TT TT TT TT TT TT	734 737	Computer and data processing services	#	#	#	#	23	2 266 2 572	844 1 010	214 210	117 52
7392 Management, consulting, and public relations services		Management, consulting, and public relations services		#		#	6		405	(D) 86 (D)	(D) 27 (D)

[For meaning of abbreviations and symbols, see introductory text. For explanation of terms and comparability of 1977 and 1982 censuses, see appendix A. For definitions of SMSA's, see appendix D]

			All establi	shments		Establishments with payroll					
SIC code	Geographic area and kind of business or operation				porated sses or ations					Paid employees	
		Number	Receipts (\$1,000)	Individual proprie- torships (number)	Partner- ships (number)	Number	Receipts (\$1,000)	Annual payroll (\$1,000)	First quarter payroll (\$1,000)	for pay period including March 12 (number)	
	WHEELING, W. VAOHIO, SMSA—Con.										
75	Automotive repair, services, and garages	#	Ħ	Ħ	#	81	13 116	3 569	873	337	
751 752 753 7538 7531 7534, 5, 9 754	Automotive rental and leasing, without drivers Automobile parking Automotive repair shops General automotive repair shops Top and body repair shops Other automotive repair shops Automotive services, except repair	# # #	# # # # # #	# # # # #	##	1 14 53 24 15 14	(D) 681 10 920 6 328 1 812 2 780 (D)	(D) 239 2 953 1 847 483 623 (D)	(D) 67 711 472 101 138 (D)	(D) 45 228 140 45 43 (D)	
76	Miscellaneous repair services	Ħ	Ħ	Ħ	Ħ	23	8 6 0 6	3 674	847	194	
762 7622 7623, 9 764 763, 9	Electrical and electronic repair shops	## ## ## ##	# # # # #	# # # # #	# # # # #	9 4 5 2 12	1 753 (D) (D) (D) (D)	680 (D) (D) (D) (D)	150 (D) (D) (D) (D)	42 (D) (D) (D) (D)	
78, 79	Amusement and recreation services, including motion pictures	#	Ħ	Ħ	Ħ	49	23 511	5 707	1 189	678	
781, 2 783 792 793 79 ex. 792, 3	Motion picture production, distribution, and services	## ## ## ##	##	# # # #	##	1 9 3 7 29	(D) (D) (D) (D) 18 129	(D) (D) (D) (D) 4 761	(D) (D) (D) (D) 984	(D) (D) (D) (D) 504	
80, ex. 806	Health services, except hospitals	#	Ħ	Ħ	Ħ	260	68 662	28 626	6 778	1 670	
801 802 803 8041 8042 805 8049, 807, 8, 9	Offices of physicians Offices of dentists Offices of osteopathic physicians Offices of chiropractors Offices of optimetrists Nursing and personal care facilities Other health services	# # # # # #	## ## ## ## ##	# # # # # #	# # # # # #	132 72 4 11 16 10 15	46 357 9 777 726 777 1 626 5 714 3 685	20 606 2 595 255 135 372 2 820 1 843	4 823 567 57 30 85 759 457	840 247 23 19 38 434 69	
81	Legal services	#	Ħ	#	Ħ	71	13 293	3 631	816	267	
823, 4, 9	Selected educational services	#	Ħ	Ħ	Ħ	3	(D)	(D)	(D)	(D)	
891	Engineering, architectural, and surveying services	#	Ħ	Ħ	Ħ	18	2 863	1 604	369	85	
893	Accounting, auditing, and bookkeeping services	#	Ħ	Ħ	Ħ	24	4 333	1 450	392	123	
83, 892, 9	Social and other services	#	Ħ	Ħ	Ħ	12	(D)	(D)	(D)	(D)	
83 892, 9	Social services	**	**	**	**	10	(D)	(D)	(D)	(D) (D)	

Table 4b. Summary Statistics for Firms Exempt From Federal Income Tax for Standard Metropolitan Statistical Areas: 1982

SIC code	Geographic area and kind of business or operation	Establishments (number)	Revenue (\$1,000)	Annual payroll (\$1,000)	First quarter payroll (\$1,000)	Paid employees for pay period including March 12 (number)
	CHARLESTON SMSA					
	Total	219	58 554	23 268	5 605	1 903
7011 pt., 7032, 704	Hotels, camps, and membership lodging	3	(D)	(D)	(D)	(D)
7391, 2, 7	Research, testing, and consulting services	1	(D)	(D)	(D)	(D)
792, 7997, 7999 pt., 84	Selected amusement, recreation, and related services	22	4 502	1 830	333	164
805, 8, 9	Selected health services	17	7 799	3 915	982	304
805 808 809	Nursing and personal care facilities Outpatient care facilities Health and allied services, n.e.c	15 2	(D) (D)	(D) (D)	- (D) (D)	(D) (D)
81	Legal aid societies and similar legal services	3	(D)	(D)	(D)	(D)
823, 4, 9	Selected educational services	5	(D)	(D)	(D)	(D)

SIC code	Geographic area and kind of business or operation	Establishments (number)	Revenue (\$1,000)	Annual payroll (\$1,000)	First quarter payroll (\$1,000)	Paid employees for pay period including March 12 (number)
	CHARLESTON SMSA—Con.					
83	Social services	57	17 687	6 695	1 712	613
835 832, 3, 6, 9	Child day care services	12	(8)	(D) (D)	(D)	(D) (D)
	Other social services	45				
861, 2, 4, 9 861	Selected membership organizations Business associations	107 36	(D) 8 048	(D) 2 651	(D) 674	(D) 127
864 86 2 , 9	Civic, social, and fraternal associations Other membership organizations	48 23	(D) 6 490	(D) 2 538	(D) 623	(D) 183
892	Noncommercial educational, scientific, and research organizations	4	(D)	(D)	(D)	(D)
	CUMBERLAND, MDW. VA., SMSA					
	Total	111	19 917	8 136	1 869	1 083
7011 pt., 7032, 704	Hotels, camps, and membership lodging	4	267	46	10	9
7391, 2, 7	Research, testing, and consulting services					
792, 7997, 7999 pt., 84	Selected amusement, recreation, and related services	1	(D)	(D)	(D)	(D)
805, 8, 9	Selected health services	7	6 443	3 278	773	402
80 5 808	Nursing and personal care facilitiesOutpatient care facilities	4 2	(D)	(D) (D)	(D) (D) (D)	(D) (D)
809	Health and allied services, n.e.c.	1	(D) (D)	(D)	(6)	(D)
81	Legal aid societies and similar legal services	1	(D)	(D)	(D)	(D)
823, 4, 9	Selected educational services	4	(D)	(D)	(D)	(D)
83	Social services	42	5 791	2 279	547	308
835 832, 3, 6, 9	Child day care servicesOther social services	8 34	(D) (D)	(D) (D)	(D) (D)	(D) (D)
861, 2, 4, 9	Selected membership organizations	51	5 622	1 656	352	289
861 864 862, 9	Business associations Civic, social, and fraternal associations Other membership organizations	3 41 7	4 954 (D)	(D) 1 307 (D)	(D) 309 (D)	(D) 271 (D)
892	Noncommercial educational, scientific, and research organizations	1	(D)	(D)	(D)	(D)
	HUNTINGTON-ASHLAND, W. VAKYOHIO, SMSA					
	Total	172	45 842	20 503	4 835	2 447
7011 pt., 7032, 704	Hotels, camps, and membership lodging	11	(D)	(D)	(D)	(D)
7391, 2, 7	Research, testing, and consulting services	-	-	-	-	
792, 7997, 7999 pt., 84	Selected amusement, recreation, and related services	8	4 599	1 549	294	143
805, 8, 9	Selected health services	14	11 529	5 423	1 317	532
805 808 809	Nursing and personal care facilities Outpatient care facilities Health and allied services, n.e.c	4 7 3	0000	(D) (D) (D)	(D) (D) (D)	(D) (D) (D)
81	Legal aid societies and similar legal services	-	(D)	(D)	(D)	(D)
823, 4, 9	Selected educational services	2	(D)	(D)	(D)	(D)
83	Social services	48	14 818	6 799	1 703	698
835 832, 3, 6, 9	Child day care servicesOther social services	10 38	2 143 12 675	1 242 5 557	314 1 389	1 52 546
861, 2, 4, 9	Selected membership organizations	88	14 015	8 581	1 485	1 035
861 864 862, 9	Business associations Civic, social, and fraternal associations Other membership organizations	8 69 11	794 8 625 4 596	240 3 032 3 289	48 743 694	18 493 524
892	Noncommercial educational, scientific, and research organizations	1	(D)	(D)	(D)	(D)

SIC code	Geographic area and kind of business or operation	Establishments (number)	Revenue (\$1,000)	Annual payroll (\$1,000)	First quarter payroll (\$1,000)	Paid employees for pay period including March 12 (number)
	PARKERSBURG-MARIETTA, W. VAOHIO, SMSA					
	Total	117	30 690	10 870	2 425	1 418
7011 pt., 7032, 704	Hotels, camps, and membership lodging	9	575	240	55	65
	Research, testing, and consulting services	2	(D)	(0)	(D)	(D)
391, 2, 7 92, 7997,	Selected amusement, recreation, and related services	7	1 812	(D) 743	(D) 132	(D) 61
7999 pt., 34						
05, 8, 9	Selected health services	7	2 567	1 503	380	120
05 08	Nursing and personal care facilities Outpatient care facilities Health and allied services, n.e.c.	1 6	(0)	(D) (D)	(D) (D)	(D) (D)
09 1	Legal aid societies and similar legal services	1	(D)	(D)	(D)	(D)
23, 4, 9	Selected educational services	6	631	153	(D) 36	(D) 19
3	Social services	40	18 961	6 034	1 293	807
35	Child day care services	9	420	200	48	36
32, 3, 6, 9	Other social services	31	18 541	5 834	1 245	771
51, 2, 4, 9	Selected membership organizations	45	5 926	2 096	505	337
61 64 62, 9	Business associations Civic, social, and fraternal associations Other membership organizations	34 7	351 4 440 1 135	140 1 401 555	34 338 133	9 248 80
92	Noncommercial educational, scientific, and research organizations	-	-	-	-	
	STEUBENVILLE-WEIRTON, OHIO-W. VA., SMSA					
	Total	125	14 860	6 772	1 470	910
)11 pt.,	Hotels, camps, and membership lodging	2	(D)	(D)	(D)	(D)
032, 704	Research testing and consulting consises	1	(5)	(5)	(5)	(5)
191 , 2 , 7 12, 7997,	Research, testing, and consulting services Selected amusement, recreation, and related services	6	(D) 2 043	(D) 1 190	(D) 208	(D) 111
999 pt.,	occord amagement, resteation, and related services		2 040	1 130	200	
5, 8, 9	Selected health services	3	(D)	(D)	(D)	(D)
)5) 8	Nursing and personal care facilities Outpatient care facilities	i	(D)	(D)	(D)	(D)
9	Health and allied services, n.e.c.	ż	Ö	Ö	(D) (D)	(D) (D)
	Legal aid societies and similar legal services	1	(D)	(D)	(D)	(D)
23, 4, 9	Selected educational services	4	322	71	16	14
3 35	Social services Child day care services	33	5 738 (D)	3 004	640	401 (D)
32, 3, 6, 9	Other social services	31	(b)	(O)	(D) (D)	(D) (D)
61, 2, 4, 9	Selected membership organizations	75	5 281	1 602	398	3 03
61 64 62, 9	Business associations Civic, social, and fraternal associations Other membership organizations	5 61 9	351 3 940 990	96 1 162 344	25 284 89	9 257 37
92	Noncommercial educational, scientific, and research organizations	-	-	-	-	-
	WHEELING, W. VAOHIO, SMSA					
044 =6	Total	162	33 103	12 275	2 966	1 573
011 pt., 7032, 704	Hotels, camps, and membership lodging	4	337	77	16	11
391, 2, 7	Research, testing, and consulting services	-	-		-	
92, 7997, 1999 pt., 14	Selected amusement, recreation, and related services	9	1 666	805	187	103
05, 8, 9	Selected health services	13	15 476	5 374	1 304	477
05 08	Nursing and personal care facilities Outpatient care facilities	4 7	(D) 11 592	(D) 3 231	(D) 7 8 3	(D) 258
09	Health and allied services, n.e.c.	2	(D)	(D)	(D)	(D)
2 4 9	Legal ald societies and similar legal services		(D)	(D)	(D)	(D)
23, 4, 9	Selected educational services	3	(D)	(D)	(D) 791	(D) 543
3		42	7 071	3 241		
35 32, 3, 6, 9	Child day care services	38	8	(D) (D)	(D) (D)	(D) (D)

[Includes only establishments with payroll. For meaning of abbreviations and symbols, see introductory text. For explanation of terms and comparability of 1977 and 1982 censuses, see appendix A. For definitions of SiMSA's, see appendix D]

SIC code	Geographic area and kind of business or operation	Establishments (number)	Revenue (\$1,000)	Annual payroll (\$1,000)	First quarter payroll (\$1,000)	Paid employees for pay period including March 12 (number)
	WHEELING, W. VAOHIO, SMSA-Con.					
861, 2, 4, 9	Selected membership organizations	90	8 229	2 628	631	416
861 864 862, 9	Business associations	14 70 6	2 079 5 201 949	666 1 671 291	161 401 69	57 329 30
892	Noncommercial educational, scientific, and research organizations	1	(D)	(D)	(D)	(D)

Table 5a. Summary Statistics for Firms Subject to Federal Income Tax for the Area Outside Standard Metropolitan Statistical Areas: 1982

		All establishments				Establishments with payroll				
SIC code	Kind of business or operation			Unincor busines opera						Paid employees
		Number	Receipts (\$1,000)	Individual proprie- torships (number)	Partner- ships (number)	Number	Receipts (\$1,000)	Anrıual payroll (\$1,000)	First quarter payroll (\$1,000)	for pay period including March 12 (number)
	Total	Ħ	Ħ	Ħ	tt	4 036	870 042	305 112	71 583	24 902
70	Hotels, motels, and other lodging places	Ħ	Ħ	Ħ	11	191	118 023	41 099	8 655	4 429
7011 7011 pt. 7011 pt. 7011 pt. 7011 pt. 7011 pt. 7011 pt. 7011 pt.	Hotels, motor hotels, and motels	## ## ##	## ## ## **	##	## ## ##	169 41 24 17 128 116 12	114 663 62 118 61 247 871 52 5 45 (D)	40 223 25 490 25 336 154 14 733 (D) (D)	8 546 5 274 5 237 37 3 272 (D) (D)	4 345 2 212 2 163 49 2 133 (D) (D)
702, 3, 4 703 702, 4	Other lodging places Trailering parks and camps Rooming, boarding, and membership lodging	## ##	†† ††	# # #	## ## ##	22 15 7	3 360 (D) (D)	876 (D) (D)	109 (D) (D)	84 (D) (D)
72	Personal services	Ħ	Ħ	Ħ	#	78 6	73 228	23 537	5 538	2 952
721 7215 721 ex. 7215	Laundry, cleaning, and garment services Coin-operated laundries and dry cleaning Other laundry, cleaning, and garment services	†† †† ††	##	## ## ##	## ## ##	148 54 94	16 920 2 737 14 183	5 538 601 4 937	1 194 142 1 052	805 121 684
7211 7216 Other 721 7212	Power laundries, family and commercial*	**	**	**	**	7 60 27	2 832 5 528 5 823	1 218 1 958 1 761	289 409 354	226 299 1 5 9
7212 7213 7217 7218 7214, 9	cleaners	**	**	**	**	7 1 13 2 4	(D) (D) (D) (D)	(D) (D) (D) (D)	(D) (D) (D) (D)	(D) (D) (D) (D) (D)
722	Photographic studios, portrait	tt	tt	tt	tt	24	2 424	541	119	90
723, 4 723 724	Beauty and barber shops	†† †† ††	## ## ##	†† †† ††	## ## ##	393 369 24	17 021 16 113 908	7 104 6 749 35 5	1 600 1 520 80	1 066 1 027 39
725 726 729	Shoe repair, shoe shine, and hat-cleaning shops	†† †† ††	## ## ##	†† †† ††	## ## ##	5 149 67	271 (D) (D)	87 (D) (D)	20 (D) (D)	16 (D) (D)
73	Business services	Ħ	Ħ	Ħ	Ħ	3 0 9	(D)	(D)	(D)	(D)
731 7311 7312 7313 7319	Advertising	##	**	**	##	8 4 4 -	1 942 (D) (D)	703 (D) (D) -	189 (D) (D)	54 (D) (D)
734 7341 7342 7349	Services to dwellings and other buildings	11	<u>††</u>	††	†† ••	63 1 24 38	(D) (D) (D) 2 374	(D) (D) (D) 1 172	(D) (D) (D) 260	(D) (D) (D) 241
737 7372 7374 7379	Computer and data processing services Computer programming and other software services Data processing services Computer related services, n.e.c	<u>††</u>	**	<u>::</u>	#	20 4 8 8	7 797 (D) 3 524 (D)	2 277 (D) 1 016 (D)	501 (D) 232 (D)	142 (D) 79 (D)
7392 7394	Management, consulting, and public relations services	#	##	#	#	41 34	5 078 (D)	2 359 (D)	495 (D)	119 (D)

appendix D		All establishments				Establishments with payroll				
SIC code	Kind of business or operation			Unincor busines opera	sses or					Paid employees for pay
		Number	Receipts (\$1,000)	Individual proprie- torships (number)	Partner- ships (number)	Number	Receipts (\$1,000)	Annual payroll (\$1,000)	First quarter payroll (\$1,000)	period including March 12 (number)
73	Business services—Con.									
Other 73 732 7331 7332 7333 7339	Other business services Credit reporting, collection agencies Direct mall advertising services Blueprinting and photocopying services Commercial photography, art, and graphics Stenographic services; and reproduction services, n.e.c.	# ::	# #	#	#	143 37 1 2 3	18 995 3 350 (D) (D) 385 (D)	7 939 1 408 (D) (D) 80 (D)	1 896 330 (D) (D) 17 (D)	808 193 (D) (D) 9 (D)
736 7361 7362 7369	Personnel supply services Employment agencies Help supply services Facilities management services	::	**	:: ::	**	11 6 5	(D) (D) 2 253	(D) (D) 1 612	(D) (D) 398	(D) (D) 89
7391 7397 7393 7395 7399 pt. 7399 pt. 7399 pt. 735, 7396, 7399 pt.	Research and development laboratories Testing laboratories and facilities Detective agencies and protective services Photofinishing laboratories* Sign painting shops Interior designing Telephone answering services Other business services, n.e.c.	**	**	**	**	5 13 27 2 3 3 3 3 3	(D) 2 998 2 136 (D) (D) (D) 191 4 334	(D) 1 391 1 198 (D) (D) (D) 84 935	(D) 326 284 (D) (D) (D) 21 225	(D) 98 196 (D) (D) (D) 13 96
7 5	Automotive repair, services, and garages	Ħ	#	Ħ	#	324	(D)	(D)	(D)	(D)
751	Automotive rental and leasing, without drivers	#	Ħ	#	#	15	(D)	(D)	(D)	(D)
752 7523 7525	Automobile parking Parking lots Parking structures	#	##	#	##	7 5 2	250 (D) (D)	62 (D) (D)	16 (D) (D)	14 (D) (D)
753 7538 7538 pt. 7538 pt. 7531	Automotive repair shops	#	#	#	#	250 107 100 7 90	38 049 14 508 11 962 2 546 (D)	9 672 3 836 3 158 678 (D)	2 282 916 754 162 (D)	903 386 331 55 (D)
7534, 5, 9 7534 7535 7539 pt. 7539 pt. 7539 pt. 7539 pt. 7539 pt. 7539 pt. 7539 pt.	Other automotive repair shops	# # # # # # # # # # # # # # # # # # # #	##	# :: :: ::	# ::	53 11 4 2 8 6 3 12 4	(D) 5 869 582 (D) 2 030 (D) (D) (D) 997 1 378 242	(D) 1 383 188 (D) 502 (D) (D) 239 377 59	(D) 288 58 (D) 109 (D) (D) 53 92 15	(D) 110 27 (D) 33 (D) (D) 20 43 7
754 7542 7549	Automotive services, except repair Car washes Other automotive services	#	#	#	#	52 30 22	3 946 1 310 2 636	1 104 364 740	250 89 161	137 67 70
76	Miscellaneous repair services	#	Ħ	Ħ	#	217	(D)	(D)	(D)	(D)
762 7622 7623, 9 7623 7629	Electrical and electronic repair shops	#	##	## ## ## ## ## ## ## ## ## ## ## ## ##	#	48 21 27 12 15	7 247 2 073 5 174 2 600 2 574	2 186 739 1 447 748 699	534 180 354 172 182	161 63 98 42 56
764	Reupholstery and fumiture repair	#	Ħ	Ħ	#	18	1 049	265	52	31
763, 9 763 769 7692 7694 7699	Other repair shops and related services	#	# ::	#	#	151 1 150 20 33 97	(D) (D) 103 715 2 432 41 463 59 820	(D) (D) 35 312 823 15 571 18 918	(D) (D) 9 239 216 4 199 4 824	(D) (D) 2 230 90 869 1 271
78, 7 9	Amusement and recreation services, including motion pictures_	#	Ħ	Ħ	Ħ	243	5 2 72 0	12 304	2 586	1 634
781, 2	Motion picture production, distribution, and services	Ħ	tt	Ħ	Ħ	-		-		
783 7832 7833	Motion picture theaters	#	##	#	#	50 28 22	7 722 5 708 2 014	1 261 852 409	253 192 61	255 193 62
792 7922 7929	Producers, orchestras, and entertainers and miscellaneous Theatrical producers (except motion picture) and miscellaneous theatrical services Bands, orchestras, actors, and other entertainers and entertainment groups	**	## **	# **	**	3 1 2	71 (D) (D)	(D) (D)	5 (D) (D)	3 (D) (D)
793 7932 7933	Bowling alleys and billiards and pool establishments Billiard and pool establishments Bowling alleys	#	#	#	#	37 7 30	(D) (D) (D)	(D) (D) (D)	(D) (D) (D)	(D) (D) (D)

		All establishments				Establishments with payroll				
SIC code	Kind of business or operation			Unincor busines opera	ses or					Paid employees
		Number	Receipts (\$1,000)	Individual proprie- torships (number)	Partner- ships (number)	Number	Receipts (\$1,000)	Annual payroll (\$1,000)	First quarter payroll (\$1,000)	for pay period including March 12 (number)
78, 79	Amusement and recreation services, including motion pictures—Con.									
79 ex. 792,	Commercial sports and other amusement and recreation services _	#	Ħ	#	#	153	(D)	(D)	(D)	(D)
3 794 7941 7948	Commercial sports Professional sports clubs, managers, promoters Racing, including track operation	# #	##	#	#	10 1 9	(D) (D) (D)	(D) (D) (D)	(D) (D) (D)	(D) (D) (D)
79 ex. 792,	Other amusement and recreation services	#	Ħ	#	#	143	19 087	5 118	965	631
3, 4 791 7992	Dance halls, studios, and schoolsPublic golf courses	**	**	**	**	12 10	445 (D)	94 (D)	25 (D)	39 (D) 139
7993 7996	Coin-operated amusement device operators	::	**	**	**	30	6 788 (D)	1 393 (D)	(D) 322 (D)	139 (D) 188
7997	Membership sports and recreation clubs	**	**	**	**	35	4 059	1 398	264	188
7999 7999 pt.	Amusement and recreation services, n.e.c Concession operators of amusement devices, rides	::	**	**	**	55 2	7 047 (D)	2 094 (D)	335 (D)	240 (D)
7999 pt. 7999 pt.	Carnivals, circuses, and fairsOther commercial recreation and amusements	::	**	**	::	1 52	(D) (D)	(D) (D)	(D) (D)	(D) (D) (D)
80, ex. 806	Health services, except hospitals	#	#	Ħ	#	1 177	288 151	117 184	28 061	7 222
801 802	Offices of physicians	#	#	#	#	636 285	176 818 41 081	78 964 11 430	19 048 2 660	3 085 1 091
802 803 8041	Offices of dentists Offices of osteopathic physicians Offices of chiropractors Offices of optometrists	# # # # # # # # # # # # # # # # # # # #	# # # #	# # #	#	20 41	4 391 4 838	1 107 956	284 198	94 97
8042	Offices of optometrists	#	Ħ	 	H H	86	10 062	2 161	487	212
805	Nursing and personal care facilities	#	Ħ	#	Ħ	37	32 166	16 306	4 003	2 222
8049, 807, 8, 9	Other health services	#	Ħ	Ħ	#	72	18 795	6 260	1 381	421
807 8071	Medical and dental laboratories	#	#	#	#	21 9	6 836 5 407	1 867 1 412	426 334	135
8072 8049, 808,	Dental laboratories Other health services, n.e.c.	# # #	# # #	i ii	#	12 51	1 429 11 959	455 4 393	92 955	93 42 286
9						"				200
81	Legal services	Ħ	Ħ	Ħ	#	402	53 174	12 335	2 751	1 088
823, 4, 9	Selected educational services	Ħ	#	#	#	9	2 211	776	189	89
823 824	Libraries and information centersCorrespondence schools and vocational schools	**	**	**	**	3	(D)	(D)	(D)	(D)
829	Schools and educational services, n.e.c.	**	**	**	**	6	(D)	(D) (D)	(D)	(D) (D)
891	Engineering, architectural, and surveying services	#	#	#	#	143	37 892	17 807	4 046	1 087
891 pt. 891 pt.	Architectural servicesEngineering services	**	**	**	**	17 68	3 423 28 475	1 605 13 179	390 2 868	97 701
891 pt.	Surveying services	**	**	**	**	58	5 994	3 023	788	289
893	Accounting, auditing, and bookkeeping services	Ħ	Ħ	#	Ħ	163	19 083	6 562	1 614	568
83, 892, 9	Social and other services	Ħ	#	#	Ħ	72	(D)	(D)	(D)	(D)
83 835	Social services	**	**	**	**	65 29	6 758 1 229	3 002 548	742 132	452 112
832, 3, 6, 9 892, 9	Child day care services Other social services Other services	**	**	**	**	36 7	5 529 (D)	2 454 (D)	610 (D)	340 (D)

Table 5b. Summary Statistics for Firms Exempt From Federal Income Tax for the Area Outside Standard Metropolitan Statistical Areas: 1982

SIC code	Kind of business or operation	Establishments (number)	Revenue (\$1,000)	Annual payroll (\$1,000)	First quarter payroll (\$1,000)	Paid employees for pay period including March 12 (number)
	Total	669	133 118	59 129	14 175	6 589
7011 pt., 7032, 704	Hotels, camps, and membership lodging	31	(D)	(D)	(D)	(D)
7011 pt. 70 3 2 704	Hotels Sporting and recreational camps Organization hotels and lodging houses, on membership basis	1 8 22	(D) 727 (D)	(D) 3 32 (D)	(D) 45 (D)	(D) 42 (D)
7391, 2, 7	Research, testing, and conaulting services	1	(D)	(D)	(D)	(D)
7 3 91 7 39 2 7 39 7	Research and development laboratories Management, consulting, and public relations services Testing laboratories and facilities	1 -	(D) - -	(D) - -	(D) - -	(D) - -
792, 7997, 7999 pt., 84	Selected amusement, recreation, and related services	36	6 457	2 317	387	233
792 7 92 2 7 9 29	Producers, orchestras, and entertainers Theatrical producers (except motion picture) and miscellaneous theatrical services Bands, orchestras, actors, and other entertainers and entertainment groups	2 2 -	(D) (D)	(D) (D)	(D) (D)	(D) (D)
7 999 pt.,	Museums, art galleries, and botanical and zoological gardens	4	(D)	(D)	(D)	(D)
84 7 999 pt.	Commercial museums, art galleries, and botanical and zoological gardens	2	(D)	(D)	(D)	(D)
84 8411 8421	Noncommercial museums, art galleries, and botanical and zoological gardens	2 2 -	(D) (D)	(D) (D)	(D) (D)	(D) (D)
7997 7999 pt.	Membership sports and recreation clubsFairs	25 5	4 255 1 461	1 76 9 220	314 16	1 9 8 7
805, 8, 9	Selected health services	88	56 415	26 317	6 133	2 177
805 8051 8059 808 80 9	Nursing and personal care facilities Skilled nursing care facilities Nursing and personal care facilities, n.e.c. Outpatient care facilities Health and allied services, n.e.c.	12 5 7 61 15	16 119 (D) (D) (D) 29 907 10 389	8 929 (D) (D) 15 125 2 263	2 118 (D) (D) 3 468 547	955 (D) (D) 1 033 189
81	Legal aid societies and similar legal services	10	(D)	(D)	(D)	(D)
823, 4, 9	Selected educational services	11	2 352	427	99	55
82 3 824 8241, 9	Libraries and information centers Correspondence schools and vocational schools Correspondence and vocational schools, except vocational high	7 4	(D) (D)	(D) (D)	(D) (D)	(D) (D)
8243, 4 82 9	schools, n.e.c. Data processing, business, and secretarial schools Schools and educational services, n.e.c.	4	(D) (D)	(D) (D)	(D) (D)	(D) (D)
83	Social servicea	228	38 487	18 210	4 569	2 687
835 832, 3, 6, 9 832 833 836 839	Child day care services Other social services Individual and family social services Job training and vocational rehabilitation services Residential care Social services, n.e.c	22 206 94 28 13 71	1 917 36 570 17 408 5 385 1 367 12 410	1 168 17 042 9 441 2 674 672 4 255	299 4 270 2 437 586 151 1 096	193 2 494 1 217 586 81 610
861, 2, 4, 9	Selected membership organizations	262	22 365	7 720	1 849	1 133
861 864 862, 9 862 869	Business associations	30 198 34 10 24	1 704 16 022 4 639 1 091 3 548	674 5 348 1 698 262 1 436	177 1 257 415 65 350	62 894 177 25 152
892	Noncommercial educational, scientific, and research organizationa	2	(D)	(D)	(D)	(D)

	a, ooc appendix 1 j		All establis	shments			Establi	shments with p	payroll	
SIC code	Geographic area and kind of business or operation			Unincor busines opera	ses or					Paid employees
		Number	Receipts (\$1,000)	Individual proprie- torships (number)	Partner- ships (number)	Number	Receipts (\$1,000)	Annual payroll (\$1,000)	First quarter payroll (\$1,000)	for pay period including March 12 (number)
	CABELL COUNTY									
	Total	Ħ	11	11	#	654	157 370	62 795	14 573	4 870
70	Hotels, motels, and other lodging places	Ħ	11	Ħ	#	14	12 206	3 589	830	567
7011 7011 pt. 7011 pt. 702, 3, 4	Hotels, motor hotels, and motels Hotels Motels, motor hotels, and tourist courts Other lodging places	# # #	# # # #	# # #	# # # #	13 3 10 1	(D) (D) (D) (D)	(D) (D) (D) (D)	(D) (D) (D)	(D) (D) (D) (D)
7 2	Personal services	Ħ	Ħ	Ħ	11	105	13 285	4 879	1 128	595
721 7215 721 ex. 7215	Laundry, cleaning, and garment services Coin-operated laundries and dry cleaning Other laundry, cleaning, and garment services	# # # # # # # # # # # # # # # # # # # #	## ## ##	# #	## ## ##	20 6 14	(D) (D) (D)	(D) (D) (D)	(D) (D) (D)	(D) (D) (D)
7211 7216 Other 721	Power laundries, family and commercial* Dry-cleaning plants, except rug cleaning* Laundry and cleaning services, n.e.c.*	**	**	**	**	2 8 4	(D) (D) (D)	(D) (D) (D)	(D) (D)	(D) (D) (D)
722	Photographic studios, portrait	#	# #	#	#	4	(D)	(D)	(D)	(D)
723, 4 723 724	Beauty and barber shops	# #	# # #	##	†† †† ††	58 51 7	(D) (D) 432	(D) (D) 162	(D) (D) 39	(D) (D) 16
725 726 729	Shoe repair, shoe shine, and hat-cleaning shops	#	# # #	# #	†† †† ††	2 9 12	(D) (D) 1 068	(D) (D) 386	(D) (D) 74	(D) (D) 95
73	Business services	#	#	#	#	85	(D)	(D)	(D)	(D)
731 734 737 7392 7394 Other 73	Advertising	# # # # #	# # # # #	# # # # #	#######################################	5 17 7 8 11 37	(D) (D) (D) (D) 2 202 8 787	(D) (D) (D) (D) 496 4 621	(D) (D) (D) 121 1 195	(D) (D) (D) (D) 39 625
75	Automotive repair, services, and garages	#	Ħ	11	11	57	(D)	(D)	(D)	(D)
751 752 753 7538 7531 7534, 5, 9 754	Automotive rental and leasing, without drivers Automobile parking Automotive repair shops. General automotive repair shops Top and body repair shops Other automotive repair shops Automotive services, except repair	## ## ## ## ##	# # # # #	## ## ## ##	## ## ## ## ##	4 2 44 17 13 14 7	2 044 (D) (D) (D) (D) 2 587 714	205 (D) (D) (D) (D) 707 230	64 (D) (D) (D) (D) 156 46	28 (D) (D) (D) (D) 59 25
76	Miscellaneous repair services	11	#	Ħ	#	29	5 837	2 053	481	145
762 7622 7623, 9 764 763, 9	Electrical and electronic repair shops	## ## ## ##	##	#######################################	# # # #	9 5 4 7 13	(D) (D) (D) 285 (D)	(D) (D) (D) 76 (D)	(D) (D) (D) 18 (D)	(D) (D) (D) 11 (D)
78, 7 9	Amusement and recreation services, including motion pictures	11	#	#	#	29	7 508	1 940	415	320
781, 2 783 792 793 79 ex. 792, 3	Motion picture production, distribution, and services	## ## ## ##	## ## ## ##	#######################################	## ## ## ##	5 2 22	(D) (D) (D)	(D) (D) (D)	(D) (D) (D)	(D) (D) (D)
80, ex. 806	Health services, except hospitals	#	11	#	#	200	5 7 75 9	28 372	6 249	1 103
801 802 803 8041 8042 805 8049, 807, 8, 9	Offices of physicians Offices of dentists Offices of osteopathic physicians Offices of chiropractors Offices of optimetrists Nursing and personal care facilities Other health services	## ## ## ## ## ##	## ## ## ## ## ##	# # # # # #	## ## ## ## ##	113 50 1 7 7 3	42 982 8 656 (D) 818 (D) (D) 2 462	22 604 3 147 (D) 357 (D) (D) 1 172	4 761 777 (D) 78 (D) (D) 370	667 238 (D) 24 (D) (D) 58
81	Legal services	#	Ħ	#	#	59	13 230	3 088	695	249
823, 4, 9	Selected educational services	11	#	11	#	3	(D)	(D)	(D)	(D)
891	Engineering, architectural, and surveying services	#	#	#	#	19 30	3 061 8 368	1 375 3 552	435 9 07	84 200
893 83, 892, 9	Accounting, auditing, and bookkeeping services	#	#	11	#	24	(D)	3 552 (D)	907 (D)	200 (D)
83 892, 9	Social servicesOther services	**	**	**	**	21 3	5 376 (D)	2 502 (D)	618 (D)	380 (D)

			All establis	shments			Establis	hments with p	ayroll	
SIC code	Geographic area and kind of business or operation			Unincor busines opera	ses or					Pai employee
		Number	Receipts (\$1,000)	Individual proprie- torships (number)	Partner- ships (number)	Number	Receipts (\$1,000)	Annual payroll (\$1,000)	First quarter payroll (\$1,000)	for pa perior including March 12 (number
	HARRISON COUNTY									
	Total	#	Ħ	#	#	368	86 076	26 664	6 258	2 37
0	Hotels, motels, and other lodging places	#	Ħ	Ħ	Ħ	14	(D)	(D)	(D)	(0
011 011 pt. 011 pt. 02, 3, 4	Hotels, motor hotels, and motels Hotels, motor hotels, and tourist courts Other lodging places	# #	# # #	###	# # #	14 6 8	(D) (D) 6 005	(D) (D) 1 562	(D) (D) 356	(E (E 22
2	Personal services	#	Ħ	#	#	75	11 164	3 587	869	42
721 7215 721 ex. 7215	Laundry, cleaning, and garment services Coin-operated laundries and dry cleaning Other laundry, cleaning, and garment services	##	## ##	# # #	# #	13 3 10	4 002 193 3 8 09	1 277 53 1 224	271 12 259	13 1 12
211 216 Other 721	Power laundries, family and commercial* Dry-cleaning plants, except rug cleaning* Laundry and cleaning services, n.e.c.*	**	**	**	**	7 3	(D) (D)	(D) (D)	(D) (D)	(E
22	Photographic studios, portrait		#	tt	#	2	(D)	(D)	(D)	(C
723, 4 723 724	Beauty and barber shops	# #	##	###	#	43 42 1	1 810 (D) (D)	745 (D) (D)	1 8 2 (D) (D)	14: (D (D
25 26 29	Shoe repair, shoe shine, and hat-cleaning shops	# #	## ##	##	# #	10 7	2 973 (D)	(D) 818 (D)	(D) 204 (D)	(C
3	Business services	#	Ħ	Ħ	#	37	13 167	4 006	959	33
31 34 37 392 394 Other 73	Advertising Services to dwellings and other buildings Computer and data processing services Management, consulting, and public relations services Equipment rental and leasing services Other business services	# # # # # # # # # # # # # # # # # # # #	# # # # #	# # # # #	# # # # #	2 11 3 7 4	(D) 1 252 1 777 712 (D) (D)	(D) 579 677 400 (D) (D)	(D) 129 153 79 (D) (D)	(E 8 3 2 (E (E
5	Automotive repair, services, and garages	#	Ħ	#	#	41	5 495	1 405	338	12
751 752 753 7538 7531 7534, 5, 9	Automotive rental and leasing, without drivers Automobile parking Automotive repair shops General automotive repair shops Top and body repair shops Other automotive repair shops Automotive services, except repair	# # # # # # # # # # # # # # # # # # # #	# # # # # #	# # # # #	# # # # # # # # # # # # # # # # # # # #	2 7 27 12 7 8 5	(D) (D) 4 576 2 295 296 1 985 318	(D) (D) 1 242 709 63 470 60	(D) (D) 300 176 12 112 12	(E (E 9 6
6	Miscellaneous repair services	#	#	Ħ	Ħ	20	8 792	2 178	56 7	12
762 7622 7623, 9 764 763, 9	Electrical and electronic repair shops		# # # #	# # # #	# # # #	5 1 4 1 14	1 767 (D) (D) (D) (D)	576 (D) (D) (D) (D)	143 (D) (D) (D) (D)	
'8, 7 9	Amusement and recreation services, including motion pictures	#	Ħ	Ħ	Ħ	17	2 650	595	144	13
781, 2 783 792 793 79 ex. 792, 3	Motion picture production, distribution, and services Motion picture theaters Producers, orchestras, and entertainers Bowling alleys and billiards and pool establishments Commercial sports and other amusement and recreation services _	# # # # # # # # # # # # # # # # # # # #	# # # #	# # # #	# # # #	3 2 12	(D) (D) 1 254	(D) (D) 270	(D) (D) 51	(D 6:
30, ex. 806	Health services, except hospitals	#	Ħ	Ħ	Ħ	109	24 195	8 804	2 049	66
301 302 303 3041 3042 305 3049, 807,	Offices of physicians	#	# # # # # #	## ## ## ##	# # # # #	60 22 - 4 7 5	13 819 3 659 546 1 028 3 528 1 615	5 312 987 - 70 258 1 774 403	1 227 236 15 59 404 108	26 8 1 2 22 4
8, 9 31	Legal services	#	#	#	#	27	8 333	1 999	383	13
3 2 3, 4 , 9	Selected educational services	1	#	#	#	1	(D)	(D)	(D)	(0
91	Engineering, architectural, and surveying services	#	Ħ	Ħ	#	8	2 639	1 272	280	7
193	Accounting, auditing, and bookkeeping services	#	Ħ	Ħ	Ħ	14	2 332	830	20 6	7
33, 892 , 9	Social and other services	#	#	Ħ	#	5	138	42	9	1
33 392, 9	Social services	::	**	**	::	5	138	42	9	

	ν Δ, see appendix FI	<u> </u>	All establi	shments			Establis	shments with p	payroll	
SIC code	Geographic area and kind of business or operation			Unincor busines opera	ses or					Paid employees
		Number	Receipts (\$1,000)	Individual proprie- torships (number)	Partner- ships (number)	Number	Receipts (\$1,000)	Annual payroll (\$1,000)	First quarter payroll (\$1,000)	for pay period including March 12 (number)
	KANAWHA COUNTY									
	Total	#	#	Ħ	Ħ	1 296	378 789	139 134	32 722	10 324
70	Hotels, motels, and other lodging places	#	Ħ	Ħ	Ħ	28	26 708	8 157	1 842	1 100
7011 7011 pt. 7011 pt. 702, 3, 4	Hotels, motor hotels, and motels Hotels Motels, motor hotels, and tourist courts Other lodging places	# # #	##	##	##	25 7 18 3	(D) (D) 18 000 (D)	(D) (D) 5 519 (D)	(D) (D) 1 196 (D)	(D) (D) 614 (D)
72	Personal services	#	Ħ	Ħ	Ħ	179	24 493	8 457	2 107	1 282
721 7215 721 ex. 7215	Laundry, cleaning, and garment services		#	#	#	37 10 27	(D) (D) 6 567	(D) (D) 2 494	(D) (D) 609	(D) (D) 325
7211 7216 Other 721	Power laundries, family and commercial* Dry-cleaning plants, except rug cleaning* Laundry and cleaning services, n.e.c.*	••	::	::	**	16 9	(D) 2 745 (D)	(D) 1 227 (D)	(D) 284 (D)	(D) 160 (D)
722	Photographic studios, portrait	#	##	Ħ	tt	8	1 169	309	78	5 3
72 3 , 4 723 724	Beauty and barber shops	#	#	###	#	87 77 10	5 649 5 078 571	2 73 0 2 438 292	672 601 71	340 311 29
725 726 729	Shoe repair, shoe shine, and hat-cleaning shops	#	#	#	#	3 24 20	382 6 137 (D)	132 1 386 (D)	30 345 (D)	18 120 (D)
73	Business services	#	Ħ	Ħ	Ħ	181	64 664	26 620	6 37 5	2 607
731 734 737 7392 7394 Other 73	Advertising Services to dwellings and other buildings Computer and data processing services Management, consulting, and public relations services Equipment rental and leasing services Other business services	# # # # #	# # # # # #	#######################################	#######################################	9 30 10 27 18 87	3 842 (D) (D) (D) (D) (D)	1 256 (D) (D) (D) (D) (D)	282 (D) (D) (D) (D) (D)	85 (D) (D) (D) (D)
7 5	Automotive repair, services, and garages	#	Ħ	Ħ	Ħ	104	25 872	6 021	1 530	622
751 752 753 7538 7531 7534, 5, 9 754	Automotive rental and leasing, without drivers Automobile parking	#	# # # # #	## ## ## ##	#######################################	9 26 54 22 19 13	10 505 2 880 (D) (D) 3 225 (D) (D)	1 708 627 (D) (D) 732 (D) (D)	446 153 (D) (D) 202 (D) (D)	160 88 (D) (D) 109 (D) (D)
76	Miscellaneous repair services	Ħ	Ħ	Ħ	Ħ	55	20 523	6 6 3 5	1 609	342
762 7622 762 3 , 9 764 763, 9	Electrical and electronic repair shops Radio and TV repair shops Other electrical and electronic repair shops Reupholstery and furniture repair Other repair shops and related services	# # # #	## ## ##	# # # #	####	20 6 14 5 30	(D) (D) (D) (D) 14 808	(D) (D) (D) (D) 5 016	(D) (D) (D) (D) 1 197	(D) (D) (D) (D) 217
78, 79	Amusement and recreation services, including motion pictures	Ħ	Ħ	Ħ	Ħ	53	12 423	2 561	670	34 9
781, 2 783 792 793 79 ex. 792, 3	Motion picture production, distribution, and services	# # # #	# # # #	## ## ## ##	#######################################	10 3 8 32	(D) (D) (D) (D)	(D) (D) (D) (D)	(D) (D) (D) (D)	(D) (D) (D) (D)
80, ex. 806	Health services, except hospitals	#	Ħ	Ħ	#	402	115 108	49 120	10 990	2 181
801 802 803 8041 8042 805 8049, 807, 8, 9	Offices of physicians Offices of dentists Offices of osteopathic physicians Offices of chiropractors Offices of optometrists Nursing and personal care facilities Other health services	## ## ## ## ##	## ## ## ## ##	# # # # #	#######################################	237 94 3 7 26 5 30	77 094 14 834 (D) 1 192 (D) (D) 11 267	36 671 4 979 (D) 431 (D) (D) 3 382	8 263 1 050 (D) 76 (D) (D) 763	1 092 367 (D) 26 (D) (D) 268
81	Legal services	#	#	Ħ	Ħ	148	44 276	12 7 5 3	2 897	706
823, 4, 9	Selected educational services	1	Ħ	Ħ	#	5	(D)	(D)	(D)	(D)
891	Engineering, architectural, and surveying services	#	##	Ħ	#	62	(D)	(D)	(D)	(D)
893	Accounting, auditing, and bookkeeping services	#	#	#	#	61	13 897	5 222	1 306	324
83, 892, 9	Social and other services	#	#	#	#	18	(D) (D)	(D)	(D)	(D)
8 3 892, 9	Social services		**	**	**	5	1 960	784 I	(D) 206	(D) 45

	Δ, see appendix F)		All establis	shments			Establis	hments with p	ayroll	
SIC code	Geographic area and kind of business or operation			Unincor busines opera	ses or					Paid employees
		Number	Receipts (\$1,000)	Individual proprie- torships (number)	Partner- ships (number)	Number	Receipts (\$1,000)	Annual payroll (\$1,000)	First quarter payroll (\$1,000)	for pay period including March 12 (number)
	MERCER COUNTY									
	Total	#	Ħ	Ħ	11	362	90 930	35 480	8 514	2 295
70	Hotels, motels, and other lodging places	11	Ħ	Ħ	11	12	7 201	2 161	513	292
7011 7011 pt. 7011 pt. 702, 3, 4	Hotels, motor hotels, and motels Hotels Motels, motor hotels, and tourist courts Other lodging places	# # # #	## ## ##	# # #	# # # #	12 2 10	7 201 (D) (D)	2 161 (D) (D)	513 (D) (D)	292 (D) (D)
72	Personal services	#	Ħ	Ħ	#	5 5	5 551	1 747	402	210
721 7215 721 ex. 7215	Laundry, cleaning, and garment services Coin-operated laundries and dry cleaning Other laundry, cleaning, and garment services	##	## ## ##	##	# # #	10 2 8	1 000 (D) (D)	346 (D) (D)	80 (D) (D)	59 (D) (D)
7211 7216 Other 721	Power laundries, family and commercial* Dry-cleaning plants, except rug cleaning* Laundry and cleaning services, n.e.c.*	::	**	**	**	7 1	874 (D)	316 (D)	72 (D)	51 (D)
722	Photographic studios, portrait		Ħ	Ħ	††	3	(D)	(D)	(D)	(D)
723, 4 723 724	Beauty and barber shopsBeauty shopsBarber shops	# #	†† †† ††	# # #	# # #	32 32 -	1 560 1 560	626 626	136 136	91 91 -
725 726 729	Shoe repair, shoe shine, and hat-cleaning shops	#	†† †† ††	##	## ## ##	7 3	2 178 (D)	607 (D)	144 (D)	38 (D)
73	Business services	11	Ħ	√#	#	29	6 902	2 280	482	214
731 734 737 7392 7394 Other 73	Advertising Services to dwellings and other buildings Computer and data processing services Management, consulting, and public relations services Equipment rental and leasing services Other business services	# # # # # # # # # # # # # # # # # # # #	## ## ## ## ##	# # # # #	# # # # # # # # # # # # # # # # # # # #	2 4 2 3 3 15	(D) 411 (D) (D) 1 070 1 575	(D) 192 (D) (D) 482 656	(D) 43 (D) (D) 91 172	(D) 25 (D) (D) 26 113
75	Automotive repair, services, and garages	#	Ħ	Ħ	#	31	3 612	853	205	89
751 752 753 7538 7531 7534, 5, 9 754	Automotive rental and leasing, without drivers Automobile parking Automotive repair shops General automotive repair shops Top and body repair shops Other automotive repair shops Automotive services, except repair	#	## ## ## ## ##	# # # # # #	# # # # #	22 9 5 8 9	2 837 783 432 1 622 775	560 130 92 338 293	133 29 20 84 72	56 17 10 29 33
76	Miscelianeous repair services	#	Ħ	Ħ	#	26	15 427	5 897	1 766	413
762 7622 7623, 9 764 763, 9	Electrical and electronic repair shops	#	# # # #	# # # #	# # # # #	4 2 2 3 19	952 (D) (D) 261 14 214	276 (D) (D) 102 5 519	63 (D) (D) 15 1 688	21 (D) (D) 7 385
78, 7 9	Amusement and recreation services, including motion pictures	11	Ħ	Ħ	#	17	3 612	72 3	137	108
781, 2 783 792 793 79 ex. 792, 3	Motion picture production, distribution, and services	# # # # # # # # # # # # # # # # # # # #	## ## ## ##	# # # #	# # #	5 2 10	(D) (D) 1 647	(D) (D) 278	(D) (D) 62	(D) (D) 46
80, ex. 806	Health services, except hospitals	11	Ħ	Ħ	11	128	38 318	18 730	4 308	718
801 802 803 8041 8042 805 8049, 807, 8, 9	Offices of physicians Offices of detopathic physicians Offices of osteopathic physicians Offices of chiropractors Offices of optometrists Nursing and personal care facilities Other health services	## ## ## ## ## ##	## ## ## ## ##	## ## ## ##	## ## ## ## ##	87 22 4 8 2 5	30 439 3 619 (D) 869 (D) 867	16 164 942 (D) 212 (D) 303	3 706 203 (D) 52 (D) 78	458 78 (D) 18 (D) 30
81	Legal services	#	н	#	##	28	5 863	1 283	266	105
823, 4, 9	Selected educational services	11	Ħ	Ħ	11	-	-	-		
891	Engineering, architectural, and surveying services	#	Ħ	Ħ	#	13	1 555	752	167	55
893 83, 892, 9	Accounting, auditing, and bookkeeping services Social and other services	11	11	#	#	17	2 718	970	245	77 14
83 892, 9	Social services Other services	**		**	**	5	(D) (D)	(D) (D)	(D) (D)	(D) (D)

			All establis	shments			Establis	shments with p	ayroll	
SIC code	Geographic area and kind of business or operation			Unincor busines opera	ses or					Paid employees
		Number	Receipts (\$1,000)	Individual proprie- torships (number)	Partner- ships (number)	Number	Receipts (\$1,000)	Annual payroll (\$1,000)	First quarter payroll (\$1,000)	for pay period including March 12 (number)
	MONONGALIA COUNTY									
	Total	Ħ	Ħ	Ħ	11	331	105 318	41 249	9 489	2 829
70	Hotels, motels, and other lodging places	Ħ	11	Ħ	11	13	12 674	4 065	958	549
7011 7011 pt. 7011 pt. 702, 3, 4	Hotels, motor hotels, and motels Hotels Motels, motor hotels, and tourist courts Other lodging places	# #	##	## ## ##	# # # #	8 2 6 5	12 015 (D) (D) (59	3 911 (D) (D) 154	925 (D) (D) 33	521 (D) (D) 28
72	Personal services	Ħ	Ħ	Ħ	Ħ	58	(D)	(D)	(D)	(D)
721 7215 721 ex. 7215	Laundry, cleaning, and garment services Coin-operated laundries and dry cleaning Other laundry, cleaning, and garment services	# #	## ##	## ##	†† †† ††	15 5 10	3 458 247 3 211	1 227 50 1 177	268 11 257	125 9 116
7211 7216 Other 721	Power laundries, family and commercial* Dry-cleaning plants, except rug cleaning* Laundry and cleaning services, n.e.c.*	**	**	**	**	1 6 3	(D) (D) (D)	(D) (D) (D)	(D) (D) (D)	(D) (D) (D)
722	Photographic studios, portrait	##	##	††	††	2	(D)	(D)	(D)	(D)
723, 4 723 724	Beauty and barber shops	# #	#	##	##	25 24 1	1 599 (D) (D)	771 (D) (D)	158 (D) (D)	96 (D) (D)
725 726 729	Shoe repair, shoe shine, and hat-cleaning shopsFuneral service and crematories	# #	##	##	## ## ##	1 5 10	(D) 1 111 589	(D) 300 152	(D) 60 46	(D) 19 47
73	Business services	Ħ	#	Ħ	#	45	8 439	3 471	804	249
731 734 737 7392 7394 Other 73	Advertising Services to dwellings and other buildings Computer and data processing services Management, consulting, and public relations services Cher business services Cher business services	## ## ## ## ## ##	# # # # #	##	#######################################	6 6 5 6 22	350 589 765 2 725 4 010	150 260 346 895 1 820	29 54 79 166 476	20 15 14 54 146
75	Automotive repair, services, and garages	#	Ħ	Ħ	11	38	7 960	2 055	449	189
751 752 753 7538 7531 7534, 5, 9 754	Automotive rental and leasing, without drivers Automobile parking Automotive repair shops. General automotive repair shops Top and body repair shops Other automotive repair shops Automotive services, except repair	## ## ## ## ## ##	# # # # #	# # # # # #	# # # # # #	2 29 8 12 9	(D) 6 910 1 062 1 430 4 418 (D)	(D) 1 806 255 345 1 206 (D)	(D) - 393 57 79 257 (D)	(D) 151 28 33 90 (D)
76	Misceilaneous repair services	#	Ħ	Ħ	#	12	10 475	3 590	931	234
762 7522 7623, 9 764 763, 9	Electrical and electronic repair shops Radio and TV repair shops Other electrical and electronic repair shops Reupholstery and furniture repair Other repair shops and related services	## ## ## ##	#######################################	## ## ## ##	#######################################	1 1 2 9	(D) (D) (D) (D) 10 278	(D) (D) (D) (D) 3 539	(D) (D) (D) (D) 919	(D) (D) (D) (D) 226
78, 79	Amusement and recreation services, including motion pictures	Ħ	Ħ	Ħ	11	20	2 660	620	132	94
781, 2 783 792 793 79 ex. 792, 3	Motion picture production, distribution, and services Motion picture theaters Producers, orchestras, and entertainers Bowling alleys and billiards and pool establishments Commercial sports and other amusement and recreation services	## ## ## ## ##	##	## ## ## ##	## ## ## ##	2 10	1 092 (D) (D)	166 (D) (D)	31 (D) (D)	26 (D) (D)
80, ex. 806	Health services, except hospitals	Ħ	Ħ	Ħ	11	73	37 885	17 588	4 112	744
801 802 803 8041 8042 805 8049, 807, 8, 9	Offices of physicians Offices of dentists Offices of osteopathic physicians Offices of chiropractors Offices of optimetrists Nursing and personal care facilities Other health services	##	## ## ## ##	## ## ## ## ##	## ## ## ## ##	33 23 3 5 1 8	29 121 5 282 (D) (D) (D) 1 009	14 753 1 607 (D) (D) (D) 323	3 518 338 (D) (D) (D) 59	434 161 (D) (D) (D) (D) 29
81	Legal services	#	tt	Ħ	#	32	3 718	831	186	78
823, 4, 9	Selected educational services	#	Ħ	Ħ	11	3	(D)	(D)	(D)	(D)
891	Engineering, architecturai, and surveying services	#	#	#1	#	14	10 811	5 168	1 058	264
893	Accounting, auditing, and bookkeeping services	#	#	#	#	13	1 805	626 346	148	51 37
83, 892, 9 83	Social and other services	#	#	#	**	8		(D)		
892, 9	Other services	**	**	**	** (2	(D) (D)	(D) I	(D) (D)	(D) (D)

101101101101	Δ, see appendix F]		All establis	shments			Establis	shments with p	payroll	
SIC code	Geographic area and kind of business or operation			Unincor busines opera	ses or					Paid employees
		Number	Receipts (\$1,000)	Individual proprie- torships (number)	Partner- ships (number)	Number	Receipts (\$1,000)	Annual payroll (\$1,000)	First quarter payroll (\$1,000)	for pay period including March 12 (number)
	OHIO COUNTY									
	Total	Ħ	Ħ	Ħ	#	433	122 076	42 415	9 931	3 175
70	Hotels, motels, and other lodging places	Ħ	Ħ	Ħ	#	6	(D)	(D)	(D)	(D)
7011 7011 pt.	Hotels, motor hotels, and motels	#	#	#	#	5 2	3 329 (D)	1 036 (D)	202 (D)	129 (D)
7011 pt. 702, 3, 4	Motels, motor hotels, and tourist courts	#	#	#	#	3 1	(D) (D)	(D) (D)	(D) (D)	(D) (D) (D)
72	Personal services	#	Ħ	Ħ	#	69	10 526	4 223	996	485
721 7215 721 ex.	Laundry, cleaning, and garment services	#	#	#	#	17 1 16	4 770 (D) (D)	2 018 (D) (D)	468 (D) (D)	220 (D) (D)
7215 7211 7216 Other 721	Power laundries, family and commercial* Dry-cleaning plants, except rug cleaning* Laundry and cleaning services, n.e.c.*		::	::	::	1 10 5	(D) (D) (D)	(D) (D) (D)	(D) (D) (D)	(D) (D) (D)
722	Photographic studios, portrait	#	##	tt	++	4	(D)	(D)	(D)	(D)
723, 4 723 724	Beauty and barber shops	#	#	#	#	30 24 6	2 148 1 692 456	1 096 867 229	240 186 54	152 130 22
725 726 729	Shoe repair, shoe shine, and hat-cleaning shops Funeral service and crematories Miscellaneous personal services	#	#	#	# # #	2 10 6	(D) (D) (D)	(D) (D) (D)	(D) (D) (D)	(D) (D) (D)
73	Business services	Ħ	Ħ	Ħ	#	52	15 044	5 473	1 374	468
731 734 737 7392 7394 Other 73	Advertising	# # # # # #	# # # # #	##	##	6 18 6 1 5	(D) (D) (D) (D) (D) (D)	(D) (D) (D) (D) (D)	(D) (D) (D) (D) (D)	(D) (D) (D) (D) (D) (D)
75	Automotive repair, services, and garages		#	'' #	#	16 56	10 593	2 917	727	271
751 752	Automotive rental and leasing, without driversAutomobile parking	#	#	#	#	1 13	(D)	(D)	(D) (D) 601	(D)
753 7538 7531 7534, 5, 9 754	Automotive repair shops	# # # # # # #	## ## ## ##	# # # # #	# # # # # #	34 17 7 10	8 839 (D) (D) 2 225 (D)	2 442 (D) (D) 514 (D)	601 (D) (D) 114 (D)	(D) (D) 186 (D) (D) 34 (D)
76	Miscellaneous repair services		#.	Ħ	#	14	5 633	2 359	55 0	125
762 7622 7623, 9 764 763, 9	Electrical and electronic repair shops Radio and TV repair shops Other electrical and electronic repair shops Reupholstery and furniture repair Other repair shops and related services	++	## ## ## ##	#####	# # # #	7 2 5 1 6	(D) (D) (D) (D)	(D) (D) (D) (D)	(D) (D) (D) (D)	(D) (D) (D) (D)
78, 79	Amusement and recreation services, including motion pictures	"	#	#	#	26	19 527	4 834	1 023	540
781, 2 783 792 793 79 ex. 792,	Motion picture production, distribution, and services Motion picture theaters Producers, orchestras, and entertainers Bowling alleys and billiards and pool establishments Commercial sports and other amusement and recreation services _	# # # # #	## ## ## ##	#######################################	# # # #	6 3 2 15	(D) (D) (D) (D)	(D) (D) (D) (D)	(D) (D) (D)	(D) (D) (D) (D)
80, ex. 806	Health services, except hospitals	#	Ħ	Ħ	#	138	42 669	16 814	3 890	778
801 802 803 8041 8042	Offices of physicians Offices of dentists Offices of osteopathic physicians Offices of chiropractors Offices of optometrists Nursing and personal care facilities	# # # # # #	# # # # # #	#######################################	# # # # #	79 39 5 4	35 450 5 506 316 (D) (D)	15 094 1 340 33 (D) (D)	3 509 295 7 (D)	594 125 7 (D) (D) (D)
805 8049, 807, 8, 9	Other health services	#	ii	H	₩	10	(D)	(D)	(D) (D)	(D)
81	Legal services		#	#	#	38	7 249	1 615	367	149
823, 4, 9 891	Selected educational services	1 1	#	#	#	10	(D) (D)	(D) (D)	(D) (D)	(D) (D)
893	Accounting, auditing, and bookkeeping services	"	#	#	#	17	(D)	(D)	(D)	(D)
83, 892, 9	Social and other services	#	#	#	Ħ	4	(D)	(D)	(D)	(D)
83 892, 9	Social services	::	**	**	::	4	(D)	(D)	(D)	(D)

70 H 7011 7011 pt. 7011 pt. 7012, 3, 4	Geographic area and kind of business or operation RALEIGH COUNTY Total	Number ## ## ## ## ## ## ## ## ## ## ## ## #	Receipts (\$1,000) #################################	Unincorpusines opera	ses or	373 11 10 1 9 1 59	Receipts (\$1,000) 104 741 7 469 (D) (D) (D) (D) (D) 7 236	Annual payroll (\$1,000) 38 849 2 087 (D) (D) (D) (D) (D) (D)	First quarter payroll (\$1,000) 9 281 461 (D) (D) (D) (D) (D)	Paid employees for pay penod including March 12 (number) 2 798 278 (D) (D) (D)
70 H 7011 pt. 7011 pt. 702, 3, 4 72 P 721 7215 721 ex. 7215 7211 7216 Other 721 722 723, 4 723 724	Hotels, motels, and other lodging places Hotels, motor hotels, and motels Hotels Hotels Motels, motor hotels, and tourist courts Other lodging places Personal services Laundry, cleaning, and garment services Coin-operated laundries and dry cleaning Other laundry, cleaning, and garment services Power laundry, cleaning, and garment services Power laundry, cleaning, and garment services Phower laundries, family and commercial* Dry-cleaning plants, except rug cleaning* Laundry and cleaning services, n.e.c.* Photographic studios, portrait Beauty and barber shops Beauty shops Barber shops	# # # # # # # # # #	(\$1,000) ## ## ## ## ## ## ## ## ## ## ## ## #	proprie- torships (number) ## ## ## ## ## ## ## ## ## ## ## ## #	ships (number)	373 11 10 1 9 1 59	(\$1,000) 104 741 7 469 (D) (D) (D) (D) 7 236 1 503	payroll (\$1,000) 38 849 2 087 (D) (D) (D) (D)	quarter payroll (\$1,000) 9 281 461 (D) (D) (D) (D)	peñod including March 12 (number) 2 798 278 (D) (D) (D) (D)
70 H 7011 pt. 7011 pt. 702, 3, 4 72 P 721 7215 721 ex. 7215 7211 7216 Other 721 722 723, 4 723 724	Hotels, motels, and other lodging places Hotels, motor hotels, and motels Hotels Hotels Motels, motor hotels, and tourist courts Other lodging places Personal services Laundry, cleaning, and garment services Coin-operated laundries and dry cleaning Other laundry, cleaning, and garment services Power laundry, cleaning, and garment services Power laundry, cleaning, and garment services Phower laundries, family and commercial* Dry-cleaning plants, except rug cleaning* Laundry and cleaning services, n.e.c.* Photographic studios, portrait Beauty and barber shops Beauty shops Barber shops	# # # # # # # # # # # # # # # # # # # #	# # # # # # # # # # # # # # # # # # # #	# # # # #	# ##	11 10 1 9 1 59	7 469 (D) (D) (D) (D) 7 236 1 503	2 087 (D) (D) (D) (D)	461 (D) (D) (D) (D)	278 (D) (D)
7011 7011 pt. 7011 pt. 7011 pt. 702, 3, 4 72 721 7215 721 ex. 7215 7211 7216 Other 721 722 723, 4 723 724	Hotels, moter lodging places Hotels, motor hotels, and motels Hotels Motels, motor hotels, and tourist courts Other lodging places Personal services Laundry, cleaning, and garment services Coin-operated laundries and dry cleaning Other laundry, cleaning, and garment services Power laundries, family and commercial* Dry-cleaning plants, except rug cleaning* Laundry and cleaning services, n.e.c.* Photographic studios, portrait Beauty and barber shops Beauty shops Barber shops	# # # # # # # # # # # # # # # # # # # #	# # # # # # # # # # # # # # # # # # # #	# # # # #	# ##	11 10 1 9 1 59	7 469 (D) (D) (D) (D) 7 236 1 503	2 087 (D) (D) (D) (D)	461 (D) (D) (D) (D)	278 (D) (D)
7011 7011 pt. 7011 pt. 7011 pt. 702, 3, 4 72 721 7215 721 ex. 7215 7211 7216 Other 721 722 723, 4 723 724	Hotels, motor hotels, and motels Hotels Hotels Motels, motor hotels, and tourist courts Other lodging places Personal services Laundry, cleaning, and garment services Coin-operated laundries and dry cleaning Other laundry, cleaning, and garment services Power laundries, family and commercial* Dry-cleaning plants, except rug cleaning* Laundry and cleaning services, n.e.c.* Photographic studios, portrait Beauty and barber shops Beauty shops Barber shops	# # # # # # # # # # # # # # # # # # # #	#######################################	# # #	# # #	10 1 9 1 59	(D) (D) (D) (D) 7 236	(D) (D) (D) (D)	(D) (D) (D)	(D) (D) (D)
7011 pt. 7011 pt. 7021 pt. 722 P. 721 7215 721 ex. 7215 7216 Other 721 722 723, 4 723 724	Hotels	# # # # # # # # # # # # # # # # # # # #	## ## :::	# # # #	# #	1 9 1 59	(D) (D) (D) 7 236	(D) (D)	(D) (D) (D)	(D) (D) (D) (D)
721 7215 721 ex. 7215 7211 7216 Other 721 722 723, 4 723 724	Laundry, cleaning, and garment services Coin-operated laundries and dry cleaning Other laundry, cleaning, and garment services Power laundries, family and commercial* Dry-cleaning plants, except rug cleaning* Laundry and cleaning services, n.e.c.* Photographic studios, portrait Beauty and barber shops Beauty shops Barber shops	## ## ** ** **	## ## **	# # #	#	9	1 503	2 742	682	
7215 721 ex. 721 ex. 7215 7211 7216 7211 7216 7217 7212 722 723, 4 723 724	Coin-operated laundries and dry cleaning Other laundry, cleaning, and garment services Power laundries, family and commercial* Dry-cleaning plants, except rug cleaning* Laundry and cleaning services, n.e.c.* Photographic studios, portrait Beauty and barber shops Beauty shops Barber shops	# # #	# ::	**	tt l	1				310
7216 Other 721 722 723, 4 723 724	Dry-cleaning plants, except rug cleaning* Laundry and cleaning services, n.e.c.* Photographic studios, portrait Beauty and barber shops Beauty shops Barber shops	::	**		**	8	(D) (D)	642 (D) (D)	118 (D) (D)	83 (D) (D)
723, 4 723 724	Beauty and barber shops		tt	**	**	1 4 3	(D) 161 (D)	(D) 40 (D)	(D) 8 (D)	(D) 8 (D)
723 724	Beauty shops Barber shops	#		##	#	2	(D)	(D)	(D)	(D)
725	Shoe repair, shoe shine, and hat-cleaning shops	Ħ	##	# # #	# # #	33 30 3	2 259 2 102 157	923 882 41	203 194 9	121 116 5
726 729	Shoe repair, shoe shine, and hat-cleaning shops	##	# # #	# # #	# # #	2 6 7	(D) 2 374 824	(D) 876 230	(D) 2 9 0 52	(D) 53 24
7 3 B	Business services	#	Ħ	#	Ħ	40	15 403	5 209	1 166	418
731 734 737 7392 7394 Other 73	Advertising Services to dwellings and other buildings Computer and data processing services Management, consulting, and public relations services Equipment rental and leasing services Other business services	# # # # # # # # # # # # # # # # # # # #	# # # # #	# # # # # # # # # # # # # # # # # # # #	#######################################	1 6 2 6 1 24	(D) 1 198 (D) (D) (D) 2 942	(D) 561 (D) (D) (D) 1 404	(D) 126 (D) (D) (D) 321	(D) 82 (D) (D) (D) 144
75 A	Automotive repair, services, and garages	#	Ħ	#	Ħ	31	7 111	1 932	450	168
751 752 753 7538 7531 7534, 5, 9 754	Automotive rental and leasing, without drivers Automobile parking	# # # # # # # # # # # # # # # # # # # #	# # # # # #	# # # # #	##	23 9 7 7 4	965 5 728 2 897 839 1 992 418	135 1 649 785 304 560 148	24 391 200 67 124 35	13 136 63 22 51
76 M	Miscellaneous repair services	#	Ħ	#	#	18	9 707	2 908	754	183
762 7622 7623, 9 764 763, 9	Electrical and electronic repair shops Radio and TV repair shops Other electrical and electronic repair shops Reupholstery and furniture repair Other repair shops and related services	# # #	# # # #	# # #	#######################################	3 1 2 1 14	1 327 (D) (D) (D) (D)	417 (D) (D) (D) (D)	102 (D) (D) (D) (D)	33 (D) (D) (D) (D)
78, 79 A	Amusement and recreation services, including motion pictures	#	Ħ	#	Ħ	18	4 188	981	180	99
781, 2 783 792 793 79 ex. 792, 3	Motion picture production, distribution, and services	# # # #	# # # #	# # # #	# # # #	5 2 11	(D) 2 398	(D) (D) 605	(D) (D) 116	(D) (D) 54
80, ex. 806 H	Health services, except hospitals	#	Ħ	#	#	135	40 105	17 208	4 202	1 017
801 802 803 8041 8042 805 8049, 807, 8, 9	Offices of physicians Offices of dentists Offices of osteopathic physicians Offices of chiropractors Offices of optometrists Nursing and personal care facilities Other health services	# # # # # #	# # # # # #	# # # # # #	## ## ## ## ##	86 22 1 2 6 3 15	25 487 4 230 (D) (D) (D) 4 259 5 536	10 819 1 485 (D) (D) (D) 2 141 2 585	2 650 308 (D) (D) (D) 698 501	433 113 (D) (D) (D) 351 100
	Legal services	#	Ħ	#	Ħ	25	3 7 58	806	187	69
823, 4, 9 S	Selected educational services	#	Ħ	#	#	-	-	-	-	
	Engineering, architectural, and surveying services	#	#	#	#	22	7 151	3 957	976	186
	Accounting, auditing, and bookkeeping services	#	#	#	#	11	2 326	902	202	54 16
83, 892 , 9 S	Social and other services	**	**	#	**	3	287	117	21	16

	Δ, see appendix F]		All establi	shments			Establi	shments with p	payroll	
SIC code	Geographic area and kind of business or operation			Unincor busines opera	ses or					Paid employees
		Number	Receipts (\$1,000)	Individual proprie- torships (number)	Partner- ships (number)	Number	Receipts (\$1,000)	Annual payroll (\$1,000)	First quarter payroll (\$1,000)	for pay period including March 12 (number)
	WOOD COUNTY									
	Total	H H	#	Ħ	#	454	130 865	46 543	11 342	3 633
70	Hotels, motels, and other lodging places	#	Ħ	Ħ	#	13	8 26 5	2 138	461	271
7011 7011 pt. 7011 pt. 702, 3, 4	Hotels, motor hotels, and motels Hotels Motels, motor hotels, and tourist courts Other lodging places	# #	## ## ##	##	###	11 1 10 2	(D) (D) (D) (D)	(D) (D) (D) (D)	(D) (D) (D)	(D) (D) (D)
72	Personal aervices	Ħ	Ħ	Ħ	Ħ	78	(D)	(D)	(D)	(D)
721 7215 721 ex. 7215	Laundry, cleaning, and garment services	# # # # # # # # # # # # # # # # # # # #	# # #	##	##	12 5 7	3 092 (D) (D)	899 (D) (D)	208 (D) (D)	102 (D) (D)
7211 7216 Other 721	Power laundries, family and commercial* Dry-cleaning plants, except rug cleaning* Laundry and cleaning services, n.e.c.*		::	::	:::	4 3	(D) 1 420 (D)	(D) 438 (D)	(D) 97 (D)	(D) 52 (D)
722	Photographic studios, portrait		##	Ħ	##	6	(D)	(D)	(D)	(D)
723, 4 723 724	Beauty and barber shops	#	##	#	#	42 40 2	(D) 2 961 (D)	(D) 1 378 (D)	(D) 346 (D)	(D) 191 (D)
725 726 729	Shoe repair, shoe shine, and hat-cleaning shops Funeral service and crematories	#	##	#	#	2 6 10	(D) 2 290 1 556	(D) 590 420	(D) 86 115	(D) 41 95
73	Business services	Ħ	Ħ	Ħ	#	62	(D)	(D)	(D)	(D)
731 734 737 7392 7394 Other 73	Advertising Services to dwellings and other buildings Computer and data processing services Management, consulting, and public relations services Equipment rental and leasing services Other business services	# # # # #	# # # # #	#######################################	#######################################	20 1 6 6 25	(D) (D) (D) 300 1 551 (D)	(D) (D) (D) 155 605 (D)	(D) (D) (D) 27 150 (D)	(D) (D) (D) 6 38 (D)
7 5	Automotive repair, aervices, and garages	Ħ	Ħ	Ħ	Ħ	46	(D)	(D)	(D)	(D)
751 752 753 7538 7531 7534, 5, 9 754	Automotive rental and leasing, without drivers Automobile parking	# # # #	# # # # # #	## ## ##	# # # # #	5 32 10 6 16 9	2 337 7 076 (D) 694 (D) (D)	413 1 527 (D) 183 (D) (D)	101 341 (D) 37 (D) (D)	26 128 (D) 15 (D) (D)
76	Miscellaneous repair services	#	Ħ	Ħ	#	20	4 887	1 781	438	116
762 7622 7623, 9 764 763, 9	Electrical and electronic repair shops Radio and TV repair shops Other electrical and electronic repair shops Reupholstery and furniture repair Other repair shops and related services	# # # # #	# # # #	#######################################	# # # #	4 1 3 4 12	(D) (D) 770 (D) 3 682	(D) (D) 251 (D) 1 379	(D) (D) 45 (D) 353	(D) (D) 12 (D) 86
78, 79	Amusement and recreation services, including motion pictures	#	Ħ	Ħ	Ħ	26	5 266	1 285	29 5	173
781, 2 783 792 793 79 ex. 792, 3	Motion picture production, distribution, and services	# # # #	# # # #	#######################################	# # # #	6 3 17	(D) (D) 2 488	(D) 639	(D) (D) 130	(D) - (D) 72
80, ex. 806	Health servicea, except hospitals	#	Ħ	Ħ	#	132	(D)	(D)	(D)	(D)
801 802 803 8041 8042 805 8049, 807, 8, 9	Offices of physicians Offices of dentists Offices of osteopathic physicians Offices of chiropractors Offices of optometrists Nursing and personal care facilities Other health services	# # # # # #	## ## ## ## ##	# # # # #	## ## ## ## ##	75 26 2 6 8 9 6	(D) 5 169 (D) 789 1 514 6 349 (D)	(D) 1 768 (D) 232 266 2 943 (D)	(D) 395 (D) 44 69 695 (D)	(D) 133 (D) 18 34 401 (D)
81	Legal services	#	Ħ	Ħ	#	43	(D)	(D)	(D)	(D)
823, 4, 9	Selected educational servicea	#	Ħ	#	Ħ			-	-	
891	Engineering, architectural, and surveying services	Ħ	Ħ	#	#	8	(D)	(D)	(D)	(D)
893 83, 892, 9	Accounting, auditing, and bookkeeping services	#	#	#	#	16	3 344	1 233 (D)	2 97 (D)	86 (D)
83	Social services	#	#	#	#	8	(D) (D)	(D)		
892, 9	Other services	**	**	**	**	2	(D) (D)	(D)	(D) (D)	(D) (D)

			All establis	shments			Establ	ishments with	payroll	-
SIC code	Geographic area and kind of business or operation				porated sses or ations					Paid employees
		Number	Receipts (\$1,000)	Individual proprie- torships (number)	Partner- ships (number)	Number	Receipts (\$1,000)	Annual payroll (\$1,000)	First quarter payroll (\$1,000)	for pay period including March 12 (number)
	BECKLEY									
	Total	Ħ	п	Ħ	Ħ	312	92 854	34 444	8 083	2 463
70	Hotels, motels, and other lodging places	Ħ	Ħ	Ħ	Ħ	10	(D)	(D)	(D)	(D)
7011 7011 pt.	Hotels, motor hotels, and motels	#	#	#	#	9	(D)	(D)	(D)	(D)
7011 pt. 702, 3, 4	Motels, motor hotels, and tourist courtsOther lodging places	# #	#	#	#	1	(D) (D)	(D) (D)	(D) (D)	(D) (D)
72	Personal services	#	#	Ħ	Ħ	47	6 906	2 622	657	290
721 7215 721 ex. 7215	Laundry, cleaning, and garment services Coin-operated laundries and dry cleaning Other laundry, cleaning, and garment services	# #	##	##	# #	7 1 6	(D) (D) (D)	(D) (D)	(D) (D)	(D) (D) (D)
7211 7216 Other 721	Power laundries, family and commercial* Dry-cleaning plants, except rug cleaning* Laundry and cleaning services, n.e.c.*	**	::	**	::	1 3 2	(D) (D) (D)	(D) (D)	(D) (D)	(D) (D) (D)
722	Photographic studios, portrait	#	#	#	Ħ	2	(D)	(D)	(D)	(D)
72 3 , 4 723 724	Beauty and barber shops Beauty shops Barber shops	# # #	#	#	#	24 21 3	2 028 1 871 157	8 3 0 789 41	18 3 174 9	105 100 5
725 726 729	Shoe repair, shoe shine, and hat-cleaning shops	#	#	#	#	2 6 6	(D) 2 374 (D)	(D) 876 (D)	(D) 290 (D)	(D) 53 (D)
73	Business services	Ħ	Ħ	Ħ	Ħ	31	14 004	4 442	998	339
731 734 737 7392 7394 Other 73	Advertising Services to dwellings and other buildings Computer and data processing services. Management, consulting, and public relations services. Equipment rental and leasing services Other business services	##	# # # # #	# # # # #	#######################################	1 5 2 6 1 16	(D) (D) (D) (D) (D)	000000	(D) (D) (D) (D) (D)	(D) (D) (D) (D) (D)
75	Automotive repair, services, and garages	#	Ħ	Ħ	Ħ	22	5 783	1 585	351	125
751 752 753 7538 7531 7534, 5, 9	Automotive rental and leasing, without drivers Automobile parking Automotive repair shops General automotive repair shops Top and body repair shops Other automotive repair shops Automotive services, except repair	# # #	## ## ## ## ##	## ## ## ## ##	##	3 16 5 4 7 3	(D) (D) 2 181 629 (D)	(D) 590 238 (D) (D)	(D) (D) 158 53 (D) (D)	(D) - (D) 47 15 (D) (D)
7 6	Miscellaneous repair services	Ħ	Ħ	Ħ	Ħ	11	5 501	1 417	350	108
762 7622 7623, 9 764 763, 9	Electrical and electronic repair shops Radio and TV repair shops Other electrical and electronic repair shops Reupholstery and furniture repair Other repair shops and related services	# # # # # # # # # # # # # # # # # # # #	# # # # #	## ## ## ##	#######################################	3 1 2 - 8	1 327 (D) (D) (D) (D)	417 (D) (D) (D) (D)	102 (D) (D) (D) (D)	33 (D) (D) (D) (D)
78, 79	Amusement and recreation services, including motion pictures_	Ħ	Ħ	Ħ	Ħ	12	3 134	817	148	6 9
781, 2 783 792 793 79 ex. 792 3	Motion picture production, distribution, and services	##	# # # #	# # # # #	#######################################	2 6	(D) (D) (D)	(D) (D) (D)	(D) (D) (D)	(D) (D) (D)
80, ex. 80	Health services, except hospitals	#	Ħ	Ħ	Ħ	122	37 424	16 0 27	3 829	956
801 802 803 8041 8042 805 8049, 807 8, 9	Offices of physicians	## ## ## ## ## ##	## ## ## ## ##	# # # # # #	#######################################	74 21 1 2 6 3 15	(D) (D) (D) (D) (D) 4 259 5 536	(D) (D) (D) (D) (D) 2 141 2 585	(D) (D) (D) (D) (D) 698 501	(D) (D) (D) (D) (D) 351 100
81	Legal services	Ħ	Ħ	Ħ	Ħ	2 5	3 758	806	187	69
823, 4, 9	Selected educational services	#	#	#	#	-	- (P)	-	- (Fb)	(5)
891 893	Engineering, architectural, and surveying services Accounting, auditing, and bookkeeping services	#	#	#	#	20 10	(D) (D)	(D) (D)	(D)	(D) (D)
83, 892, 9	Social and other services	#	#	#	#	2	(D)	(D)	(D)	(D)
83 892, 9	Social services	**	**	**	**	2	(D)	(D)	(D)	(D)

			All establis	shments			Establi	shments with p	oayroll	
SIC code	Geographic area and kind of business or operation			Unincor busines opera	ses or					Paid employees
		Number	Receipts (\$1,000)	Individual proprie- torships (number)	Partner- ships (number)	Number	Receipts (\$1,000)	Annual payroll (\$1,000)	First quarter payroll (\$1,000)	for pay period including March 12 (number)
	CHARLESTON									
	Total	11	#	Ħ	#	847	279 801	104 599	24 395	7 488
70	Hotels, motels, and other lodging places	11	#	Ħ	#	18	24 173	7 137	1 609	975
7011	Hotels, motor hotels, and motels	++	#	tt	††	18	24 173	7 137	1 609	975
7011 pt. 7011 pt. 702, 3, 4	Hotels Motels, motor hotels, and tourist courts Other lodging places	# # # #	##	# # #	†† †† ††	6 12 -	8 054 16 119	2 556 4 581	627 982 -	475 500
72	Personal services	#	Ħ	Ħ	Ħ	8 3	14 807	5 233	1 271	802
721 7215 721 ex.	Laundry, cleaning, and garment services Coin-operated laundries and dry cleaning Other laundry, cleaning, and garment services	# # #	# # #	†† †† ††	# #	19 5 14	5 274 508 4 766	1 938 135 1 803	479 30 449	270 29 241
7215 7211 7216 Other 721	Power laundries, family and commercial* Dry-cleaning plants, except rug cleaning* Laundry and cleaning services, n.e.c.*	**	**	**	**	1 11 2	(D) (D) (D)	(D) (D) (D)	(D) (D) (D)	(D) (D) (D)
722	Photographic studios, portrait	++	Ħ	Ħ	#	5	645	138	37	17
723, 4 723 724	Beauty and barber shops	#	# # #	# #	# # #	40 36 4	3 181 2 991 190	1 593 1 509 84	400 379 21	185 173 12
725 726 729	Shoe repair, shoe shine, and hat-cleaning shops Funeral service and crematories Miscellaneous personal services	# # #	# # #	# # #	# # #	1 8 10	(D) 2 695 (D)	(D) 673 (D)	(D) 162 (D)	(D) 53 (D)
73	Business services	#	#	#	#	129	45 856	19 356	4 515	1 886
	Advertising	#				5 18	(D) 6 900	(D) 3 881	(D) 892	(D) 606
731 734 737 7392 7394 Other 73	Services to dwellings and other buildings Computer and data processing services. Management, consulting, and public relations services. Equipment rental and leasing services Other business services.	## ## ## ##	# # # # #	# # # # #	# # # # #	8 22 11 65	4 299 6 899 5 601 (D)	1 950 2 894 1 250 (D)	422 658 325 (D)	85 188 73 (D)
75	Automotive repair, services, and garages	#	Ħ	Ħ	#	63	(D)	(D)	(D)	(D)
751 752 753 7538	Automotive rental and leasing, without driversAutomobile parkingAutomotive repair shops	##	## ##	## ## ##	# # #	7 25 26	(D) (D) 5 402	(D) (D) 1 524	(D) (D) 431	(D) (D) 183
7538 7531 7534, 5, 9 754	General automotive repair shops Top and body repair shops Other automotive repair shops Automotive services, except repair	# # # # #	# # # # #	# #	#######################################	10 9 7 5	1 367 1 772 2 263 730	517 382 625 210	121 130 180 48	35 81 67 31
76	Miscellaneous repair services	#	#	#	#	23	5 605	2 025	516	135
762 7622 7623, 9	Electrical and electronic repair shops	## ## ##	## ##	# # #	## ## ##	10 4 6	2 669 790 1 879	905 283 622	233 63 170	64 23 41
764 763, 9	Reupholstery and furniture repair Other repair shops and related services	#	#	#	#	12	(D)	(D) (D)	(D) (D)	(D) (D)
78, 7 9	Amusement and recreation services, including motion pictures	#	Ħ	Ħ	#	- 32	9 954	1 711	452	248
781, 2 783 792 793	Motion picture production, distribution, and services	#	#	#	#	- 7	3 275	492	111 (D)	81 (D)
793 79 ex. 792, 3	Bowling alleys and billiards and pool establishments Commercial sports and other amusement and recreation services _	# # #	##	#######################################	# # # #	2 5 18	(D) (D) 2 903	(D) (D) 788	(D) (D) 233	(D) (D) 103
80, ex. 806	Health services, except hospitals	#	Ħ	Ħ	#	274	86 932	38 777	8 644	1 510
801 802 803	Offices of physicians Offices of dentists Offices of osteopathic physicians	#	†† ††	# # #	#	181 55	65 544 9 143	31 430 3 219	7 004 679	868 226
8041 8042 805 8049, 807, 8, 9	Offices of chiropractors Offices of optometrists Nursing and personal care facilities Other health services	# # # # # # # # # # # # # # # # # # # #	## ## ## ##	###	# # # # # # # # # # # # # # # # # # # #	2 12 3 21	(D) (D) 3 474 7 027	(D) (D) 1 689 2 168	(D) (D) 405 493	(D) (D) 191 189
81	Legal services	#	Ħ	#	#	128	41 829	12 020	2 734	648
82 3, 4 , 9	Selected educational services	Ħ	п	#	Ħ	5	(D)	(D)	(D)	(D)
891	Engineering, architectural, and surveying services	н	Ħ	#	#	42	15 448	7 292	1 811	356
893	Accounting, auditing, and bookkeeping services	Ħ	Ħ	Ħ	#	38	12 772	4 878	1 218	27 3
83, 892, 9	Social and other services	Ħ	Ħ	#	#	12	6 827	2 624	702	247
83 892, 9	Social services	**	**	**	**	8 4	(D) (D)	(D)	(D) (D)	(D) (D)

			All establis	shments			Establi	ishments with	payroll	
SIC code	Geographic area and kind of business or operation			Unincor busines opera	ses or					Paid employees
		Number	Receipts (\$1,000)	Individual proprie- torships (number)	Partner- ships (number)	Number	Receipts (\$1,000)	Annual payroll (\$1,000)	First quarter payroll (\$1,000)	for pay period including March 12 (number)
	HUNTINGTON									
	Total	#	Ħ	Ħ	#	560	145 769	5 9 77 6	13 549	4 335
70	Hotels, motels, and other lodging places	#	Ħ	Ħ	#	11	(D)	(D)	(D)	(D)
7011 7011 pt. 7011 pt. 702, 3, 4	Hotels, motor hotels, and motels Hotels Motels, motor hotels, and tourist courts Other lodging places	# #	##	##	##	10 3 7 1	(D) (D) (D) (D)	(D) (D) (D) (D)	0000	(D) (D) (D)
72	Personal services	#	Ħ	Ħ	#	87	15 366	5 330	915	493
721 7215 721 ex. 7215	Laundry, cleaning, and garment services	1	##	## ## ##	## ## ##	20 6 14	8 9 3 0 (D) (D)	3 025 (D) (D)	401 (D) (D)	181 (D) (D)
7211 7216 Other 721	Power laundries, family and commercial* Dry-cleaning plants, except rug cleaning* Laundry and cleaning services, n.e.c.*	**	**	::	**	2 7 5	(D) 660 6 7 5 9	(D) 314 2 136	(D) 66 189	(D) 47 58
722	Photographic studios, portrait	#	##	Ħ	††	4	(D)	(D)	(D)	(D)
723, 4 723 724	Beauty and barber shops	#	## ## ##	# # #	# # #	44 37 7	2 435 2 003 432	1 051 889 162	242 203 39	145 129 16
72 5 726 729	Shoe repair, shoe shine, and hat-cleaning shops	#	# # #	##	##	2 7 10	(D) 2 658 (D)	(D) 816 (D)	(D) 181 (D)	(D) 56 (D)
73	Business services	#	Ħ	Ħ	#	76	(D)	(D)	(D)	(D)
731 734 737 7392 7394 Other 73	Advertising Services to dwellings and other buildings Computer and data processing services Management, consulting, and public relations services Equipment rental and leasing services Other business services	# # # # # # # # # # # # # # # # # # # #	# # # #	#######################################	#######################################	4 14 7 7 9 35	(D) (D) (D) 744 (D) (D)	(D) (D) (D) 408 (D) (D)	(D) (D) (D) 119 (D) (D)	(D) (D) 58 (D) (D)
75	Automotive repair, services, and garages	#	Ħ	Ħ	#	49	10 545	2 638	608	223
751 752 753 7538 7531 7534, 5, 9 754	Automotive rental and leasing, without drivers Automobile parking Automotive repair shops General automotive repair shops Top and body repair shops Other automotive repair shops Automotive services, except repair	# # # # # # # # # # # # # # # # # # # #	# # # # # #	###	# # # # # # # # # # # # # # # # # # # #	3 2 38 16 10 12 6	(D) (D) 7 799 4 525 (D) (D) (D)	(D) (D) 2 183 1 248 (D) (D) (D)	(D) (D) 494 278 (D) (D) (D)	(D) (D) 162 91 (D) (D) (D)
76	Miscellaneous repair services	#	#	Ħ	#	19	4 282	1 615	364	99
762 7622 7623, 9 764 763, 9	Electrical and electronic repair shops Radio and TV repair shops Other electrical and electronic repair shops Reupholstery and furniture repair Other repair shops and related services	# # # # # # # # # # # # # # # # # # # #	# # #	#######################################	# # # #	10 5 5 5 4	1 981 707 1 274 (D) (D)	889 194 695 (D) (D)	193 45 148 (D) (D)	55 16 39 (D) (D)
78, 79	Amusement and recreation services, including motion pictures	#	#	#	#	22	4 875	1 435	313	203
781, 2 783 792 793 79 ex. 792, 3	Motion picture production, distribution, and services	###	##	#######################################	##	- 4 - 1 17	(D) (D) (D)	(D) (D) (D)	(D) (D) (D)	(D) (D) (D)
80, ex. 806	Health services, except hospitals	#	#	#	Ħ	175	54 208	27 235	5 982	1 018
801 802 803 8041 8042 805 8049, 807, 8, 9	Offices of physicians Offices of dentists Offices of osteopathic physicians. Offices of chiropractors Offices of optometrists Nursing and personal care facilities Other health services	# # # # # # # # # # # # # # # # # # # #	## ## ## ## ##	# # # # # #	##	106 40 1 6 4 3	41 818 6 867 (D) (D) 618 (D) 2 104	22 208 2 600 (D) (D) 96 (D) 1 015	4 671 623 (D) (D) 21 (D) 356	632 200 (D) (D) 11 (D) 52
81	Legal services	#	Ħ	#	#	55	12 985	3 058	688	244
823, 4, 9	Selected educational services	#	Ħ	Ħ	#	4	(D)	(D)	(D)	(D)
891	Engineering, architectural, and surveying services	#	#	#	#	18	(D)	(D)	(D)	(D)
8 93 83, 892, 9	Accounting, auditing, and bookkeeping services	# #	#	#	#	23	7 289 5 380	3 299 2 471	828 612	174 372
83 892, 9	Social services	::	**	** **	**	18	(D) (D)	(D) (D)	(D) (D)	(D) (D)

			All establis	shments			Establi	shments with p	ayroli	
SIC code	Geographic area and kind of business or operation			Unincor busines opera	ses or					Paid employees
		Number	Receipts (\$1,000)	Individual proprie- torships (number)	Partner- ships (number)	Number	Receipts (\$1,000)	Annual payroll (\$1,000)	First quarter payroll (\$1,000)	for pay period including March 12 (number)
	PARKERSBURG									
	Totai	#	Ħ	Ħ	#	324	104 411	36 852	9 067	2 612
7 0	Hotels, motels, and other lodging places	#	#	Ħ	#	8	(D)	(D)	(D)	(D)
7011 7011 pt. 7011 pt. 702, 3, 4	Hotels, motor hotels, and motels Hotels. Motels, motor hotels, and tourist courts Other lodging places	# #	##	##	##	8 1 7	(D) (D) (D)	(D) (D) (D)	(D) (D) -	(D) (D)
72	Personal services	#	Ħ	Ħ	Ħ	57	7 732	2 436	527	302
721 7215 721 ex. 7215	Laundry, cleaning, and garment services	#	#	#	##	8 3 5	2 6 22 (D) (D)	737 (D) (D)	173 (D) (D)	86 (D) (D)
7211 7216 Other 721	Power laundries, family and commercial* Dry-cleaning plants, except rug cleaning* Laundry and cleaning services, n.e.c.*	**	**	**	**	3 2	(D) (D)	(D) (D)	(D) (D)	(D) (D)
722	Photographic studios, portrait	#	#	Ħ	#	3	342	56	14	14
723, 4 723 724	Beauty and barber shops	#	#	#	# # #	32 31 1	1 9 8 3 (D) (D)	871 (D) (D)	221 (D) (D)	131 (D) (D)
725 72 6 729	Shoe repair, shoe shine, and hat-cleaning shops	#	#	#	# # #	2 6 6	2 290 (D)	(D) 590 (D)	(D) 86 (D)	(D) 41 (D)
73	Business services	#	Ħ	Ħ	#	43	32 966	9 325	2 622	786
731 734 737 7392 7394 Other 73	Advertising Services to dwellings and other buildings Computer and data processing services Management, consulting, and public relations services Equipment rental and leasing services Other business services	# # # # # # # # # # # # # # # # # # # #	# # # # #	#######################################	######	2 13 1 5 2 20	(D) 4 042 (D) (D) (D) (D)	(D) 2 193 (D) (D) (D) (D)	(D) 534 (D) (D) (D) (D)	(D) 269 (D) (D) (D) (D)
75	Automotive repair, services, and garages	#	Ħ	Ħ	Ħ	30	7 725	1 633	383	143
751 752 753 753 8 7531 7534, 5, 9 754	Automotive rental and leasing, without drivers Automobile parking	# # # # # # # # # # # # # # # # # # # #	# # # # # #	#######################################	###	2 23 5 5 13	(D) - 6 219 (D) (D) (D) (D)	(D) 1 333 (D) (D) (D) (D)	(D) 301 (D) (D) (D) (D)	(D) 109 (D) (D) (D) (D)
76	Miscellaneous repair services	#	Ħ	Ħ	Ħ	9	1 939	609	147	54
762 7622 7623, 9 764 763, 9	Electrical and electronic repair shops Radio and TV repair shops Other electrical and electronic repair shops Reupholstery and furniture repair Other repair shops and related services	# # # # # # # # # # # # # # # # # # # #	# # #	#####	##	1 1 2 6	(D) (D) (D) (D)	(D) (D) (D) (D)	(D) (D) (D) (D)	(D) (D) (D) (D)
78, 79	Amusement and recreation services, including motion pictures	11	Ħ	Ħ	#	14	3 564	943	221	126
781, 2 783 792 793 79 ex. 792, 3	Motion picture production, distribution, and services	# # # #	# # # #	#######################################	#######################################	2 3 9	(D) (D) 1 661	(D) (D) 421	(D) (D) 87	(D) (D) 48
80, ex. 806	Health services, except hospitals	#	Ħ	Ħ	#	101	33 573	15 942	3 763	693
801 802 803 8041 8042 805 8049, 807, 8, 9	Offices of physicians Offices of dentists Offices of osteopathic physicians Offices of chiropractors Offices of optometrists Nursing and personal care facilities Other health services	#######################################	# # # # #	## ## ## ##	# # # # #	63 20 1 5 4 3 5	24 478 4 101 (D) (D) 1 110 2 522 754	12 926 1 296 (D) (D) 197 1 181 135	3 061 306 (D) (D) 53 276 30	365 106 (D) (D) 24 160 24
81	Legal services	#	Ħ	Ħ	#	42	5 285	1 231	278	104
82 3, 4 , 9	Selected educational services	Ħ	#	Ħ	#	-	•			
891	Engineering, architectural, and surveying services	#	Ħ	Ħ	#	3	(D)	(D)	(D)	(D)
893	Accounting, auditing, and bookkeeping services	#	#	Ħ	#	12	2 859	1 070	258	74
83, 892, 9	Social and other services	#	#	#	#	5	157	62 (D)	13	12 (D)
8 3 8 92, 9	Other services	1 1	**		**	4	(D) (D)	(D) (D)	(D) (D)	(D) (D)

	Δ, see appendix rj	,	All establis	shments			Estab	lishments with	payroll	
SIC code	Geographic area and kind of business or operation			Unincor busines opera	porated sses or ations					Paid employees
		Number	Receipts (\$1,000)	Individual proprie- torships (number)	Partner- ships (number)	Number	Receipts (\$1,000)	Annual payroll (\$1,000)	First quarter payroll (\$1,000)	for pay period including March 12 (number)
	WHEELING									
	Total	11	Ħ	Ħ	Ħ	414	117 553	40 959	9 639	3 023
70	Hotels, motels, and other lodging places	#	Ħ	Ħ	Ħ	5	2 241	701	171	83
7011 7011 pt.	Hotels, motor hotels, and motels	#	†† ††	#	#	4	(D)	(D)	(D) (D)	(D)
7011 pt. 702, 3 , 4	Motels, motor hotels, and tourist courtsOther lodging places	#	Ħ	†† †† ††	#	3	(D) (D)	(D) (D) (D)	(D) (D)	(D) (D) (D)
72	Personal services	#	Ħ	Ħ	Ħ	68	(D)	(D)	(D)	(D)
721 7215	Laundry, cleaning, and garment services Coin-operated laundries and dry cleaning	#	†† ††	†† ††	## ##	16	(D)	(D)	(D)	(D)
721 ex. 7215	Coin-operated laundries and dry cleaning Other laundry, cleaning, and garment services Power laundries, family and commercial*	11	ii	##	**	16	(D)	(D)	(D)	(D)
7211 7216 Other 721	Dry-cleaning plants, except rug cleaning* Laundry and cleaning services, n.e.c.*		**	**	**	1 10 5	(D) (D) (D)	(D) (D) (D)	(D) (D) (D)	(D) (D) (D)
722	Photographic studios, portrait	11	††	tt	tt	4	(D)	(D)	(D)	(D)
72 3 , 4 723 724	Beauty and barber shops Beauty shops	#	## ##	## ##	#	30 24	(D) (D)	(D) (D)	(D) (D) (D)	(D) (D) (D)
724	Barber shops	1	†† ††	†† ††	†† ††	6	(D)	(D)	(D)	
726 729	Funeral service and crematoriesMiscellaneous personal services	#	Ħ	†† ††	## ##	10 6	(D) (D) (D)	(D) (D) (D)	(D) (D)	(D) (D) (D)
73	Business services	#	Ħ	Ħ	Ħ	53	15 156	5 395	1 326	462
731 734 737	AdvertisingServices to dwellings and other buildings	#	#	#	#	6 18 6	(D) (D)	(D) (D)	(D) (D)	(D) (D)
7392 7394	Computer and data processing services Management, consulting, and public relations services Equipment rental and leasing services	†† †† †† ††	# # # #	† † † †	†† †† ††	2 5	0000	(D) (D) (D) (D)	0000	(D) (D) (D) (D) (D)
Other 73	Other business services		#	#	#	16 48	(D) (D)	(D) (D)	(D) (D)	(D) (D)
751	Automotive rental and leasing, without drivers	11	tt	tt	11	1	(D) (D)			
752 753 7538	Automobile parking Automotive repair shops General automotive repair shops		†† ††	†† †† ††	†† †† ††	13 27 13	(D) (D) 3 9 13	(D) (D) (D) 1 134	(D) (D) (D) 310	(D) (D) 90
75 31 75 3 4, 5, 9	Top and body repair shops Other automotive repair shops		†† †† ††	†† ††	#	6 8	1 131 (D)	346 (D) (D)	71 (D)	(D) (D) (D) 90 30 (D) (D)
754 76	Automotive services, except repair Miscelianeous repair services	†† ††	11	#	#	7	(D) (D)	(D)	(D) (D)	(D)
762	Electrical and electronic repair shops	++	11	;; ;;	tt	6	(D)	(D)	(D) (D)	(D)
7622 7623, 9 764	Radio and TV repair shops Other electrical and electronic repair shops Reupholstery and furniture repair	## 	†† †† ††	11	# # #	2 4 1	(D) 929 (D)	(D) 455 (D)	102	(D) 22 (D) (D)
763, 9	Other repair shops and related services	#	##	#	#	6	(D)	(D)	(D) (D)	
78, 79 781. 2	Amusement and recreation services, including motion pictures Motion picture production, distribution, and services	#	## ##	#	#	20	18 647	4 491	966	498
781, 2 783 792	Motion picture theaters Producers, orchestras, and entertainers Bowling alleys and billiards and pool establishments	#	## ##	†† ††	†† ††	3 3 2	(D) (D) (D)	(0)	(D) (D)	(D) (D) (D) 437
793 79 ex. 792, 3	Commercial sports and other amusement and recreation services _	#	#	#	## 1	12	16 080	(D) 4 154	(D) 895	437
80, ex. 806	Health services, except hospitals	#	Ħ	Ħ	11	135	42 154	16 658	3 862	763
801 802	Offices of physiciansOffices of dentists	#	##	## ##	##	77 39	(D) 5 506	(D) 1 340	(D) 295	(D) 125
803 8041 8042	Offices of osteopathic physicians	# # # #	## ## ## ##	†† †† ††	#######################################	5	316 (D)	33 (D)	7 (D)	7 (D)
805 8049, 807, 8, 9	Nursing and personal care facilities	#	†† ††	## ## ##	†† ††	10	(D)	(D)	(D)	(D)
81	Legal services	#	Ħ	Ħ	#	38	7 249	1 615	367	149
823, 4, 9	Selected educational services	#	#	#	#	3	(D)	(D)	(D)	(D)
891 893	Engineering, architectural, and surveying services Accounting, auditing, and bookkeeping services	#	# #	#	#	10	(D)	(D)	(D)	(D)
83, 892, 9	Social and other services	H	#	#	#	4	(D) (D)	(D) (D)	(D) (D)	(D) (D)
83	Social services		**	**	**	4	(D)	(D)	(D)	(D)
892, 9	Other services		**		**	-	-	-	-	-

Summary Statistics for Firms Subject to Federal Income Tax for Counties and for Places With 2,500 Inhabitants or More: Table 8.

All establishments	tanani da pi	All establishments	iments			3	in the factor of		in the second		Establishments with payroll	nts with p	ayroll		- fa no.	The special state of the speci			
							Total						Selected ki	nd-of-busir	Selected kind-of-business or operation groups	tion group	SC		
Geographic area			Unincorporated businesses or operations	orated ses or ons					Paid	Hotels and lodgin	Hotels, motels, and other lodging places (SIC 70)	Automotive repair services, and garages (SIC 75)		Amuser recreation including pict (SIC 7	Amusement and recreation services, including motion pictures (SIC 78, 79)	Health except (SIC 8C	Health services, except hospitals (SIC 80, ex. 806)	Legal (S	Legal services (SIC 81)
	Num- per	Receipts (\$1,000)	Individual proprie- torships (no.)	Partner- ships (no.)	Num- per	Receipts (\$1,000)	Annual payroll (\$1,000)	First quarter payroll (\$1,000)	for pay penod including March 12 (no.)	Num- ber	Receipts (\$1,000)	Num-	Receipts (\$1,000)	Num- ber	Receipts (\$1,000)	Num-	Receipts (\$1,000)	Num- ber	Receip (\$1,00
West Virginia	‡	=	=	=	7 424	1 759 317	633 366	148 845	50 243	274	172 794	630	108 514	419	112 931	2 235	583 084	742	129 64
Philippi	###	###	###	‡‡‡	1233	4 987 4 377 610	1 502 1 273 229	380 312 68	146 113 33	- '-	@'@	თ ' თ	ê'ê	257	600	ω4−	<u></u>	יטיטי	20.00
Berkeley County Martinsburg Balance of county	###	###	###	## #	195 47	28 521 21 664 6 857	9 824 8 102 1 722	2 320 1 966 354	835 685 150	ν-4	6 <u>0</u> 0	5775	2 188 1 159 1 029	± 9 c	1 213 346 867	1288	13 469 12 104 1 365	211	8
Boone County	###	###	## #	###	39 - 8	8 3 209 5 303	2 211 779 1 432	562 183 379	234 70 164	φ ' φ	437	- '-	@'@	e+0	<u> </u>	172	3 032 1 549 1 483	1007	7
Braxton County	±	ŧ	±	±	45	16 494	6 233	1 393	325	8	<u>Q</u>	8	0	•	•	5	1 328	S.	
Brooke County	==== =	######	=====	#####	03254	12 490 1 248 6 253 2 756 2 233	5 149 475 2 935 756 983	1 225 113 712 176 224	411 36 172 108 95	φ- <u></u>	<u> </u>	0,40,	8 'QQ'	∞n-00	66666	94 ave	5 072 649 2 684 773 966	0 101 1	χ ee
Cabell County	####	####	####	####	654 38 546 70	157 370 6 645 140 452 10 273	62 795 1 644 58 129 3 022	14 573 389 13 481 703	4 870 177 4 301 392	<u>4</u> , τω	12 206 (D)	57 4 8	6662	82°84	7 508 1 096	200 121 175 13	57 759 1 900 54 208 1 651	8208	52 51 12 98 51
Calhoun County	=	=	±	±	18	1 725	599	203	22	-	<u>Q</u>	8	Q	-	<u>Q</u>	w	961	7	
Clay County	=	=	±	=	10	1 549	417	66	88	-	<u>Q</u>	7	<u>Q</u>	•	•	4	390	•	
Doddridge County	=	±	±	=	13	919	191	42	19	•	•	-	<u>Q</u>	•	•	-	<u>Q</u>	9	_
Fayette County Montgomery (part) Δ Oak Hill Balance of county	####	####	####	### #	188 77 81	30 924 4 881 7 405 18 638	10 989 1 540 2 509 6 940	2 601 345 610 1 646	946 112 247 587	4 , , 4	ê''ê	25.2	746 415 331	6-4 ±	3 26 8 8 8 8 8 8 8 8	2825	11 877 2 753 (D)	⊕ ∞∞5	- -
Gilmer County	#	‡	=	‡	27	2 462	650	121	88	8	<u>Q</u>	22	387	N	<u>Q</u>	e	929	S)	.,
Grant County	=	=	=	‡	46	7 780	2 521	611	224	9	<u>Q</u>	4	166	N	<u>Q</u>	12	1 709	2	4
Greenbrier County	####	‡‡‡‡	####	####	136 27 86 66	59 167 4 660 (D)	22 1 328 (D)	4 277 (0)	1 56 57 50 50	<u> </u>	<u> </u>	0	<u>2</u> 000	ง ผ	<u> </u>	85±92	99%9	£6.2	1 8
Hampshire County	=	=	#	‡	39	6 158	2 186	332	192	ις.	2 985	က	569	8	<u>©</u>	7	826	7	4
Hancock County Chester Weirton (part) Δ Balance of county	####	####	####	####	£1-01-	31 260 (D) 16 497 (D)	11 418 6 195 (D)	2 88 1 686 (D) 88	1 5 5 7 5 6 7 6 7 6 7		ê'ê'	001	- 8000	0,00	9999	57 7 49	12 422 10 608 (D)	5-4-	, 2
Hardy County	‡	=	#	=	53	1 679	332	91	74	2	<u>Q</u>	9	261	က	200	4	180	9	34
Harrison County————————————————————————————————————	======	######	######################################	######	368 229 229 10 10	86 076 12 202 58 238 1 189 2 922 11 525	26 664 3 548 17 905 496 658 4 057	6 258 914 4 054 122 197 971	2 375 316 1 456 74 54 475	<u>4</u> 00e	6 <u>6</u> 5, , 6	4-5561	ν κ 25,000	<u> </u>	2 650 (D) 783	00 47 80 61 71 80 81	24 195 3 173 16 080 0 (0) 3 715	22 - 1 - 1	8 C
Jackson County————————————————————————————————————	####	####	####	####	13818	10 149 1 727 7 129 1 293	3 305 442 2 514 349	752 109 567 76	366	- '- '	<u>666</u> ,	o- 'c	. (D) . (D)	40	<u>8</u> 666	28.6-	4 829 4 154 (D)	<u></u> ω εν ι	4 196

Summary Statistics for Firms Subject to Federal Income Tax for Counties and for Places With 2,500 Inhabitants or More: 1982-Con. Table 8.

Establishments with payroll	Total Selected kind-of-business or operation groups	Hotels, motels, and other services, and lodging places (SIC 70) (SIC 75) (SIC 75) (SIC 75) (SIC 75) (SIC 78) (SIC 78)	First		8 975 2 144 895 4 (D) 8 1 1017 12 (D) 5 570 1 301 659 1 (D) 7 (D)	139 134 32 722 10 324 28 26 708 104 25 872 53 12 423 14 599 24 395 7488 18 24 173 63 (D) 1 (D) 32 9 954 4 15 421 2 (D) 2 (D) 1 2 66 1 1 2 66 4 (D) 1 2 66 1 1 2 66 1 1 2 66 1 1 1 2 1 1 2 1 1 1 1 1 1 1 1 1 1	1 858 452 223 2 (D) 6 570 4 441 (D) 1 407 318 173 2 (D) 3 240 3 (D) (D) 451 134 50 .	808 197 75 - 2 (D) - (D)	14 428 3 592 1 262 6 (D) 9 1 055 10 1 691 4 844 1 214 602 3 (D) 7 (D) 5 879 879	2 723 679 202 143 3 (D) 1 (D) 2 (D) 2 (D) 1 (D)	20 429 4 858 1 582 6 (D) 1 23 3 489 17 2 697 16 600 3 890 1 200 5 1 048 13 2 869 13 1 949 275 67 97 1 2 6 1 1 1949 3 554 901 345 1 (D) 8 (D) 3 (D) (D) (D) (D)	6 887 1 575 543 4 (D) 9 1 016 7 855 (D) 60 (D) (D) 1 (D) (D) 1 (D) 1 (D) 2 (D) 1 (D) 2 (D) 1 (D) 2 (D)	3 862 949 375 2 (D) 5 981 9 657 2 253 543 169 2 (D) 2 (D) 4 (D) 7 1 609 406 206	35 480 8 514 2 295 12 7 201 31 3 612 17 3 612 27 6489 2 6 489 1 602 8 51 4 29 1 6 (0) 8 613 613 613 613 613 613 613 613 613 613	1 615 438 259 1 (D) 7 663 7 335 1 039 251 148	6 618 1 548 452 4 1 035 3 253 3 (D) 6 5731 1 345 887 203 83 1 (D) 3 253 2 253 (D)	41 249	
			Num- Ber (\$1,000)		95 33 213 48 23 182 47 10 031	1 296 378 789 847 279 601 47 13 629 38 6 269 110 17 114 108 35 076 142 26 496	66 6 971 53 5 427 13 1 544	20 3 780	181 42 336 83 15 337 98 26 999	75 10 235 49 8 128 2 107	258 59 249 199 47 962 13 1 031 46 10 256	100 17 400 57 8 270 1 (D) 42 (D)	75 11 069 50 6 818 25 4 251	362 90 930 155 52 675 133 20 540 74 17 715	70 6 384 49 3 774 21 2 610	98 19 807 70 16 804 28 3 003	331 105 318 247 71 254 31 7 078 53 26 986	18 1 225
All establishments		Unincorporated businesses or operations	Receipts (\$1,000) (no.)		### ###	######################################	### ### ###	# #	### ### ###	### ###	#### #### ####	###			### ###	## #	### #	‡ ‡
All es		Geographic area	Num- Rac ber (\$1	West Virginia— Con.	Uefferson County	Charleston	Lewis County	Lincoln County +	Logan County	McDowell County ++++++++++++++++++++++++++++++++++++	Marion County	Marshall County	Mason County	Marcer County	Mineral County	Mingo County	Monongalia County	Monroe County ++

Summary Statistics for Firms Subject to Federal Income Tax for Counties and for Places With 2,500 Inhabitants 1982—Con. or More: ∞ able

Legal services (SIC 81) Ner Je <u>66</u>, € 644 Receipts (\$1,000) 630 259 304 372 644 728 500 800 334 747 587 489 541 358 183 services, hospitals 0, ex. 806) Health s except h (SIC 80, Selected kind-of-business or operation groups 174 238 <u>€</u>04 £8− 4£− -Fig © %60 \$55 5 555 £55 \$55 % (D) (D) 452 459 459 Receipts (\$1,000) Amusement and recreation services, including motion pictures (SIC 78, 79) appendix A. For information on geographic areas followed by Δ , 8994 9.00 6 9 6 696 9-10 809 1 969 1 971 641 641 6 111 Fe jag Automotive repair, services, and garages (SIC 75) Establishments with payroll Num-ber 0 0-0 00.4 Receipts (\$1,000) \$6,6 **\$66 6**\$6 6 6,6 66 Hotels, motels, and other lodging places (SIC 70) V 988 81.9 TOT 889 9 1 1 2 2 2 4 4 9 N Per Per Paid employees for pay period including March 12 (no.) 939 314 471 143 106 ' <u>6</u>6 96 161 675 257 48 370 798 798 335 439 121 318 199 652 325 327 973 451 131 391 281 083 198 331 1982 comparability of 1977 and 495 277 218 Receipts (\$1,000) 2 986 9 137 412 317 915 180 342 256 739 347 933 214 1333 135 235 900 33333 **209**% 281 109 109 741 854 887 199 **6** ₩ 4 explanation of terms and 19 33 38 37 6 43 116 94 22 22 443 77 74 75 36 7 7 23 23 7 11 18 18 18 声 22 373 Partner-ships (no.) Unincorporated businesses or operations ñ abbreviations and symbols, see introductory text. All establishments Receipts (\$1,000) - pag Ohio CountyBethlehem Wheeling (part) A Balance of county West Virginia-Con. Upshur CountyBuckhannonBalance of county Tyler County _____ Paden City (part) Δ ___ Balance of county ___ Geographic area Nicholas County Richwood Summersville Balance of county ... Taylor County...... Grafton Balance of county... Beckley ------Freston County ----Kingwood -----Balance of county -Pocahontas County ... Pandolph County----Elkins Balance of county. Kenova Balance of county Pendleton County -ucker County Pleasants County Ritchie County --ŏ utnam County

0 0 800 8500 855

Receipts (\$1,000)

956 491 565

\$60 888 888

284

293

Vebster County.

Summary Statistics for Firms Subject to Federal Income Tax for Counties and for Places With 2,500 Inhabitants or More: 1982-Con. Table 8.

		All astablishmants	hmants								Establishments with payroll	nts with pa	yroll						
							Total						Selected ki	nd-of-busi.	Selected kind-of-business or oparation groups	tion groups			
Geographic area			Unincorporatad businassas or oparations	oratad sas or ions					Paid amployaas	Hotels, and lodging (SIC	Hotels, motels, and othar lodging places (SIC 70)	Automotive repair sarvices, and garages (SIC 75)	e repair, s, and ges 75)	Amuser racreatio includin pict	Amusemant and acreation servicas, including motion pictures (SIC 78, 79)	Health excapt (SIC 80,	Health services, excapt hospitals (SIC 80, ex. 806)	Legal s (SIC	Legal sarvices (SIC 81)
	Num- bar	Recaipts (\$1,000)	Individual propria- torships (no.)	Partnar- ships (no.)	Num- bar	Recaipts (\$1,000)	Annual payroll (\$1,000)	First quartar payroll (\$1,000)	for pay pariod including March 12 (no.)	Num- bar	Recaipts (\$1,000)	Num- bar	Racaipts (\$1,000)	Num- ber	Recaipts (\$1,000)	Num- bar	Raceipts (\$1,000)	Num- bar	Recaipts (\$1,000)
West Virginia— Con.																			
Wetzal County	####	±±==	====	### #	61-69-6	7 626 7 174 (D)	2 255 2 149 (0)	524 496 (O) (O)	(C)	mm''	<u>6</u> 6''	₽4 ' ←	6, 0	46-,	<u>%</u> 600'	272	3 3 8 8 654	87 . 1	8 6 , 6
Wirt County	=	#	#	#	7	428	163	20	4	•	•	-	<u>0</u>	•	•	-	<u>Q</u>	-	<u>Q</u>
Wood County	######	#####	#####	######	454 324 54 15	130 865 104 411 9 337 2 207 14 910	46 543 36 852 2 921 876 5 894	11 342 9 067 679 217 1 379	3 633 2 612 324 86 611	ნლთ,.ლ	8 265 (D) (D) 225	946 8 8 9 11	7 725 517 1 752	844-1	3 564 189 (D)	251 8 8 0	33 573 3 270 3 270 (D)	£44 	5 285 (D)
Wyoming County Mullans Balance of county	###	###	###	###	61 45	5 825 1 225 4 600	1 894 390 1 504	463 114 349	197 33 164	0.0	(Q '(Q	თ ' თ	157	2-4	4 2 6 0 0	13	1 993 674 1 319	17 4 7	8 0 0

Table 9. Counties Ranked by Volume of Receipts of Firms Subject to Federal Income Tax: 1982

[Includes only establishments with payroll. For meaning of abbreviations and symbols, see introductory text. For explanation of terms and comparability of 1977 and 1982 censuses, see appendix A. For information on geographic areas followed by Δ , see appendix F]

			Cumula	ative				Cumula	ative
Geographic area	Rank ¹	Receipts (\$1,000)	Receipts (\$1,000)	Percent of State total	Geographic area	Rank ¹	Receipts (\$1,000)	Receipts (\$1,000)	Percent of State total
West Virginia	(X)	1 759 317	1 759 317	100.0	West Virginia—Con.				
					McDowell	26	10 235	1 622 826	92.2
Kanawha	. 1	378 789	378 789	21.5	Jackson	27	10 149	1 632 975	92.8
Cabell	2	157 370	536 159	30.5	Preston	28	9 551	1 642 526	93.4
Wood	3	130 865	667 024	37.9	Pocahontas	29	9 137	1 651 663	93.9
Ohio	. 4	122 076	789 100	44.9	Boone	30	8 512	1 660 175	94.4
Monongalia	5	105 318	894 418	50.8					
Monorigana					Grant	31	7 780	1 667 955	94.8
					Wetzel	32	7 626	1 675 581	95.2
Raleigh	. 6	104 741	999 159	56.8	Tucker	33	7 332	1 682 913	95.7
Mercer		90 930	1 090 089	62.0	Lewis	34	6 971	1 689 884	96.1
Harrison		86 076	1 176 165	66.9	Mineral	35	6 384	1 696 268	96.4
Marion	. 9	59 249	1 235 414	70.2	Roane	36	6 303	1 702 571	96.8
Greenbrier	. 10	59 167	1 294 581	73.6	Hampshire	37	6 158	1 708 729	97.1
					Morgan	38	5 850	1 714 579	97.5
					Wyoming	39	5 825	1 720 404	97.8
Logan	. 11	42 336	1 336 917	76.0	Summers	40	5 135	1 725 539	98.1
Jefferson	. 12	33 213	1 370 130	77.9	Odninicis	70	0 100	1 720 000	00.1
Hancock	. 13	31 260	1 401 390	79.7	Barbour	41	4 987	1 730 526	98.4
Fayette	. 14	30 924	1 432 314	81.4	Lincoln	42	3 780	1 734 306	98.6
Berkeley	. 15	28 521	1 460 835	83.0	Taylor	43	3 734	1 738 040	98.8
				1	Pleasants	44	2 986	1 741 026	99.0
		40.007	4 400 040	84.2	Gilmer	45	2 462	1 743 488	99.1
Mingo		19 807	1 480 642						
Putnam	. 17	18 801	1 499 443	85.2	Pendleton	46	2 407	1 745 895	
Marshall	. 18	17 400	1 516 843 1 533 337	86.2	Ritchie	47	2 214	1 748 109	99.4
Braxton	19	16 494 16 306	1 549 643	87.2 88.1	Webster	48	1 897	1 750 006	99.5
Randolph		10 300	1 349 643	00.1	Tyler	49	1 786	1 751 792	99.6
					Calhoun	50	1 725	1 753 517	99.7
Upshur	21	13 635	1 563 278	88.9	Hardy	51	1 679	1 755 196	99.8
Wayne		13 412	1 576 690	89.6	Clay	52	1 549	1 756 745	99.9
Brooke		12 490	1 589 180	90.3	Monroe	53	1 225	1 757 970	99.9
Nicholas	24	12 342	1 601 522	91.0	Doddridge	54	919	1 758 889	100.0
Mason	25	11 069	1 612 591	91.7	Wirt	55	428	1 759 317	100.0
Widoon		.,, 000					,20		700.0

¹Counties with suppressed receipts (if applicable) are listed at end of table rather than by rank to avoid disclosing data for individual companies.

Table 10. Places With 2,500 Inhabitants or More Ranked by Volume of Receipts of Firms Subject to Federal Income Tax: 1982

[Includes only establishments with payroll. For meaning of abbreviations and symbols, see introductory text. For explanation of terms and comparability of 1977 and 1982 censuses, see appendix A. For information on geographic areas followed by Δ , see appendix F]

			Cumula	ative				Cumula	ative
Geographic area	Rank ¹	Receipts (\$1,000)	Receipts (\$1,000)	Percent of State total	Geographic area	Rank ¹	Receipts (\$1,000)	Receipts (\$1,000)	Percent of State total
West Virginia	(X)	1 759 317	1 759 317	100.0	West Virginia—Con.				
Charleston Huntington Wheeling Parkersburg Beckley	1 2 3 4 5	279 801 145 769 117 553 104 411 92 854	279 801 425 570 543 123 647 534 740 388	15.9 24.2 30.9 36.8 42.1	Point Pleasant Barboursville Hurricane Weston Montgomery	30 31 32 33 34	6 818 6 645 5 811 5 427 5 285	1 261 102 1 267 747 1 273 558 1 278 985 1 284 270	71.7 72.1 72.4 72.7 73.0
Morgantown	6 7 8 9 10	71 254 58 238 52 675 47 962 35 076	811 642 869 880 922 555 970 517 1 005 593	46.1 49.4 52.4 55.2 57.2	RichwoodSpencerSummersvilleLewisburg	35 36 37 38 39	5 256 5 133 4 739 4 660 4 394	1 289 526 1 294 659 1 299 398 1 304 058 1 308 452	73.3 73.6 73.9 74.1 74.4
Charles Town	11 12 13 14 15	23 182 22 750 21 664 20 540 17 114	1 028 775 1 051 525 1 073 189 1 093 729 1 110 843	58.5 59.8 61.0 62.2 63.1	Philippi — Hinton — Keyser — Grafton — Madison	40 41 42 43 44	4 377 4 235 3 774 3 381 3 209	1 312 829 1 317 064 1 320 838 1 324 219 1 327 428	74.6 74.9 75.1 75.3 75.5
Williamson	16 17 18 19 20	16 804 15 337 13 629 12 303 12 202	1 127 647 1 142 984 1 156 613 1 168 916 1 181 118	64.1 65.0 65.7 66.4 67.1	Shinnston	45 46 47 48 49	2 922 2 915 2 756 2 207 1 727	1 330 350 1 333 265 1 336 021 1 338 228 1 339 955	75.6 75.8 75.9 76.1 76.2
Buckhannon	21 22 23 24 25	11 095 9 337 8 270 8 128 7 550	1 192 213 1 201 550 1 209 820 1 217 948 1 225 498	67.8 68.3 68.8 69.2 69.7	Follansbee	50 51 52 53 54	1 248 1 225 1 189 1 031	1 341 203 1 342 428 1 343 617 1 344 648 1 344 840	76.2 76.3 76.4 76.4 76.4
Oak Hill New Martinsville Flipley Westover	26 27 28 29	7 405 7 174 7 129 7 078	1 232 903 1 240 077 1 247 206 1 254 284	70.1 70.5 70.9 71.3	Bethlehem	55 (X) (X)	(D) (D)	1 344 840 (X) (X)	76.4 (X) (X)

¹Places with suppressed receipts (if applicable) are listed at end of table rather than by rank to avoid disclosing data for individual companies.

APPENDIX A. General Explanation

CENSUS COVERAGE AND METHODOLOGY

Structure and method of enumeration—Firms in the 1982 Census of Service Industries were divided into the nonmail universe and mail universe. The coverage and the method of obtaining census information from each follow:

1. The nonmail universe consists of selected small employers, i.e., single-establishment firms with payroll below a specified cutoff. (The term "employers" refers to firms with one or more paid employees at any time during 1982 as shown in the active administrative records of other Federal agencies, whether or not they were subject to payment of Federal Insurance Contributions Act (FICA) taxes.) Although the cutoff varied by kind of business, small employers generally were firms with one to four employees; they represented about 10 percent of total receipts of establishments covered in the census.

Data on receipts, payroll, and employment for employer firms below the cutoff were derived or estimated from administrative records of other Federal agencies, except for a 10-percent sample of small employer firms in classifications for which specialized data requirements precluded reliance solely on administrative records sources.

- 2. The mail universe consists of firms for which information was obtained basically by means of a mail canvass and includes:
 - a. Large employers, i.e., all employer firms above the size cutoff referred to in section 1. above. Within this category, a report of company organization is conducted periodically to identify firms which operated establishments at more than one location and to obtain information on payroll and mid-March employment at each location. The 1981 Report of Company Organization was used as a coverage check in the census. In the census mailing package containing the appropriate 1982 questionnaires, multiestablishment firms also were sent a form to use in updating the list of establishments with those opened since 1981.
 - b. The 10-percent sample of small employer firms in classifications for which specialized data requirements precluded reliance solely on administrative records sources (see section 1 above). These were sent the census mailing packages containing the appropriate 1982 questionnaire.

Method of classifying kinds of business—The service industries classifications for all establishments were based on the Standard Industrial Classification (SIC) Manual.¹ However, the method of assigning these classifications, and the level of detail at which establishments were classified, differed between the non-mail and mail universes as follows:

The nonmail universe was classified on the basis
of the most current census kind-of-business
classification available from one of the Bureau's current sample surveys or the 1977 census. Otherwise,
the classification was obtained from the administrative records of other Federal agencies.

If the census or administrative record classification proved inadequate (none corresponded to a 1982 census classification in the detail required for employers), the firm was sent a brief inquiry requesting information necessary to assign a 1982 census kind-of-business code.

 Establishments in the mail universe were classified on the basis of their self-designation, answers to questions on receipts by type of service provided, and other special inquiries.

COMPARABILITY OF THE 1977 AND 1982 CENSUSES

The 1977 and 1982 censuses were conducted under similar conditions and procedures except for the following:

Geographic areas—The boundaries of a number of areas for which data are shown in the 1982 census are not the same as in the 1977 census because of annexations, other boundary changes, redefinitions of SMSA's, and changes in qualifying criteria since 1977.

In 1977, separate data were published for certain census-defined, unincorporated places with 25,000 inhabitants or more. For 1982, data for census-defined, unincorporated places are no longer shown separately, but are included as part of the "remainder of county" statistics. In addition, improved methods, used in the 1982 census for determining the proper geographic areas into which businesses are tabulated within a given county, resulted in a number of businesses that were not tabulated as part of the "remainder of county" statistics in previous censuses being included within the "remainder of county" for 1982.

¹Standard Industrial Classification Manual: 1972. For sale by Superintendent of Documents, U.S. Government Printing Office, Washington, D.C. 20402. Stock No. 041-001-00066-6. 1977 Supplement, Stock No. 003-005-00176-0.

In 1977, special economic urban areas (see Geographic Areas Covered in introductory text) in New England qualified for separate publication if they had an urban population of at least 2,500 and a total population of at least 10,000. For 1982, the urban population requirement has been eliminated, and the area must have a population of 10,000 to qualify for separate publication.

Nonemployer firms-In 1977 and prior censuses, the combined data for all establishments (nonemployer firms plus establishments of employer firms) were presented for selected kind-of-business classifications, including all 2-digit major industry groups. For these censuses, data for nonemployer firms were obtained from administrative records of the Internal Revenue Service (IRS) based on business tax returns. For 1982, data for nonemployers and the combined data for all establishments are not available. These data could not be published as planned because many businesses were miscoded by the IRS into various miscellaneous categories rather than in the specific kinds of business. As a result, when the IRS supplied the Bureau of the Census with the kind-of-business codes derived from information reported for 1982 by businesses on IRS form 1040, Schedule C, the Bureau found that there were proportionately far more businesses classified in miscellaneous categories for 1982 than for 1977. The Bureau of the Census and the IRS are taking steps to ensure that data can be published for all establishments by kind of business in the 1987 and subsequent censuses.

Scope - In the 1977 Census of Service Industries, data were presented in the Geographic Area Series of reports in two separate segments. One segment was comprised of establishments of firms subject to Federal income tax and classified in industries covered in censuses prior to 1977.2 The second segment was comprised of two sections. One section included establishments of firms which were subject to Federal income tax but classified in industries which were not covered in the censuses prior to 1977.3 Also included in this section was arrangement of passenger transportation (SIC 4722). The other section included all firms that were exempt from Federal income tax under provisions of section 501 or 521 of the Internal Revenue Code.4 Establishments of firms subject to Federal income tax were tabulated separately from those exempt from Federal income tax. The 1982 Census of Service Industries eliminates this segmentation. However, the taxable/tax-exempt distinction is maintained.

Some industries covered in the 1977 census were not covered for 1982: SIC's 806, 821, 822, 863, and 865. SIC 4722, which was included in the 1977 Census of Service Industries, is now published as part of the 1982 report, Selected Statistics for Transportation Industries, part of the 1982 Census of Transportation.

Federal income tax status/kind-of-business combinations—In the 1977 Census of Service Industries, firms were classified based on Federal income tax filing requirements. This classification was based primarily upon the response to an inquiry on the census questionnaire. Establishments which indicated that all or part of their income was exempt from Federal income tax under provision of section 501 or 521 of the IRS code were classified as tax-exempt; establishments indicating no such exemption were classified as taxable. For establishments in the nonmail universe, the tax status classification was based upon the type of tax return filed by the firm or organization.

For the most part, in 1977, establishments were grouped for publication according to their tax status. However, a few kinds of business⁵ were assumed to be exempt from Federal income tax, and were tabulated with the tax-exempt category. Establishments of firms that were exempt from Federal income tax, but which were in a kind of business not generally expected to be exempt, were tabulated in a miscellaneous kind-of-business category.

For the 1982 census, the same kinds of business⁵ are definitionally considered exempt from Federal income tax, certain kinds of business⁶ are tabulated according to their tax status, and the remaining kinds of business are definitionally considered subject to Federal income tax. The miscellaneous kind-of-business category of firms exempt from Federal income tax has been eliminated.

Volume measure - For 1982, as in previous censuses. the basic dollar volume measure for firms subject to Federal income tax is receipts; however, for 1982 the basic dollar volume measure for the tax-exempt category is revenue. For 1977, expenses was used as the basic measure. For 1982, expenses data are shown in table 2 for comparison to 1977. (See definitions of receipts, revenue, and expenses in the Explanation of Terms section below.)

EXPLANATION OF TERMS

Establishments—An establishment is a single physical location at which business is conducted. It is not necessarily identical with a company or enterprise, which may consist of one establishment or more. Statistics for service industries represent a summary of reports for individual establishments rather than companies. For cases where a census report was received, separate information was obtained for each location where business was conducted. When administrative records of other Federal agencies were used instead of a census report, no information was available on the number of locations operated. Estimates of this number were derived from a sample and will be provided in the service industries report, Miscellaneous Subjects (SC82-I-4). Each census report was tabulated according to the physical location at which

²SIC's 701; 703; 72; 73; 75; 76; 78; 79; 8072; 81; 891.

³SIC's 702; 704; 80 ex. 8072; 82; 83; 89 ex. 891.

⁴SIC's 4722; 84; 86 ex. 866; and other SIC's also mentioned in footnotes 2 and 3.

⁵SIC's 84; 86 ex. 866; 8111 pt..

⁶⁷⁰¹¹ pt., 7032, 7041, 7391, 7392, 7397, 7922, 7929, 7997, 7999 pt., 8051, 8059, 8081, 8091, 82, 83, and 8922.

the business was conducted. The count of establishments in this publication represents the number in business at the end of the year.

A comparison of the number of establishments in business at the end of the year versus the number active any time during the year for the United States as a whole is presented by kind-of-business group in appendix G of the United States Summary report included as part of this series.

When two activities or more were carried on at a single location under a single ownership, all activities generally were grouped together as a single establishment. The entire establishment was classified on the basis of its major activity and all data for it were included in that classification. However, when distinct and separate economic activities (for which different industry classification codes were appropriate) were conducted under the same ownership at a single location, and when conditions prescribed by the SIC manual for recognizing the existence of more than one establishment were met, separate establishment reports for each of the different activities were obtained in the census.

Leased service departments (separately owned businesses operated as departments or concessions of another service establishment or of a retail business under another ownership, such as a separately owned shoe shine parlor in a barber shop or a beauty salon in a department store) are treated as separate service establishments for census purposes. Leased retail departments located in service establishments (e.g., a gift shop located in a hotel) are considered separate retail establishments.

Firms—A firm is a business organization or entity consisting of one domestic establishment (location) or more under common ownership or control. For economic census purposes, the terms "firm" and "company" are synonymous.

Receipts (Basic dollar volume measure for service establishments of firms subject to Federal income tax)—
Includes receipts from customers or clients for services rendered, from the use of facilities, and from merchandise sold during 1982 whether or not payment was received in 1982, except for health practitioners, legal services, and architectural, engineering and surveying services, which reported on a cash basis (payments received in 1982 regardless of when services were rendered). Gasoline, liquor, tobacco, and other excise taxes, which are paid by the manufacturer or wholesaler and included in the cost of goods purchased, are also included.

Receipts are net after deductions for refunds and allowances for merchandise returned by customers. Receipts do not include sales, occupancy, admissions, or other taxes collected from customers and remitted directly by the firm to a local, State, or Federal tax agency; nor do they include nonoperating income from such sources as interest, investments, or sale or rental of real estate.

Receipts in this report do not include service receipts of manufacturers, wholesalers, retail establishments, or other businesses whose primary activity is other than service. They do, however, include receipts other than

from services rendered (e.g., sale of merchandise to individuals or other businesses) by establishments primarily engaged in performing services and classified in the service industries.

Although the count of establishments in this report represents the number in business at the end of the year, the receipts figures include receipts of all establishments in business at any time during the year.

Revenue (Basic dollar volume measure for firms exempt from Federal income tax)—Includes revenue from customers or clients for services rendered and merchandise sold during 1982 whether or not payment was received in 1982. Also included are income from interest, dividends, gross contributions, gifts, and grants (whether or not restricted for use in operations), rents, royalties, dues and assessments from members and affiliates, and net receipts from fundraising activities. Receipts from taxable business activities, as well as tax-exempt activities, are included.

Revenue does not include sales, admissions, and other taxes collected by the organization from customers or clients and paid directly to a local, State, or Federal tax agency; income from the sale of real estate, investments, or other assets; receipts of separately operated departments, concessions, etc., which are leased to others; and amounts transferred to operating funds from capital or reserve funds.

Expenses—Expenses include payroll, employee benefits, interest and rent, taxes, cost of supplies used for operation, depreciation expense, fees paid for fundraising, and other expenses charged to operations during 1982.

Expenses in this report exclude outlays for purchase of real estate; construction and all other capital improvements; funds invested; assessments or dues paid to the parent or other chapters of the same organization; and, for fundraising organizations, funds transferred to charities and other organizations.

Annual payroll—Payroll includes all forms of compensation such as salaries, wages, commissions, bonuses, vacation allowances, sick-leave pay, and the value of payments in kind (e.g., free meals and lodgings), paid during the year to all employees. Tips and gratuities received by employees from patrons and reported to employers are included. For corporations, it includes amounts paid to officers and executives; for unincorporated businesses, it does not include profit or other compensation of proprietors or partners. Payroll is reported before deductions for social security, income tax, insurance, union dues, etc. This definition of payroll is the same as that used by the Internal Revenue Service on form 941.

First quarter payroll—This item consists of payroll, as defined above, paid to persons employed at any time during the quarter January to March 1982.

Paid employees for pay period including March 12—Paid employees consist of the full-time and part-time employees, including salaried officers and executives of

corporations, who were on the payroll in the pay period including March 12. Included are employees on paid sick leave, paid holidays, and paid vacations; not included are proprietors and partners of unincorporated businesses. The definition of paid employees is the same as that used on IRS form 941.

Legal form of organization—The legal form of organization for firms in the mail universe was based on the response to the organization status inquiry on the various census forms. The legal form of organization of nonmail firms was generally based on administrative records of other Federal agencies.

Limited data are published in this series of reports for individual proprietorships and partnerships. A later service industries report, Establishment and Firm Size (Including Legal Form of Organization), SC82-I-1, will present data by the following legal forms of organization for firms subject to Federal income taxes:

- 1. Corporations.
- 2. Individual proprietorships.
- 3. Partnerships.
- 4. Other.

Auxiliary establishments—Each company included in this census was asked to identify and report separately auxiliary locations whose primary functions were to manage, administer, service, or support the activities of the other establishments of the company. Data for auxiliaries which primarily support service establishments are presented for selected industrial classifications in tables included in the United States Summary report of this series. Data for auxiliaries are presented for more detailed industry breakdowns in a subsequent report issued as part of the 1982 Enterprise Statistics reports.

KIND-OF-BUSINESS CLASSIFICATIONS

Services, as defined in the 1972 SIC manual, include establishments primarily engaged in rendering a wide variety of services to individuals and business establishments.

Establishments covered by the census were assigned kind-of-business classifications according to the industry classifications defined in the 1972 SIC manual. When a more detailed classification than defined in the SIC manual was needed, additional kinds of business were identified within an SIC industry.

Some of the kind-of-business titles and/or codes used on several of the report forms are different from those in the 1972 SIC manual. The code variations do not affect the data tabulated in these publications, since all necessary adjustments are made during the data processing stage.

The basis for a kind-of-business classification is described above in Method of Classifying Kinds of Business. Descriptions for those kinds of business for which data are provided in this report follow.

Hotels, Rooming Houses, Camps, and Other Lodging Places (SIC Major Group 70)

This group includes establishments engaged in providing lodging, or lodging and meals, and camping facilities. Hotels which provide accommodations for permanent residents, tourist homes, and residential mobile home parks are classified in Major Group 65, Real Estate.

Hotels, motor hotels, and motels (SIC 7011)—The SIC manual combines hotels and motels into a single classification, Hotels, motels, and tourist courts.

For large geographic areas, however, data are presented for the following subdivisions of this classification:

- 1. Hotels, 25 guestrooms or more.
- 2. Hotels, less than 25 guestrooms.
- 3. Motels, tourist courts.
- 4. Motor hotels.

The classification of individual establishments into hotels, motor hotels, and motels and tourist courts was based primarily on the respondent's self-designation.

Rooming and boarding houses (SIC 702)—Establishments renting rooms, with or without board, on a fee basis to permanent or transient guests. Homes for the aged, for children, and for the handicapped that provide additional services, other than nursing care, are classified in Residential care (SIC 836) and homes that provide nursing care in Nursing and personal care facilities (SIC 805). Houses run by membership organizations are classified in Organization hotels and lodging houses, on membership basis (SIC 704).

Sporting and recreational camps (SIC 7032)—Sporting and recreational camps providing lodging and meals or lodging only. These include children's camps, fishing camps, hunting camps, and dude ranches.

Trailering parks and camp sites for transients (SIC 7033)—Establishments providing overnight or short-term sites for trailers, campers, or tents. Residential mobile home parks are classified in Major Group 65, Real Estate.

Organization hotels and lodging houses, on membership basis (SIC 704)—Lodging houses and hotels operated by membership organizations for the benefit of their members and guests, and not open to the general public. Commercial hotels operated by such organizations are classified in Hotels, motor hotels, and motels (group 701). Resident homes for the aged and others in need of residential, social, and personal care are classified in Residential care (SIC 836).

Personal Services (SIC Major Group 72)

This group includes establishments primarily engaged in providing services generally involving the care of one's

personal appearance or apparel, such as barber and beauty shops, dry-cleaning plants, laundries, and photographic studios.

For establishments classified in SIC 721, data for collecting and distributing units (branch outlets, pickup stations, terminals, or depots) owned and operated by a firm which does its own work are merged with those for the firm which owned them, and are not considered as separate establishments.

Power laundries, family and commercial (SIC 7211) — Establishments primarily engaged in operating mechanical laundries with steam or other power. Independently owned agencies for laundry plants are classified in SIC 7212. Laundries using small power equipment of household type are classified in SIC 7219. Excluded are establishments which have power laundry equipment, but which are primarily engaged in a specialty, such as industrial laundering, linen rental, or diaper service. These are classified in other categories within SIC 721.

Garment pressing, and agents for laundries and dry cleaners (SIC 7212)—Establishments primarily engaged in providing laundry and dry-cleaning services, but which have laundry and/or dry-cleaning work done by others. Independently owned collecting and distributing agencies serving dry-cleaning plants or power laundries are included in this classification.

Linen supply (SIC 7213)—Establishments primarily engaged in supplying, on a rental basis, such laundered linens as uniforms, aprons, table covers, bed linens, and towels. Establishments included in this classification may or may not operate their own power laundry facilities.

Diaper service (SIC 7214)—Establishments primarily engaged in supplying diapers (including disposable) and other baby linens to homes, usually on a rental basis. Such establishments may or may not operate their own power laundry facilities.

Coin-operated laundries and dry cleaning (SIC 7215) — Establishments primarily engaged in the operation of coin-operated laundry and/or dry-cleaning equipment. Included are establishments known as laundromats, launderettes, self-service dry cleaners, etc. Establishments which operate coin-operated laundering machines in apartment houses and similar locations are included. Establishments which rent coin-operated laundering machines (e.g., to apartment houses) are classified in SIC 7394.

For large geographic areas, data are presented for the following subdivisions of this classification:

- 1. Coin-operated laundries and dry-cleaning stores.
- 2. Coin-operated laundry machine routes.

Dry-cleaning plants, except rug cleaning (SIC 7216)—Plants primarily engaged in dry cleaning or dyeing apparel and household fabrics other than rugs for the general public. Establishments primarily engaged in cleaning and repairing rugs are classified in SIC 7217. Independently

owned agencies for cleaning plants are classified as SIC 7212. Establishments known as ''tailor shops'' or ''cleaners'' are included in this classification only if they do their own cleaning.

Carpet and upholstery cleaning (SIC 7217)—Plants primarily engaged in cleaning carpets and upholstered furniture. Establishments primarily engaged in rug repairing are classified in SIC 7699.

Industrial launderers (SIC 7218)—Establishments primarily engaged in supplying laundered or dry-cleaned work uniforms, wiping towels, safety equipment (gloves, flame resistant clothing, etc.), dust control items (treated mats or rugs, mops, tool dust covers, cloths, etc.), and similar items to industrial or commercial users. These items may belong to the industrial launderers and be supplied to users on a rental basis, or they may be the customer's own goods. Establishments included in this industry may or may not operate their own laundry or drycleaning facilities.

Laundry and garment services, n.e.c. (SIC 7219)—Establishments primarily engaged in furnishing other laundry services, including repairing, altering, and storing clothes for individuals, and in the operation of Chinese, French, and other hand laundries. Custom tailors and fur shops making fur apparel to custom order are classified in retail trade.

Photographic studios, portrait (SIC 722)—Establishments primarily engaged in photography for the general public. Included in this classification are portrait photographers and school, home, and transient photographers. Establishments primarily engaged in commercial photography are classified in SIC 7333. Establishments primarily engaged in film developing and/or print processing for the trade or for the general public are included in SIC 7395; those engaged in motion picture film processing are classified in SIC 7819.

Beauty shops (SIC 723)—Establishments primarily engaged in providing beauty services or both beauty and barber services. Schools for the instruction of beauticians are also included provided a clinic is operated in which a charge is made for services performed by students. Beauty shop concessions (owned and operated by concessionaires) in hotels, department stores, etc., are included. However, beauty shops owned by another business and operated as part of that other business (e.g., hotels, department stores) are not included.

Barber shops (SIC 724)—Establishments primarily engaged in providing barber services. Barber colleges are also included provided a charge is made for services performed by students. Barber shop concessions (owned and operated by concessionaires) in hotels and other places are included. However, barber shops owned by another business and operated as part of that other business (e.g., hotels) are not included.

Shoe repair, shoe shine, and hat-cleaning shops (SIC 725)—Establishments primarily engaged in repairing footwear, shining shoes, or cleaning and blocking hats. Shoe repair, shoe shine, or hat-cleaning departments operated as part of other service or retail establishments, such as valet shops, laundries; shoe stores, and department stores, are not included as separate service establishments unless independently owned and operated.

Funeral service and crematories (SIC 726)—Establishments primarily engaged in preparing the dead for burial, conducting funerals, and cremating the dead. Receipts include funeral merchandise sold and services provided directly by the establishments, such as caskets, burial clothing, and ambulance service. Also included in the receipts are reimbursements for expenditures made to other establishments for funeral-related merchandise sales and services, such as flower sales and livery service. Cemeteries, and crematories operated in conjunction with cemeteries, are classified in SIC 6553; crematories and burial services for pets, in SIC 0752.

Miscellaneous personal services (SIC 729) — Establishments primarily engaged in providing personal services, not elsewhere classified, such as Turkish baths; reducing salons; costume and formal wear rental; operation of coin-operated personal service machines, such as weighing machines, public lockers (except cold storage), pay toilets, etc.; social escort service; checkroom concessions; dressmaking service (material owned by customer); and income tax return preparation service. Establishments operating coin-operated amusement machines, such as pinball machines and juke boxes, are classified in SIC 7993. Coin-operated machine rental is classified in SIC 7394. Establishments which operate coin-operated laundering machines in apartment houses and similar locations are classified in SIC 7215.

For large geographic areas, data are presented for the following subdivisions of this classification:

- 1. Reducing salons and health clubs, except resorts.
- 2. Tax preparation services.
- 3. Other personal services, n.e.c.

Business Services (SIC Major Group 73)

This group includes establishments primarily engaged in providing services, not elsewhere classified, to business enterprises on a fee or contract basis.

Advertising agencies (SIC 7311)—Establishments primarily engaged in preparing advertising (writing copy, art work, graphics, and other creative work); providing advertising consultation; and placing advertising in periodicals, newspapers, radio, television, or other advertising media, for clients on a commission or fee basis. Establishments which place advertising with media only (media buying services) are classified in SIC 7319. Establishments which provide commercial art for advertising, but do not place the advertising with media, are

classified in SIC 7333. Establishments which write copy, but do not place advertising with media, are classified in SIC 8999. Establishments which solicit advertising for nonaffiliated radio, television, newspapers, or magazines are classified in SIC 7313.

Outdoor advertising services (SIC 7312)—Establishments primarily engaged in the preparation and presentation of poster displays and painted and electric displays (principally outdoors) on panels, bulletin boards, and frames. Such establishments may (as incidental services) construct, repair, and maintain display boards and post advertisements. Sign painting shops are classified in SIC 7399. Shops which make neon signs to order are classified in manufacturing. Establishments primarily engaged in erecting signs are classified in construction.

Radio, TV, and publishers' advertising representatives (SIC 7313) — Establishments primarily engaged in soliciting advertising on a fee basis for (nonaffiliated) newspapers, magazines, and other publications or for radio and television stations. Advertising sales offices operated by these media are classified as auxiliaries and are not included in this census.

Advertising, n.e.c. (SIC 7319)—Establishments primarily engaged in furnishing advertising services, not elsewhere classified, such as handbill distribution, distribution of samples, and transit advertising. Establishments which are primarily engaged in providing commercial art or graphics for the advertising industry are classified in SIC 7333. Establishments primarily engaged in mail advertising services, compiling and selling mailing lists, and related services are classified in SIC 7331.

Consumer credit reporting agencies, mercantile reporting agencies, and adjustment and collection agencies (SIC 732) — Establishments primarily engaged in mercantile and consumer credit reporting or the collection or adjustment of claims. Centralized charge services are classified in SIC major group 61. Insurance adjustment agencies and loan companies are also excluded from this census.

For large geographic areas, data are presented for the following subdivisions of this classification:

- 1. Adjustment and collection agencies.
- 2. Mercantile reporting agencies.
- 3. Consumer credit reporting agencies.

Direct mail advertising services (SIC 7331)—Establishments primarily engaged in furnishing services for direct mail advertising, such as creating, producing, and mailing of direct mail advertising. This industry also includes establishments primarily engaged in compiling and selling mailing lists. Establishments primarily engaged in reproducing direct mail copy to order, but which perform none of the other direct mail advertising services, are classified in SIC 7339. Establishments engaged only in printing the copy are classified in manufacturing.

Blueprinting and photocopying services (SIC 7332)— Establishments primarily engaged in reproducing drawings, plans, maps, or other copy, by blueprinting or photocopying. Printing, including "quick printing," is classified in manufacturing.

Commercial photography, art, and graphics (SIC 7333)—Establishments engaged in performing graphics, commercial art, or commercial photography services for advertising agencies, publishers, and other business and industrial users. Producers of still and slide films are included here. Establishments engaged in medical photography and art are classified in SIC 8091. Art, except commercial and medical, is classified in SIC 8999. Establishments primarily engaged in portrait photography are classified in SIC 7221.

For large geographic areas, data are presented for the following subdivisions of this classification:

- 1. Commercial photography.
- 2. Commercial art.
- 3. Graphic arts and related design and commercial photography, n.e.c.

Stenographic services; and reproduction services, n.e.c. (SIC 7339)—Establishments primarily engaged in furnishing stenographic services and establishments primarily engaged in mimeographing, rotoprinting, multilithing, and reproduction services. Not included in this industry are establishments primarily engaged in printing (included in manufacturing), blueprinting and photocopying (SIC 7332), and duplicating in connection with direct mail advertising (SIC 7331).

Window cleaning (SIC 7341)—Establishments primarily engaged in cleaning windows in structures.

Disinfecting and exterminating services (SIC 7342) — Establishments primarily engaged in providing disinfecting and deodorizing services and in exterminating insects, rodents, and other pests.

Cleaning and maintenance services, n.e.c. (SIC 7349) — Establishments primarily engaged in furnishing, to structures, cleaning and maintenance services, not elsewhere classified, such as janitorial services, floor waxing, and office cleaning. General building maintenance service is included, but general repair contractors primarily engaged in building repair and maintenance work, or in the cleaning of building exteriors by sand or steam blasting, or in cleaning up after construction, are classified in construction.

News syndicates (SIC 735)—Establishments primarily engaged in furnishing news, pictures, features, etc., and in supplying news reporting services to newspapers, periodicals, and radio and television broadcasters. Nonprofit syndicates operated on a membership basis and commercial (nonmembership) news syndicates are both included in this classification. Separate establishments of newspaper and periodical publishers which are engaged in gathering news are classified as auxiliaries.

Employment agencies (SIC 7361)—Establishments primarily engaged in providing placement and employment services to employers or those seeking employment. Modeling agencies and nurses' registries are included. Theatrical, radio, and television employment agencies are classified in SIC 7922; motion picture casting bureaus, in SIC 7819; and establishments engaged in furnishing help to other businesses, in SIC 7362.

Help supply services (SIC 7362)—Establishments primarily engaged in supplying help (except agricultural) to other businesses on a contract basis. The help supplied is on the payroll of the supplying establishment. Included are establishments known as ''labor pools'' and ''contract labor offices.'' Establishments primarily engaged in providing placement and employment services are classified in SIC 7361.

For large geographic areas, data are presented for the following subdivisions of this classification:

- 1. Office help supply services.
- 2. Help supply, except office workers.

Facilities management services (SIC 7369) — Establishments, not elsewhere classified, primarily engaged in providing personnel to operate specified facilities or to provide services on a fee or contract basis within another business (or government) establishment or installation. Establishments primarily providing one specialized service are classified in the specialized industry, e.g., janitorial service is included in SIC 7349. Management service only is classified in SIC 7392. Computer facilities management is classified in SIC 7374. Establishments which provide both management and staff to operate a business are classified according to the type of activity of the business operated.

Computer programming and other software services (SIC 7372)—Establishments primarily engaged in providing services in computer programming, systems design and analysis, and other computer software. Establishments primarily engaged in the reproduction and sale of prepackaged computer programs and other software may be included here. When not computer related, these services are classified in SIC 7392.

Data processing services (SIC 7374)—Establishments primarily engaged in providing data processing services to others. Service may consist of complete processing and preparation of reports from data supplied by the customer or it may be specialized, such as keying or making data processing equipment available to others on an hourly or time-sharing basis. Also included are establishments primarily engaged in the management and operation of the computer and data processing facilities of others on a continuing basis.

For large geographic areas, data are presented for the following subdivisions of this classification:

- Data processing services, except facilities management.
- 2. Computer facilities management.

Computer related services, n.e.c. (SIC 7379)—Establishments primarily engaged in providing computer-related services, not elsewhere classified. Renting and leasing of computers and related data processing equipment is included here, except for finance leasing, which is classified in SIC major group 61. Direct leasing by computer manufacturers is classified in manufacturing or wholesale trade. Also included here are establishments engaged in repair and maintenance of computers, and computer consulting services.

Research and development laboratories (SIC 7391)—Establishments primarily engaged in laboratory or other physical research and development activities on a fee or contract basis. Research and development laboratories which perform supporting services for other establishments of the same company are classified as auxiliary to the establishments serviced and are not included here. Also excluded from this classification are establishments engaged in speculative research and development with the intent to manufacture the products of the research or to license others for the use of the patents or processes developed. Nonprofit research agencies funded primarily by investments, grants, or contributions are classified in SIC 8922.

Management, consulting, and public relations services (SIC 7392)—Establishments primarily engaged in furnishing a wide variety of general or specialized management, consulting, or public relations services, such as business analysis, business research, efficiency planning, industrial management, market research, personnel management, and traffic consulting, on a contract or fee basis. Establishments primarily engaged in computer related systems analysis, systems engineering, operations research, and other software services, including computer programming services, are classified in SIC 7372. Management and operation of a business, where operating staff as well as management are provided, is classified in the industry of the establishment managed, e.g., hotel management and operation.

For large geographic areas, data are presented for the following subdivisions of this classification:

- 1. Management and administrative services.
- 2. Public relations services.
- 3. Management consulting services.
- 4. Economic and sociological research.
- 5. Consulting services, n.e.c.

Detective agencies and protective services (SIC 7393)—Establishments primarily engaged in providing personnel for detective, investigative, patrolling, night watching, or personal protection services for businesses and/or individuals. Establishments primarily engaged in installation, maintenance, and monitoring of mechanical protective devices, such as burglar and fire alarm systems, are classified here, but establishments engaged only in the installation of such devices are included in construction,

and establishments engaged only in the sale and installation of such devices are classified in wholesale or retail trade. Armored car services are also included in this industry.

For large geographic areas, data are presented for the following subdivisions of this classification:

- 1. Detective agencies and guard services.
- 2. Armored car services.
- 3. Burglar and fire alarm systems.

Equipment rental and leasing services (SIC 7394)-Establishments primarily engaged in renting or leasing (except finance leasing) of machinery, tools, and other equipment, including heavy construction and earth moving equipment. Establishments primarily engaged in finance leasing are classified in SIC major group 61. Establishments renting and leasing automobiles and trucks without drivers are classified in SIC 751; those renting automobiles with drivers, in SIC major group 41. Establishments renting trucks with drivers are classified in transportation; personal items such as lockers (other than refrigerated), clothes, and pillows, in SIC 7299; amusement and recreation items such as bicycles, canoes, and beach chairs and accessories, in SIC 7999; and commercial boats, in SIC major group 44. Direct leasing of machinery or equipment by the manufacturer is classified in manufacturing or wholesale trade. Establishments primarily leasing computer time, including time-sharing services, are classified in SIC 7374; those leasing or renting computers or data processing equipment, in SIC 7379.

For large geographic areas, data are presented for the following subdivisions of this classification:

- 1. Equipment rental.
- 2. Equipment leasing, except finance leasing.
- 3. Leasing or rental of heavy construction equipment without operators.
- 4. Rental of heavy construction equipment with operators.

Photofinishing laboratories (SIC 7395)—Establishments primarily engaged in the developing of films and in photoprinting and enlarging for the trade and/or for the general public. Data for retail outlets (kiosks) for the pickup and delivery of film, which are owned and operated by photofinishing laboratories, are merged with data for the laboratory which owns them, and are not treated as separate establishments. Establishments primarily engaged in processing motion picture films for the motion picture and television industries are classified in SIC 7819.

Trading stamp services (sales offices) (SIC 7396)—Establishments primarily engaged in selling trading stamps or merchandise coupons to merchants. The redemption stores of trading stamp companies are not included here, but are classified as auxiliary to this industry.

Testing laboratories and facilities (SIC 7397)—Establishments primarily engaged in product testing on a fee or contract basis. Testing laboratories which perform supporting services for other establishments of the same company are classified as auxiliary to the establishments serviced and are not included here. Noncommercial testing laboratories are also included in this category. Testing services for education or personnel (not providing instruction or training) are classified in SIC 7392.

Business services, not elsewhere classified (SIC 7399)—Establishments primarily engaged in furnishing business services, not elsewhere classified, such as auctioneers' establishments (service only), business brokers, drafting service, independent lecture bureaus, inspection service, printing brokers, notary publics, and decorating or trimming shop windows.

For large geographic areas, data are presented for the following subdivisions of this classification:

- Sign painting shops—Establishments primarily engaged in making signs to individual order or in doing office door and window lettering. Establishments primarily engaged in making signs other than on a custom basis and neon sign manufacturers are classified in manufacturing.
- 2. Interior designing—Establishments primarily engaged in advising clients on the selection of furniture, draperies, rugs, and other interior decorations on a fee or commission basis. Establishments providing an interior designing service, but primarily engaged in the sale of merchandise, are not included. Painting and papering contractors who frequently call themselves 'interior decorators' are classified in construction.
- 3. Telephone answering services—Establishments primarily engaged in transmitting telephone messages to their clients.
- 4. Water softening services—Establishments primarily engaged in softening water by chemical treatment or other method.
- 5. Packaging and labeling services—Establishments primarily engaged in packaging and labeling products, on a contract or fee basis, in packages or other containers normally intended for retail distribution. Companies primarily engaged in packing, crating, and otherwise preparing goods for shipping are classified as transportation.
- 6. Miscellaneous business services, n.e.c.—Establishments primarily engaged in furnishing business services, not elsewhere classified.

Automotive Repair, Services, and Garages (SIC Major Group 75)

This group includes establishments primarily engaged in furnishing automotive repair, parking, rental, and other services to the general public. Similar facilities owned and operated by concerns for their own use and not available

to the general public are treated as auxiliary establishments of those concerns and are not included here. Automobile repair departments maintained by establishments engaged in the sale of new automobiles are classified in retail trade, as are gasoline service stations (where sales of merchandise (including fuel) exceed repair receipts). Automobile driving instruction is classified in SIC 8299.

Automotive rental and leasing, without drivers (SIC 751)—Establishments primarily engaged in daily or extended-term rental or leasing of passenger automobiles, trucks, truck tractors and trailers, and other automotive equipment without drivers. Establishments primarily engaged in renting automobiles with drivers are out of scope; those renting or leasing trucks with drivers are classified in SIC group 421; and those renting or leasing heavy construction and earth moving equipment are classified in SIC 7394. Establishments primarily engaged in finance leasing are classified in SIC major group 61.

For large geographic areas, data are presented for the following subdivisions of this classification:

- Passenger car rental, without drivers (SIC 7512 Part)—Establishments primarily engaged in the shortterm rental of passenger cars without drivers. Data for separate automotive rental offices or concessions (e.g., airport locations) in the same metropolitan area, for which a common fleet is maintained, are merged, and are not considered separate establishments.
- Passenger car leasing, except finance leasing (SIC 7512 Part)—Establishments primarily engaged in extended-term leasing of passenger cars without drivers. These establishments may or may not provide maintenance of the vehicle as part of the lease contract.
- 3. Truck rental, without drivers (SIC 7513 Part)— Establishments primarily engaged in the short-term rental of trucks, truck tractors, or semitrailers without drivers.
- 4. Truck leasing, except finance leasing (SIC 7513 Part) Establishments primarily engaged in extended-term leasing of trucks, truck tractors, or semitrailers without drivers. These establishments may or may not provide maintenance of the vehicle as part of the lease contract.
- Utility trailer and recreational vehicle rental (SIC 7519)—Establishments primarily engaged in the rental (usually short term) of utility and house trailers and recreational vehicles.

Parking lots (SIC 7523)—Establishments primarily engaged in the temporary open air parking of automobiles, usually on an hourly, daily, or monthly basis. Establishments which are a combination of parking lot and structure are classified in SIC 7525. Excluded are municipal parking lots and lots operated by establishments or institutions primarily engaged in other activities, e.g., department stores, hospitals, restaurants. Valet parking is classified in SIC 7299.

Parking structures (SIC 7525)—Establishments primarily engaged in the temporary parking or live storage of automobiles within a structure. Long-time or dead storage of automobiles is not included. Establishments which are a combination of structure and lot are included in this classification. Excluded are municipal parking structures and structures operated by establishments or institutions primarily engaged in other activities, e.g., office buildings, apartment buildings, universities. Valet parking is classified in SIC 7299.

Top and body repair shops (SIC 7531)—Establishments primarily engaged in the repair of automotive tops, bodies, and interiors.

Tire retreading and repair shops (SIC 7534)—Establishments primarily engaged in repairing and retreading automotive tires. Establishments classified here may either retread customers' tires or retread tires for sale or exchange to the user or the trade.

Paint shops (SIC 7535)—Establishments primarily engaged in automotive painting and refinishing.

General automotive repair shops (SIC 7538)—Establishments primarily engaged in the general repair of automotive vehicles. Establishments primarily engaged in the specialized repair of individual engine components, not elsewhere classified, are classified in SIC 7539. Establishments primarily engaged in repair of motorcycles are classified in SIC 7699.

For large geographic areas, data are presented for the following subdivisions of this classification:

- 1. General automotive repair shops, except diesel.
- 2. Diesel repair shops.

Automotive repair shops, n.e.c. (SIC 7539)— Establishments primarily engaged in specialized automotive repair, not elsewhere classified, such as fuel service, brake relining, and exhaust system repair.

For large geographic areas, data are presented for the following subdivisions of this classification:

- Auto electrical and fuel system services—Establishments primarily engaged in providing automotive engine tune-ups and in repairing automotive electrical systems and fuel components, including carburetors.
- 2. Radiator repair Establishments primarily engaged in the repair and cleaning of automotive radiators.
- 3. Glass replacement and repair—Establishments primarily engaged in the repair and replacement of automotive glass.
- 4. Brake, front end, and wheel alignment—Establishments primarily engaged in relining, repairing, and adjusting automotive brakes; wheel alignment; and repairing and installing springs, axles, and shock absorbers.
- 5. Exhaust system services (muffler shops)—Establishments primarily engaged in the installation or

- repair of automotive exhaust systems (mufflers). The sale of the mufflers or tailpipes is considered to be incidental to the installation of these products.
- 6. Transmission repair shops—Establishments primarily engaged in the repair of automotive transmissions. If transmissions are sold and installed, the sale of the transmission is considered incidental to the installation. If the transmissions are repaired on a factory basis, the establishment is classified in manufacturing.
- 7. Other automotive repair shops, n.e.c.—Establishments primarily engaged in specialized automotive repairs, not elsewhere classified, such as frame repair, piston ring service and repair, speedometer repair, heater and air-conditioning repair, etc.

Car washes (SIC 7542)—Establishments primarily engaged in washing cars (custom car wash) or furnishing facilities for the self-service washing of cars and trucks. Waxing and polishing are also classified here.

Other automotive services (SIC 7549)—Establishments primarily engaged in furnishing automotive services, not elsewhere classified, such as lubricating service, towing service, diagnostic service, undercoating service, inspection service, etc.

Miscellaneous Repair Services (SIC Major Group 76)

This group includes establishments primarily engaged in miscellaneous repair services, not elsewhere classified. Repair departments of retail dealers or manufacturers are not included unless operated as separate establishments and reported as such. This group does not include some repair services of which the more important are: automotive repair services, classified in SIC major group 75; garment and shoe repair, classified in major group 72; and computer maintenance and repair services, classified in SIC 7379. Excluded are ship and boat repair, and railroad repair shops which are included in the census of manufactures.

Radio and TV repair shops (SIC 7622)—Establishments primarily engaged in repairing radio and television sets; phonographs, high fidelity (hi-fi) or stereophonic equipment, and tape recorders; in installing and repairing television, amateur and citizens' band antennas; or in installing and servicing radio transmitting and receiving equipment in homes or offices, or in small boats, automobiles, or other vehicles. Establishments primarily engaged in selling radio and television sets are classified in retail trade. Repair departments of radio and television dealers are not included here unless operated and reported as separate establishments.

Refrigeration and air-conditioning repair shops (SiC 7623)—Establishments primarily engaged in servicing and repairing household and commercial electrical refrigerators and air-conditioning and refrigeration equipment.

Establishments primarily engaged in servicing and repairing gas refrigerators are classified in SIC 7699. Establishments primarily engaged in installing refrigeration and air-conditioning systems are classified in construction.

Electrical and electronic repair shops, n.e.c. (SIC 7629)—Establishments primarily engaged in the servicing and repair of electrical and electronic equipment and electrical appliances (washing machines, vacuum cleaners, irons, toasters, etc.), not elsewhere classified. Radio and television repair shops are classified in SIC 7622. Refrigeration repair shops are classified in SIC 7623. Electrical contractors and electrical shops engaged primarily in house wiring are included in construction. Armature rewinding and the repair of electric motors are classified in SIC 7694. Repair of computers and related equipment is classified in SIC 7379.

Watch, clock, and jewelry repair (SIC 763)—Establishments primarily engaged in the repair of watches, clocks, and jewelry.

Reupholstery and furniture repair (SIC 764)—Establishments primarily engaged in furniture reupholstering and repair. Establishments primarily engaged in selling upholstery materials, making slipcovers, draperies, etc., to order, or in upholstering new frames to individual order are classified in retail trade, as are establishments making furniture and cabinet work on a custom basis to individual order.

Welding repair (SIC 7692)—Establishments primarily engaged in repair work by welding. Automotive welding is classified here. Welding in connection with the manufacture of a product is classified as manufacturing. Welding contractors doing welding work on the construction site are classified in construction, SIC 1799.

Armature rewinding shops (SIC 7694)—Establishments primarily engaged in rewinding armatures and rebuilding or repairing electric motors. Establishments classified here may either repair customers' equipment or repair or rebuild for sale or exchange to users or to the trade. Establishments primarily engaged in the repair of electrical appliances are classified in SIC 7629.

Repair shops and related services, n.e.c. (SIC 7699) — Establishments primarily engaged in specialized repair services, not elsewhere classified, such as farm machinery and equipment repair; lawnmower, saw, knife, and tool sharpening and repair; bicycle repair; lock and gun repair; musical instrument repair; and the repair of typewriters and business machines. Repair services which involve primarily electrical or electronic equipment or components are classified in SIC 7629; however, primarily mechanical repair of electrically powered equipment, for example, electric sewing machine repair, is included here.

For large geographic areas, data are presented for the following subdivisions of this classification:

 Farm machinery and equipment repair shops— Establishments primarily engaged in the repair of farm machinery and equipment.

- 2. Lawnmower, saw, knife, tool sharpening and repair—Establishments primarily engaged in sharpening and repairing lawnmowers, saws, knives, and tools.
- Sewer and septic tank cleaning services—Establishments primarily engaged in cleaning or repairing sewers and septic tanks. Establishments which install septic tanks are classified in construction.
- 4. Other repair and related services, n.e.c.—Establishments primarily engaged in specialized repair services, not elsewhere classified, such as aircraft flight instrument repair (except electrical), blacksmith shops, bicycle repair, boiler repair, camera repair, dental instrument repair, furnace and chimney cleaning, gunsmith shops, key duplicating shops, motorcycle repair, musical instrument repair, taxidermists, typewriter repair, umbrella repair, and venetian blind repair.

Motion Pictures (SIC Major Group 78)

This group includes establishments producing and distributing motion pictures, exhibiting motion pictures in commercially operated theaters, and furnishing services to the motion picture industry. The term ''motion pictures'' includes similar productions for television or other media using film, tape, or other means.

Motion picture production, except for TV (SIC 7813) — Establishments primarily engaged in the production of motion pictures for exhibition other than for television. Establishments engaged in both production and distribution are included here.

Motion picture, tape production for TV (SIC 7814)—Establishments primarily engaged in the production of motion pictures and of tapes, including commercials, for television exhibition. Establishments engaged in both production and distribution are included here.

Services allied to motion picture production (SIC 7819)—Establishments primarily engaged in performing services independent of motion picture production, but allied thereto, such as motion picture film processing, editing, and titling. Also included are casting bureaus, wardrobe and studio property rental, rental and repair of cameras and other motion picture equipment, stock footage film libraries, and television tape services (editing, transfers, etc.).

Motion picture film exchanges (SIC 7823)— Establishments primarily engaged in renting films to exhibitors other than in the field of television. Establishments engaged in both distribution and production are included in SIC 7813.

Film or tape distribution for TV (SIC 7824)—Establishments primarily engaged in renting film or tape to exhibitors in the field of television. Establishments engaged in both distribution and production are in SIC 7814.

Services allied to motion picture distribution (SIC 7829)—Establishments primarily engaged in performing auxiliary services to motion picture distribution, such as film delivery service, film purchasing and booking agencies, and film libraries.

Motion picture theaters, except drive-in (SIC 7832)—Commercially operated conventional "four-wall" theaters primarily engaged in the indoor exhibition of motion pictures. Establishments primarily engaged in the commercial exhibition of motion pictures on an itinerant basis with portable projection and sound equipment are included here.

Drive-in motion picture theaters (SIC 7833)— Commercially operated theaters, commonly known as open-air or drive-in, primarily engaged in the outdoor exhibition of motion pictures.

Amusement and Recreation Services, Except Motion Pictures (SIC Major Group 79)

This group includes establishments primarily engaged in providing amusement, recreation, or entertainment on payment of a fee or admission charge, except motion pictures. Gambling businesses, where legal, are also included in this major group; however, combined gambling and lodging facilities with 25 guestrooms or more are classified in SIC 7011.

Dance halls, studios, and schools (SIC 791)—Establishments primarily engaged in operating public dance halls or ballrooms and dance studios and schools. The renting of dance halls or ballrooms to operators is classified as real estate and excluded from this census.

For large geographic areas, data are presented for the following subdivisions of this classification:

- 1. Public dance halls or ballrooms.
- Dance schools, including children's and professional.

Theatrical producers (except motion pictures), bands, orchestras, and entertainers (SIC 792)—This classification includes the subgroups indicated below, shown separately for large geographic areas:

- Producers of live theatrical productions (SIC 7922 Part) – Establishments primarily engaged in presenting live theatrical productions. Theaters which are normally rented to theatrical producers are classified as real estate operations and excluded from this census.
- 2. Producers of radio and TV shows, except tape (SIC 7922 Part)—Establishments primarily engaged in producing shows for presentation on radio, television, in night clubs, etc.
- 3. Artists' and entertainers' managers or agents, concert bureaus, booking agents (SIC 7922 Part)—Establishments primarily engaged in representing performers and producers for a fee or commission.

- 4. Other theatrical services (SIC 7922 Part) Businesses engaged in theatrical services, not elsewhere classified, such as ticket agencies; theatrical, television, and radio employment agencies; theatrical equipment rental and design; lighting; etc.
- 5. Dance groups and artists (SIC 7929 Part)—Companies, groups, and artists primarily engaged in the presentation of ballet; modern, folk, or ethnic dance; and similar dance presentations.
- Symphony orchestras, opera companies, and chamber music organizations (SIC 7929 Part) Symphony orchestras, opera companies, and chamber music organizations (including chamber orchestras) organized for the presentation of their musical specialty.
- 7. Other music and entertainment presentations (SIC 7929 Part) Dance and stage bands, orchestras (except symphony or chamber), combos, quintets, soloists, and similar musical organizations, groups, and artists, as well as other entertainers operating on a contract or fee basis for restaurants, night clubs, radio and television, etc. Also included are promoters of a variety of entertainment.

Billiard and pool establishments (SIC 7932) — Establishments primarily engaged in providing facilities for playing billiards and pool.

Bowling alleys (SIC 7933)—Establishments primarily engaged in providing facilities for bowling.

Professional sports clubs, managers, promoters (SIC 7941)—Operators and promoters of professional and semi-professional athletic clubs, promoters of athletic events, and managers of individual professional athletes. Receipts of such establishments do not include revenue from radio or television broadcasts, from sales of players, from concession operators, or from noncustomer sources. Establishments primarily engaged in renting stadiums and athletic fields to sports promoters and clubs are classified as real estate.

For large geographic areas, data are presented for the following subdivisions of this classification:

- 1. Baseball clubs.
- 2. Football clubs.
- 3. Other professional sports clubs.
- 4. Managers and promoters.

Racing, including track operation (SIC 7948)—Promoters and participants in racing activities, including race track operators, operators of racing stables, jockeys, race horse trainers, and race car owners and operators. Establishments which own race tracks, but do not engage in promotion of racing events, are classified in real estate and are not included in the censuses. Stables and kennels primarily engaged in the breeding or boarding of horses and dogs are classified in agriculture.

For large geographic areas, data are presented for the following subdivisions of this classification:

- 1. Auto race track operation.
- 2. Horse race track operation.
- 3. Dog race track operation.
- 4. Racing stables and racing, n.e.c.

Public golf courses (SIC 7992)—Establishments privately operated and primarily engaged in the operation of golf courses open to the public on a fee basis. Municipally owned and operated golf courses are not included. Membership golf and country clubs are included in SIC 7997. Miniature golf courses and golf driving ranges are classified in SIC 7999.

Coin-operated amusement device operators (SIC 7993)—Establishments primarily engaged in operating coin-operated amusement devices either in their own or in other places of business. Such amusement machines include juke boxes, pinball machines, mechanical games, slot machines (where legal), and similar types of amusement equipment. Amusement arcades or parlors are also included. Establishments primarily engaged in rental of such devices are classified in SIC 7394.

Amusement parks (SIC 7996)—Establishments known as amusement parks, theme parks, kiddie parks, etc., which group together a number of attractions such as mechanical rides, amusement devices, refreshment stands, picnic grounds, etc. Individual ride operators or concessionaires operating within the park are classified in SIC 7999. Carnivals operating without a fixed exhibition site are also classified in SIC 7999. Owners of the grounds who do not operate the amusement park are classified in real estate.

Membership sports and recreation clubs (SIC 7997) — Sports and recreation clubs which maintain facilities restricted to use by members and their guests. Country, golf, tennis, yacht, and swimming clubs are included in this industry. Such establishments are classified here regardless of the proportion of receipts derived from food or liquor sales. Health clubs are classified in SIC 7299. Membership organizations engaged in civic, social, or fraternal activities are classified in SIC 864.

Amusement and recreation services, n.e.c. (SIC 7999)—Establishments primarily engaged in the operation of sports, amusement, and recreation services, not elsewhere classified, such as bathing beaches, swimming pools, riding academies and schools, etc. Membership sports and recreation clubs not open to the general public are classified in SIC 7997.

For large geographic areas, data are presented for the following subdivisions of this classification:

 Concession operators of amusement devices and rides—Concession operators of mechanical rides or of amusement devices in amusement parks, carnivals, circuses, or fairs; or operators of independently operated rides or devices of this type.

- 2. Carnivals and circuses Establishments operating a group of amusement, service, and/or retail units and generally known as carnivals, which do not have any fixed exhibition site; or companies engaged in the operation of circuses having acrobatic and animal shows and individual circus acts. Side shows are included here.
- 3. Fairs—Establishments primarily engaged in arranging and operating the exhibitions and related activities usually associated with county or State fairs. Carnivals and side shows which may be part of the fair, but which are independently owned and operated, are included in the subgroup, "Carnivals and circuses." Other amusement device concessions independently owned and operated are included in the subgroup "Concession operators of amusement devices and rides."
- 4. Commercial museums, art galleries, and botanical and zoological gardens—Museums, art exhibitors, and botanical and zoological gardens which are supported primarily by admission charges. Commercial art galleries or art dealers primarily selling to the general public are classified in retail trade, SIC 5999. Museums, art galleries, and botanical and zoological gardens supported primarily by contributions, grants, etc., are classified in SIC major group 84.
- 5. Roller skating rinks—Establishments primarily engaged in operating rinks for roller skating open to the general public for a fee.
- 6. Ice skating rinks—Establishments primarily engaged in operating rinks for ice skating open to the general public for a fee.
- 7. Other amusement and recreation services, n.e.c.—
 Establishments primarily engaged in the commercial operation of sports, amusement, and recreation services, not elsewhere classified. Included are establishments engaged in instruction for sports or recreation, such as baseball, bridge, golf, judo, karate, skiing, swimming, tennis, etc. It also includes establishments renting articles for amusement and recreation, such as beach chairs and accessories, bicycles, golf carts, small boats and canoes, saddle horses, etc.

Other establishments in this classification include commercially operated athletic clubs or gymnasiums, bathing beaches, domino parlors, gambling establishments (where legal), golf driving ranges, miniature golf, riding academies and stables, shooting galleries, slot-car tracks, ski lifts, day camps, and establishments engaged in the commercial operation of swimming pools open to the general public for a fee. Municipally operated golf courses and swimming pools are excluded from this census. Privately owned tourist attractions, such as natural wonders or manmade exhibits, are included.

Health Services, Except Hospitals (SIC Major Group 80, except 806)

This grouping includes establishments primarily engaged in furnishing medical, surgical, and other health services

to persons. Associations or groups primarily engaged in providing medical or other health services to members are included, but those which only provide insurance covering hospitalization or medical costs are classified in Insurance (major group 63).

Health care facilities were primarily coded based on self-designation. Where multiple levels of care were indicated, but were not apparently separate operations, the facility was generally classified based on the highest level of care provided. Veterinarians are classified in Veterinary services (SIC group 074) and are out of scope. Hospitals (SIC 806) are excluded from the 1982 Census of Service Industries.

Offices of physicians (SIC 801)—Establishments of licensed practitioners having the degree of M.D. or equivalent and engaged in the practice of general or specialized medicine and surgery. Establishments, such as group clinics, in which a group of physicians is associated for the purpose of practicing the profession, are included here. Clinics not owned by physicians are classified in Outpatient care facilities (SIC 808). Osteopathic physicians are classified in SIC 803.

Associations of physicians formed solely for the sharing of expenses (including payroll) and facilities, and not for the purpose of jointly practicing their profession, are also included here. Receipts are not applicable for these associations since their operations are funded by reimbursements from member firms, and not considered operating receipts for medical services provided; neither are such entities tabulated as separate operating establishments. However, their payroll and employment data are included in statistics presented for this category.

Offices of dentists (SIC 802)—Establishments of licensed practitioners having the degree of D.D.S. (or D.D. Sc.) or D.M.D. and engaged in the practice of general or specialized dentistry, including dental surgery. Associations of dentists formed for the sharing of expenses are also included (see SIC 801 for treatment of such associations).

Offices of osteopathic physicians (SIC 803)—Establishments of licensed practitioners having the degree D.O. and engaged in the practice of general or specialized osteopathic medicine.

Offices of chiropractors (SIC 8041)—Establishments of licensed practitioners engaged in the practice of chiropraxis.

Offices of optometrists (SIC 8042)—Establishments of licensed practitioners engaged in the practice of optometry. Establishments where receipts are primarily from the sale of optical goods prescribed as a result of eye examinations performed at another establishment are classified in Miscellaneous retail stores, n.e.c. (SIC 5999).

Offices of health practitioners, n.e.c. (SIC 8049)—Establishments of licensed health practitioners engaged in practice in health fields, not elsewhere classified, such as acupuncturists, chiropodists, midwives, nutritionists, occupational therapists, and psychologists.

Skilled nursing care facilities (SIC 8051)—Establishments primarily engaged in providing care and treatment for patients who require continuous health care with inpatient beds, but not hospital services. These establishments must have an organized medical staff, including physician services, and continuous nursing services. Included here are extended care facilities, as well as other types of continuous nursing care facilities.

Nursing and personal care facilities, n.e.c. (SIC 8059) — Establishments primarily engaged in providing some nursing and health-related personal care with inpatient beds, but not continuous nursing services. These establishments have at least one shift with a licensed or registered nurse to provide routine health care and observation. Included are rest homes, convalescent homes, and other institutions where health care is a major element. Residential facilities, such as homes for the retarded and aged, which provide personal care, but where health care is incidental, are classified in Residential care (SIC 836).

Medical laboratories (SIC 8071)—Establishments primarily engaged in providing professional, analytic, or diagnostic services to the medical profession or to the patient as prescribed by a physician. Laboratories engaged in the manufacture of medical or pharmaceutical products are included in the census of manufactures. Laboratories engaged in medical research are classified in Research and development laboratories (SIC 7391) or Noncommercial educational, scientific, and research organizations (SIC 892).

Dental laboratories (SIC 8072)—Establishments primarily engaged in making dentures and artificial teeth to order for the dental profession. The manufacture of teeth other than to order is classified in manufacturing.

Outpatient care facilities (SIC 808) - Establishments primarily engaged in outpatient care with permanent facilities and with medical services to provide diagnosis, treatment, or both for patients who are ambulatory and do not require inpatient care. Associations or groups formed primarily to provide medical or other health services to their members, and which themselves provide these services, are included. Health care programs which contract out the provision of services are classified in Accident and health insurance (SIC 6321) and are out of scope of the census. Included in this industry are alcoholism treatment clinics, family planning clinics, health maintenance organizations (HMO's), kidney treatment centers, medical clinics (not owned by licensed health practitioners), physical therapy clinics, and rehabilitation centers (medical treatment).

Health and allied services, n.e.c. (SIC 809)—Establishments primarily engaged in rendering health and allied services, n.e.c., such as blood banks, blood donor stations, childbirth preparation classes, medical photography and art, oxygen tent services, and visiting nurse associations. Establishments of registered or practical nurses in independent practice are classified in Offices of health practitioners, n.e.c. (SIC 8049). Ambulance services are classified in Local passenger transportation, n.e.c. (SIC 4119) and are out of scope.

Legal Services (SIC Major Group 81)

This major group includes establishments engaged in offering legal advice or legal services, the head or heads of which are members of the bar. Associations of lawyers formed solely for the sharing of expenses (including payroll) and not for the purpose of jointly practicing their profession are also included. Receipts are not applicable for these associations since their operations are funded by reimbursements from member firms, and not considered operating receipts for legal services provided. Neither are such entities considered separate operating establishments; however, their payroll and employment data are included in statistics presented for this category. Nonprofit legal services (including legal aid societies) are classified here.

Selected Educational Services (SIC's 823, 824, 829)

This grouping includes establishments furnishing formal academic or technical courses, correspondence schools, commercial and trade schools, and libraries. Elementary and secondary schools; colleges, universities, and professional schools; and junior colleges and technical institutes are out of scope of the census.

Libraries and information centers (SIC 823) — Establishments primarily engaged in lending books (free or fixed charge) and disseminating information to the general public, such as circulating libraries and centers for documentation.

Correspondence schools (SIC 8241)—Establishments primarily engaged in furnishing educational courses by mail. Offices maintained by such schools for the sale of correspondence courses are classified as auxiliary establishments and are not included here.

Data processing schools (SIC 8243)—Establishments primarily engaged in offering data processing courses in programming and in computer and peripheral equipment operation, including keypunch operation.

Business and secretarial schools (SIC 8244) — Establishments primarily engaged in offering courses in business machines operation (except data processing), office procedures, and secretarial and stenographic skills.

Vocational schools, except vocational high schools, n.e.c. (SIC 8249)—Establishments primarily engaged in offering specialized trade or commercial courses, not elsewhere classified, but not academic training. This industry includes apprentice training, aviation schools, commercial art schools, and practical nursing schools. Schools for the instruction of beauticians are classified in SIC 723; and barber schools in SIC 724.

Schools and educational services, n.e.c. (SIC 829) — Specialized nondegree granting schools, not elsewhere

classified, such as music schools, drama schools, language schools, and civil service and other short-term examination preparatory schools. Vocational counseling (excluding rehabilitation) is also included here. Educational testing is included in Management, consulting, and public relations services (SIC 7392).

Social Services (SIC Major Group 83)

This major group includes establishments providing social services and rehabilitation services to those persons with social or personal problems requiring special services, and to the handicapped and the disadvantaged. Also included are organizations soliciting funds to be used directly for these and related services, as well as community development and planning agencies.

Individual and family social services (SIC 832)—Establishments primarily engaged in providing one or more of a variety of individual and family social, counseling, welfare, or referral services, including refugee, disaster, and temporary relief services. This industry also includes offices of specialists providing counseling and referral services and settlement houses, neighborhood centers, and senior citizens' centers. Organizations engaged in community improvement, neighborhood development, or social change are classified in Social services, n.e.c. (SIC 839).

Job training and vocational rehabilitation services (SIC 833)—Establishments primarily engaged in providing training and vocational rehabilitation services for the unemployed, the underemployed, the handicapped, and to persons who have a job market disadvantage because of lack of education, job skill or experience, skill obsolescence, or personal characteristics or problems. Included are upgrading and job development services, skill training, world-of-work orientation, and vocational rehabilitation counseling. Also included are establishments primarily engaged in providing work experience for rehabilitees, as well as offices of specialists providing rehabilitation and job counseling.

Child day care services (SIC 835)—Establishments primarily engaged in care of infants or children, or in providing prekindergarten education where medical care or delinquency correction is not a major element. These establishments may or may not have substantial educational programs. Establishments providing babysitting services are classified in Miscellaneous personal services (SIC 7299).

Residential care (SIC 836)—Establishments primarily engaged in the provision of residential social and personal care for children, the aged, and special categories of persons with some limits on ability for self-care, but where medical care is not a major element. Included here are group foster homes; halfway group homes; homes for the retarded, the aged, the deaf, and blind; juvenile correctional homes; and rehabilitation (residential) centers.

Social services, n.e.c. (SIC 839)—Establishments primarily engaged in providing social services, not elsewhere classified, including community improvement, social change, and neighborhood development. Also included are organizations primarily engaged in soliciting contributions on their own account and administering appropriations and allocating funds among other agencies engaged in social welfare services; establishments primarily engaged in the prevention of criminal or antisocial behavior; and regional planning agencies. Establishments which raise funds on a fee basis are classified in Business services, n.e.c. (SIC 7399). Civic, social, fraternal and political organizations are included in Major Group 86, Membership Organizations.

Philanthropic trusts and foundations are out of scope and classified in Major Group 67, Holding and Other Investment Offices, unless they are actually engaged in providing social welfare services.

Noncommercial Museums, Art Galleries, and Botanical and Zoological Gardens (SIC Major Group 84)

This major group includes museums, art galleries, and botanical and zoological gardens, which are not operated commercially. Funding of these establishments is not primarily from admission charges. These establishments are of historical, educational, or cultural interest.

Noncommercial museums and art galleries (SIC 8411)—Establishments primarily engaged in noncommercial operation of museums and art galleries. Historical, cultural, and educational societies whose functions are primarily providing attractions for the public (funded primarily through contributions and grants) are included here. Establishments primarily operating museums and art galleries commercially (funded primarily from admissions) are included in Amusement and recreation services, n.e.c. (SIC 7999). Art galleries or art dealers primarily selling to the general public are classified in retail trade.

Noncommercial arboreta, botanical and zoological gardens (SIC 8421)—Establishments primarily engaged in the noncommercial operation of arboreta and botanical and zoological gardens. Establishments primarily operating commercial exhibits (funded primarily from admissions) are included in Amusement and recreation services, n.e.c. (SIC 7999).

Selected Membership Organizations (SIC's 861, 862, 864, 869)

This grouping includes organizations operating on a membership basis for the promotion of the interests of the members. Also included are organizations which are not operated on a membership basis, but for the promotion of the interests of a constituency or group of supporters. This grouping does not include establishments operated by membership organizations which are elsewhere classified, such as hotels open to the general public, golf and country clubs, fraternity and sorority houses, and credit unions.

Establishments of religious organizations operated for worship or for promotion of religious activities, such as churches, convents, religion schools and missions, are classified in Religious organizations (SIC 866) and are out of scope of the census. Also excluded are Labor unions and similar labor organizations (SIC 863) and Political organizations (SIC 865).

Business associations (SIC 861) — Membership organizations engaged in promoting business interests of their members, such as better business bureaus, boards of trade, chambers of commerce, industrial standards committees, merchants associations, real estate boards, and trade associations. Farmers' cooperative marketing associations are classified in wholesale trade. Security and commodity exchanges are classified in SIC 623 and are out of scope. Civic and social businessmen's clubs are included in Civic, social, and fraternal organizations (SIC 864).

Professional membership organizations (SIC 862)—Membership organizations of professional persons for the advancement of the interests of their profession, such as bar associations, engineering associations, and scientific membership organizations.

Civic, social, and fraternal associations (SIC 864) — Membership organizations engaged in civic, social, or fraternal activities, such as alumni associations, citizens' associations, fraternities, scout organizations, singing societies, university clubs, veterans' organizations, youth associations, consumer education and public advocacy groups (except organizations primarily engaged in research). Bars and restaurants owned and operated by organizations, for members and guests only, are also classified here. Hotels and lodging houses operated by organizations for members and their guests, including fraternity and sorority houses, are classified in Organization hotels and lodging houses, on membership basis (SIC 704). Membership sports and recreation clubs are classified in SIC 7997.

Membership organizations, n.e.c. (SIC 869) — Membership organizations, not elsewhere classified, such as athletic regulatory associations, automobile owners' associations, farm bureaus, historical clubs, and humane societies.

Miscellaneous Services (SIC Major Group 89)

This major group includes establishments engaged in performing services, not elsewhere classified, such as those rendered by engineers, architects, surveyors, accountants, artists, lecturers, and writers, and establishments primarily engaged in noncommercial educational, scientific, and other general welfare research activities.

Engineering, architectural, and surveying services (SIC 891)—Establishments primarily performing professional services in the fields of architecture, engineering, and land

surveying. Graphic arts and related design are classified in SIC 7333; drafting services, in SIC 7399; systems engineering or design (not computer related), in SIC 7392; and computer related systems engineering or design, in SIC 7372. Establishments primarily engaged in construction contracting are classified in construction. Landscape architects are classified in agricultural services.

For large geographic areas, data are presented for the following subdivisions of this classification:

- 1. Architectural services.
- 2. Engineering services.
- 3. Surveying services.

Noncommercial educational, scientific, and research organizations (SIC 892)—Establishments primarily engaged in noncommercial research into and dissemination of information for public health, education, or general welfare, such as archaeological expeditions, educational research, medical research, and research institutes. Establishments included here operate primarily on funds from endowments, contributions, and grants. Establishments primarily engaged in physical research on a contract or fee (commercial) basis are included in Research and development laboratories (SIC 7391), and those primarily engaged in nonphysical research on a commercial basis are included in Management, consulting, and public relations services (SIC 7392).

Accounting, auditing, and bookkeeping services (SIC 893)—Establishments primarily engaged in furnishing accounting, auditing, or bookkeeping services. Such establishments may, as part of providing such service, use

data processing and tabulation techniques, although those techniques do not qualify as primary activities. Establishments primarily providing income tax preparation services for individuals without accounting, auditing, and bookkeeping services are classified in Miscellaneous personal services (SIC 7299).

Services, n.e.c. (SIC 899) - Establishments primarily providing services, not elsewhere classified, such as artists (excluding commercial and medical artists), authors, scientific consultants (working on their own account), inventors, lecturers, music arrangers, newspaper columnists, radio commentators, song writers, weather forecasters, and writers. Establishments primarily providing commercial art services are classified in Commercial photography, art, and graphics (SIC 7333); writers of advertising copy who also place advertising with the media are classified in Advertising agencies (SIC 7311); business and management consultants are classified in Management, consulting and public relations services (SIC 7392), engineering consultants in Engineering, architectural, and surveying services (SIC 891); computer consulting in Computer related services, n.e.c. (SIC 7379); and advertising consulting in Advertising agencies (SIC 7311).

There is evidence that among small employer establishments (for which kind-of-business information is obtained from administrative records), many service establishments are classified incorrectly in this industry because there is insufficient information to determine the correct kind-of-business classification. Therefore, the published data probably overstate the number of establishments and level of activity for this category.



APPENDIX B. **General Questions**



U.S. DEPARTMENT OF COMMERCE **BUREAU OF THE CENSUS**

1982 CENSUS OF SERVICE INDUSTRIES

OF THE CHANGE	
law (title 13, U report to the Ce be seen only by be used only for	conse to this inquiry is required by .S. Code). By the same law, your nsus Bureau is confidential. It may a sworn Census employees and may statistical purposes. The law also copies retained in your files are in process.
Please complete this form, and RETURN TO	BUREAU OF THE CENSUS 1201 East Tenth Street Jeffersonville, Indiana 47134

DUE DATE: FEBRUARY 15, 1983

If you cannot file by the due date, a time extens request should be sent to the above address; ple include your 11-digit Census File Number (CFN).

Note - Please read the occompany instructions before onsweri the questions.

The state of the s			O.M.B. APPROVAL NO 060	7-0383	EXPIRE	5 11/1
TICE — Response to this inquiry is required by (title 13, U.S. Code). By the same law, your ort to the Census Bureau is confidential. It may seen only by sworn Census employees and may		pertaining to this report s Census File Number (Employer Identif			
used only for statistical purposes. The law also vides that copies retained in your files are une from legal process.	Г				\neg	
BUREAU OF THE CENSUS in and CURN TO BUREAU OF THE CENSUS 1201 East Tenth Street Jeffersonville, Indiana 47134						
EDATE: FEBRUARY 15, 1983						
ou cannot file by the due date, a time extension lest should be sent to the above address; please ude your 11-digit Census File Number (CFN).						
ote — Please read the occompanying instructions before onswering the questions.	L					
	Please correct error	rs in name, address, and	ZIP -ode. ENTER street and	d numbe	r if not s	hown.
em 1 - EMPLOYER IDENTIFICATION NUMBER			ZATIONAL STATUS			
s the Employer Identification (EI) Number shown in s that used for this establishment on its latest 198 warterly Federal Tax Return, Treasury Form 941?		Mark (X) the ONE establishment dur	box which best describes this ng 1982.			
094 1 YES 2 NO - Enter current El No.		2 Part		orporati ther — S		
em 2 - PHYSICAL LOCATION OF ESTABLISHME	ENT	Item 5 - TAX ST/				
Answer items a, b, c, and d OTE: P.O. boxes or rural routes are not physical	locations.		hment operated on a not-for-pr	ofit bas	ıs?	
\$ame as shown in mailing label. If different		00S 1 YES			P to iten	n 6
NUMBER AND STREET			of the income of this establish deral income taxes under sect venue Code?			
CITY TOWN VILLAGE ETC STATE Z	IP CODE	004 1 TYES	2 🔲 N	0		
Is this establishment physically located inside the	he legal houndaries	doll	ue figures may be reported in ars or rounded to thousands.	Mil- lions	Thou- sands	Dol- lars
of the city, town, village, etc.?	ne regar boundaries	DOLLAR Exa	mple: If a figure	1	126	(000
095 1 YES 2 NO 3 No legal boundar	ies 4 🗀 Don't know	CICHECO	1,125,628, ort either Acceptable	1	125	628
		Item 6 - DOLLAR		Mil.	Thou.	Dol
Type of municipality where physically located oscillation of borough township	3 ☐ Other or don't know	If the answer to ite	em 5b was ''YES,'' skip e, complete part a and	010	1 1	
Name of county where physically located	don't know	a. OPERATING RI establishments			1 1	
	Number of months	b. REVENUE and establishments (1) REVENUE i	EXPENSES of tax-exempt	010		
firm or organization actively operate this establishment?				0 40		
. Mark (X) the ONE box which best describes this establishment at the end of 1982.			n 1982 (Including payroll)	Mil.	Thou.	Do1.
001 1 In operation 2 Temporarily or seasonally inactive	Figures only Month Day Year	a. Payroll in 1982 (1) Total ANNU		030	1 1	501.
3 ☐ Ceased operation — Give date → 4 ☐ Sold or leased to another		(2) FIRST QUAI	RTER payroll	031	1 1	
operator - Give date at right		b. Employment in 1			Number	
NAME OF NEW OWNER OR OPERATOR		Number of paid period including		032	. rumber	
NUMBER AND STREET			BUSINESS OR ACTIVITY			
	IP COOE	Mark (X) the ONE	oox which best describes the a establishment's MAJOR portion	nctivity n of rec	that	
JATE 2	6002		ropriata to individual f	orm)		

PENALTY FOR FAILURE TO REPORT

(Items 9 through 15 (where applicable) vary by form and contain questions on data such as sources of receipts, hotel rooms, laundry equipment, exported services, theater capacity, and personnel and payroll by type.)

The following items represent the last three items (although item numbers vary) used on all forms.

N	OTE		tem 13 only if y port form, begin		Number (CFN), show	n in the ad	dress label			
	tem 13 - OWNER	SHIP, CONT	ROL, AND LOCATI	IONS OF OPERATION						
a	a. Is this establis owned or contro another entity?		097 1 YES		DR CONTROLLING ENTI	TY NAME, A		ZIP CO	DE.	
b	o. Does this estate own or control entity or entitie	any other	098 1 YES		R CDNTROLLEO ENTIT	EI No. (9		P COOE		
ć	at the end of 19	982? ———— e, provide the	physical location	address and other inf	in the address label (or a		•	07		nber
	Continue with			a separate sheet) if	necessary.		1982	Mil.	Thou	. Doi.
							Receipts or revenue	081		
1	KIIID-OF-BUSI	NESS OESCR	IIPTION		***		Annual payroll	082		
							Census use	088		
	NAME, AODRE	SS, ANO ZIP	CODE				1982	Mil.	Thou	. Dol.
							Receipts or revenue	081		
2	KIND-OF-BUSI	NESS OESCR	RIPTION				Annual payroli	082		
							Census use	088		
	Item 15 - CERTI	FICATION -	This report is subs	stantially accurate and	may be essential in under the second of the	cordance with	ur reported data	_		
Name	e of person to cor		g this report - Prin		Period covered by this report ->			то:	Mo.	Year
Tele	phone	Area code	Number	Extension	Signature of authorized	person		Date		

APPENDIX C.

Kind-of-Business Titles and Reporting-Form Numbers

Listed below are service industries kind-of-business titles and their corresponding reporting-form numbers. Requests for copies of any of these forms, including the inquiries used to classify establishments by kind of business, should be directed to the Business Division, Bureau of the Gensus, Washington, D.G. 20233.

SIC code	Títle	Reporting form CB-	SIG code	Title	Reporting form GB-
70	HOTELS, ROOMING HOUSES, CAMPS, AND OTHER LODGING PLACES		73	BUSINESS SERVIGESGon.	
			7392 pt.	Management and administrative services	7306
7011 pt.	Hotels, 25 guestrooms or more	7001	7392 pt.	Public relations services	7306
7011 pt.	Hotels, less than 25 guestrooms	7001	7392 pt.	Management consulting services	7306
7011 pt. 7011 pt.	Motels, tourist courts	7001 700 1	7392 pt. 7392 pt.	Economic and sociological research	7306 7306
702	Rooming and boarding houses	7002	7393 pt.	Detective agencies and guard services	7308
7032	Sporting and recreational camps	7002	7393 pt.	Armored car services	7308
7033 704	Trailering parks and camp sites for transients Organization hotels and lodging houses, on	7002	7393 pt.	Burglar and fire alarm systems	7308
	membership basis	7002	7394 pt.	Equipment rental	7307
			7394 pt.	Equipment leasing, except finance leasing	7307
72	PERSONAL SERVIGES		7394 pt.	Leasing and rental of heavy construction	
	TENOVALE OFFICE		720/	equipment without operators	7307
7211	Power laundries, family and commercial	7201	7394 pt.	Rental of heavy construction equipment with	7207
7212	Garment pressing and agents for laundries and	7001		operators	7307
7213	dry cleaners	7201	7395	Photofinishing laboratories	7302
7214	Linen supply Diaper service	7201 7201	7395	Photofinishing laboratories Trading stamp services (sales offices)	7303 7308
7215 pt.	Coin-operated laundries and dry-cleaning stores	7201	7397	Testing laboratories and facilities	7305
7215 pt.	Goin-operated laundry machine routes	7 20 1	7399 pt.	Sign painting shops	7308
7216	Dry-cleaning plants, except rug cleaning	7201	7399 pt.	Interior designing	7308
7217	Carpet and upholstery cleaning	7201	7399 pt.	Telephone answering services	7308
7218 7219	Industrial launderers	7201	7399 pt.	Water softening services	7308
/219	Laundry and garment services, n.e.c	7201	7399 pt. 7399 pt.	Packaging and labeling services	7308 7308
722	Photographic studios, portrait	7303	, , , , , , , , ,	interest partitions delivered in the contract of the contract	,500
723	Beauty shops	7203			
724	Barber shops	7203	75	AUTOMOTIVE REPAIR, SERVIGES, AND GARAGES	
725	Shoe repair, shoe shine, and hat-cleaning shops	7203	7510 -	Parameter and the second secon	7501
726 729 pt.	Funeral service and crematories	7202 7203	7512 pt. 7512 pt.	Passenger car rental, without drivers Passenger car leasing, except finance leasing	7501 7501
729 pt.	Tax preparation services	7203	7513 pt.	Truck rental, without drivers	7501
729 pt.	Other personal services, n.e.c	7203	7513 pt. 7519	Truck leasing, except finance leasing	7501 7501
73	BUSINESS SERVIGES		7523	Parking lots	7502
7311		7301	7525	Parking structures	7502
7312	Advertising agencies Outdoor advertising services	7301	7531	Top and body repair shops	7503
7313	Radio, TV, publishers' advertising representatives.	7301	7534	Tire retreading and repair shops	7503
7319	Advertising, n.e.c	7301	7535	Paint shops	7503
			7538 pt.	General automotive repair shops, except diesel	7503
732 pt.	Adjustment and collection agencies	7302 7302	7538 pt.	Diesel repair shops	7503 7503
732 pt. 732 pt.	Mercantile reporting agencies	7302	7539 pt. 7539 pt.	Auto electrical and fuel system services	7503
, 52 pc.	Consumer Steams Topozonia agenta		7539 pt.	Glass replacement and repair	7503
7331	Direct mail advertising services	7308	7539 pt.	Brake, front end, and wheel alignment	7503
7332	Blueprinting and photocopying services	7308	7539 pt.	Exhaust system services (muffler shops)	7503
7333 pt.	Gommercial photography	7303	7539 pt. 7539 pt.	Transmission repair shops	7503 7503
7333 pt.	Commercial art	7303	7559 pc.	Other automotive repair shops, n.e.c	7503
7333 pt.	Graphic arts and related design and commercial	7202	7542	Gar washes	7503
7339	photography, n.e.c	7303	7549	Other automotive services	7503
	services, n.e.c	7308	76	MISGELLANEOUS REPAIR SERVIGES	
7341	Window cleaning	7308		TO STATE OF THE PARTY OF THE PA	
7342	Disinfecting and exterminating services	7308	7622	Radio and TV repair shops	7600
7349	Cleaning and maintenance services, n.e.c	7308	7623	Refrigeration and air-conditioning repair	
735	News syndicates	7308 7308	7629	shops Electrical and electronic repair shops, n.e.c	7600
7361 7362 pt.	Employment agencies	7308	7629	Watch, clock, and jewelry repair	7600 7600
7362 pt.	Help supply, except office workers	7308	764	Reupholstery and furniture repair	7600
7369	Facilities management services	7308			, 550
			7692	Welding repair	7600
7372	Gomputer programming and other software services	7304	7694	Armature rewinding shops	7600
7374 pt.	Data processing services, except facilities	7201	7699 pt.	Farm machinery and equipment repair shops	7600
737/	management	7304 7304	7699 pt.	Lawnmower, saw, knife, tool sharpening and repair.	7600
7374 pt. 7379	Computer related services, n.e.c	7304	7699 pt.	Sewer and septic tank cleaning services	7600
		,,,,,,	7699 pt.	Other repair and related services, n.e.c	7600

SIC code	Títle	Reporting form CB-	SIC code	Title	Reporting form CB-
78	MOTION PICTURES		80	HEALTH SERVICES, EXCEPT HOSPITALSCon.	
7813	Motion picture production, except for TV	7801	8051	Skilled nursing care facilities	8004
7814	Motion picture, tape production for TV	7801	8059	Nursing and personal care facilities, n.e.c	8004
7819	Services allied to motion picture production	7802	8071	Medical laboratories	8003
7823	Motion picture film exchanges	7801	8072	Dental laboratories	8003
7824	Film or tape distribution for TV	7801	808	Outpatient care facilities	8004
7829	Services allied to motion picture distribution	7802	809	Health and allied services, n.e.c	8004
7832	Motion picture theaters, except drive-in	7803			
7833	Drive-in motion picture theaters	7803	81	LEGAL SERVICES	
79	AMUSEMENT AND RECREATION SERVICES, EXCEPT		81 pt.	Offices of lawyers	8100
	MOTION PICTURES		81 pt.	Legal aid societies and similar legal services	8100
791 pt. 791 pt.	Public dance halls or ballrooms Dance schools, including children's and	7905	823, 4, 9	SELECTED EDUCATIONAL SERVICES	
yor pt.	professionals'	7905	023, 4, 9	SERVICES	
7922 pt.	Producers of live theatrical productions	7901	823	Libraries and information centers	8200
7922 pt.	Producers of radio and TV shows, except tape	7901	8241	Correspondence schools	8200
7922 pt.	Artists' and entertainers' managers or		8243	Data processing schools	8 200
	agents, concert bureaus, booking agents	7901	8244	Business and secretarial schools	8 200
7922 pt.	Other theatrical services	7901	8249	Vocational schools, except vocational high	
7929 pt.	Dance groups and artists	7901		schools, n.e.c	8 200
7929 pt.	Symphony orchestras, opera companies, and chamber music organizations	7901	829	Schools and educational services, n.e.c	8200
7929 pt.	Other music and entertainment presentations	7901	83	SOCIAL SERVICES	
7932	Billiard and pool establishments	7902			
7933	Bowling alleys	7902	832	Individual and family social services	8300
7941 pt.	Baseball clubs	7902	833	Job training and vocational rehabilitation	0200
7941 pt.	Football clubs	7902	835	servicesChild day care services	8300 8300
7941 pt.	Other professional sports clubs	7902	836	Residential care	8300
7941 pt.	Managers and promoters	7902	839	Social services, n.e.c	8300
7948 pt.	Auto racetrack operation	7902	037	Jocial Services, mercurical se	8300
7948 pt.	Horse racetrack operation	7902			
7948 pt. 7948 pt.	Dog racetrack operation	7902 7902	84	NONCOMMERCIAL MUSEUMS, ART GALLERIES, AND BOTANICAL AND ZOOLOGICAL GARDENS	
7992	Public golf courses	7905	8411	Noncommercial museums and art galleries	7904
7993	Coin-operated amusement device operators	7905	8421	Noncommercial arboreta, botanical, and	7 904
7996	Amusement parks	7902	0-122	zoological gardens	7904
7997	Membership sports and recreation clubs	7903		555265-552	,,,,,
7999 pt.	Concession operators of amusement devices, rides	7905	86	SELECTED MEMBERSHIP ORGANIZATIONS	
7999 pt.	Carnivals and circuses	7905	, ,	DESCRIPTION OF THE PROPERTY OF	
7999 pt.	Fairs	7905	861	Business associations	8600
7999 pt.	Commercial museums, art galleries, and		862	Professional membership organizations	8600
7000	botanical and zoological gardens	7904	864	Civic, social, and fraternal associations	8600
7999 pt. 7999 pt.	Roller skating rinks	7905 7905	869	Membership organizations, n.e.c	8600
7999 pt.	Ice skating rinks	7905			
80	HEALTH SERVICES, EXCEPT HOSPITALS		89	MISCELLANEOUS SERVICES	
			891 pt.	Architectural services	8901
801	Offices of physicians	8001	891 pt.	Engineering services	8901
802	Offices of dentists	8002	891 pt.	Surveying services	8901
303	Offices of osteopathic physicians	8001	892	Noncommercial educational, scientific, and	
8041	Offices of chiropractors	8001		research organizations	7305
8042	Offices of optometrists	8001	893	Accounting, auditing, and bookkeeping services	8902
8049	Offices of health practitioners, n.e.c	8001	899	Services, n.e.c	8902


APPENDIX D. Standard Metropolitan Statistical Areas

[Titles and definitions shown for SMSA's are those established by the Office of Management and Budget, as of January 1982]

Standard Metropolitan Statistical Areas

SMSA and definition	SMSA and definition
Charleston, W. Va. Kanawha County, W. Va. Putnam County, W. Va.	Parkersburg-Marletta, W. VaOhio Washington County, Ohio Wirt County, W. Va. Wood County, W. Va.
Cumberland, MdW. Va.¹ Allegany County, Md. Mineral County, W. Va. Huntington-Ashland, W. VaKyOhlo	Steubenville-Welrton, Ohlo-W. Va. Jefferson County, Ohlo Brooke County, W. Va. Hancock County, W. Va.
Boyd County, Ky. Greenup County, Ky. Lawrence County, Ohio Cabell County, W. Va. Wayne County, W. Va.	Wheeling, W. VaOhio Belmont County, Ohio Marshall County, W. Va. Ohio County, W. Va.

'New SMSA since 1977 Economic Censuses.



APPENDIX E.

Percent of Receipts/Revenue Based on Administrative Records and Estimation for the State: 1982

Table E-1. Firms Subject to Federal Income Tax

[includes only establishments with payroll. For meaning of abbreviations and symbols, and for more information on reliability of data, see introductory text]

'a ₇		Percent of receipts‡-				Percent of receipts	
SIC code	Kind of business or operation	From administra- tive records ¹	Estimated ²	SIC code	Kind of business or operation	From administra- tive records ¹	Estimated ²
0	Total	1	1	75	Automotive repair, services, and garages	2	1
70	Hotels, motels, and other lodging places	0	0	751	Automotive rental and leasing, without drivers	0	1
7011 7011 pt. 7011 pt. 7011 pt.	Hotels, motor hotels, and motels	0	0 0 0 2	752 7523 7525	Automobile parking Parking lots Parking structures	1 01	3 4 2
7011 pt. 7011 pt. 7011 pt. 7011 pt.	Motels, motor hotels, and tourist courts	1	1 1 0	753 7538 7538 pt.	Automotive repair shops General automotive repair shops General automotive repair shops, except diesel	2 2 2	1 1 1
702, 3, 4 703 702, 4	Other lodging places	1 0 5	3 3 3	7538 pt. 7531	Diesel repair shops Top and body repair shops	3	1
72	Personal services	1 0	1	7534, 5, 9 7534 7535 7539 pt.	Other automotive repair shops	1 1	0 0 1
721 7215 721 ex. 7215	Laundry, cleaning, and garment services	1 0	2	7539 pt. 7539 pt. 7539 pt.	Radiator repair	4	1 C
7211 7216 Other 721 7212	Power laundries, family and commercial* Dry-cleaning plants, except rug cleaning* Laundry and cleaning services, n.e.c.* Garment pressing and agents for laundries		1 2 0	7539 pt. 7539 pt. 7539 pt. 7539 pt.	Brake, front end, and wheel alignment	2	5 1 0
7213 7217 7218	and dry cleaners Linen supply* Carpet and upholstery cleaning Industrial launderers*	(D) 0 2 0	(D) 0 0	754 7542 7549	Automotive services, except repair Car washes Other automotive services	3	2 1 2
7214, 9	Other laundry, garment services, including diaper*	(D)	(D)	76	Miscellaneous repair services	1	1
722 723, 4 723	Photographic studios, portrait	1 3 3	1 1 2	762 7622 7623, 9 7623	Electrical and electronic repair shops	1 2 2	0 0 0
724	Barber shops	4	0	7629	Electrical and electronic repair shops, n.e.c.	2	0
725 726	Shoe repair, shoe shine, and hat-cleaning shops Funeral service and crematories	1	0	764	Reupholstery and furniture repair		2
729 7 3	Miscellaneous personal services Business services	1	1	763, 9 763 769 7692	Other repair shops and related services Watch, clock, and jewelry repair Miscellaneous repair and related services Welding repair	2	1 0 1 2
731 7311 7312 7313	Advertising Advertising agencies Outdoor advertising services Radio, TV, publishers' advertising	1	3 (D) 5	7694 7699 78, 7 9	Armature rewinding shops Repair shops and related services, n.e.c Amusement and recreation services, including	0 2	0 1
7319	representativesAdvertising, n.e.c	(D) (D)	(D) (D)		motion pictures	1	0
734 7341 7342 7349	Services to dwellings and other buildings	1 1 1	1 5 0	781, 2 783 7832 7833	Motion picture production, distribution, and services_ Motion picture theaters Motion picture theaters, except drive-in	0	0
737 737 7372	Computer and data processing services Computer programming and other software	0	0	792 7922	Producers, orchestras, and entertainers Theatrical producers (except motion picture) and	0	0
7374 73 7 9	Services Data processing services Computer related services, n.e.c.	3 0 0	2 0 0	7929	miscellaneous theatrical services Bands, orchestras, actors, and other entertainers and entertainment groups	(D) (D)	(D) (D)
7392 73 94	Management, consulting, and public relations services Equipment rental and leasing services	4	1 0	793 7932 7933	Bowling alleys and billiards and pool establishments	2 5 1	0 2 0
Other 73 (* 732 7331 7332 7333 7339	Other business services Credit reporting, collection agencies Direct mail advertising services Blueprinting and photocopying services Commercial photography, art, and graphics Stenographic services; and reproduction services, n.e.c.	1 (D) 6 2	1 (D) 3 2	79 ex. 792, 3 794 7941 7948	Commercial sports and other amusement and recreation services	(D) (D) (D)	1 (D) (D) (D)
736	Personnel supply services	1	1	79 ex. 792,	Other amusement and recreation services	(D)	(D)
7361 7362 7369	Employment agencies Help supply services Facilities management services			3, 4 791 7992 7993	Dance halls, studios, and schools Public golf courses Coin-operated amusement device operators	(D) 0	2 (D) 1
7391 7397 7393 7395	Research and development laboratories Testing laboratories and facilities Detective agencies and protective services Photofinishing laboratories*	0	7 0 0 (D)	7996 7997 7999	Amusement parks Membership sports and recreation clubs Amusement and recreation services, n.e.c	(D) 1	(D) 2
7399 pt. 7399 pt. 7399 pt. 7399 pt. 735, 7396, 7399 pt.	Photofinishing laboratories* Sign painting shops Interior designing Telephone answering services Other business services, n.e.c.	2	1 1 1	7999 pt. 7999 pt. 7999 pt.	Concession operators of amusement devices, rides Carnivals, circuses, and fairs Other commercial recreation and amusements	(D) (D)	(D) (D)

See footnotes at end of table.

Table E-1. Firms Subject to Federal Income Tax-Con.

[includes only establishments with payroll. For meaning of abbreviations and symbols, and for more information on reliability of data, see introductory text]

		Percent of receipts‡—				Percent of receipts‡-	
SIC code Kind of business or operation	From administra- tive records ¹	Estimated ²	SIC code	Kind of business or operation	From administra- tive records ¹	Estimated ²	
80, ex. 806	Health services, except hospitals	1	1	823, 4, 9	Selected educational services	0	1
801 802 803 8041 8042	Offices of physicians Offices of dentists Offices of osteopathic physicians Offices of chiropractors Offices of optometrists Nursing and personal care facilities	2 1 1 2 1	1 1 0 1 0	823 824 829 891 891 pt. 891 pt. 891 pt.	Libraries and information centers Correspondence schools and vocational schools Schools and educational services, n.e.c. Engineering, architectural, and surveying services Architectural services Engineering services Surveying services	0 0 2 1 2 0 1	0 0 3 1 1 1
8049, 807, 8, 9 807 8071 8072 8049, 808,	Other health services Medical and dental laboratories Medical laboratories Dental laboratories Other health services, n.e.c.	0 0 1 2	0 1 0 1	893 83, 892, 9 83 835	Accounting, auditing, and bookkeeping services	2 1 0	1 3
81	Legal services	2	1	8 3 2, 3 , 6, 9 892, 9	Child day care services Other social services Other services	0 2	3

[‡] Coverage symbols: 0—Less than 10 percent; 1—10 to 19 percent; 2—20 to 29 percent; 3—30 to 39 percent; 4—40 to 49 percent; 5—50 to 59 percent; 6—60 to 69 percent; 7—70 to 79 percent; 8—80 to 89 percent; 9—90 percent or more.

Table E-2. Firms Exempt From Federal Income Tax

[includes only establishments with payroll. For meaning of abbreviations and symbols, and for more information on reliability of data, see introductory text]

		Percent of re	evenue‡-			Percent of revenue‡-	
adminis	From administrative records1	Estimated ²	SIC code	Kind of business or operation	From administra- tive records1	Estimated	
	Total	1	1	805, 8, 9	Selected health services	0	
7011 pt., 7032, 704	Hotels, camps, and membership lodging	0	0	805 8051 8059	Nursing and personal care facilities Skilled nursing care facilities Nursing and personal care facilities, n.e.c.	0	
7011 pt.	Hotels	(D)	(D)	808	Outpatient care facilities		
70 3 2 704	Sporting and recreational camps	(D)	(D)	809	Health and allied services, n.e.c.	ŏ	Ċ
	membership basis	0	1	81	Legal aid societies and similar legal services	0	
739 1, 2, 7	Research, testing, and consulting services	(D)	(D)	823, 4, 9	Selected educational services	0	
7391	Research and development laboratories	(D)	(D)	823	Libraries and information centers	0	
7392	Management, consulting, and public relations			824	Correspondence schools and vocational schools	Ō	
7397	Management, consulting, and public relations services Testing laboratories and facilities	0	0	8241, 9 8243, 4	Correspondence and vocational schools, except vocational high schools, n.e.c	0	
792, 7997,	Selected amusement, recreation, and related				schools	0	
7999 pt., 84	services	2	0	020	Schools and educational services, n.e.c.	0	1
792	Producers, orchestras, and entertainers	0		83	Social services	0	
7922	Theatrical producers (except motion picture) and		'	835	Child day care services	0	
	miscellaneous theatrical services	0	0	832, 3, 6, 9	Child day care servicesOther social services	Ŏ	l
7929	Bands, orchestras, actors, and other entertainers			832	Individual and family social services	. 1	l
	and entertainment groups	0	3	833	Job training and vocational rehabilitation services.	0	1
7999 pt.,	Museums art colleges and betagical and replacies			836 839	Residential care	1	
7999 pt.,	Museums, art galleries, and botanical and zoological gardens	1	0		Social services, n.e.c	U	
7999 pt.	Commercial museums, art galleries, and botanical		1	861, 2, 4, 9	Selected membership organizations	2	
84	and zoological gardensNoncommercial museums, art galleries, and			861	Business associations	3	
	botanical and zoological gardens	0	0		Civic, social, and fraternal associations	1	
8411	Noncommercial museums and art galleries	0	0		Other membership organizations	2	
8421	Noncommercial arboreta, botanical and zoological gardens	o	0	862 869	Professional membership organizations Membership organizations, n.e.c	3	
7997	Membership sports and recreation clubs		0	892	Noncommercial educational, scientific, and		
7999 pt.	Fairs	0	0		research organizations	(D)	(D

[‡] Coverage symbols: 0—Less than 10 percent; 1—10 to 19 percent; 2—20 to 29 percent; 3—30 to 39 percent; 4—40 to 49 percent; 5—50 to 59 percent; 6—60 to 69 percent; 7—70 to 79 percent; 8—80 to 89 percent; 9—90 percent or more.

¹Includes receipts information obtained from administrative records of other Federal agencies. ²Includes receipts information which was imputed based on historic company ratios or administrative records, or on industry averages.

¹Includes revenue information obtained from administrative records of other Federal agencies. ²Includes revenue information which was imputed based on historic company ratios or administrative records, or on industry averages.

APPENDIX F. Geographic Notes

Huntington is in Cabell and Wayne Counties.


Montgomery is in Fayette and Kanawha Counties.

Nitro is in Kanawha and Putnam Counties.

Paden City is in Tyler and Wetzel Counties.

Welrton is in Brooke and Hancock Counties.


Wheeling is in Marshall and Ohio Counties.



REFERENCE MATERIALS • ORDER FORMS • PUBLICATION CORRECTIONS

PI	lease send me the items marked ((X) below.	
	Corrections (if there are any) fo	or this publication — Service Industries ,	West Virginia, SC82-A-49
	you should complete this address shown below to r	ifferent reports from the 1982 Economi form from each of the reports and retur receive publication corrections. However wing on only one of the forms.	rn it to the
	Guide to the 1982 Economic C	ensuses and Related Statistics	
		ent—A monthly notice of all products re rious month—useful primarily to person etc., in the future.	
Pı	ublication announcements and or	rder forms — Mark (X) subjects in which	h you are interested.
	Retail Trade	Economic Censuses of	Governments
	☐ Wholesale Trade	Outlying Areas (Puerto Rico, Guam, Virgin Islands, and Northern Mariana Islands)	☐ Foreign Trade
	☐ Service Industries	☐ Enterprise Statistics	Population
	☐ Construction Industries	Minority- and Women- Owned Businesses	Housing
	☐ Manufacturing	Agriculture	☐ International Statistics
	☐ Mineral Industries	County Business Patterns	Geography
	☐ Transportation	Quarterly Financial Report	☐ Guides, Catalogs, etc.
Vame			Mail completed form to
Organizat	tion		*
^ -1 -1 0.0 /E	РО Вох		Customer Services DUSD Bureau of the Census
Address/r			Bureau of the Census

---- TEAR HERE



PUBLICATION PROGRAM

1982 CENSUS OF SERVICE INDUSTRIES

Publications of the 1982 Census of Service Industries, containing data on service industries establishments in the United States, are described below. Publications order forms for specific reports may be obtained from any Department of Commerce district office or from Data User Services Division, Customer Services (Publications), Bureau of the Census, Washington, D.C. 20233. The first results were issued in preliminary reports. Final detailed statistics are issued in separate paper-bound reports, which subsequently are assembled and reissued in cloth-bound volumes.

Final Reports

Geographic area series - 52 reports (SC82-A-1 to -52)

A separate paperbound report is being published for establishments with payroll for each State, the District of Columbia, and the United States. Each report presents general statistics for establishments of firms subject to Federal income tax, on number of establishments, receipts, payroll, and employment, by varied service classifications, for the United States, States, the District of Columbia, SMSA's, counties, and places with 300 service establishments or more, by kind of business. Greater kind-of-business detail is shown for larger areas. In addition, for places with 2,500 inhabitants or more and for all counties, statistics are provided on number of establishments and receipts for five major kind-ofbusiness groups. For establishments of firms exempt from Federal income tax, statistics are presented on number of establishments, revenue, payroll, and employment by varied service classifications, for the United States, States, the District of Columbia, and SMSA's. Greater kind-ofbusiness detail is shown for larger areas. For each State, the District of Columbia, and the United States, 1982 data are provided on receipts/revenue and employees per establishment, and on receipts/revenue and payroll per employee. Comparative statistics showing percent changes in receipts/expenses and payroll between 1977 and 1982 also are shown.

Industry series - 5 reports (SC82-I-1 to -5)

The first report (SC82-I-1) presents data based on size of establishment, size of company or firm (firm size is based on all establishments operated by a firm within the same kind of business or kind-of-business group for which data are presented), and legal form of organization. Establishment statistics are presented by receipts/revenue size and by employment size; statistics for firms, by receipts/revenue size (including concentration by largest firms), by employment size, and by number of establishments operated (single units and multiunits). Statistics are presented for establishments with payroll by kind of business on the number of establishments, receipts/revenue, payroll, and employment for the United States.

A report (SC82-I-2) on capital expenditures, depreciable assets, and operating expenses presents data for firms with payroll for the United States by major kinds of business. Operating expenses include annual payroll, supplemental labor costs, purchased services, etc. Receipts data also are provided.

Three other reports (SC82-I-3 to -5) contain data for hotels, motels, and other lodging places; the motion picture industry; and other miscellaneous subjects. Data are presented for the United States as a whole and, where feasible, for States and SMSA's.

Final Report Volumes

- Volume I. 1982 Census of Service Industries—Summary and Industry Statistics. Includes data previously issued in series SC82-I.
- Volume II. 1982 Census of Service Industries—Geographic Area Statistics. Includes data previously issued in series SC82-A.

Microfiche

Every final report in the 1982 Census of Service Industries also will be available on microfiche.

Public-Use Computer Tapes

Selected data—detailed information by geographic area—also are available on public-use computer tapes. For the selected data, these tapes will provide the same information found in the final reports. Public-use computer tapes are available for users who wish to summarize, rearrange, or process large amounts of data. These tapes, with corresponding technical documentation, are sold by Data User Services Division, Customer Services (Tapes), Bureau of the Census, Washington, D.C. 20233.

OTHER ECONOMIC CENSUS REPORTS

Data on retail trade, wholesale trade, construction industries, manufactures, mineral industries, transportation, enterprise statistics, minority-owned business enterprises, and women-owned businesses also are available from the 1982 Economic Censuses. A separate series of reports covers the censuses of outlying areas—Puerto Rico, Virgin Islands of the United States, Guam, and the Northern Marianas. Separate announcements describing these reports are available free of charge from Data User Services Division, Customer Services (Publications), Bureau of the Census, Washington, D.C. 20233.

2-A-49 West Virginia

1982 Census of Service Industries

Superintendent of Documents U.S. Government Printing Office Washington, D.C. 20402

Official Business
Penalty for Private Use, \$300



POSTAGE AND FEES PAID U.S. DEPARTMENT OF COMMERCE COM-202

Special Fourth-Class
Rate-Book





