



PRICE-LIST SOF Orthopedic Appliances, MANUFACTURED BY F. G. OTTO & SONS, Manufacturers and Importers of Surgical Instruments, DRUGGISTS' SUNDRIES, Electro-Medical Apparatus, Batteries, &c. 64 Chatham St. Opposite North William St. DRK.

SUDHAUS & ERLENKÖTTER'S Steam Printing Establishment, 70-76 Fulton St., N. Y.



CIRCULAR

OF

Measurements

FOR

Figures.	Circumfer- ence at	LENGTH FROM
$ \begin{array}{c} 1 \\ 1 \\ - 3 \\ 4 \\ 5 \\ 5 \\ 5 \\ 6 \\ 8 \\ 7 \\ 8 \\ 7 \\ 8 \\ 7 \\ 9 \\ 7 \\ 9 \\ 10 \\ 18 \\ 19 \\ 10 \\ 19 \\ 20 \\ 21 \\ 23 \\ 24 \\ $	O & L O & L Q, O, N, L V, Q, F, N Q, F, N, L Q, F, N, L O, L, B, K, I Q, O, L, B, K, I O, L, B, K, I O & L	$\begin{array}{c} B \text{ to } L, L \text{ to } O \\ B \text{ to } L, L \text{ to } O, O \text{ to } F \\ B \text{ to } L, L \text{ to } F, F \text{ to } Q \\ B \text{ to } L, L \text{ to } F, F \text{ to } Y \\ B \text{ to } F, F \text{ to } Q \\ B \text{ to } F, F \text{ to } Q \\ A \text{ to } B, B \text{ to } O \\ A \text{ to } B, B \text{ to } F, F \text{ to } Q \\ A \text{ to } B, B \text{ to } F, F \text{ to } Q \\ A \text{ to } B, B \text{ to } O \\ A \text{ to } B, B \text{ to } F, F \text{ to } Q \\ A \text{ to } B, B \text{ to } O \\ B \text{ to } L, L \text{ to } O \\ A \text{ to } B \\ A \text{ to } B, B \text{ to } O \\ A \text{ to } B \\ A \text{ to } B, B \text{ to } O \\ \end{array}$
$\begin{array}{c} 25 \dots \\ 26 - 31 \\ 32 \dots \\ 33 \dots \\ 34 \dots \\ 35 \dots \\ 37 \dots \\ 38 \dots \\ 39 - 42 \\ 43 \dots \\ 44 \& 45 \end{array}$	Q & L Q, O, N, L Q, F, M Q & O F F Q & N V, Q, N, L Q, N, L V, Q, N, L	L to Q B to F, F to Q B to Floor F to B, B to Floor Q to O B to F
$\begin{array}{c} 46. \\ 47. \\ 48. \\ 49. \\ 50-53 \\ 54 \\ 55 \\ 56 \\ 55 \\ 56 \\ 57 \\ 58-66 \\ 67 \\ 68 \\ 69 \\ 70 \\ 71. \\ 72. \\ 73 \\ 58-74 \\ 75. \\ \end{array}$	V & F V, P, S C, T, Q, O, L V, W, C V, W, C, Y E & Y E & Y E, Y, V, W C & H V, C, H	$\begin{array}{c} P \text{ to } U \\ B \text{ to } F, F \text{ to } V \\ B \text{ to } F, F \text{ to } V \\ P \text{ to } V \\ B \text{ to } F, F \text{ to } V \\ P \text{ to } V \\ \end{array}$
76 77 78 & 79 80-102	Axille H & R V & C	R to Z G to D

To the Medical Profession.

We herewith present to the profession our new Orthopedic Catalogue and hope that we may be favored with a share of your patronage. Any Apparatus not illustrated in this catalogue will be carefully made according to the directions received from Physicians. In order to insure correctness in the execution of orders you may be pleased to favor us with, we would suggest the following:

> "State shipping directions whether by Freight, Express, or Mail."

> "State distinctly Address, City, County, and State."

No attention will be paid to orders from parties unknown to us unless accompanied by a partpayment of , at least one third of the amount of the order, the balance to be paid C. O. D.

In remitting full amount with the order the return charges may be saved.

Remittances should either be made by Draft on New York, P.O. Money Order, or where neither can be obtained by Registered Letter.

Claims for overcharges must be made on receipt of invoice and goods.

Catalogue prices are subject to change without notice.

Goods after being carefully packed and shipped are at the sole risk of the purchaser.

Yours Respectfully,

F. G. OTTO & SONS.

INDEX.

	e	PAGE		
Apparatus		r Weak Ankles 1		
		Bow Leg		
		Knock Knee 3		
		Curvature of Tibia 4		
6.6 0		-Club Feet 4, 5, 6, 7, 8		
	6.6	Flat Feet		
	66	Bunions		
6.6	6.6	Ankle Extension10		
6.6	66	Knee "		
" "	6 6	Anchylosis of Knee Joint 10, 11		
"	66	Flexion and Sub-luxation of Tibia 12		
6.6	6.6	Synovitis of Knee Joint 12		
6 G	6 6	Short Leg 13		
6.6	6 6	Fracture of the Patella 13, 14, 15, 46		
6.6	6 6	Paralysis of the Lower Extremities15, 16		
	6 6	Ununited Fracture 17		
6.6	6 6	Hip Joint Disease		
	6 6	Spinal Disease		
* *	c c	Dislocated Humerus		
6.6	¢ ¢	Fractured Clavicle		
·	66	Anchylosis of Elbow Joint		
Shoulder H	Bra	ces		
		upporters		
		usses		
		ings		
-				
Water Bags				
Day's Splints				
Day's Splints				
Sunary Spl	unt	s, Pulleys, &c., &c 44, 45, 46, 47		

INDEX TO ADVERTISEMENTS:

Scott's Emulsion Pure Cod Liver Oil	16A
Adjustable Office Divan	16A
Reed & Carnrick	16B
Reed & Carnrick	16C
L. Reich, Hungarian Wines 1	16D

APPARATUS FOR WEAK ANKLES.





Fig. 1.—Single Ankle Spring.

This instrument consists of a single spring with ankle joint fastened to a shoe.

Price according to size \$3.50 to \$6.00 each. (For measurement see Circular.) Send well fitting shoe.

Fig. 2.—Double Ankle Springs.

This Apparatus has two uprights, each having an ankle joint.

Price according to size \$4.50 to \$8.00 each.

(For measurement see Circular.)

Send well fitting shoe.



Fig. 3.—Double Ankle Springs.

Has two uprights, each with a joint at ankle, a triangular strap which is fastened to the sole of the shoe and buttons to the bar on the opposite side, thus drawing the ankle to that side and giving it support.

Price according to size \$6.00 to \$9.00 each.

(For measurement see Circular.)

Send well fitting shoe.



Fig. 5.

Fig. 4.—Apparatus for Bow Legs.

Shows the simplest form of Bow Leg Brace, having two upright bars with ankle joint, the longer of the two terminating in a pad which exercises counter pressure at the knee joint, the longer bar has a padded belt attached to it opposite the curvature which is placed around the leg, and again fastened to the long bar, drawing the limb gradually to its natural position.

Price according to size..... \$9.00 to \$13.00 pr. pair. (For measurement see Circular.) Send well fitting shoes.

Apparatus for Bow Legs.

Fig. 5.—Is preferrable on account of the padded belt at middle of thigh; otherwise it is the same as Fig. 4.

Price according to size.... \$14.00 to \$24.00 pr. pair. (For measurement see Circular.)

Send well fitting shoes.



Apparatus for Knock Knee.

Fig. 6.—This appliance consists of a . pelvic band on which are fastened two bars having joints at the hip, the knee and the ankle; between the knee and ankle, and at middle of thigh, well padded bands are attached. Pressure is brought upon the knees by means of knee caps terminating into 4 straps which are buttoned on the bars, the instrument may be taken apart below the knee joint to facilitate the adjustment. Another advantage in making the apparatus in this manner is that it may be lengthened and shortened at will.

Price according to size \$25.00 to \$35.00 pr. pair.

(For measurement see Circular.) Send well fitting shoes.

Fig. 7.

Fig. 9.

Apparatus for Knock Knee.

Fig. 8.

Fig. 7.—The same as the one before described for one leg.

Price according to size \$16 to \$20 each.

(For measurement see circular.)

Send well fitting shoe.

Apparatus for Knock Knee.

Fig. 8.—The same as above without pelvic band.

> (For measurement see circular.) Send well fitting shoe.

Dr. C. F. TAYLOR'S Apparatus for Knock Knee.

Fig. 9.—This appliance has two upright bars with knee and ankle joints, which are connected by two well padded bands. Above and below the knee on the inner bar a ratchet is situated, by means of a key this bar may be shortened or lengthened, decreasing or increasing the angle of flexion, lateral hinges of course are provided for.

Price according to size \$30.00 to \$35.00 each.

(For measurement see circular.)

Send well fitting shoe.

Fig. 10.

Brace for Anterior Curvature of the Tibia.

Fig. 10.—Consists of padded belt above calf attached to two uprights with ankle joints which are attached to a shoe. At the back of the pad above the calf, a steel spring is riveted, a padded belt which passes around the curvature and is hooked to the spring gives pressure to the affected part.

Price according to size . . \$10.00 to \$12.00 each.

(For measurement see circular.)

Send well fitting shoe.

APPARATUS FOR CLUB FEET.

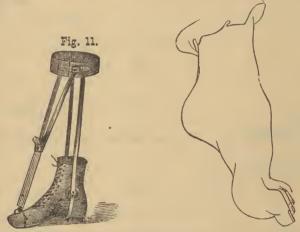


Fig. 11.—Shoe for **Talipes Equinus** consists of a double ankle spring with a strap fastened to the sole by means of an arch, the lower part is elastic, the upper part terminates in two ends which are fastened to .each side of the padded belt above the calf. A buckle is fastened to lower part of the upper strap by means of which the force used may be increased.

Price according to size.....\$7.00 to \$10.00 each. (For measurement see circular.)

Send well fitting shoe.

The same is also made with steel spiral springs placed anterior of the ankle joint.

Price according to size.....\$8.00 to \$11.00 each.



Fig. 12.—This appliance is the same as Fig. 11, with the toe strap removed and one placed at the heel and fastened to the back part of padded belt.

Price according to size.....\$7.00 to \$10.00 each. (For measurement see circular.) Send well fitting shoe.



Fig. 14.

APPARATUS FOR Talipes Equinus or Calcaneus.

Fig. 13.—This apparatus is a combination of the two foregoing and may be used for both, in either case the reversed strap is used for regulating.

Price according to size...\$8.00 to \$11.00.

(For measurement see circular.)

Send well fitting shoe.

Dr. J. R. WOOD'S SHOE. FOR

Talipes Equinus or Calcaneus.

Fig. 14.—At the ankle joints of this appliance a screw is attached which presses against a lever which is firmly fastened to the lower part of the brace, by means of a key the angle required may easily be produced. The screw works in the lever by means of a pivot.

Price according to size..\$10 to \$12each. (For measurement see circular.)



Dr. LEWIS A. SAYRE'S Club Foot Shoe.

Fig. 15.—This Clubfoot Shoe consists of two parts, united by a ball and socket joint at the heel. It is so constructed that it answers for both Varus and Valgus and is made by us to be worn either on the right or left foot. It has two uprights with ankle joints, artificial muscles pass from the fore part of the shoe to the padded

band and one from the fore part of shoe to back part of heel.

Price according to size.....\$10.00 to \$14.00 each.

(For measurements see circular.)

NEW YORK, September 16th, 1875.

Messrs. F. G. OTTO & SONS,

Successors to OTTO & REYNDERS,

are making my Instruments of superior style and finish and to my entire satisfaction. I heartily recommend them to the profession and my patients.

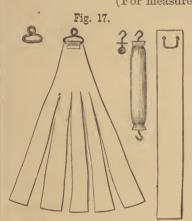
Lewis A. Sayre, M. D.



Dr. Detmold's CLUB FOOT SHOE.

Fig. 16.—Consists of a steel spring without the ankle joint which is fastened to a steel sole with a metal heel cap, (well padded) above the sole a steel spring is fastened at right angles with the upright one, the action of the horizontal spring is in direct opposition with the affected foot. The upright spring is bent outward and slightly inclined foreward. A pad passes over the instep the straps of which pass through the heel cap, then pass around the foot and are tied on the pad over the instep. The ob-

ject of the pad is to keep the heel firmly in its place. Price according to size.....\$5.00 to \$8.00 each. (For measurement see circular.)



3

Fig. 18.

G. OTTO - SONS.NA

Dr. BARWELL'S APPLIANCES				
for the treatment of				
CLUB FEET.				
Artificial muscles\$0.30				
Hooks for above 0.10				
Wire loops 0.10				
Plaster on Moleskinpr. yd. 1.25				
Plaster on Swansdown " 0.75				
Tubing for artificial muscles 10 cents				
per foot.				

Dr. BARWELL'S CLUB FOOT SHOE.





Fig. 18.—This shoe also consists of two parts similar to Dr. Sayre's, the articulation however is somewhat different. In Fig. 1 the

parts d and b are joined in a manner as shown in Fig. 2. Artificial muscles pass from fore part of shoe to the padded belt. In the case of Varus a piece of catgut is passed from the bracket (in fore part of shoe) backwards through the little ring or hook at the hinge where it bends at a right angle, running from there upwards to a small artificial muscle at the padded belt.

Price according to size\$10.00 to \$14.00 each.

(For measurement see circular.)

Fig. 19.



CLUB FOOT SHOE.

Fig. 19.--Shows a Club Foot shoe which has a padded band above and below the knee, one below the calf and has a flat joint between heel and forepart of shoe. The motion is regulated by a screw situated at the ankle joint.

Price according to size. . \$18.00 to \$25.00 each.

(For measurement see circular.)

Fig. 20.

NIGHT SHOE FOR CLUB FOOT.

Fig. 20.—Shows Night Shoe for Club Foot and is constructed of steel upright with ankle joint, fastened to a steel sole with heel cap and strap over instep similar to Dr. DETMOLD'S Club Foot Shoe. This apparatus is made very light and the foot is not pressed all over so firmly as in a day shoe. The same can be made with two uprights.

Price according to size. . \$4.00 to \$7.00 each.

(For measurement see circular.)

Apparatus for Flat Foot.

9

Fig. 21 will be found to answer the purpose for which it has been designated very well, it having an upright with ankle joint, a strap is riveted at the point A, inside the shoe, and buttons, or is screwed to the upright B, the shoe is supposed to be torn in the engraving.

Price according to size \$5.00 to \$8.00 each.

Send well fitting shoe.



Fig. 23.

Fig. 21.



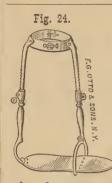
ELLIPTIC SOLE.

Fig. 22 shows the Eleptic Sole in a shoe. Price according to size.....\$3.00 to \$4.00 each. Send well fitting shoe.



Price according to size \$7.00 to \$11.00 each.

(For measurement see circular.)



10

Dr. Lewis A. Sayre's ANKLE EXTENSION APPARATUS.

Fig. 24.—This appliance consists of a metallic band on which are riveted two uprights, one of which terminates in a stirup which is fastened to the forepart of a steel sole, the other upright is fastened to the heel part, the lower part of each upright is hollow into which the upper parts (which have teeth) are inserted, at the upper end of the lower uprights a socket is attached into which fits

a key, by means of this key the extension is made.

Price according to size.....\$18.00 to \$24.00 each. (For measurement see circular.)

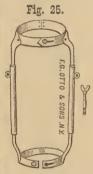


Fig. 26.

Dr. L. A. Sayre's KNEE EXTENSION SPLINT.

Fig. 25.—Consists of two metal bands and two uprights, the extension is made by means of a key, as in the ankle extension before described.

Price according to size.\$18.00 to \$24.00 each. (For measurement see circular.)

APPARATUS FOR Ancholosis of the Knee Joint.

Fig. 26.—This apparatus consists of a wide paded band at the thigh, one at calf and one below calf, two uprights with joints at knee and ankle, the angle of flexion is reduced by means of a key at the knee joint as shown in the engraving, a knee cap is also provided for.

Price according to size \$30.00 to \$40.00 each.

(For measurement see circular.)

Send well fitting shoe.

Fig. 27.

Ancholosis Apparatus FOR KNEE JOINT.

Fig. 27.—Consists of two uprights with knee joints connected by two broad well padded bands, one above and one below knee, at the back of these pads two hinges are attached, to the upper hinge a tube is fastened, to the lower a screw threaded bar upon which works a female screw, by means of this screw the angle of flexion is reduced.

Price according to size \$18.00 to \$25.00 each. (For measurement see circular.)

Fig. 29.

Ancholosis Apparatus for Knee Joint.

Fig. 28.



Fig. 28.—Consisting of two upright bars with knee and ankle joints, very wide well padded bands at middle of thigh and at calf. the uprights are connected with steel bands, the thigh portion of the upright extends beyond the knee joint, a female screw is attached to the upright below the knee joint. A screw with a square head passes from the extension to the female screw, the angle is reduced by means of a key as shown in the engraving.

Price according to size \$20.00 to \$30.00 each.

(For measurement see circular.)

Send well fitting shoe.

Fig. 29.—**Dr. N. M. SHAFFER'S** Apparatus for Flexion & Sub-luxation of the Tibia backward. Price \$45.00 each. For measurement see circular.

ERICESON'S APPARATUS FOR Flexion and Sub-luxation

TIBIA BACKWARD.

Fig. 30.—Consists of two uprights connected by two well padded bands above knee and below calf, with two hinges at knee joint, one above and one below, and two springs, A and B, acting in opposition, a knee cap and a cap posteriorly are provided for.

Price according to size \$40.00 to \$45.00 each.

(For measurement see circular.)

Dr. TAYLOR'S Apparatus for Synovitis of the Knee Joint.

Fig. 31.

12

Fig. 30.

Fig. 31.—Consists of two uprights with knee and ankle joints, the uprights are united by firm steel bands concaved to make them unyielding, at the knee joint a contrivance is secured to make the joint stationary, it is indicated in the engraving by an arch passing over the knee, by means of this contrivance the Apparatus may be flexed at the will of the patient.

Price\$30.00 to \$35.00.

(For measurement see circular.)



Apparatus for Short Leg.

Fig. 32.—Consists of a steel frame fastened to a shoe, the steel sole has a leather sole riveted thereto.

Price according to size \$5.50 to \$7.00 each. (For measurement see circular.) Send well fitting shoe.

BIGG'S APPARATUS FOR SHORT LEG.

Fig. 33.

Fig. 33.—Consists of a well padded strong leather thigh band with a steel bar attached to its back; this bar terminates in two branches passing down at each side of the heel, under which they again meet, one bar running from there down, at the knee a kneecap is attached, another cap passes from one bar to the other around the anterior part of the leg, the foot rests upon a steel sole as shown in the engraving.

Price according to size.. \$20 to \$25. (For measurement see circular.)

Fig. 34.

Apparatus for Fracture of the Patella.

Fig. 34.—Consists of two well padded bands which can be brought together by means of straps on each side.

Price according to size. \$4.00 to \$6.00 each.

(For measurement see circular.)



14

LEWIS' APPLIANCE

FOR THE TREATMENT OF

FRACTURED PATELLA.

Fig. 35.—Consists of a broad pad which fits well in the popliteal space, and another pad which tapers to a strap, this strap passes through a ring (fastened to the popliteal pad) and is buckeled to another thinner pad which passes under the foot.

Price according to size \dots \$5.00 to \$6.00.

(For measurement see circular.)

Dr. STEAVENSON'S · Splint for Fracture of the Patella.





Fig. 37.



Consists of a short solid wooden splint about 15 inches long and seven and one half inches wide, heavy and thick with a groove to receive the leg, there is a vertical and a lateral slit on each side of the splint, in each of which are two travelling brass clamps worked by screws for keeping in place the two elastic cross bands.

Price according to size.....\$10.00 to \$12.00 each. (For measurement see circular.)

Fig. 38.

HARTSHORN'S APPARATUS FOR

Fractured Patella.

Fig. 38.—This Apparatus consists of a tin splint with bands passing around, above and below knee, the fractured patella is held together by bands crossing each other as shown in the engraving.

Price......\$7.00.

The same bands attached to a wood splint,....\$6.00.

(For measurement see circular.)

Apparatus for Partial Paralysis of one Lower Extremity.

Fig. 39.

Fig.39.—Consists of two uprights up to a little above the knee, from there one passes up, joints are situated at the hip, the knee and the ankle, it has a pelvic band, a band above and one below the knee. Price according to size, \$20.00 to \$30.00 each.

(For measurement see eircular.) Send well fitting shoe.

Apparatus for Partial Paralysis of both Lower Extremities.

Fig. 40.—Is the same as the one before described, for both limbs. Price according to size, \$35.00 to \$40.00.

(For measurement see circular.) Send a pair of well fitting shoes. Fig. 40.





16



APPARATUS

Partial Paralysis of one Lower Extremity.

Fig. 41.—This apparatus is similar to the ones before described, artificial muscles pass from given points to replace to some extent the parilysed muscles. This apparatus is made with joints either plain or in a manner that they can be fixed at any angle.

Price according to size, with plain joints, \$30.00 to \$40.00.

For measurement see circular. Send well fitting shoe.

APPARATUS

FOR

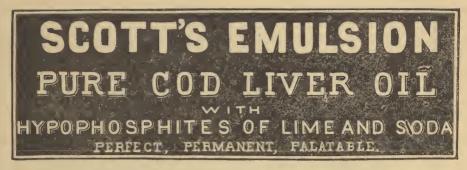
Partial Paralysis of both Lower Extremities.

Fig. 42.—Is the same as the one before described for both limbs.

Price according to size, with plain joints, \$35.00 to \$60.00.

For measurement see circular.

Send a pair of well fitting shoes.



We respectfully ask the Medical Profession to give the above preparation a trial, knowing they will find it just the thing long desired, and obtain splendid results in the wasting diseases indi, cated by mal-nutrition and assimilation. The *perfect* and *permanent* union of the Cod Liver Oi-with the Hypophosphites, and the thorough manner in which the naseous taste is disguised in renders it so palatable that the most delicate stomach can retain it. The notable advantages it possesses over all other preparations, is its permanency as an emuliation, remaining for an almost unlimited time without the slightest separation or change, which enables the Physician always to prescribe it in its proper proportions. The oil is prepared expressly for us and gnaranteed strictly pure. We will gladly furnish, express paid, a 4 oz. sample to any Physician in the country who may not have been supplied.

Formula.-50 per cent. of pure Cod Liver Oil, 6 grs. of the Hypophosphite of Lime, and 3 grs. of the Hypophosphite of Soda to a fluid ounce.

SCOTT & BOWNE.

Manufacturing Chemists, 125 Hudson Street, N.Y.

New YORK, September 4th, 1876. Messrs. Scorr & BOWNE-Gents: I have prescribed Scott's Emulsion of Cod Liver Oil with Hypophosphites, in both private and hospital practice, and consider it a valuable preparation. It remains as a permanent emulsion, even in extremely hot weather; and is more palatable than any other preparation of oil that I have used. Yours, very lespectfully,

ROBERT WATTS, M. D., President Medical Board Charity Hospital.





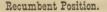
F. G. OTTO & SONS,

64 Chatham St., New York.



Office Divan Closed.

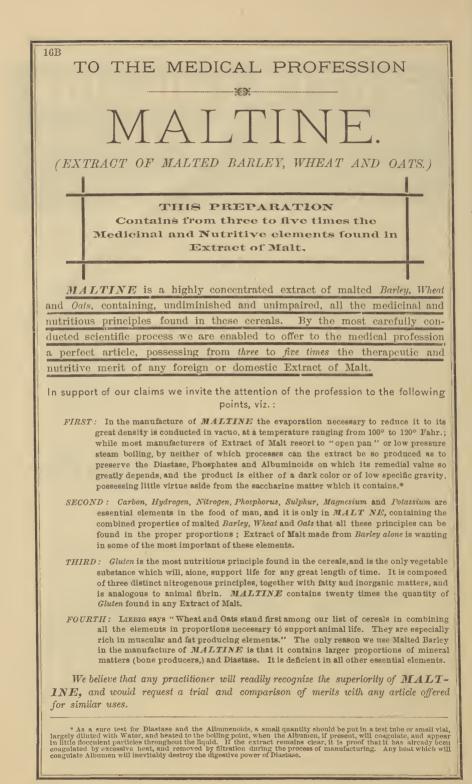






Side Position.

Oil Clotl	1 covered,.		20.00
Leather	۰۵ .		30.00
Stool for	Operator,	(Oil Cloth)	3.00
66 66	66	(Leather)	4.00



The Nitrogenous constituents of MALTINE have a composition identical with that of the chief constituents of the Blood, and therefore contains nearly every requisite for the reproduction of the human body.

Maltine and its Compounds

can undoubledly be used with greater success than any other remedy now known, in cases of general and nerrows Debitity, Indigestion, imperfect Nutrition and Acficient Lactation; Pulmonary affections, such as Philhists, Coughs, Colds, Hoarseness, Irritation of the Mucous Membranes and difficutt expectoration; Cholera Infantum and wasting diseases of children and adults; Convalescence from Ferers, and whenever it is necessary to increase the vital forces and build up the system.

WE MANUFACTURE THE FOLLOWING PREPARATIONS, THE FORMULAS AND DOSES OF WHICH ARE GIVEN IN OUR DOSE BOOKS AND ON THE LABEL ATTACHED TO EACH BOTTLE:

MALTINE WITH HOPS.

MALTINE, FERRATED.

MALTINE WITH PHOS. IRON, QUINIA AND STRYCHNIA: A powerful nutritive, general and nervous tonic.

MALTINE WITH PEPSIN AND PANCREATINE:

One of the most effective combinations in Dyspepsia, Cholera Infantum and all diseases resulting from imperfect nutrition. It contains three of the all-important digestive agents, Disatase being one of the constituents of the *MALTINE*. We believe there are few cases of Dyspepsia which will not readily yield to the medicinal properties of the above combination, while the system is invigorated by its nutritive qualities.

MALTINE WITH BEEF AND IRON:

One of the most valuable combinations in cases of general Debility, when there is deficient nutrition and a deficiency of iron in the system.

MALTINE WITH ALTERATIVES:

In this preparation *MALTINE* is combined with the most valuable Alteratives known, such as Iodides, Bromides and Chlorides, and will fully meet the requirements of practitioners in Syphilis, Scrofula and all depraved conditions of the blood.

MALTINE WINE.

This preparation contains all the medicinal and nutritive constituents of *MALTINE*, less 60 per cent. of the transformed starch or glucose, which renders the preparation lighter and more acceptable to some stomachs, and is recommended only in such cases.

MALTINE WINE WITH PEPSIN AND PANCREATINE:

(Each fluid ounce of MALTINE WINE contains 15 graine pure PEPSIN and 15 grains pure PANCREATINE.)

We can recommend this preparation to the Medical Profession as being the most important remedy ever brought to their notice in all cases of Dyspepsia and Imperfect nutrition, when the system needs invigorating and replenishing. It will be found, we believe, a perfect remedy in Vomiting in Pregnancy, Cholera Infantum and wasting diseases of children, and in Constipation and Chronic Diarrhœa esulting from mal-nutrition. It will agree with the most irritable stomach.

MALTO-YERBINE.

(Each pint of the above preparation contains 13 ounces MALTINE, 2 ounces CARRAGEEN and 1 ounce YERBINE.)

With the nutritive, emolient, and demulcent properties of *MALTINE* and *CAR-RAGEEN*, and the expectorant qualities of *YERBINE*, lactive principle of Yerba Santa,) we offer this preparation to the Profession with the fullest confidence that it is the most perfect remedy yet produced in Chronic Pulmonary Affections, Irritation of the Mucous Membrane, Difficult Expectoration, Bronchitis, and ordinary Coughs and Colds.

The Dose of all preparations of MALTINE and compounds is from a dessert to a tablespoonful.

REED & CARNRICK.

We also manufacture a perfectly prepared EXTRACT OF MALT, from BARLEY ONLY.

MALTINE preparations are sold at the same prices as EXTRACT OF MALT and its combinations. All preparations of MALTINE are put up in half-pint, pint and five-pint amber bottles.

> MANUFACTURING PHARMACISTS, 196 and 198 FULTON STREET, NEW YORK,

16C



Fig. 43.

APPARATUS

FOR

Ununited Fracture of the Leg.

Fig. 43.—Consists of two uprights with joints at ankle and knee, a padded band above knee and a caseing for the calf; the uprights are joined by a narrow steel band to strengthen the Apparatus.

Price according to size...\$18.00 to \$25.00 each. (For measurement see circular.) Send well fitting shoe

Fig. 45.

Apparatus for Ununited Fracture of Lower Extremity.


Fig. 44.

Fig. 44.—Is similar to the ones before described excepting the thigh band which in this apparatus is extra wide and well padded.

Price according to size, \$30.00 to \$40.00.

(For measurement see circular.) Send well fitting shoe.

Fig. 45. Dr. J. R. WOOD'S Apparatus FOR Ununited Fracture OF THE Mach of the Semun. Price according to size \$30.00 to \$40.00.





Dr. BAUER'S HIP SPLINT.

(For measurement see circular.)

Fig. 48.—This apparatus also extends the entire length of the limb, with an additional bar on the inside arranged similar to the one before described, it is fastened to a shoe thus carrying the full weight of the body. Extension is also made in the same manner on both bars.

Price..... (For measurement see circular.)

Send well fitting shoe.

.... \$25.00.

Dr. L. A. SAYRE'S Short Hip Splint.

19

Fig. 49.—This Splint is the same as Fig. 46, with a pelvic band passing around the body entirely.

Price,\$17.00.

(For measurement see circular.)

dr. l. a. sayre's LONG HIP SPLINT.

Fig. 50.

Fig. 49.

Fig. 50.—Is the same as Fig. 47, with an improvement in fastening the same to a shoe, at the heel of a shoe a socket is fastened as shown in Fig. 51 at A,

of the ankle joint.

shown in Fig. 51 at A, into this socket fits the lower portion of Fig. 50, B, allowing as will be seen ready motion

Fig. 51.

(For measurement see circular.)

Send well fitting shoe.

20

Fig. 52.

Fig. 53.

dr. C. F. TAYLOR'S HIP SPLINT.

Fig. 52.—This apparatus consists of two parts, the lower a rod provided with teeth, the upper a tube for its reception; the tubular part is fastened by means of a joint to a pelvic band which is provided with two perenial bands for counter extension. At the lower part of the tube a contrivance is secured for extension, which is made by means of a key, it has also a knee cap; the lower portion is made to fit under the shoe, the patient thereby being able to carry his entire weight on the instrument.

Price according to size \$25.00 to \$35.00. (For measurement see circular.)

J. C. Hutchinson's HIP SPLINT.

Fig. 53.—Consists of two uprights to the centre of thigh, from there one which is fastened to a pelvic band by means of a ball and socket joint, a perenial band is attached to the pelvic band. The arrangement for extension is as in Taylor's, Sayre's, and other splints; this splint is fastened to a shoe therefore no adhesive plaster is needed, it is also provided with hinges at the ankle and knee, the latter may be adjusted at any angle.

Price......\$25.00 to \$35.00. (For measurement see circular.) Send well fitting shoe.

Dr. Hamilton's Wiregauze Splint.

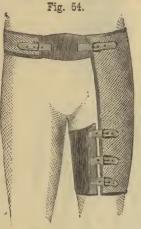


Fig. 56.

Fig. 54 shows front view.

Fig. 55 shows back view.

Price \$15.00.

(For measurement see circular.)



21

Fig. 56 represents a Wire Cuirass made of a strong frame, with ribs arching from one side to the other, on these ribs wires are fastened the whole being then well padded; extension is made by means of a thumb screw as shown in the engraving.

Price \$30.00 to \$45.00. (For measurement see circular.)

Fig. 57 shows the same cuirass with more ribs inserted and the thin wires left out, this answers as well as fig. 56 if properly padded and is somewhat cheaper.

Price \$25.00 to \$35.00. (For measurement see circular.) Fig. 57.

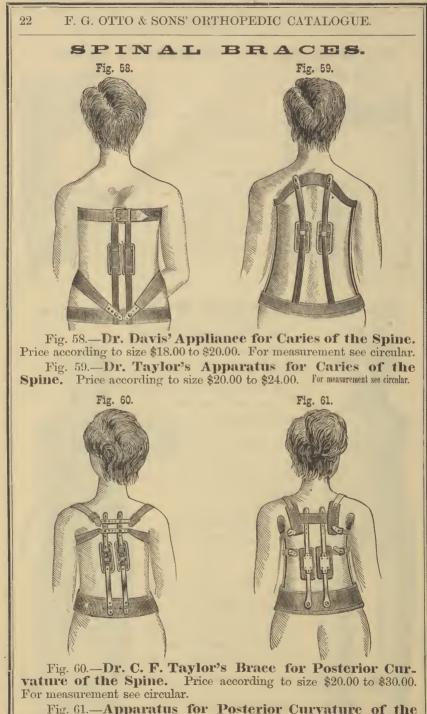


Fig. 61.—Apparatus for Posterior Curvature of the Spine. Price according to size \$40.00 to \$45.00. For measurement see circular.

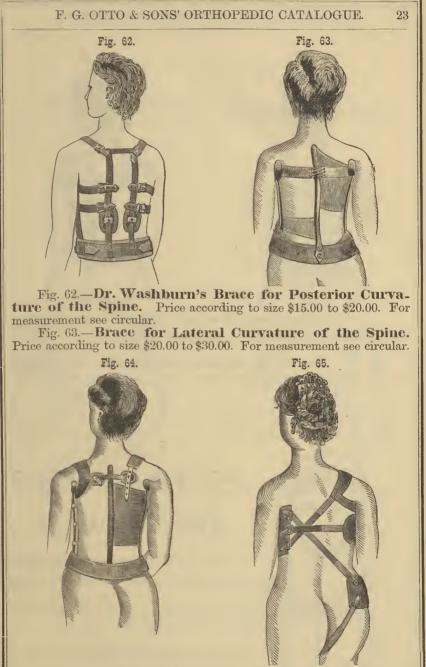


Fig. 64.—Brace for Lateral Curvature of the Spine. Price according to size \$30.00 to \$35.00. For measurement see circular. Fig. 65.—Dr. L. A. Sayre's Barwell's Brace for Lateral Curvature of the Spine. Price according to size \$8.00 to \$10.00. For measurement see circular.

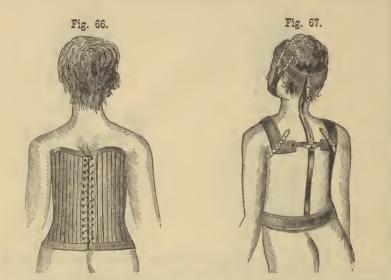


Fig. 66.—Sayre's Spiral Spring Corset. Price according to size \$12.00 to \$18.00. For measurement see circular.

Fig. 67.—Dr. T. M. Markoe's Brace for Torticollis. Price according to size \$35.00 to \$45.00. For measurement see circular.

٢٢

Fig. 68.

00-19

 $\mathbf{24}$

DAVIS' APPARATUS

TORTICOLLIS.

Fig. 68.—This Apparatus is sometimes made without the pelvic band, in which case it is not so firm as if made as represented in the engraving.

Price, with pelvic band, \$25.00 to \$30.00.

without " \$20.00 to \$25.00.

For measurement see circular.

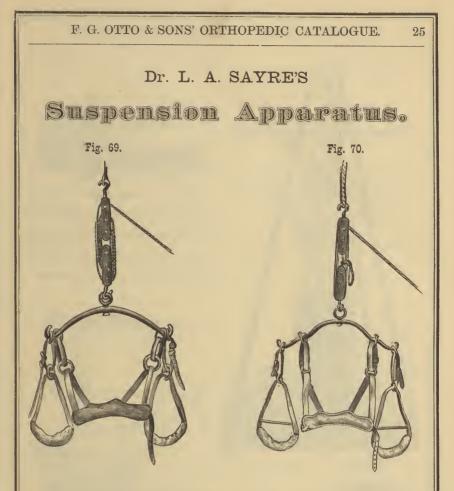


Fig. 70 shows an improvement on Fig. 69, which will be seen by comparing the two engravings. These Apparatus are used for suspending the patient while applying the plaster of paris jacket, they are also very useful for patients (having curvature of the spine) suspending themselves, which is a very good exercise and great help if a brace of any kind is worn. For measurement see circular.

Price,	Fig	69,	Compour	nd Pulleys	, 3 Rolle	rs			\$11.00
66	66	70,	66	66	66				12.00
66	66	69, I	Plainer (Compound	Pulleys,	2 Roller	s		8.00
60	66	70,	c c	66	66	66			9.00
Extra Chin Bands, each						2.00			
Exten	sion	Pulle	eys, 3 Ro	ollers			• • •	• • • • •	6.00

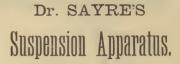


Fig. 71 represents a Tripod, to which is attached by means of a pair of compound pulleys an arch with a Chin band, to be used for gymnastic exercises by patients.

Price, without Tripod, \$8.00. " with " 17.00.

For measurement see circular.

Fig. 72.

26

Fig. 71.

dr. l. a. sayre's JURY MAST.

Fig. 72 is intended for disease in the cervical or upper dorsal region ; the upper portion of this appliance may be lengthened at will.

Price,\$12.00.

For measurement see circular.



Fig. 74.

D



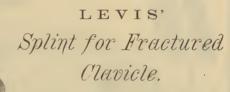
FOR

Dislocated Humerus.

Fig. 73.—Is to be worn after the dislocation has been reduced.

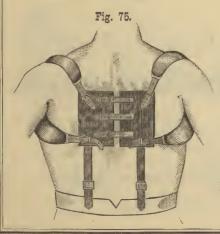
Price, \$6.00 to \$8.00.

For measurement see circular.



Price,.....\$5.00.

For measurement see circular.



A P P A R AT U S

ASTLEY COOPER'S

Lislogated Gladigle.

Price,.....\$5.00.

For measurement see circular.





30

Fig. 82.

Fig. 83.

Fig. 84.

Fig. 85.

Fig. 86.

Fig. 82. All clastic Abdominal Supporters, Silk,\$10.00.

For measurement see circular.

Fig. 84. Hypogastric Supporter.

Price, \$8.00. For measurement see circular.

Fig. 85.

Utenine Abdominal Supporter, with pad & straps.

Price,.....\$6.00. For measurement see circular.

Fig. 86.

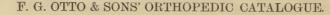
London Supporter.

Price, \$3.50.

For measurement see circular.



Fig. 92.—Children's Umbilicle Belts to Lace. Price, \$2.00 to \$2.50. For measurement see circular.



32

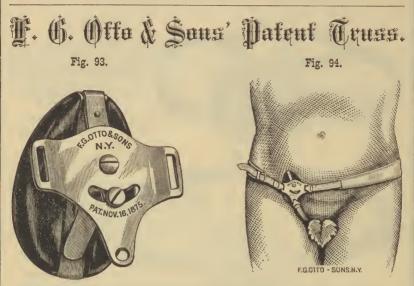


Fig. 93.—This Truss we manufacture in the following styles :

No.	11,	Hard Rubber Pad with Leath	er Belt,	partly	elastic,	each	\$8.00
"	22,	Wood Pad, japanned, "	66	66	66	66	6.50
"	33,	Cedar " plain, "	66	" "	66	"	5.00
"	1,	Hard Rubber Pad, all elastic	Belt,			66	8.00
"	2,	Wood Pad, japanned, "				66	6.50
"	4,	Cedar " plain, "			•	66	5.00

In the short time that this Truss has been before the public, we have applied a large number of them, and find that it gives entire satisfaction not only in keeping the hernia in place, but also as an appliance which for ease and comfort cannot be surpassed. Parties wishing to wear a truss during the night, will find no better than our patent one.

This Truss is so constructed that it can be worn either right or left, and in ordering it is only necessary to send measurement around the hip.

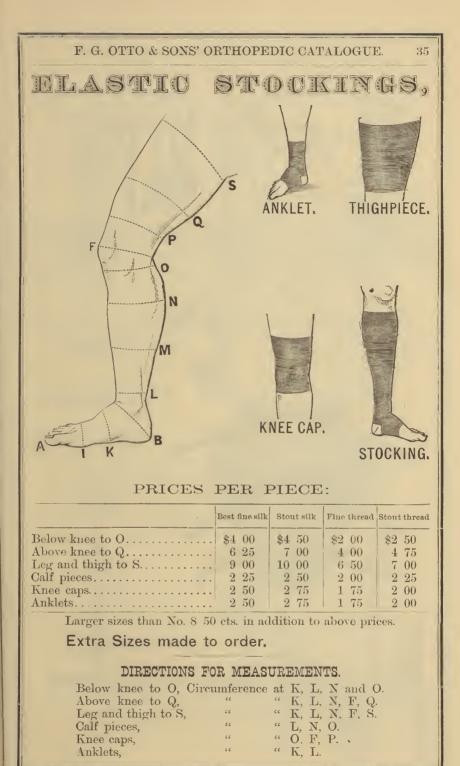
How to change the Truss from the Right to Left.

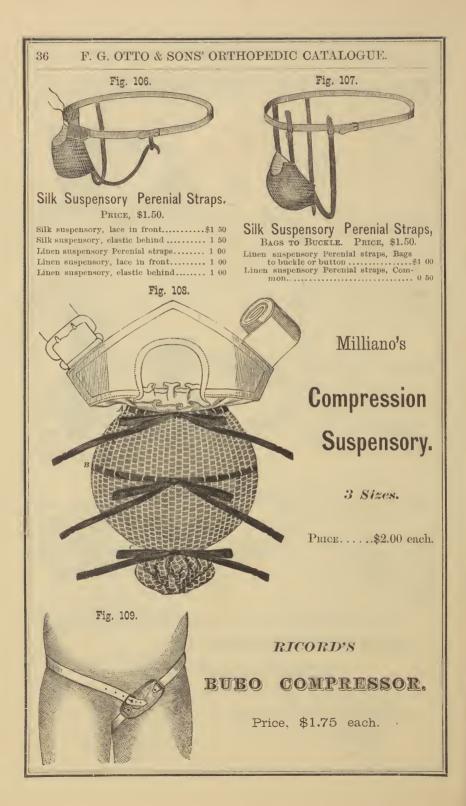
The only thing to do to accomplish this, is to reverse the perineal strap, the plate adjusts itself after having placed the pad to suit the direction of the hernia where it can be fixed.

Prices for F. G. Otto & Sons	PATENT DOUBLE TRUSS.
No. 11,\$12.00	No. 1,
" 22, 10.00	" 2,10.00
" 33, 8.00	" 3, 8.00
,	,











Day & Night Male Urinal. Price, \$5.50.



Day Male Urinal. Price, \$4.50.

Fig. 112.

37

Day Male Urinal. Price, \$2.25.

Fig. 115.

DAVIDSON RUBBER


Fig. 113.

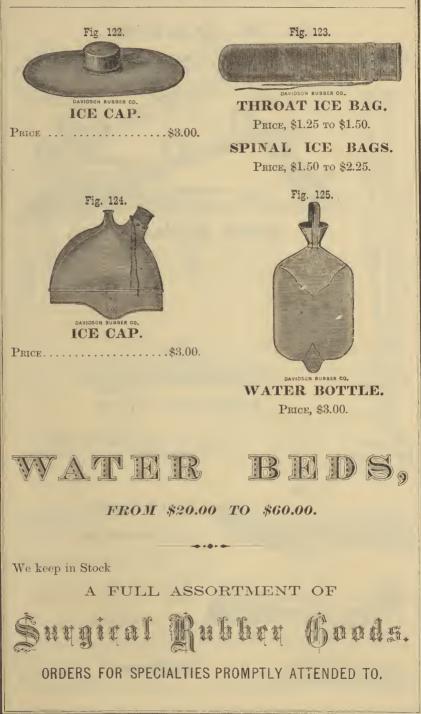
DAY FEMALE. Price, \$3.00.



Fig. 114.

Day & Night MALE URINAL. Price, \$3.00.











WHITTEMORE'S

43

Patent Crutch Socket & Rubber.

PRICE PER PAIR:

3	Large	50
	Medium	
A	Small	75

RUBBERS PER PAIR, 40 CENTS.

Crutches made to order

In all varieties, of

MALACCA CANE, HICKORY, MAPLE, &C., &C., &C. From \$5.00 to \$20.00.

FOLDING CRUTCHES MADE TO ORDER.

Fig. 143.

Fig. 142.



DARRACH'S WHEEL CRUTCH.

PATENTED.

Size.	Price.	Diameter of Wheels.
10 to 25 inc	hes $$50.00$	4 inches
25 * 35 *	· 60.00	6 "
35 " 45 "	· 70.00.	8 "
45 " 55 "	· 85.00.	10 "

MEASUREMEMTS

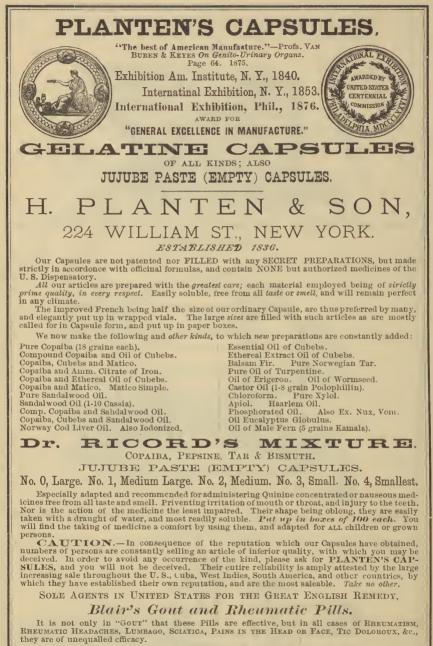
required from Armpit to floor, Circumference of waist.











Oval boxes containing 34 Pills, by Mail, on receipt of \$1.25.

CAUTION - Insist upon having Blair's Pills in Oval Boxes.

N.B.—If you cannot get our Capsules or Blair's Pills at your dealers, send to us direct, as they can be cheaply sent by mail

IMPORTERS OF SUPERIOR NORWAY COD LIVER OIL, sold by all druggists. List & samples sent on application.



To the Medical Profession.

LACTOPEPTINE

The most important remedial agent ever presented to the Profession for Indigestion, Dyspepsia, Vomiting in Pregnancy, Cholera Infantum, Constipation, and all Diseases arising from imperfect nutrition, containing the five active agents of digestion, viz. : Pepsin, Pancreatine, Diastase, or Veg. Ptyalin, Lactic and Hydrochloric Acids, in combination with Sugar of Milk.

FORMULA OF LACTOPEPTINE.

Sugar of Milk	Veg. Ptyalin or Diastase. 4 drachms.
Pensin 8 ounces	Lactic Acid
Pancreatine 6 ounces	Hydrochlorie Acid 5 fl. drachms.

LACTOPEPTINE owes its great success solely to the Medical Profession, and is sold almost entirely by Physicians' Perscriptions. Its almost universal adoption by the profession is the strongest guarantee we can give that its therapeutic value has been most thoroughly established.

The undersigned having tested LACTOPEPTINE, recommend it to the profession.

ALFRED L. LOOMIS, M. D., Professor of Pathology and Practice of Medicine, University of the City of New York.	. .
LEWIS A. SAYRF, M. D .	

gery, Bellevue Hospital Medical College.

A. VAN DEVEER, M. D., Albany, N. Y., June 8th, 1878. Prof. of the Prin, and Prac. of Surg. Albany Med. Col.; Surg. Albany and St. Peter's Hospitals.

JOHN H. PACKARD, M. D., Philadelphia, Pa., May 30th, 1878.
 Pres't Pa. Co. Obstet. Society; Surg. Episcopal and Women's Hospituls.

JAS. AITKEN MEIGS, M. D., Philadelphia, June 20th, 1878. Prof. of the Institutes of Med. and Med. Juris , Jeff. Medical College; Phy. to Penn. Hos.

W. W. DAWSON, M. D., Chichanati, June 21st, 1878. Prof Prin, and Prac. Snrg. Med Col. of Ohlo; Surg. to Good Samaritan Hospital.

ALBERT F. A. KING, M. D., Washington, D. C., June 19th, 1878. Prof. of Obstetrics, University of Vermont.

D. W. YANDELL, M. D., Louisville, Ky., March 7th, 1878. Prof. of the Science and Art of Surg., and Clinical Surg. University of Louisville.

ROBT. BATTEY, M. D., Rome, Ga., Junc 7th, 1878.
 Emeritus Prof. of Obstetrics, Atlanta Med. Col- loge and Ex-Pres. Med. Association of Ga.

CLAUDE H. MASTIN, M. D., I.L. D., Mobile, Ala., June 8th, 1878.

Prof. H. C. BARTLETT, Ph. D., F.C.S. London, England, February 22d, 1876.

PRICE LIST.

F. LE ROY SATTERLEE, M. D., Pu. D., Professor of Chem. Nat. Med. and Therap. In the N. Y. College of Dent.; Prof. of Chem. and Hygiene In the Am. Vet. College, etc., etc.

SAMUEL R. PEBCY, M. D., Professor Materia Medica, New York Medical College.

"I have given LACTOPEPTINE a good through tilal, and have been greatly pleased with the excellent results that have followed its administration."

"1 have found great satisfaction in the use of LACTOPEP-TINE, and have ordered it frequently in cases of Dyspepsia, especially where there is want of tone and defective secre-tion."

"I have used LACTOPEPTINE with very good effect in a number of cases of Dyspepsia."

"I have used LACTOPEPTINE with great advantage in cases of feeble digestion."

"I have used LACTOPEPTINE both in hospital and private practice, and have found it to answer fully the purposes for which it is recommended. As an immediate ald to the diges-tive function, I know of no remedy which acts more di-rectly."

"I have made much use of LACTOPEPTINE, and take great pleasure in stating that it has rarely disappointed me. I shall, of course, continue to prescribe it."

"I have used LACTOPEPTINE in a case of Dyspepsia with satisfaction; I think well of it."

"I consider LACTOPEPTINE the very best preparation of the kind which I have ever employed, and for patients with feeble digestion I know of nothing which is equal to it."

"I find the preparation of LACTOPEPTINE contains with In itself all the principles required to promote a healthy di-gestion."

We also prepare the various Elixirs

THE NEW YORK PHARMACAL ASSOCIATION, 2 & 3 COLLEGE PLACE, NEW YORK.

P. O. BOX 1574.