Historic, archived document

Do not assume content reflects current scientific knowledge, policies, or practices.



index 62

OUR 119TH SEASON



GREENSBORO, N. C.

OUR LOCATION. Near Airport, 6 miles west of city limits, straight out Friendly Road.

DESCRIPTIVE, ILLUSTRATED

RETAIL CATALOGR A RECEIVED A JAN 2 3 196 * U. S. Department of Agriculture

FALL 1960 SPRING 1961

motel for the state of the stat

Office Phone CYpress 9-1711 Night Calls—CYpress 9-3545

Ornamentals and Fruit Trees

INDEX

Broadleaf Evergreens	2 to 11
Coniferous Evergreens	.12 to 15
Trees	15 to 22
Shrubs	23 to 24
Grape Vines	24 to 25
Fruit Trees	25 to 27
Rose Bushes	28



- PRICES in this catalog cancell all previous lists and quotations. Prices are subject to change without notice.
- "3 TO 4 FEET" means that the tree or plant will be 3 feet or over, but under 4 feet; and throughout the list the same.
- STOCK SPECIALLY SELECTED by customers at the Nurseries will be charged according to the value of the stock chosen, irrespective of catalog price.
- VISITORS WELCOME. You are invited not only to visit the office, but to go over the extensive grounds as well. There are more than 600 acres in the farm.
- OUR LOCATION. Near Airport, 6 miles west of city limits, on highway 421 to Winston-Salem. Our shipping point is Guilford College, N. C.
- TERMS, CASH WITH ORDER, except to persons who satisfy us as to their responsibility, when for their convenience accounts will be opened.
- AUTO-TRUCK DELIVERIES, based on actual cost, if no Government regulations to interfere, are made within a reasonable distance of our Nurseries. The advantages of truck delivery are many. Boxing is eliminated, stock arrives in much better condition, and the goods are landed on the ground within a short time after being dug.
- GUARANTEE: We exercise great care to keep our varieties true to name, and are willing at all times to resupply any stock that may prove otherwise, or to refund the amount paid us therefor (at our option) provided: the account was paid promptly, and we are advised within five years; it is mutually agreed that our responsibility ends with such action. No warranty as to productiveness of any tree or plant we sell is given. Orders shall be void should unavoidable injury befall the stock.
- REPLACEMENTS: When stock has been properly cared for, and the account paid promptly as agreed, any plants that fail to grow the first season will be resupplied once at half list price at our warehouse or equal value of other items; transportation and planting costs, if any, extra.

 ("Replacements" refer to retail sales only.)
- OFFICIAL INSPECTION. We furnish with each shipment a certificate that our Nurseries have been examined by the State Entomologist of North Carlina and found free from contagious diseases.

BROAD-LEAF EVERGREENS

This class of plant material is suited to the Piedmont section better than almost anything else, as you can have plants that are evergreen, and many of them bloom and berry, while some lend themselves to formal pruning.

ABELIA GRANDIFLORA

Glossy Abelia. White bell-shaped flowers from June till frost. Medium growth. Attractive bronzy foliage in the fall.

 $1\frac{1}{2}$ to 2 ft. 2.50 2 to 3 ft. 3.50

ABELIA GRANDIFLORA SHERWOODI

 $\frac{Dwarf}{quite} \, \frac{Abelia.}{dwarfish.}$ Flowers similar to above; the bush

18-24" spread . . 4.00 2 to $2\frac{1}{2}$ ft. spread 5.00 $2\frac{1}{2}$ to 3 ft. spread 5.50

ABELIA EDWARD GOUCHER

18-24". 3.00 2 to $2\frac{1}{2}$ ft. . . . 4.00 $2\frac{1}{2}$ to 3 ft. . . . 5.00

AUCUBA JAPONICA

Green Leaved Variety

12-15" 2.50 15-18" 3.00 18-24" 3.50

AUCUBA JAPONICA VARIAGATED

AZALEA CORAL BELLS

Shell or coral pink, deeper at center, single. 8 to 10". 2.50 10 to 12" 3.00

AZALEA HINODEGIRI

Brilliant ruby red scarlet, profuse bloomer; single. 6 to 8" spread. . 2.00 8 to 10" spread. .2.50

AZALEA HINOMAYO

Soft light pink, single. Midseason. Small narrow leaves; upright growth.

AZALEA SNOW

White flowers, semi-double. Compact; foliage light green.

8 to 10" 2.00 10 to 12". . . . 2.50

BERBERIS JULIANAE

Wintergreen Barberry. Green leaves, turning scarlet in the fall; prickly, medium, upright growth. Yellow flowers early spring, purple berries.

12-15" 3.00 15-18" 4.00



BERBERIS SARGENTI

New growth light green, later dark green; strong, wider growing than Julianae. Prickly foliage.

4-5 ft. 9.00 5-6 ft. 10.00

BERBERIS TRIACANTHOPHORA

Narrow leaves, 2 inches long, whitish flowers, blue berries. Grows to about 4-5 ft. 15 to 18^{H} 4.00 $1\frac{1}{2}$ to 2 ft. . . . 5.00

BUXUS CHINENSIS

BUXUS SEMPERVIRENS

American Boxwood. A well known slow growing plant with relatively small dark green leaves; usually taller than spread.

18 to 21". 7.00 21 to 24". . . . 8.00 24 to 30" 10.00

BUXUS SUFFRUTICOSA

Old English Dwarf Boxwood. Quite slow growing; small leaves, aristocratic.

10 to 12" 4.00 12 to 15". . . . 5.00 15 to 18" 8.00

CAMELLIA JAPONICA GREENSBORO RED

Dark green shiny foliage, a good grower, very hardy; grown in open fields here. The flower is semi-double, red with golden stamens.

 $l^{\frac{1}{2}}$ to 2 ft... 6.00

CAMELLIA SASANQUA - CLEOPATRA Rose - Pink - Semi-double

CAMELLIA SASANQUA

Pink Snow. 1 Gal. Can Plants. 3.50

CAMELLIA SASANQUA

Jean May. 1 Gal. Can Plants. 3.50



ELAEAGNUS FRUITLANDI

Medium size green leaves slightly gray above with silver underside; pinkish white berries in the spring; fragrant flowers in fall. More spreading than Pungens.

18 to 24" . . . 4.00 2 to $2\frac{1}{2}$ ft. . . . 5.00



ELAEAGNUS PUNGENS REFLEXA

Small green leaves, very brown scaly underneath, edges waved but little. Crimson berries in the spring, small fragrant flowers in the fall. More upright grower than Fruitlandi; hardy.

2 to $2\frac{1}{2}$ ft. . . . 4.00 $2\frac{1}{2}$ to 3 ft. . . .5.00 3 to $3\frac{1}{2}$ ft. . . . 6.00

EUONYMUS FORTUNEI CARRIEREI

Glossy Wintercreeper, 2 to $2\frac{1}{2}$ ft. . . . 3.50 $2\frac{1}{2}$ to 3 ft. . . . 4.00 3 to $3\frac{1}{2}$ ft. . . . 5.00

EUONYMUS PATENS (KIAUTSCHOVICA)

Bright green foliage, greenish white flowers in the spring; red berries in fall. Semi-evergreen except in protected localities. Medium growth. Quite hardy. Very heavy, mostly as wide as high. $1\frac{1}{2}$ to 2 ft. heavy. 3.00 2 to $2\frac{1}{2}$ ft. heavy 3.50 $2\frac{1}{2}$ to 3 ft. heavy 4.50

HEDERA HELIX

2½ " Pots 100-\$30.00 .	•	•	•	•	•	•	.40
HEDERA HELIX BALTICA Small Leaf Ivy							
$2\frac{1}{4}$ Pots 100-\$30.00 .		•	•	•		•	.40

ILEX aquifolium. English Holly 18-24" ins. B&B

English Ivv. Evergreen vine

18-24" ins.										
$2\frac{1}{2}$ to 3 ft.	B&B			•		•	•	•		7.00

ILEX CASSINE

Dahoon Holly. Small brilliant red berries; leaves bright green, medium length, very narrow, smooth edges, upright grower.

2 to $2\frac{1}{2}$ ft.....4.00 $2\frac{1}{2}$ to 3 ft....4.50



ILEX CORNUTA BURFORDI

Burford Holly. The leaves are shiny, medium size without spines except at the tip; vigorous, full growth, red berries.

 $1\frac{1}{2}$ to 2 ft. . . . 5.50 2 to $2\frac{1}{2}$ ft. . . . 7.00

ILEX CORNUTA COMPACTA Chinese Holly. Spiny folia medium to vigorous growe:	ge, large red berries,
18 to 24" 5.50	30 to 36" 9.00 $3-3\frac{1}{2}$ ft 12.00 15.00
ILEX CRENATA (I. FORTUM	
Japanese Holly. The parer ese varieties. Grows rath spread; the leaves light greater	nt plant of all the Japan- er upright, medium een, oval to oblong
wavy toothed; black berries $1\frac{1}{2}$ to 2 ft 5.00 2 to $2\frac{1}{2}$ ft 6.00	$2\frac{1}{2}$ to 3 ft 7.00
ILEX CRENATA CONVEXA (Small convex light green le dwarfish, spreading.	
12 to 15" spread . 4.00 15 to 18" spread . 5.00	30 to 36" spread 8.00 $3-3\frac{1}{2}$ ft 10.00
ILEX CRENATA GLOBOSA	
Dwarfish and compact; thic dark green, roundish at en	
12 to 15" spread 4.00	2 to $2\frac{1}{2}$ ft 7.00
12 to 15" spread 4.00 15 to 18" spread 4.50 18 to 24" spread 5.50	30 to 36" 8.00
18 to 24" spread 5.50	3-32 It 10.00
ILEX CRENATA MACROPHY Larger leaves than Crenata 18 to 24" 5.00	. Upright growth.
Very small (tiny) leaves; r. growth, only medium speed 18 to 24"4.50 2\frac{1}{2} to 3 ft	ather tall, upright
22 10 3 11	. 1.00
ILEX CRENATA PROSTRATA A prostrate form of Japane for low groups, bank planti	se Holly. Excellent ng, etc.
18 to $24^{11} cdot c$	
ILEX CRENATA ROTUNDIFO The foliage is dark green,	glossy, rounded at the
end; fairly dwarfish, comparing to $18^{11} \cdot $	2 to $2\frac{1}{2}$ ft 7.00 $2\frac{1}{2}$ to 3 ft 8.00
ILEX HUMEI NO. 1 The dark green leaves are nearly smooth edge; medium berries.	
	3 to 4 ft 7.50
ILEX HUMEI NO. 2 Large, somewhat upright d leaves. Bears most attrace	ark green prickly tive red berries.
2 to 3 ft 5.00	3 to 4 ft 7.50

ILEX VOMITORIA

Yaupon Holly. Small oblongish green leaves, margins slightly wavy-toothed. Bushy; gray bark.

Scarlet berries. Strong grower.

2 to $2\frac{1}{2}$ ft. . . . 4.00 $3\frac{1}{2}$ to 4 ft. . . . 7.00 $2\frac{1}{2}$ to 3 ft. . . . 5.00 4 to 5 ft. . . . 10.00 3 to $3\frac{1}{2}$ ft. 6.00 5 to 6 ft. . . . 12.00

6 to 7 ft. . . . 15.00

JASMINUM FLORIDUM

Everblooming Jasmine. Bright green foliage and stems; golden yellow flowers all summer. Low spreading, rambly growth; leaves alternate; semi-evergreen.

 $1\frac{1}{2}$ to 2 ft. spread 3.00 2 to 3 ft. spread 4.00

LAUROCERASUS CAROLINIANA

Carolina Cherry Laurel. Shiny light green medium size leaves. Tall, upright grower; takes pruning well.

2 to 3 ft. 4.00 4 to 5 ft. 6.50 3 to 4 ft. 5.00 5 to 6 ft. 7.50

LIGUSTRUM CORIACEUM

Slow growth, dark green, dwarf.

15 to 18" 5.00 18 to 24" 6.00 24 to 30". . . 7.50



LIGUSTRUM

JA PONICUM

Japanese Privet. Tall, medium narrow vigorous growth. Broad green leaves, creamy white flowers; clusters of purple berries.

MULTIPLE STEMS

2 to 3 ft. . . . 2.50 5 to 6 ft. . . . 5.00 3 to 4 ft. . . . 3.00 6 to 7 ft. . . . 6.00 4 to 5 ft. . . . 4.00 7 to 8 ft. . . . 7.00

LIGUSTRUM LUCIDUM LAURIFOLIA

Laurel-leaf Ligustrum. Glossy leaves, Veryhardy. 18 to 24" 4.00 24 to 30". . . . 5.00 30 to 36" . . . 6.00

LIGUSTRUM LUCIDUM MICROPHYLLUM

Small Leaf Lucidum. More compact than regular Lucidum; smaller, dark green leaves. Easily pruned to formal shape. $1\frac{1}{2}$ to 2 ft. 4.00

LIGUSTRUM LUCIDUM

<u>Lucidum</u> <u>Privet.</u> Wax or black-leaf. Medium growth, thrifty; prunes easily. Thick, dark green glossy foliage, blue berries.

 $1\frac{1}{2}$ to 2 ft. 4.00 $2\frac{1}{2}$ to 3 ft. . . . 5.00 2 to $2\frac{1}{2}$ ft. . . . 4.50 3 to $3\frac{1}{2}$ ft. . . . 6.00

LIGUSTRUM LUCIDUM NOBILIS

Upright; dark green foliage; medium grower. Suitable for tall, narrow location. $1\frac{1}{2}$ to 2 ft. . . . 4.00 2 to $2\frac{1}{2}$ ft. . . . 4.50 $2\frac{1}{2}$ to 3 ft. . . 5.00



Ligustrum lucidum -(wax or blackleaf)







Ligustrum lucidum nobilis

LIGUSTRUM LUCIDUM RECURVIFOLIUM

Crinkly-leaf Privet. Medium grower, spreading, compact. Leaves dark green, shiny, recurved, wavy or ripply. The general appearance is similar to the above, except more compact in comparison. $2 \text{ to } 2\frac{1}{2} \text{ ft. } \dots \text{ 4.50}$ $1\frac{1}{2} \text{ to } 2 \text{ ft. } \dots \text{ 4.00}$ $2\frac{1}{2} \text{ to } 3 \text{ ft. } \dots \text{ 5.00}$

LOROPETULUM CHINENSIS

Small leaves; white flowers in the early spring. 18 to 24" . . . 4.00 2 to $2\frac{1}{2}$ ft. . . 4.50 $2\frac{1}{2}$ to 3 ft. . . . 5.00

MAGNOLIA GRANDIFLORA

Makes a large tree; large leaves and large blooms. 2 to 3 ft. . . . 6.00 4 to 5 ft. . . . 10.00 3 to 4 ft. . . . 7.50 5 to 6 ft. . . . 15.00

NANDINA DOMESTIGA

Heavenly Bamboo. Foliage and berries turn red in fall, except in full shade; the red berries in large clusters. Creamy white flowers spring. $1\frac{1}{2}$ to 2 ft. . . . 3.50 2 to $2\frac{1}{2}$ ft. . . . 4.00 $2\frac{1}{2}$ to 3 ft. . . . 5.00

OSMANTHUS AQUIFOLIA (O. ILLICIFOLIUS)

Holly Osmanthus. Glossy dark green holly-like leaves; small fragrant white flowers in the early fall; blue berries. Does well in semi-shade.
15 to 18^{11} 4.50 $1\frac{1}{2}$ to 2 ft. . . . 5.00 2 to $2\frac{1}{2}$ ft. . . . 6.50

OSMANTHUS FORTUNEI

Leaves spiny toothed, usually dark green, ovalish, upright medium growth. 18 to 24" 5.00

PACHYSANDRA TERMINALIS



PYRACANTHA CRENULATA

Small dark green leaves, wavy toothed; more dense than most plants of this family; upright, but yet with good spread. Red berries. 4 to 5 ft. . . . 5.00 2 to 3 ft. . . . 3.50 5 to 6 ft. . . . 6.50 3 to 4 ft. . . . 4.00 6 to 7 ft. . . . 8.00

PYRACANTHA COCCINEA LINDLEYANA

A variety found in a block of regular coccinea. Has small to medium growth, somewhat spreading; light green leaves; orange berries that hang on till after Christmas -- perhaps its main attraction. Quite a worthy addition!

2 to 3 ft. . . . 4.00 3 to 4 ft. . . . 5.00 See picture - Page 10

PYRACANTHA COCCINEA PAUCIFLORA

Low, spreading, compact growth, small leaves, thorny. Orange red berries in the fall.

2 to $2\frac{1}{2}$ ft. spread 4.00 3 to $3\frac{1}{2}$ ft. spread 7.00 $2\frac{1}{2}$ to 3 ft. spread 6.00 $3\frac{1}{2}$ to 4 ft. spread 8.00



Pyracantha Coccinea Lindleyana - page 9



PYRACANTHA GRABERI

Roundish leaves; large red berries in the fall; strong semi-spreading growth, vigorous.

18 to 24" 3.00 2 to 3 ft. 4.00

PYRACANTHA LALANDI

White flowers in the spring, orange berries in the fall. Dark green leaves. Tall somewhat open growth. Quite hardy.

2 to 3 ft. 4.50 4 to 5 ft. . . . 7.50 3 to 4 ft. 5.50 5 to 6 ft. 9.00

PYRACANTHA YUNNANENSIS

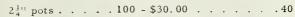
VIBURNUM RHYTIDOPHYLLUM

Crenato-Serrata. Dark green oblong leaves; bright red berries that hang on till January. Strong sprawling growth.

15 to 18" . . . 3.50 18 to 24" . . . 5.00

Leatherleaf Viburnum. Ra	ther large, coarse,
dark green leathery leaves.	
Red berries in summer.	$3\frac{1}{2}$ to 4 ft 10.00
$2\frac{1}{2}$ to 3 ft 5.50	4 to 5 ft 12.00
$3 \text{ to } 3\frac{1}{2} \text{ ft}$ 7 00	5 to 6 ft 14.00

VINCA MINOR Periwinkle.





Pyracantha Coccinea Paucifolia - See Page 10



Pyracantha Lalandi - See page 10



Pyracantha Yunnanensis - See Page 10

CONIFEROUS EVERGREENS

All of our evergreens have been sheared, given ample space for top and root growth, and are graded according to standards adopted by the American Association of Nurserymen. All will be carefully balled and burlapped.





Above Hovey's Arborvitae

Left Globe Arborvitae

Top Left Woodward Globe

CUNNINGHAMIA LANCEOLATA

 China-Fir.
 Evergreen tree.
 Foliage useful for

 arrangements.
 5 to 6 ft....
 10.00

 4 to 5 ft...
 7.50
 6 to 7 ft...
 15.00

JUNIPERUS chinensis pfitzeriana. Pfitzer juniper. Broad growth, dark green foliage. Does well everywhere.

18 to 24" spread 4.50 $2\frac{1}{2}$ to 3 ft. spread 6.00 2 to $2\frac{1}{2}$ ft. spread 5.00 3 to 4 ft. spread 8.00

JUNIPERUS chinensis pfitzeriana compacta. Compact pfitzer. A lighter green than the above, more compact growth, finer foliage.

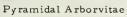
15 to 18 spread 4.50

JUNIPERUS communis. English juniper. Upright growth. Wider than Ashford.

 $\frac{1}{2}$ to $2\frac{1}{2}$ ft. 3.50 3 to 4 ft. 5.00 $2\frac{1}{2}$ to 3 ft. 4.00 4 to 5 ft. 5.50

JUNIPERUS communis Ashfordi. Upright, narrow growth. 3 to $3\frac{1}{2}$ ft. 5.00 4 to 5 ft. . . . 8.00 $3\frac{1}{2}$ to 4 ft. . . . 6.00 5 to 6 ft. . . . 9.00







Spiny Greek Juniper

JUNIPERUS communis hibern upright growth. 1rish Juni	per.
$2\frac{1}{2}$ to 3 ft 4.50 3 to 4 ft 6.00	
JUNIPERUS excelsa stricta. Blueish green foliage, coni	ical shape, medium
growth. 2 to $2\frac{1}{2}$ ft 4.50	
PINUS strobus. White Pine. Silver foliage.	
5 to 6 ft 12.00	
RETINOSPORA PISIFERA. O green foliage.	
green foliage. $2\frac{1}{2}$ to 3 ft 5.00 3 to 4 ft 6.00	5 to 6 ft 10.00
RETINOSPORA plumosa. Plumosa.	
$2\frac{1}{2}$ to 3 ft 5.00 3 to 4 ft 6.00	4 to 5 ft 7.00 5 to 6 ft 10.00
RETINOSPORA plumosa aurea about same as above, exce	
$2\frac{1}{2}$ to 3 ft 5.00	$3\frac{1}{2}$ to 4 ft 8.00
3 to $3\frac{1}{2}$ ft 6.00	4 to 5 ft 10.00
RETINOSPORA plumosa virio pact, green foliage.	
4 to 5 ft 7.00	5 to 6 ft 8.00
RETINOSPORA squarrosa. L $2\frac{1}{2}$ to 3 ft 5.00	
3 to 4 ft 7.00	5 to 6 ft 10.00
THUJA occidentalis globosa.	
15 to 18" 3.00 18 to 24" 4.00	







Above Left Ashford Juniper

Above English Juniper

Left Irish Juniper

			Hovey Arborvitae	
18 to	24".	 . 3.50	2 to $2\frac{1}{2}$ ft	4.50
		$2\frac{1}{2}$ to 3 ft.	5.00	

THUJA occidentalis	Woodwardi.	Woodward Globe
Arborvitae.	15	to 18" 3.50
12 to 15"	2.50 18	to 24" 4.50


THUJA occidentalis nigra. Wintergreen arborvitae. Holds winter color better than the above. $18 \text{ to } 24^{\text{H}}. \quad . \quad . \quad 3.50 \qquad 2\frac{1}{2} \text{ to } 3 \text{ ft.} \quad . \quad . \quad 5.00$ $2 \text{ to } 2\frac{1}{2} \text{ ft.} \quad . \quad . \quad 4.00 \qquad 3 \text{ to } 4 \text{ ft.} \quad . \quad . \quad 7.00$

THUJA occidentalis pyramidalis. Americal midal arborvitae. 3 to $3\frac{1}{2}$ ft 18 to 24 " 3.50 $3\frac{1}{2}$ to 4 ft 2 to $2\frac{1}{2}$ ft 4.00 4 to 5 ft $2\frac{1}{2}$ to 3 ft 4.50 5 to 6 ft	5.00 5.50 7.00
THUJA Orientalis aurea nana. Berckman's Arborvitae. 2 to $2\frac{1}{2}$ ft 6.00 $2\frac{1}{2}$ to 3 ft	
In addition to plants listed growing in our we also carry quite an extensive line of p in cans, mostly one-gallon size. Here is partial list:	lants
CONTAINER GROWN PLANTS	l Gal.
CAMELLIA SASANQUA PINK SNOW CAMELLIA SASANQUA JEAN MAY ILEX HELLERI ILEX ROTUNDIFOLIA ILEX CONVEXA ILEX BURFORDI PYRACANTHA GRABERI PYRACANTHA LALANDI PYRACANTHA YUNNANENSIS CRAPE MYRTLE ABELIA GRANDIFLORA	\$ 3.50 3.50 3.00 2.00 2.00 2.00 2.00 2.00 2.00 2.0
CYDONIA JAPONICA, RED	2.00
EUONYMUS ALATUS COMPACTUS MAGNOLIA SOULANGEANA MAGNOLIA STELLATA	2.00 3.00 3.00
SHADE AND FLOWERING TREE	s
ACER Dasycarpum, Silver Maple. A fast g maple with silvery leaves on underside. 6 to 8 ft	
ACER SACCHARUM. Maple, Sugar. Tall, rich red and yellow fall foliage. One of the best shade trees. 10 to 12 ft $1 - 1\frac{1}{2}$	the very
AMYGDALUS Persica, Flowering Peach. If flowering. Grows like an ordinary peach but has large double red, white, or pink if 4 to 5 ft	tree, flowers.
CERCIS Canadensis. Red Bud. Rose pink in spring; leaves heart shaped. Tall, broagrowth. 2 to 3 ft 1.50 4 to 5 ft	ad, bushy . 2.00
CORNUS florida. White Dogwood. Large, white flowers in spring, followed by red in fall. Foliage colors brilliantly in the 2 to 3 ft 2.70 4 to 5 ft. B& 3 to 4 ft 3.70 5 to 6 ft. B&	berries fall. B 6.00

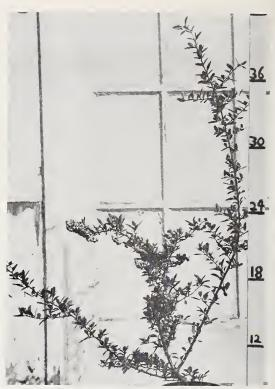
CORNUS florida rubra. Pink flowering dogwood 2 to 3 ft 5.00 3 to 4 ft 7	
MALUS. Flowering crab apple. Varieties: Eleyi. Purple. Atropurpurea. Purplish red, dark red fruit Hopa. Pink flowers, orange red fruit. 3 to 4 ft 2.50 4 to 5 ft	
PRUNUS Newport. Purple-leaf plum. Red foliowhite flowers in spring. 3 to 4 ft	age,
PRUNUS subhirtella pendula. Japanese weepir cherry. Pink flowers in spring, umbrella-lappearance. Grows tall. 6 to 7 ft	
PRUNUS kwanzan. Double pink flowering cher Late blooming. 5 to 6 ft	ry.
QUERCUS palustris. Pin Oak.	Each
$\begin{array}{cccccccccccccccccccccccccccccccccccc$	34.00 44.00 50.00 49.00 65.00 75.00 80.00 58.00 70.00
QUERCUS phellos. Willow oak. 6 to 8 ft 8.00 8 to 10 ft 10 10 to 12 ft 16.00	.00



Ligustrum lucidum



Ilex rotundifolia



Pyracantha lalandi l gal. can



Pyracantha lalandi 4 gal. can



Ilex crenata hetzi l gal. can



Ilex helleri - 1 gal. can



Ilex Burfordi



Ilex convexa - 1 gal. can



Typical field of Ligustrum lucidum 7500 in this block

We have large specimen nursery grown trees in Pin Oaks, Willow Oaks, Live Oaks, 5", 6" and 8" and larger. If interested, write for special prices.

Finest quality container grown material

Thousands of beautiful plants, two years in one gallon cans, bushy and compact. These plants have had the best of care as to soil mixture, fertilizer, and water. Not the usual run of container stock, as you will see when you send your order in. Personal inspection invited.

11.67	£ 2 00	- 1
Abelia grandiflora	\$ 2.00	
Aucuba japonica green	2.00	11
Camellia sasanqua Pink Snow	3.50	11
Camellia sasanqua Jean May	3.50	11
Crape Myrtle, red or pink	2.00	11
llex Burfordi	2.00	11
llex cornuta compacta	2.00	ш
llex cornuta rotunda	3.00	1.1
Ilex crenata convexa	2.00	11
Ilex crenata convexa hetzi	2.00	11
llex crenata helleri	3.00	11
Ilex crenata rotundifolia	2.00	11
llex vomitoria nana	2.00	11
Ligustrum lucidum	2.00	ш
Osmanthus aquifolium	2.00	11
Osmanthus fortunei	2.00	11
Pyracantha graberi - berried	2.00	11
Pyracantha lalandi - Berried	2.00	ri .
Pyracantha lalandi - 4 gal.	5.00	tt.

FLOWERING SHRUBS

Ornamental flowering shrubs add variety to the land-
scape. Although leafless most of the winter, many
have colorful twigs and berries, and all have beauty
in the form of flowers, or foliage. Plant more shrubs.
We list a few of the leaders, but if there are others
you would like to have, write to us for prices.

- CYDONIA japonica rubra. Red flowering quince. Upright growth. Early spring red flowers. 18 to 24". . . . 1.50
- FORSYTHIA Lynwood Gold. Erect growth, blooms profusely, golden yellow. One of the newest and best. 2 to 3 ft. 2.50
- FORSYTHIA Spectabilis. Bright yellow, free flowering. 2 to 3 ft. 2.00
- HYDRANGEA PANICULATA GRANDIFLORA. Flowers late summer, white, gradually turning pink. Very showy. Grows well in partial shade. $l\frac{1}{2}$ to 2 ft. . . . 1.50
- LAGERSTROEMIA INDICA. Crape Myrtle. Red, pink, white.

2 to 3 ft. 2.50 4 to 5 ft. 5.00 3 to 4 ft. 3.50 5 to 6 ft. (6.00) (pink only)

LONICERA fragrantissima. Winter honeysuckle. Fragrant white flowers in early spring. Almost evergreen and fine for hedges.

2 to 3 ft. 1.50 3 to 4 ft. 2.50

PHILADELPHUS coronarius. Sweet Mock Orange. White fragrant flowers.

2 to 3 ft. 1.50 3 to 4 ft. 2.00

PHILADELPHIS virginalis. Large, waxy white flowers, very fragrant, semi-double.

2 to 3 ft. 2.50

- SPIREA THUNBERGI. Earliest of all spireas. Tiny white flowers, fine, lacy foliage, growth dwarf. 18 to 24". . . . 1.50 24 to 30". . . . 2.50
- SPIREA VANHOUTTEI. One of the most popular spireas for mass effect.

2 to 3 ft. 1.50 3 to 4 ft. . . . 2.50

- VIBURNUM CARLESI. Very fragrant early spring flowers, pale pink. 18 to 24" B&B. . 7.50
- VIBURNUM BURKWOODI. Evergreen. Flowers white and very fragrant. Grows about 6 to 8 ft. tall, leaves small shiny.

24 to 30". . . . 5.00 30 to 36". . . . 6.00 3 to 4 ft. . . . 7.00

shrub with blue flowers in late summer. Grows tall. 2 to 3 ft 1.50 4 to 5 ft 3.50
WEIGELA ROSEA. Pink Weigela. 2 to 3 ft 1.50 3 to 4 ft 2.00
GRAPE VINES
Bunch Sorts, 2 year 1.00 MOORE'S EARLY Medium size; black. Very similar to Concord except earlier.
FREDONIA Very fine quality, black, and should be planted in every collection.
PORTLAND Another new sort with us, white, and of the best quality.
LUTIE Small bunches, medium to large berries; skin brownish red; flesh pale green, juicy.
NIAGARA Bunches medium, berries large; skin light green; juicy, tender, mid-season; keeps well.
CONCORD Large bunches and berries; glossy blue-black; flesh solid, juicy, fine grained.
CATAWBA Coppery red; large bunches, medium size berries juicy, sprightly, sweet and rich.
SCUPPERNONG OR MUSCADINE FAMILY Strong Plants 1.50
HUNT Earlier than Scuppernong. One of the best black varieties; large berries of excellent flavor.

SCUPPERNONG

Bronze colored skin; flesh juicy, musky, sweet, sprightly; excellent quality.

TOPSAIL

Rated as being better quality than Scuppernong; crisp, fine sweet flavor; pearly green color.

JAMES

Largest berries of the family; black; flesh meaty, quality medium. Late ripening.

> BURGAW (Double Purpose)

There has been originated at the Willard Test Farm new varieties of this family of grape, sorts that not only bear fruit without a male, but they themselves pollenize other varieties. This Burgaw is one of the best of this class; it is highly productive; black shiny berries of fine quality.

APPLE TREES

7 YELLOW TRANSPARENT.

Medium size, skin pale yellow; flesh white tender, juicy, sub-acid. June.

FEARLY HARVEST.

Medium size; skin pale waxen yellow; flesh white, fine, crisp, tender, juicy, sub-acid, mild.

TRED JUNE.

Medium size, skin dark red; flesh white, fine, tender, juicy, brisk sub-acid.

-HORSE.

Large; skin yellow, with occasional blush next to the sun. An old time favorite. August.

GRIMES GOLDEN.

Medium size; both skin and flesh a rich yellow; fine flavor. Fall.

> YELLOW DELICIOUS.

Large size; yellow skin and flesh; late fall.

DELICIOUS, RED.

Large size, red and yellow skin; flesh fine grained, juicy. Late fall - early winter.

STAYMAN.

Medium to large; skin yellow and red with dots; flesh yellow, firm, tender, crisp, juicy, aromatic, sprightly, pleasantly sub-acid.

WINESAP.

Medium size; skin red on yellow; flesh yellow, firm, crisp, sprightly, sub-acid, universally good. Winter.

FIVE IN ONE. (APPLE)

Five different varieties budded on one stem, ripening from quite early till late. "The city man's orchard." 4 to 5 ft. 3.50

PLUM TREES

TABUNDANCE

Medium, roundish; skin yellow purplish-crimson; flesh yellow. Juicy. Sub-acid.

7 RED JUNE

Early; medium size. Pointed; red skin; yellow flesh.

BLUE DAMSON

PEAR TREES

BARTLETT

Large, russet; flesh fine grained, melting, juicy, very good.

KIEFFER

Large size, productive; skin yellow with vermillion cheek; flesh yellowish; very juicy; good when ripened to perfection. Late.

7 ORIENT

Blight resistant. Good quality.

PINEAPPLE (DIXIE)

Blight resisting. Large and handsome, with a pleasing odor when ripe.

SECKEL

Small size; skin yellow; flesh fine grained, very juicy, melting; aromatic. August.

PEACH TREES

4 to 5 ft. 1.50 5 to 6 ft. 1.70

MAYFLOWER

Earliest; medium size; skin creamy white, mottles red all over; flesh greenish white, tinged red; tender, juicy, good. Showy flowers, cling. Ripens 50 60 days before Elberta.

DIXIEGEM

Medium size; skin with red blush, attractive; flesh yellow, fine texture, excellent flavor. Freestone when fully ripe. Ripens 32-36 days before Elberta.

GOLDEN JUBILEE

Medium to large; well-colored; flesh yellow, tender, juicy, sweet, of fine quality; reddish, hardy blossom. Freestone. Ripens 25-30 days before Elberta.

BELLE OF GEORGIA

Large; skin white with red cheek; flesh white, tinged with red, juicy, tender, sweet, good. Freestone. Ripens 4 - 6 days before Elberta.

EARLY ELBERTA

Medium size, quite roundish; skin golden yellow with light reddish blush; light yellow flesh of excellent quality. Large pink ornamental blossoms. Freestone. Ripens 3 - 4 days before Elberta.

ELBERTA

Large; skin golden yellow slightly striped with red; flesh same, juicy, firm but tender, good. Freestone.

J. H. HALE

Large, round; skin lemon yellow, overspread with dark red; flesh firm, yellow, red around pit, juicy, sweet, sprightly, good. Freestone. Ripens 3-4 days after Elberta.

CHERRY TREES

4 to 5 ft. TARTARIAN

Large dark red, nearly black. Sweet.

GOVERNOR WOOD

Large; light yellow. Sweet.

MONTMORENCY

Large; rich red, Tart.

FIG BUSHES

BROWN TURKEY

Size medium to large; color coppery-brown; flesh white or slightly amber colored, shading to pink about the seed; flesh solid, excellent.

CELESTE

Small to medium, skin violet color; flesh light to rose at center; juicy, sweet, excellent.

PECANS

4 to 5 ft.

STUART

Produces a strong tree. Nuts are large, medium thin, good quality. Stands cold better than most Southern varieties.

, SCHLEY

Medium to large, with very thin shell and highest quality, often referred to as "Paper Shell".

ROSES

2-year No.	Ι,	field	grown	plants,	\$1.50	each	except
as noted.							

RED

ETOILE	DE	HOLLAND	POINSETT	ΊΑ
RED RA	DIA	NCE	CRIMSON	GLORY
	C	HARLOTTE	ARMSTRONG	

PINK

EDITOR MCFARLAND THE DOCTOR PINK RADIANCE

YELLOW

ECLIPSE GOLDEN CHARM SOEUR THERESE

MULTI-COLOR

TALISMAN

WHITE

REX ANDERSON K. A. VIKTORIA

PATENTED ROSES

RED	
CHRYSLER IMPERIAL	\$2.50
NEW YORKER	2.50
PINK	
HELEN TRAUBEL	
PINK PEACE	
MONTEZUMA - GRANDIFLORA	2.75
CARROUSEL - GRANDIFLORA	2.00
WHITE	
WHITE KNIGHT	3.00
YELLOW	
SUTTER'S GOLD	2.25
PEACE	2.50
CLIMBERS	
CLIMBING TALISMAN	
CLIMBING CALEDONIA - WHITE	
CLIMBING CECILE BRUNNER	1.50
(SWEETHEART ROSE)	
CLIMBING ETOILE DE HOLLAND	1.50
CLIMBING NEW BLAZE - RED	1.50
CLIMBING DAWN - PINK	1.50
CLIMBING PAUL'S SCARLET - RED	1.50
CLIMBING PEACE - YELLOW	2.25



