

HAPPY MATHS

Shapes and Data



Written by **Mala Kumar**Illustrated by **Angie & Upesh**



'Happy Maths - 2: Shapes and Data' by Mala Kumar

Illustrations: Angie & Upesh

© Pratham Books, 2008

Third English Edition: 2013

ISBN: 978-81-8263-907-2

Typesetting and layout: Pratham Books, New Delhi

Printed by:

EIH Limited Unit Printing Press, Manesar

Published by: Pratham Books www.prathambooks.org

Registered office:

PRATHAM BOOKS # 621, 2nd Floor, 5th Main, OMBR Layout Banaswadi, Bangalore 560 043 T: +91 80 42052574

Regional Office:

New Delhi T: +91 | 1 | 4 | 1042483



Some rights reserved. This book is CC-BY-3.0 licensed. Which means you can download this book, remix illustrations and even make a new story - all for free! To know more about this and the full terms of use and attribution visit http://prathambooks.org/cc.



Happy Maths - 2

Shapes and Data



Written by Mala Kumar

Illustrated by Angie & Upesh



Sankhya and Ganith have been learning a lot of things in their mathematics class.

Join Sankhya and Ganith in their happy discoveries about mathematics.

Zzero and Eka are friends of Sankhya and Ganith.

In this book, Sankhya and Ganith learn that different shapes have different properties. They also try to understand how to make sense of all the information that they gather.

Sankhya likes to skip.

The last time her brother Ganith counted, she skipped a 110 times in 5 minutes!


Ganith tried it too.

He skipped 30 times... tripped and fell down.

It's fun to count sometimes.

Numbers are just one part of mathematics.

This book tells you how you can play with mathematics.
You see it can be fun almost all the time.




The Funny Cricket Ground

Hello, my name is Zzero.

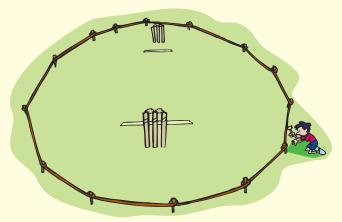
And this is my friend, Eka. That makes two of us.

With you for company, we will be three. And if you get all your friends to join us.... why we can be a cricket team, or a hockey team or even the entire stadium of football fans, or.... That reminds me, I have to be at the cricket match between Aryanagar and Bhaskaragram. You see, I'm the Umpire! I hope you will help me keep count.




The cricket ground in Aryanagar is large. Its boundary is not clear. Sometimes, the boys put pegs around it at equal distances and they put a rope around the pegs. The rope becomes the boundary. If the pegs are put neatly, we get a circle.

Sometimes, when one of the boys is a bit lazy and does not measure the distance between two pegs carefully, the shape of the field changes. When a match is boring, the crowd stays away.



But when there is an interesting match, the viewers come closer and closer to the pitch and the field takes on different shapes depending on which side of the crowd is pushing in stronger!




Most professional cricket grounds should be large enough to mark an oval boundary measuring 65 metres from the stumps at either end of the wicket. Official cricket fields in the world usually measure about 90 to 150 metres across.

At Aryanagar, rules keep changing.

Ashwin, the tallest fellow in Aryanagar wants a square field.

Little Meenu wants a small, circular field.

Samir, the strongest boy in Aryanagar wants a large, pentagon shaped field.



Draw cricket fields in different shapes. Do all these shapes have names?

If you had to have a cricket ground with straight lines as boundaries, what is the smallest number of straight lines that you would require to form a field?

If a batsman hits a boundary, he gets four runs. If you were a batsman, what shape of field would you like to play on? Why?

In a circular field, the stumps on either end of the pitch are 65m from the boundary. The pitch is 20m long. Would you be able to tell how long the rope of the boundary should be?



Try This

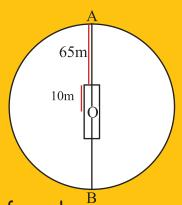
In a circle, the centre O is equidistant from every point on the circle.

Pitch length = 20m

Radius of circle=10m + 65m = 75m

Circumference of a circle is given by the formula -

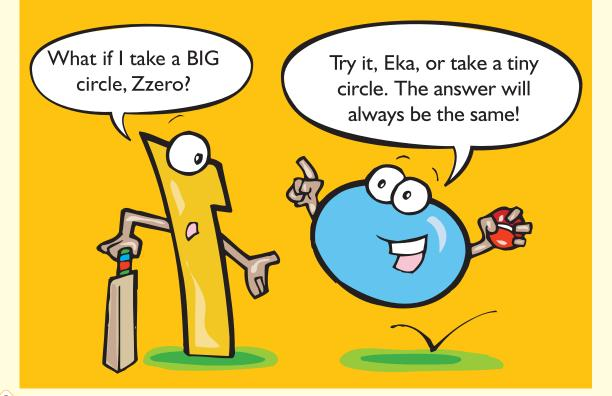
Circumference = $2\pi r$



What's π?

Pi is a value. When you divide the circumference of a circle by its diameter, you always get 22/7.

Take any circle. Measure its circumference. Measure its diameter. Divide the circumference by its diameter. Answer = 22/7.




Floor Designs

Sankhya was making a rangoli on the floor.

Ganith did not like it. "Akka, why do you always make rangolis that look like jalebis? See, I will make a new rangoli."

Ganith made some straight lines on the mud floor.

Sankhya giggled. "Your rangoli looks like a lot of bricks. I don't like that."



Ganith looked up at the mango tree nearby. He drew a square to represent the tree.

Sankhya drew a smaller square inside the big square to show the base of the tree.

Ganith went around the garden and brought a huge mound of flowers for her to decorate the *rangoli* with.

Sankhya started keeping the flowers on the inner square.

Four flowers fitted side-by-side on one side of the inside square.



After Sankhya had filled the square with flowers, she put flowers on top of these. She repeated this four times. The *rangoli* now looked like a solid tower.

Sankhya picked up some more white powder and started humming to herself. As she sang, her hands flew on the floor and soon she had a beautiful figure that had many curves. It did not have any sharp corners.

"Akka, you are an artist!" said Ganith.


I. Do you like to do freehand drawing? Can you draw this figure without lifting your pencil off the paper or retracing your lines?



- 2. Draw the *rangoli* that Sankhya and Ganith drew and then decorated with flowers.
- 3. How many sharp 'corners' does this figure have?
- 4. How many flowers did Sankhya use to decorate the rangoli?
- 5. Instead of 4, if Sankhya had used 10 flowers along each line of the inner square, how many flowers would she have needed to make a 'tower' 10 floors high? (Or you could say, 10 flowers high!)







So Much Information!

"Today's weather - warm and sunny throughout the day, heavy rain expected in the evening," said a stylish newsreader on television.

"You better carry your umbrella, Sankhya," cautioned Amma.

"I think I'll cut the grass in the backyard tomorrow," said Father.

"I'm going to make paper boats of all kinds. Yippee!" danced Ganith.



Data

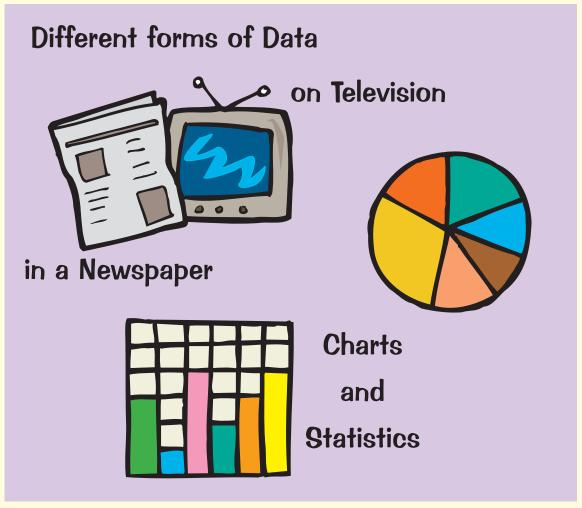
Data is nothing but information.


Actually, the singular of data is datum. Funny word!

We use data to form opinions, to make arrangements, to organise matters and to inform others.

Sankhya and her family used the data from the news on television to organise their time. Mathematical data is very useful too.

We use mathematical data, also called statistics, in many ways.





Sankhya likes writing tests. Her marks indicate whether she has learnt her lessons well. When she gets 'above average' marks she feels happy.

But what does average mean?

Let's see. These are the marks out of 100 that Sankhya and her 19 classmates got in the last mathematics examination.

74, 65, 35, 57, 59, 53, 44, 88, 97, 33, 86, 88, 88, 45, 61, 79, 88, 56, 57, 67.

Let us add all these marks.

$$74 + 65 + 35 + 57 + 59 + 53 + 44 + 88 + 97 + 33 + 86 + 88 + 88 + 45 + 61 + 79 + 88 + 56 + 57 + 67 = 1320$$
.

The number we get when we divide the sum by the number of students is called Arithmetic Mean, or average.

1320 divided by 20=66.

Mean score in Sankhya's class in mathematics is 66. Anyone who gets around this has scored average marks. Students who get higher marks than the mean have scored above average marks. Students who score much less than the mean need to do much better in the next examination!

Mode

What have most students in Sankhya's class scored?

| 30 | 41 | 51 | (| 61 🗸 | 71 | 81 | |
|------|----|-------------|-------------|------|----|-------------|--|
| 31 | 42 | 52 | (| 62 | 72 | 82 | |
| 32 | 43 | 53 | √ (| 63 | 73 | 83 | |
| 33 🗸 | 44 | √ 54 | (| 64 | 74 | √ 84 | |
| 34 | 45 | √ 55 | (| 65 🗸 | 75 | 85 | |
| 35 🗸 | 46 | 56 | √ (| 66 | 76 | 86 | √ |
| 36 | 47 | 57 | √√ (| 67 🗸 | 77 | 87 | |
| 37 | 48 | 58 | 6 | 68 | 78 | 88 | $\checkmark\checkmark\checkmark\checkmark$ |
| 38 | 49 | 59 | √ (| 69 | 79 | √ 89 | |
| 39 | 50 | 60 | - | 70 | 80 | 90 | |
| 40 | | | | | | 97 | \checkmark |

Let's put the marks in ascending order, that is, from the lowest to the highest.

Mode is the figure that appears most often in the list.

In the list 88 is the Mode.

Median

Median is the number that appears in the middle of the list after you have put it in descending or ascending order.



In a group of 20 numbers, the 10th and 11th numbers are in the middle. Median is the value between these two numbers that is between 61 and 65.

Median in this example is 63. (61+65/2=126/2=63)

Sankhya is Confused

"In the Class 10 Board examinations, 50% of students have passed. 10% of students who have passed are from the urban centres in the State. While 80% of girls who have passed have scored first class marks only 70% of boys have secured first class." Sankhya read from the day's newspaper.

"How did the newspaper get so much information in one day? No one came to Aryanagar to find out. So how do they know how the boys and girls in our school have fared in the examinations?" asked a very confused Sankhya.

"Forget that, Sankhi, come here and help me sort these answersheets," requested Amma.





Sankhya's mother is a geography teacher in Aryanagar Vidyamandir.

"Put all Class 5 papers here, Class 4 papers in this pile, and Class 6 papers here."

Mother and daughter counted the number of answer copies in each class. Sankhya spent the day helping her mother to fill up the record book that had columns for Name, Marks and Comments.

At the end of the day, Sankhya could guess some things clearly:

- There were more students in Class 4 than in Class 5.
- The Class 6 answer papers were thicker than the answer papers of Class 4.
- More girls in Class 6 had passed than boys.
 An equal number of girls and boys had passed in Class 4.

Now, let's go back to the newspaper.

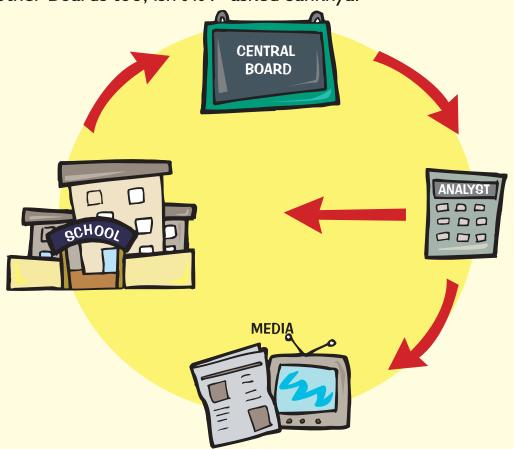
Schools send their lists with the names of students to a Central Board. After the papers are corrected, the Central Board makes a list with the names of all the students and their marks.

People called Analysts or Statisticians read this information, understand it, and write it in the form of tables so that we can understand the information easily.

The table is given to newspapers, television channels and to all the schools in the country immediately.

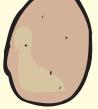
Over 6,00,000 students wrote the Class 10 examinations in the CBSE Board in 2006.

"And lakhs of students must have written the Class 10 exams of other Boards too, isn't it?" asked Sankhya.



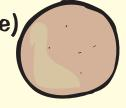
"Yes, Sankhya. Now call Ganith and I'll teach you how to make rotis."





Sankhya's roti looked like this. (An Oblong)


Amma's roti looked like this. (Perfect Circle)



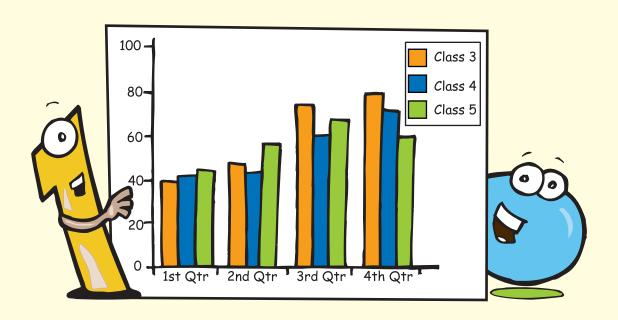


Ganith's roti looked like this. (Shapeless)

- 1. If the full *roti* represents 100 per cent of students who took up the Class X CBSE examination, what part of the *roti* would represent the pass percentage?
- 2. Students write examinations either in urban centres or rural centres. What part of the *roti* would represent the percentage of students who have passed from rural centres?
- 3. Take another *roti*. Can you show the percentage of boys who have secured a first class?



Reading a Picture



A chart can be of many kinds.

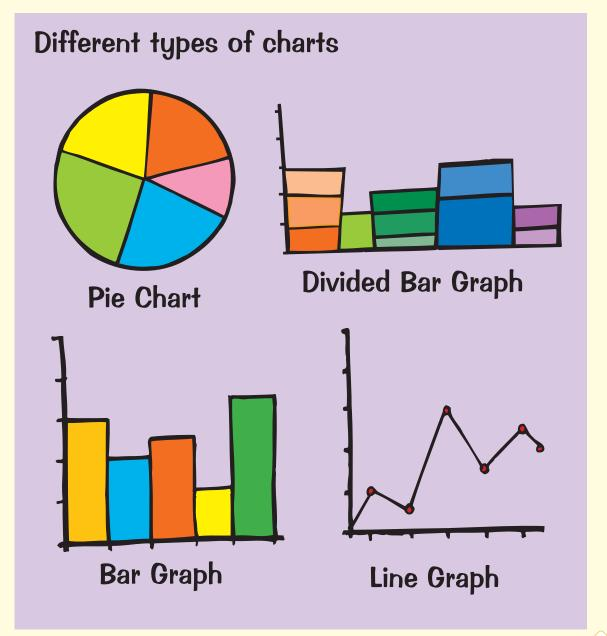
It is an easy-to-understand representation of information.

A chart in mathematics can be very helpful. Take a look at the chart presented here. The vertical line shows average marks of a class, 0 to 100. Average=Sum of the marks of all the students in the class divided by the number of students.

- If the sum of marks of 40 students is 2800, then the class average is 70 marks.
- The coloured blocks represent the four Quarterly (Qtr) Examination marks obtained by each class.
- Just by looking at the picture, what are the things that you can learn about the three classes?

- 1. Which class has shown the most improvement?
- 2. Have students of Class 4 improved?
- 3. What can you say about Class 5 students?

When you see different shapes around you, study them. See if there is anything special about these shapes. Then you can record your observations in the form of charts.



Sankhya and Ganith now enjoy reading the newspaper!

They try to convert several news items into graphs or drawings!

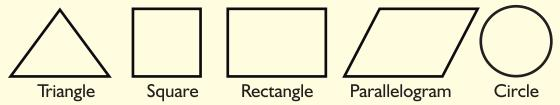
You can do it too!



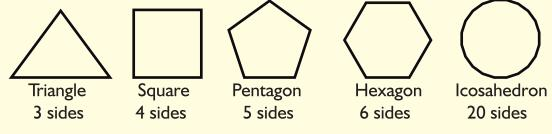
Answers

Answers to 'The Funny Cricket Ground' Page 7

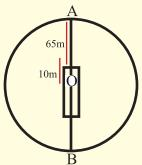
I. Some shapes do not have names. In mathematics, a section of study is called geometry. Under this section, we study shapes called triangles, squares, rectangles, parallelograms, circles and some others.



2. Three straight lines on a single plane will form a triangle. So we need at least three straight lines to form a closed figure like a cricket ground. Try to see what happens when you keep extending the triangular shape by adding one more straight line to the formation. (You get a square, a pentagon, a hexagon.... and finally a circle!) And one curved line is enough to form a closed figure... a circle!



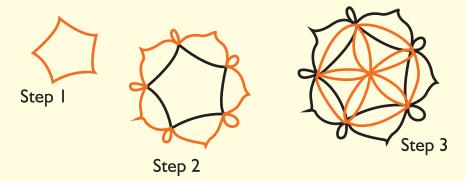
3. Zzero would like to play in a field whose boundary makes a circle. That way every point on the boundary rope would be approximately the same distance from him.



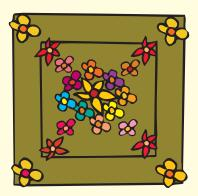
4. Pitch length = 20m, Midpoint = 20/2 = 10m. Radius of circle=10+65m = 75m Circumference of a circle= $2 \times \pi \times r$ where $\pi = 22/7$, r=radius, Circumference = $2 \times 22/7 \times 75 = 471$ metres (approximately)

Answers to 'Floor Designs' Page 11

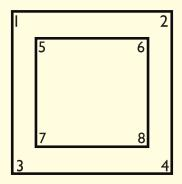
1. There are 3 steps to this rangoli.



2. Hope you enjoyed drawing a design and decorating it with flowers!




3. 8 corners. In geometry, these are called angles.



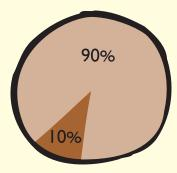
- 4. 16. She arranged four flowers in a row. In a square, the sides are equal. So if there were four flowers in a row, there would be four in a column. 4+4+4+4=16. A simpler method is to multiply 4 (in a row) by 4 (in a column). $4 \times 4=16$.
- 5. 1000 flowers.

Answers to 'Sankhya is confused' Page 21


I. Half a roti.



2. 90%.

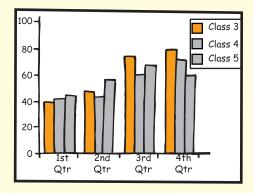


3. 70%. 30% of those who passed did not get a first class.

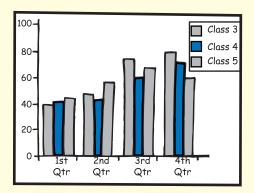


Answers to 'Reading a Picture' Page 23

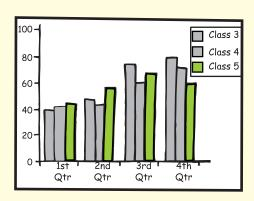
1. Class 3 showed the best improvement of the three classes, from an average of below 40 marks to over 80 marks.



2. Students of Class 4 have improved from getting an average of 42 marks to over 70 marks.



3. Class 5 students did not do as well in the final exam as in the previous examination.





Pratham Books was set up in 2004, as part of the Read India movement, a nation-wide campaign to promote reading among children. Pratham Books is a not-for-profit organization that publishes quality books for children in multiple Indian languages. Our mission is to see "a book in every child's hand" and democratize the joy of reading. If you would like to contribute to our mission, please email us at info@prathambooks.org.



Mala Kumar is a journalist, writer and editor based in Bangalore. Her stories for children have won awards from Children's Book Trust. She discovered her love for teaching while conducting non-formal workshops in mathematics in schools, using the day's newspaper instead of text-books.



Angie is a graphic designer and in her spare time loves to keep busy with ceramic. Upesh is an animator who collects graphic novels and catches up with alternate cinema in his spare time. Together they form 'The Other Design Studio'.

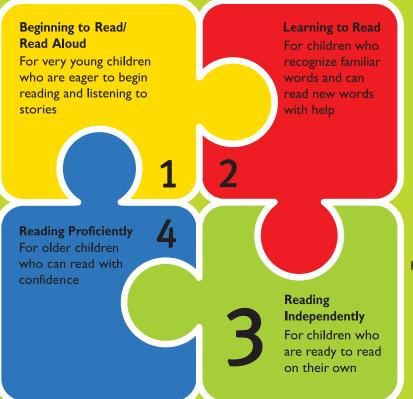
This is a mathematics book with a difference. There are more stories here than problems! So read the stories, absorb the mix of facts and fiction and enjoy teasing your brain.

Titles in this series:

Happy Maths - 1 : Numbers Happy Maths - 2 : Shapes and Data

Happy Maths - 3: Measurements Happy Maths - 4: Time and Money

Learning to read - level by level. This is a Level 3 book.





PRATHAM BOOKS

Pratham Books is a not-for-profit organization that publishes books in multiple Indian languages to promote reading among children.

www.prathambooks.org

Happy Maths - 2 : Shapes and Data (English)
MRP: ₹ 35.00

