Bowling Green State University

ScholarWorks@BGSU

Basketball Media Guides

BGSU Athletics Media Guides

1967

BGSU Basketball Media Guide 1967-1968

Bowling Green State University. Department of Athletics

Follow this and additional works at: https://scholarworks.bgsu.edu/basketball_media_guides


Recommended Citation

Bowling Green State University. Department of Athletics, "BGSU Basketball Media Guide 1967-1968" (1967). *Basketball Media Guides*. 2.

https://scholarworks.bgsu.edu/basketball_media_guides/2

This Book is brought to you for free and open access by the BGSU Athletics Media Guides at ScholarWorks@BGSU. It has been accepted for inclusion in Basketball Media Guides by an authorized administrator of ScholarWorks@BGSU.

BGSU



Bowling Green's New Coach — Bill Fitch

1967-68 SCHEDULE

Date	Opponent	Time
Dec. 2	at Iowa	8:30 p.m.
Dec. 9	at St. Joseph's	9:00 p.m.
Dec. 12	BALL STATE	8:00 p.m.
Dec. 14	Niagara (Cleveland Arena)	8:00 p.m.
Dec. 16	NORTHERN ILLINOIS	8:00 p.m.
Dec. 20-21	at Marshall Tournament	
Dec. 22	at Syracuse	8:30 p.m.
Jan. 3	at Toledo	7:30 p.m.
Jan. 6	MARSHALL	1:45 p.m.
Jan. 13	MIAMI	8:00 p.m.
Jan. 16	KENT STATE	_8:00 p.m.
Jan. 20	WESTERN MICHIGAN	_8:00 p.m.
Jan. 27	at Miami	1:45 p.m.
Feb. 3	at Marshall	_8:00 p.m.
Feb. 7	at Ohio University	_8:00 p.m.
Feb. 10	AKRON	8:00 p.m.
Feb. 14	TOLEDO	7:30 p.m.
Feb. 17	at Western Michigan	1:45 p.m.
Feb. 19	at Loyola	9:00 p.m.
Feb. 21	at Kent State	8:00 p.m.
Feb. 24	OHIO UNIVERSITY	_8:00 p.m.
Feb. 28	at Virginia Tech	8:00 p.m.
Mar. 2	DEPAUL	_8:00 p.m.



Bowling Green
State University
1967-68

BASKETBALL

TABLE OF CONTENTS

1967-68 Schedule	Inside Cover
The Outlook	2-3
1966-67 Results	4
Meet The Falcons	5-10
1966-67 Statistics	11
The Opponents	12-18
Freshman Schedule and Roster	19
The Coaches	20-21
Roster and Depth Chart	24-25
Records and All-Time Results	26-41
MAC Records	42-48
BGSU Information	Inside Back Cover

THE 1967-68 OUTLOOK

Bowling Green State University moves into the 1967-68 basketball season with a total of six lettermen back from the 1966-67 club that compiled an 11-13 mark and finished in fourth place in the Mid-American Conference.

Out of the six veterans, four were starters with last year's squad while the other two were part-time starters and top-flight reserves so Coach Bill Fitch will step into his first year at Bowling Green with an experienced crew.

Discussing the 1967-68 team, Fitch stated, "the early non-conference schedule is rugged but if we mature and 'jell' during these games, we could have a good club in January and February."

"The spirit has been excellent on this team since we are a senior dominated club and they want one winning season before joining the alumni ranks."

This season's returning letter winners are forwards Walt Piatkowski, Joe Henderson and Carl Assenheimer along with center Al Dixon. Two experienced back court players, Al Hairston and Dick Rudgers, are also back with the Falcons.

Bowling Green's veteran crew for the 1967-68 season was cut from seven to six when letter winning guard Rich Hendrix was forced out of action with a knee injury that failed to respond to treatment.

Hendrix was Bowling Green's third leading scorer last season as he averaged 12.0 points a game and also served as the Falcons captain. As a sophomore, Hendrix averaged 10.5. He was a starter for two years.

Piatkowski figures to supply much of the 1967-68 fire power for the Falcons. For the past two campaigns, he has led the Bowling Green five in the scoring column and as he moves into his senior season, he is now the ninth leading all-time scorer at BGSU.

As a sophomore, Piatkowski drilled through 442 points for an 18.4 average before coming up with 534 points and a 22.3 mark as a junior. So, he has now accounted for 976 points in two seasons. If he has another fine year, he could move as high as fourth place in the all-time list and therefore rank behind only Howard Komives, Jim Darrow and Charles Share.

Piatkowski won the Mid-American Conference's scoring title in 1965-66 and was also named to the first string All-MAC unit. This past campaign, he was second in loop scoring and earned a second team All-Conference berth.

While Piatkowski has always been a consistent

scorer at Bowling Green, he figures to get plenty of help this season from the other five letter winners plus a good sprinkling of sophomores and non-letter winning juniors.

Hairston finished in double figures last year with a mark of 15.4 while Dixon was just out of double figures with a 9.9 average. Henderson, Rudgers and Assenheimer averaged 7.0, 5.3 and 5.6 points a game respectively.

In 1966-67, Bowling Green averaged 78.8 points a game and as the Falcons move into the 1967-68 campaign, nearly 70 of those points are still incorporated into BGSU's attack.

So, the Falcons figure to have adequate fire power in the lineup. With Dixon, who stands 6-9, Piatkowski, who comes in at 6-8, Henderson, 6-5, Assenheimer, 6-4, and John Heft, who measures out at 6-7, Bowling Green also figures to be able to compete with most squads in the rebounding department.

Heft, Mark Hoffman, who stands 6-4, and John Compton all saw limited action with Bowling Green's 1966-67 team and could figure into the Falcons 1967-68 plans along with five sophomores, Mark Hennessey, Dennis Cavanaugh, Zip Zuber, Wayne Kroll and Sid Rodeheffer.

Zuber paced last year's freshman team in the scoring column as he compiled a 14.3 average while Kroll was just a notch behind at 14.2. Hennessey and Cavanaugh also showed they know how to put the ball through the hoop as they finished at 11.9 and 9.5 respectively.

BOWLING GREEN'S STRENGTHS AND WEAKNESSES THIS YEAR:

Size: As a starting unit, Bowling Green should match up pretty well with most teams on the Falcons' 1967-68 schedule. However, the reserves drop off sharply in the height department.

Speed: The 1967-68 Falcons find themselves just a little below average in this department for the type of schedule they play. The offensive speed is fine but the defensive speed is below par.

Shooting: Bowling Green finds itself adequate in the shooting department with players like Walt Piatkowski and Al Hairston figuring to take the majority of BGSU's attempts from the field.

Depth: In this department, the Falcons are questionable as the season gets underway. The front court figures to be more of a problem than the back court for Bowling Green.

1966-67 RESULTS

Overall: W 11, L 13 MAC: W 5, L 7

BG		OPP.
-	Ball State	87
97	WITTENBERG	60
68	WITTENBERG	83
90	MICHIGAN	60
81	WISCONSIN	69
57	Niagara	
78	Northern Illinois	79
73	Princeton	87
75	Michigan State	67
77	LaSalle	
94	TOLEDO	98
74	MARSHALL	79
76	KENT STATE	68
62	Miami	
72	DePaul	
70	Western Michigan	62
104	FINDLAY	98
82	OHIO UNIVERSITY	79
68	MIAMI	75
85	Marshall	89
83	Toledo	103
95	WESTERN MICHIGAN	82
59	Kent State	61
77	Ohio University	70
93	LOYOLA	110

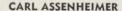
Home Record: 7-4 Away Record: 4-9

ALL-TIME RECORDS WITH 1967-68 OPPONENTS

per les a land		Last	Score		Ser	es
Team	Last Game	BG	OPP	Games	Won	Lost
Iowa	New Opp	onent				
St. Joseph's		55	98	3	0	3
Ball State		97	87	2	2	0
Niagara	1966-67	57	68	4	2	2
Northern Illinois		78	79	3	2	1
Syracuse		89	106	4	1	3
Toledo		83	103	72	38	34
Marshall		85	89	28	15	13
Miami		68	75	34	13	21
Kent State		59	61	53	33	20
Western Michigan		95	82	32	23	9
Ohio University		77	76	40	22	18
Akron		38	47	3	0	3
Loyola		93	110	31	17	14
Virginia Tech	New Opp	onen	t			
DePaul		72	73	16	7	9

MEET THE FALCONS

FORWARDS





6-4, 210 Age: 21

Senior Tiffin

Assenheimer is a better than average shooter who could develop into a good scorer if he improves his offensive moves
. . . his experience and capabilities of
playing more than one position add to
his value as far as the 1967-68 squad is concerned . . . needs to improve his defensive work . . . Assenheimer has earned two letters with the Falcons while seeing

plenty of action in the last two campaigns . . . as a sophomore, Assenheimer drilled home 91 points in 20 games for a 4.6 average . . . as a sophomore, he came up with the best production of his career by scoring 19 points at Notre Dame . . . last year, Assenheimer finished as the Falcons' seventh leading scorer as he found the range on 112 points in 20 games for a 5.6 mark . . . averaged . . 420 from the field and .545 from the charity line he had his best 1966.67 game against Northern Illinois as he ... he had his best 1966-67 game against Northern Illinois as he scored 18... in two seasons, Assenheimer has now scored 203 points with the Falcons... At Tiffin Columbian High School, Assenheimer earned All-League and honorable mention All-State honors... he lettered for three years while playing all three positions... Assenheimer set Columbian's scoring record with 39 points.

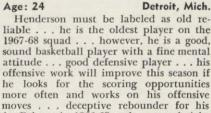
1966-67 VARSITY RECORD

G FGA FGM Pct. FTA FTM Pct. Rbnd. Avg. PF TP Avg. 20 112 47 .420 33 18 .545 62 3.1 27 112 5.6

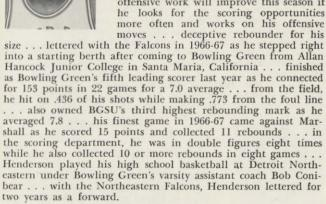




Senior



JOE HENDERSON



1966-67 VARSITY RECORD

G FGA FGM Pct, FTA FTM Pct, Rbnd, Avg. PF TP Avg. 22 117 51 .436 66 51 .773 171 7.8 67 153 7.0 22 117 51 .436 66

MARK HOFFMAN



6-4, 190 Junior
Age: 20 Bellevue

A real hustler . . . probably excels at the defensive end of the court more than any other of the underclassmen . . . needs game experience but he could benefit the Falcons a great deal in the later stages of the 1967-68 schedule . . . Hoffman was a member of Bowling Green's 1966-67 squad but he didn't see enough action to letter . . he appeared in six games and shot

but he didn't see enough action to letter . . . he appeared in six games and shot 1.000 from the field as he put in a field goal against Loyola . . . he was the second leading scorer on Bowling Green's 1965-66 freshman squad as he poured through 241 points for a 14.2 average . . . his best effort of the season came against Findlay College as he totaled 27 . . . Hoffman earned a total of nine letters at Bellevue High School . . . in basketball, he lettered for three years as a forward and center and made the All-League squads for two seasons . . . also lettered in football and golf. 1966-67 VARSITY RECORD

G FGA FGM Pct, FTA FTM Pct, Rbnd, Avg. PF TP Avg 6 1 1 1.000 0 0 .000 0 0.0 1 2 0.3



WALT PIATKOWSKI

6-8, 220 Senior Toledo
Piatkowski worked hard during the off-

Piatkowski worked hard during the offseason in an effort to make his senior year a great one . . . an excellent shooter who with a little more work could easily become an excellent passer . . needs work on rebounding and defensive play . . . these are two areas he could become very good at with the proper self discipline . . .

if his rebounding and defensive work continue to improve, he could be a fine pro prospect . . . Piatkowski has paced the Falcons in the scoring department for the past two seasons . . last year, he connected for 534 points in 24 outings for a 22.3 average . . hit on .465 of his shots from the field and .741 from the line . . he was also the Falcons second leading rebounder with a 9.1 average . . his best scoring efforts came against Michigan and Toledo in 1966-67 as he fired in 33 points in both contests . . . took off 15 rebounds against Western Michigan . . . averaged 18.4 points a game as a sophomore . . . in his first season, he finished with a high production of 32 points against Syracuse . . All Mid-American Conference first team selection as a sophomore and a second team pick as a junior . . led the conference in scoring in 1965-66 with an 18.9 mark then came in second last year with an average of 23.0 . . . he has now scored 976 points in his first two years to rank as Bowling Green's ninth highest all-time career scorer . . . great scorer with all the shots . . . with the Toledo Woodward High School Polar Bears, Piatkowski was an All-City, All-State and honorable mention All-American . . . lettered for three years at Woodward.

1966-67 VARSITY RECORD

G FGA FGM Pct. FTA FTM Pct. Rbnd. Avg. PF TP Avg. 24 488 227 .465 108 80 .741 218 9.1 82 534 22.3



ADRIAN ZUBER

6-4, 180 Sophomore
Age: 19 Lima
Zuber's adjustment from freshman bas-

Zuber's adjustment from freshman basketball to the varsity level has been slower than Bowling Green's coaching staff would like . . . man without a position in that he is an almost guard and an almost forward . . how he develops in weak areas of speed and aggressiveness will determine where and how much he will play for the Falcons . . . Zuber had a fine year with

the 1966-67 freshman squad as he averaged 14.3 points a game . . . he connected for 215 points in 15 games . . . took 199 shots and hit on 94 for a .472 percentage . . . also hit on 27 of 42 charity shots and averaged 6.3 in the rebounding department while playing forward for the Falcons . . . scored 20 or more points in three games with his high coming against Ohio Northern as he drilled in 24 points on 10 field goals and four foul shots . . . came to Bowling Green after a fine career with the Lima Shawnee High School Indians . . lettered for three years as a forward and gained All-League, All-City, All-District and honorable mention All-State honors. the 1966-67 freshman squad as he averaged 14.3 points a game honorable mention All-State honors. 1966-67 FRESHMAN RECORD

G FGA FGM Pct. FTA FTM Pct. Rbnd. Avg. PF TP Avg. 199 94 .472 42 27 .643 85 6.3

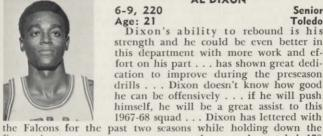
CENTERS



Senior

Toledo

Junior



first string center post . . . as a sophomore, he totaled 170 points for a 7.1 average while also averaging 11.0 in the rebounding department . . . that campaign, he ended up as the third leading rebounder in the Mid-American Conference as he also tied Nate Thurmond's single-game rebounding record at BGSU by taking off 31 against Northern Illinois . . . last season, Dixon finished as Bowling Green's fourth leading scorer as he came up with 207 markers and a 9.9 average in 21 games . . . also increased his rebounding average as he finished at 11.3 . . . in two seasons, Dixon has now collected 377 points and 501 rebounds with the Falcons . . . he turned in his best game last year against Marshall as he scored 25 points and had 10 rebounds . . . his high in the rebounding department was 20 against Miami . . . with the Scott High School Bulldogs, Dixon lettered for two years at center and landed a second team All-City berth as a senior . . . he was an honorable mention All-City selection as a junior.

1966-67 VARSITY RECORD FGA FGM Pct. FTA FTM Pct. Rbnd. Avg. PF 178 80 449 82 47 573 237 11.3 72 G TP Avg.

JOHN HEFT



6-7, 200 Age: 21 Columbus During the preseason drills, Heft continued to show steady improvement . . . he won't dazzle you with any great strengths but his desire and the fact that he keeps plugging away, wears you down . he lost plenty of weight during the off-season and this has helped his agility

Heft is a left hander and this should help his cause . . . he is also a pitcher with Bowling Green's baseball squad Columbus Whetstone, Heft landed an All-League berth while

lettering for three years as a forward . . . he also lettered for

three years as a pitcher with the Braves and pitched a perfect game his freshman season.

1966-67 VARSITY RECORD FGA FGM Pct. FTA FTM Pct. Rbnd. Avg. PF TP Avg. .333 0 0 .000 3 1.0 3



WAYNE KROLL

6-4, 180 Age: 19 Sophomore Kroll is a poor man's Walt Piatkowski

in that he stands just 6-4 but has all the offensive shots . . . speed and moves on both offense and defense are against him and he will need to improve in both of these areas if he is to see much action with the varsity this season . . . Kroll moves up to the varsity after finishing as the second leading scorer on the 1966-for freshman squad . . . in 15 games, Kroll drilled in 213 points for a 14.2 average . . . he hit on .395 of his shots from the field and .804 from the foul line. . . he was the second leading re-

and .804 from the foul line . . . he was the second leading re-bounder on the squad with a 9.5 average . . . Kroll scored 20 or more points in four games with his high coming against Kent State as he accounted for 24 markers . . at Massillon Perry High School, Kroll lettered for three seasons as a forward while landing a host of honors including All-League and All-County . . . he also lettered for two years as a high jumper with the track squad . . . holds Perry's career rebounding record and was also an excellent foul shooter with the Panthers.

1966-67 FRESHMAN RECORD

G FGA FGM Pct. FTA FTM Pct. Rbnd. Avg. PF TP Avg 15 223 88 .395 46 37 .804 142 9.5 29 213 14.2 PF TP Avg.



GUARDS

DENNIS CAVANAUGH

5-10, 155 Age: 19 Sophomore Detroit, Mich. Cavanaugh is a typical small man in

that he has a big heart, a lot of hustle and good court knowledge . . . good man on the fast break who must improve his offensive range of shooting . . . Cavanaugh was a starter on last year's freshman team as he finished as the Falcons fifth leading scorer with a 9.5 average . . . in 15 games, Cavanaugh came through with 143 points

he connected on .385 of his shots from the field but only 434 from the charity mark . . . he had his best two games in the final two outings of the season . . . Cavanaugh scored 17 points against Ohio State as he clicked on four of 10 from the field and added nine of 13 from the line . . . he then came up with 16 points against Ohio University . . . in 15 games, Cavanaugh was in double figures nine times . . . at Detroit's Austin Prep High School, Cavanaugh was an All-League selection for two seasons . . . he also landed berths on the All-City and All-State teams . . . lettered for three years as a guard with the Friars . . . also an excellent tennis player . . . Michigan doubles champion . . . will play plenty of tennis for Bowling Green.

1966-67 FRESHMAN RECORD

G. FGA FGM Pet FTA FTM Pet Pland Avg. PE TP Avg.

G FGA FGM Pct. FTA FTM Pct. Rbnd. Avg. PF TP Avg. 43 43 143 9.5 130 50 .385 99 .434 42 2.8



JOHN COMPTON

6-2, 195 Age: 21 Junior Cincinnati

Compton is an off and then on type of player who could really help the Falcons this season with his excellent speed . . this season with mis excellent speed
he is an intelligent boy with good leadership potential . . . Compton's shooting needs plenty of work but with his excellent size and speed, he could fit in real well in Bowling Green's back court . . .
Compton is an either or case . . . you

could hear a lot about him later in the season or this could be could hear a lot about him later in the season or this could be his last mention all season, it's up to him . . . as a member of Bowling Green's 1966-67 squad, Compton appeared in 12 games and scored six points . . . he took eight shots from the field and connected on two . . . he got four of those points against Princeton in the Quaker City Tournament . . Compton is a 1964 graduate of Cincinnati's Walnut Hills High School . . . he lettered for three years with the Eagles as a forward and guard and landed positions on both the All-City football and basketball units . . . he also served as the Eagles captain . . . Compton failed to get in enough action to letter with the 1966-67 Falcons.

1966-67 VARSITY RECORD G FGA FGM Pct. FTA FTM Pct. Rbnd. Avg. PF TP Avg. 12 8 2 .250 4 2 .500 8 0.7 9 6 0.5 12 8 2 .250



AL HAIRSTON

Senior 6-1, 170 Mt. Clemens, Mich. Age: 21

Hairston with a little more improvement on his play-making could be a sleeper as far as greatness is concerned . . . last season, he proved he has all the tools to be a fine guard at Bowling Green as he scored 369 points for a 15.4 average . . .

Hairston has good speed and makes himself respected at both ends of the court
a little more concentration on his passing . . . appeared in 24
games as a starting guard with the 1966-67 Falcons and finished
second in the scoring department behind Walt Biatkowski second in the scoring department behind Walt Piatkowski . . he came up with 20 or more points in seven of Bowling Green's 1966-67 encounters . . . Hairston had his best game against Findlay as he drilled home 36 points . . . took 374 shots last year and connected on 156 for a .417 percentage . . . hit on 57 of 86 attempts from the line while also grabbing off 86 rebounds . . . came to Bowling Green last year after graduating from Port Huron Junior College in Michigan . . . in 24 games at Port Huron in 1965-66, Hairston averaged 29.3 points a game as he scored 702 markers . . . this work left him tied for fifth place among the top junior college scorers in the nation . . . Hairston is a 1964 graduate of Mt. Clemens High School in Michigan . . . at Mt. Clemens, he was an All-State honorable mention guard while he also carned All-League honors. while he also carned All-League honors.

1966-67 VARSITY RECORD G FGA FGM Pct. FTA FTM Pct. Rbnd. Avg. 24 374 156 .417 86 57 .663 86 3.6 PF TP Avg. 24 374 156 .417



MARK HENNESSEY

6-2, 165 Age: 19 Sophomore Troy

Hennessey could be one of the guards of the future at Bowling Green State University . . . he is the tallest guard on the squad and could well be the best defensive guard because of his size, speed and agility . . . he was a pleasant surprise on last year's freshman squad and he may surprise Rowling Green's coaching staff surprise Bowling Green's coaching staff again this season if he continues to im-

prove . . . needs to work on the offensive phases of his game . . prove... needs to work on the offensive phases of his game... Hennessey finished as the third leading scorer on last season; freshman squad as he totaled 178 points in 15 games for an 11.9 average... came up with big games against Toledo and Eastern Michigan as he totaled 22 and 21 points respectively in those two encounters... proved to be an excellent shot with the freshman as he connected on 70 of 150 attempts from the field for a .467 mark... also put through 38 of 50 attempts from the foul line... despite playing guard, Hennessey ranked third in rebounding as he averaged 6.4 . . . interesting background at Troy High School . . . he lettered for just one year, his senior campaign, with the Trojans as he was cut as a freshman and sophomore then played reserve ball as a junior . . . honorable mention All-League choice as a senior while playing forward . . . also lettered for two years on the tennis court.

1966-67 FRESHMAN RECORD

G FGA FGM Pct, FTA FTM Pct, Rbnd, Avg. PF TP Avg. 15 150 70 .467 50 38 .760 96 6.4 39 178 11.9



SID RODEHEFFER

6-2, 185 Sophomore Age: 20 Bowling Green

So far, Rodeheffer can only be labeled as a Blue Cross and Blue Shield night-mare . . . he missed the entire 1966-67 campaign because of sickness then suffered a severely sprained ankle during the 1967-68 preseason drills that slowed his progress under new coach Bill Fitch . . . if he can stay healthy, he could be a real help in Bowling Green's backcourt . . .

help in Bowling Green's backcourt . . . good attitude and a hard worker with fine court speed . . . excellent team player . . . at the current time, he needs to work on his shooting and floor generalship . . . could also use some game experience . . . in 1965-66, Rodeheffer had a fine season with Bowling Green's freshman squad as he averaged 13.5 points a game to finish as the third leading scorer on the squad . . he scored 229 points on 82 field goals and 65 charity shots . . . his high game of the year was 27 markers against Vern's . . . at Bowling Green High School, Rodeheffer was an honorable mention All-Stater while also landing positions on the All-County and All-League units . . he lettered for three years with the Bobcats and was the leading scorer in Wood County during his senior year . . . left hander.

1965-66 FRESHMAN RECORD

G FGA FGM Pct. FTA FTM Pct. Rbnd. Avg. PF TP Avg. 17 210 82 .391 102 65 .637 69 4.1 49 229 13.5



DICK RUDGERS

6-2, 175 Junior Age: 20 Akron

In Bowling Green's early season drills, Rudgers was a pleasant surprise . . . he has shown marked improvement in all phases of the game . . . hardnosed, unselfish player . . . he is the type of player you don't realize is on the court until you pick up the final stats . . . if he maintains his early season poise, he could give Bowling Green the reliable anchor needed in

ing Green the reliable anchor needed in the Falcons backcourt . . . finished as Bowling Green's sixth leading scorer in 1966-67 as he appeared in 23 games and scored 121 points for a 5.3 average . . as a sophomore, he took 96 shots from the field and connected on 37 for a .385 mark . . . fine foul shooter as he put through 47 of 65 last season . . . got into double figures five times, hitting a high of 19 against Michigan State in the Quaker City Tournament . . . against Michigan State, Rudgers drilled in four of eight from the field and 11 of 13 from the line . . . he also got 16 against Toledo, 12 against Findlay and 10 against both Marshall and Princeton . . in high school, Rudgers lettered for three years with the Akron Central Wildcats as a guard . . he landed first string positions on both the All-City and All-District squads while also taking a flock of other honors including All-Ohio . . . very highly regarded guard who averaged 19.5 points a game as a freshman.

1966-67 VARSITY RECORD

G FGA FGM Pct. FTA FTM Pct. Rbnd. Avg. PF TP Avg. 23 96 37 .385 65 47 .723 49 2.1 37 121 5.3

FINAL 1966-67 STATISTICS

AYER	G	FGA	FG	PCT	FTA	FT	PCT	RBND	AVG	PF	TP	AVG
LAILN	u	Turt								1.7.7		
It Piatkowski, f	24	488	227	.465	108	80	.741	218	9.1	82	534	22.3
Hairston, g	24	374	156	.417	86	57	.663	86	3.6	76	369	15.4
in Hendrix, g	24	268	108	.403	98	72	.735	108	4.5	50	288	12.0
Dixon, c	21	178	80	.449	82	47	.573	237	11.3	72	207	9.9
Henderson, f :	22	117	51	.436	66	51	.773	171	7.8	67	153	7.0
lk Rudgers, g :	23	96	37	.385	65	47	.723	49	2.1	37	121	5.3
1 Assenheimer,f	20	112	47	.420	33	18	.545	62	3.1	27	112	5.6
∄ Rose, g	13	43	18	.442	12	7	.583	17	1.3	8	43	3.3
Behm, f	14	31	13	.419	10	6	.600	26	1.9	18	32	2.3
m Rinicella, f	17	19	5	.263	3	1	.333	27	1.6	11	11	.07
Benedict, c		9	4	.444	7	2	.286	15	1.5	8	10	1.0
mn Compton, g		8	2	.250	4	2	.500	8	0.7	9	6	0.5
mn Heft, c	3	3	1	.333	0	0	.000	3	1.0	3	2	0.7
ark Hoffman, f	6	1	1	1.000	0	0	.000	0	0.0	1	2	0.3
							TEAL	W 150				
TALS	24	1747	750	.429	574	390	.679	1177	49.1	469	1890	78.8
PONENTS	21	1730	737	426	633	427	659	1203	50.1	438	1901	79.2

^{*} Returning in 1967-68

1966-67 TOP INDIVIDUAL SCORING PERFORMANCES

Player	Points	Opponent	FG-FT
Al Hairston	36	Findlay	16-4
Walt Piatkowski	33	Toledo	15-3
Walt Piatkowski	33	Michigan	16-1
Rich Hendrix	32	Ball State	14-4
Walt Piatkowski	31	Ohio University	12-7
Al Hairston	31	Northern Illinois	14-3
Walt Piatkowski	31	Wisconsin	14-3
Walt Piatkowski	30	Findlay	13-4
Al Hairston	29	Ball State	13-3
Walt Piatkowski	29	Wittenberg	10-9
Walt Piatkowski	27	LaSalle	11-5
Walt Piatkowski	26	Kent State	11-4
Ted Rose	25	Loyola	11-3
Al Dixon	25	Marshall	10-5

THE OPPONENTS

IOWA (Dec. 2, away)

Location: Iowa City, Iowa Conference: Big 10 Nickname: Hawkeyes Lettermen Returning: seven Series Record: first meeting

Head Coach: Ralph Miller 1966-67 Record: 16-8 Publicity Director: Eric C. Wilson Game Time: 8:30 p.m. EST

Leading Prospects 1966-67 Name Pos. Ht. Class F 6-51/2 Sr. 1.5 Dick Agnew

Point Avg. 6-51/2 Huston Breedlove F Sr. 8.4 Sam Williams G 6-3 Sr. 22.6 Chad Calabria 6-2 So. 20.4 G So. 14.7 Joe Bergman C 6-9

ST. JOSEPH'S (Dec. 9, away)

Location: Philadelphia, Pa. Conference: Middle Atlantic Nickname: Hawks Lettermen Returning: four Series Record: BG 0, SI 3

Head Coach: Jack McKinney 1966-67 Record: 16-10 Publicity Director: Bill Speers Game Time: 9 p.m. EST

Leading Prospects 1966-67 Name Pos. Ht. Class Point Avg. Billy DeAngelis G 5-11 Sr. 8.7 Mike Kempski Dave Pfahler Bud Gardler F 6-3 Sr. 5.3 F 4.2 6-5 Jr. G 5-11 Sr. 4.0 So. Dan Kelly 23.7 G 5-11 Mike Hauer 21.6 F 6-4 So.

BALL STATE (Dec. 12, home)

Location: Muncie, Ind. Conference: Indiana Collegiate Nickname: Cardinals Lettermen Returning: seven Series Record: BG 2, BS 0

Head Coach: Jim Hinga 1966-67 Record: 7-14 Publicity Director: Earl Yestingsmeier Game Time: 8 p.m. EST

Leading Prospects Name	Pos.	Ht.	Class	1966-67 Point Avg.
Terry Stillabower	F	6-3	Sr.	15.7
Mike Shumaker	G	5-8	Sr.	14.8
John Miller	G	6-0	Sr.	10.4
Steve Ricks	F	6-5	Jr.	8.0

NIAGARA (Dec. 14, Cleveland Arena)

Location: Niagara Falls, N.Y. Conference: Western New York Little Three Nickname: Purple Eagles

Lettermen Returning: six Series Record: BG 2, N 2

Head Coach: Jim Maloney 1966-67 Record: 12-13 Publicity Director: Edward Flynn Game Time: 8 p.m. EST

Leading Prospects Name	Pos.	Ht.	Class	1966-67 Point Avg.
Mike Brown	G	5-11	So.	15.3
Calvin Murphy	G	5-11	So.	48.9
Manny Leaks	C	6-8	Sr.	16.5
Steve Schafer	C-F	6-5	So.	17.1
Joe Russell	G	6-1	Jr.	10.8

NORTHERN ILLINOIS (Dec. 16, home)

Location: DeKalb, Ill. Conference: None Nickname: Huskies Lettermen Returning: seven

Series Record: BG 2, NIU 1

Head Coach: Tom Jorgensen 1966-67 Record: 8-12 Publicity Director: Bud Nangle Game Time: 8 p.m. EST

Leading Prospects Name	Pos.	Ht.	Class	1966-67 Point Avg.
Tom Miller	F	6-5	Sr.	12.0
Darryl Day	F	6-4	Sr.	10.1
Aubrey Hawkins	F	6-2	Sr.	10.2
Iim Smith	C	6-7	Jr.	Transfer
Nate Mason	G	6-0	Jr. Jr.	Transfer

SYRACUSE (Dec. 22, away)

Location: Syracuse, N.Y. Conference: None Nickname: Orangemen Lettermen Returning: eight Series Record: BG 1, SU 3

Head Coach: Fred Lewis 1966-67 Record: 20-6 Publicity Director: Larry Kimball Game Time: 8:30 p.m. EST

Leading Prospects Name	Pos.	Ht.	Class	1966-67 Point Avg.
Ernie Austin	G	6-1	So.	30.0
Richie Cornwall	G	5-11	Sr.	14.7
Vaughn Harper	F	6-4	Sr.	16.3
George Hicker	F	6-3	Sr.	18.6
Wayne Ward	C	6-7	So.	19.8

TOLEDO (Jan. 3, away — Feb. 14, home)

Location: Toledo, Ohio Conference: Mid-American Nickname: Rockets Lettermen Returning: seven Series Record: BG 38, TU 34 Head Coach: Bobby Nichols 1966-67 Record: 22-3 Publicity Director: Max Gerber Game Time: 7:30 p.m. EST

Leading Prospects Name	Pos.	Ht.	Class	1966-67 Point Avg.
Steve Mix	C-F	6-6	Jr.	23.0
Willie Babione	G	6-1	Sr.	14.2
John Brisker	F	6-4	Jr.	14.0
Bob Miller	F-C	6-4	Jr.	10.6
John Rudley	G	5-9	Ĭr.	7.4
Doug Hess	C	7-0	So.	21.0
Mike Murnen	G	6-2	So.	16.4

MARSHALL (Jan. 6, home — Feb. 3, away)

Location: Huntington, W. Va. Conference: Mid-American Nickname: Thundering Herd Lettermen Returning: ten Series Record: BG 15, MU 13

Head Coach: Ellis Johnson 1966-67 Record: 20-8 Publicity Director: Bob Campbell Game Time: 8 p.m. EST there 1:45 p.m. EST here

Leading Prospects Name	Pos.	Ht.	Class	1966-67 Point Avg.
Bob Allen	C	6-9	Sr.	8.3
Jim Davidson	G	6-3	Ir.	17.1
Dan D'Antoni	G	5-11	Jr.	11.8
Bob Redd	F	6-3	Sr.	17.0
George Stone	F	6-7	Sr.	24.4

MIAMI (Jan. 13, home - Jan. 27, away)

Location: Oxford, Ohio Conference: Mid-American Nickname: Redskins Lettermen Returning: ten Series Record: BG 13, MU 21 Head Coach: Taylor Locke 1966-67 Record: 14-10 Publicity Director: Dave Young Game Time 8 p.m. EST here 1:45 p.m. EST there

Leading Prospects Name	Pos.	Ht.	Class	1966-67 Point Avg.
Fred Foster	F	6-4	Sr.	21.3
Phil Snow	G	5-7	Sr.	9.9
Terry Martin	C	6-7	So.	15.3
Glen Pryor	F	6-5	So.	:11.1

KENT STATE (Jan. 16, home — Feb. 21, away)

Location: Kent, Ohio Conference: Mid-American Nickname: Golden Flashes Lettermen Returning; four Series Record: BG 33, KS 20 Head Coach: Frank Truitt 1966-67 Record: 5-18 Publicity Director: Paul Schlemmer Game Time: 8 p.m. EST

Leading Prospects Name	Pos.	Ht.	Class	1966-67 Point Avg.
Ty Fleming	G-F	6-2	Jr.	4.5
Fred Brown	G	6-0	Jr.	6.3
Doug Grayson	C-F	6-5	Jr.	15.5
Larry Horner	G-F	6-1	Šr.	9.6
Bruce Burden	G	6-0	So.	19.3
Tom Lagodich	F	6-7	So.	14.5

WESTERN MICHIGAN

(Jan. 20, home - Feb. 17, away)

Location: Kalamazoo, Mich. Conference: Mid-American Nickname: Broncos Lettermen Returning: twelve Series Record: BG 23, WMU 9 Head Coach: Sonny Means 1966-67 Record: 10-14 Publicity Director: Hal Bateman Game Time: 8 p.m. EST here 1:45 p.m. EST there

Leading Prospects Name	Pos.	Ht.	Class	1966-67 Point Avg.
Boice Bowman	G	5-10	Sr.	1.9
Gene Ford	F	6-5	Jr.	13.9
Clarence Harville	C	6-4	Sr.	13.0
Ron Kidney	G	6-1	Sr.	11.6
Reggie Lacefield	F	6-4	Sr.	17.1

OHIO UNIVERSITY (Feb. 7, away - Feb. 24, home)

Location: Athens, Ohio Conference: Mid-American Nickname: Bobcats Lettermen Returning: seven Series Record: BG 22, OU 18 Head Coach: Jim Snyder 1966-67 Record: 8-15 Publicity Director: Frank Morgan Game Time: 8 p.m. EST

Leading Prospects Name	Pos.	Ht.	Class	1966-67 Point Avg.
Gerald McKee	G-F	6-3	Ir.	17.7
Fred Cluff	F-C	6-8	Jr. Sr.	11.8
Larry Coon	F	6-5	Ir.	3.5
John Canine	G	6-2	Jr. So.	25.8
Bill Szabo	F	6-5	So.	18.2

AKRON (Feb. 10, home)

Location: Akron, Ohio Conference: None Nickname: Zips Lettermen Returning: five Series Record: BG 0, A 3

Head Coach: Tony Laterza 1966-67 Record: 20-5 Publicity Director: Ken MacDonald Game Time: 8 p.m. EST

Leading Prospects Name	Pos.	Ht.	Class	1966-67 Point Avg.
Bob Smith	G	5-9	Sr.	13.6
Roy Crite	F-C	6-3	Sr.	1.9
Doug Turman	F	6-4	So.	2.1
Pete Burg	G	6-2	Sr.	2.1

LOYOLA (Feb. 19, away)

Location: Chicago, Ill. Conference: None Nickname: Ramblers Lettermen Returning: eight Series Record: BG 17, LU 14

Head Coach: George Ireland 1966-67 Record: 14-9 Publicity Director: Jerry Lyne Game Time: 9 p.m. EST

Leading Prospects Name	Pos.	Ht.	Class	1966-67 Point Avg.
Jim Tillman	C	6-5	Sr.	24.7
Corky Bell	F	6-3	Sr.	16.2
Doug Wardlaw	G	5-11	Sr.	13.2
Alan Miller	G	6-2	Sr.	12.7
Bill Baumgartner	G	6-2	Jr.	9.4
Walter Robertson	G	5-10	So.	25.9

VIRGINIA TECH (Feb. 28, away)

Location: Blacksburg, Va. Conference: None Nickname: Gobblers Lettermen Returning: seven Series Record: first meeting

Head Coach: Howard Shannon 1966-67 Record: 20-7 Publicity Director: Wendell Weisend Game Time: 8 p.m. EST

	-			
Leading Prospects Name	Pos.	Ht.	Class	1966-67 Point Avg.
Ted Ware	F-C	6-5	Sr.	12.6
Glen Combs	G	6-2	Sr.	21.3
Ken Talley	C-F	6-6	Jr.	10.8
Chris Ellis	G	6-4	Ir.	9.2
Wayne Mallard	G-F	6-4	Sr.	3.7

DePAUL (Mar. 2, home)

Location: Chicago, Ill. Conference: None Nickname: Blue Demons Lettermen Returning: eight

Head Coach: Raymond Meyer 1966-67 Record: 17-8 **Publicity Director:** John McCann Series Record: BG 7, DePaul 9 Game Time: 8 p.m. EST

Leading Prospects Name	Pos.	Ht.	Class	1966-67 Point Avg.
Bob Zoretich	C	6-7	Sr.	12.4
Rich Shealey	F	6-4	Sr.	10.0
Al Zetzsche	G	6-4	Ir.	7.4
Bob Mattingly	G	6-4	Jr. Sr.	6.7
George Poulos	G	5-9	Sr.	3.2

OPPONENTS SCHEDULES

10WA, U. 0F Ralph Miller 16 yrs. W-267, L-158 Bowling Green D. 2 D. 4 Drake D. 16 UTex. El Paso D. 18 California D. 22 Stanford D. 23 Los Angeles cl. *D. 27.3 Northwestern J. 6 Loyola (III.) J. 8 Jis Ohio State J. 13 Jis Jis Jis Jis D. 267 Jis Jis	Michigan A M 9
Colors: Gold and Black. AD: Forest Evashevski S	Nickname: Hawkeyes ID: Eric Wilson
ST. JOSEPH'S COL Jack McKinney 2 yrs. W-36, L-16 Albright	Philadelphia, Pa.
BALL STATE U. Jim Hinga 13 yrs. W-144,L-157 Miami (0.) D 2 Central Mich. Φ D 5 Northern III. D 9 Bowling Green D12 Western Mich. Φ D16 Hanover Φ D18 Eastern Ky. Φ D28 Butler Φ J 3 DePauw J 3 DePauw J 3 DePauw J 6 Indiana St. J10 Colors: Cardinal and Whit AD: Robert Primmer SID	Valparaiso
	W 5-W- W-V

James Maloney 2 yrs. W-23, L-26	ProvidenceJ27 SyracuseJ31
LIU ♦ D 2	St. John's F 3
Villa Madonna • D 6	St. Francis (NY) † F10
Iona † D 9	VillanovaF15
Bowling Green ‡ D14	St. Peter'sF17
La Salle §D16	Buffalo F21
Motor City tr.* D29-30	St. Bonventure † .F25
Buffalo St J 3	SyracuseF28
St. BonaventureJ 6	Canisius † M 5
Villanova •J 8	† Mem. Aud., Buffalo
Canisius †J13	‡ Cleveland Arena, O.
DePaulJ16	§ Palestra, Phila.
Fairfield # J26	#N. Haven Arena, Conn.

	J DeKalb, III.
Tom Jorgensen	Fla. SouthernJ24
1 yr. W-8, L-12	DePaulJ27
Indiana D 2	
Augustana (SD) • D 4	
LaCrosse ♦D 8	Bradley F 3
Ball StateD 9	Indiana St F 7
Iowa StateD12	Wash. (Mo.) F10
Bowling Green D16	Ohio U
San Diego St D21	MarshallF17
MichiganD30	Kent StateF24
Northern Ariz J 6	NE Missouri F26
Western Mich J 8	Buffalo † M 2
Xavier	† Mem. Aud., Buffalo
StetsonJ22	of section Agents - months

Colors: Cardinal and Black. Nickname: Huskies AD: George G. Evans SID: Bud Nangle

OPPONENTS SCHEDULES

CADVCHICE HWINEBCILA	Syracuse N.Y.
SYRACUSE UNIVERSITY. Fred Lewis	Connecticut AJ27
11 yrs. W-190, L-83	Niagara ♦J31
SYRACUSE UNIVERSITY. Fred Lewis 11 yrs. W-190, L-83 Geo. Washington ↑ D 2 Cornell	Penn State F 7
Buffalo D 9	Holy CrossF10
GeorgetownD12	West VirginiaF17
Bowling Green • D22	PittsburghF19
Holiday Fest. D26-30	Poston Col A F24
Navy •J 6	NiagaraF28
Canisius •J 9	Colgate M 2
Calor: Orange Nickname	Orangemen
AD: James H. Decker SI	D: Larry Kimball
TOLEDO, U. OF. Robert J. Nichols 2 yrs. W-36, L-13 Hillsdale ↑ D 2 St. Bonaventure ↑ D 9 Baldwin-Wall. ↑ D12 Butler D16 Tenn. Tech ↑ D18 Seattle ↑ D21 Morris Harvey ↑ D28 Marshall ↑ D30 Bowling Green ↑ J 3 Mizmi (0.) J 6 Kent State ↑ J 9 Colors: Blue and Gold.	Toledo, Ohio
2 yrs. W-36, L-13	Ohio U
Hillsdale ♦D 2	Kent StateJ31
St. Bonaventure D 9	Virginia Tech F 3
Butler D16	MarshallF10
Tenn. Tech •D18	Bowling GreenF14
Morris Harvey . D28	Western Mich F21
Marshall D30	Miami (0,) •F24
Miami (0.)J 6	Ohio U M 2
Kent State J 9	
Colors: Blue and Gold. N AD: Frank Lauterbur SI	Vickname: Rockets
AD: Frank Lauterour Si	D: Max E. Gerber
MARCHALL HINLY	Huntington, W. Va.
MARSHALL UNIV	Eastern Ky. A J20
19 yrs. W-211, L-210	Ohio U
Morris Harvey .D 2	Western Mich J27
Eastern Ky D13	Bowling Green .F 3
Kent St D16	Miami (0.)F 7
Morehead St D27	Loyola (Ill.)F13
ToledoD30	Northern Ill F17
Miami (0.)	Old Deminion A F97
Rowling Green J o	Old Dominion . F21
Morris HarveyJ10	Kent St M 2
Morris Harvey J10 Ohio U J13	Kent St M 2 † Mad. Sq. Gdn., N.Y.
Morris Harvey J10 Ohio U. J13 Colors: Green & White. N AD: Edgar G. Barrett	Kent St M 2 † Mad. Sq. Gdn., N.Y. lickname: Thundering Herd SID: Bob Campbell
Morris HarveyJ10 Ohio U.	Kent St M 2 † Mad. Sq. Gdn., N.Y. lickname: Thundering Herd SID: Bob Campbell
Bowing Green	Huntington, W. Va.
Bowing Green	Ment St M 2 † Mad. Sq. Gdn., N.Y. Sickname: Thundering Herd SID: Bob Campbell
Bowling Green Jo Morris Harvey J10 Ohio U.	Mad. Sq. Gdn., N.Y. ilekname: Thundering Herd SID: Bob Campbell
Bowling Green Jo Morris Harvey J10 Ohio U.	Mad Mad
Moris Harvey J10 Ohio U. Moris Harvey J10 Ohio U. J13 Colors: Green & White. AD: Edgar G. Barrett MIAMI UNIVERSITY Taylor Locke 3 yrs. W-54, L-25 Ball State D 2 Dayton D 5	Marshall Marshall F 7 Marshall F 7 Marshall Marshall
Moris Harvey J10 Ohio U. Moris Harvey J10 Ohio U. J13 Colors: Green & White. N AD: Edgar G. Barrett MIAMI UNIVERSITY Taylor Locke 3 yrs. W-54, L-25 Ball State D2 Dayton D5 Cincinnati † D8 Charlotte Iny. D18-19	Nat Nat
Moris Harvey J10 Ohio U. Moris Harvey J10 Ohio U. J13 Colors: Green & White. N AD: Edgar G. Barrett MIAMI UNIVERSITY. Taylor Locke 3 yrs. W-54, L-25 Ball State D2 Dayton D5 Cincinnati † D8 Charlotte Inv. D18-19 Purdue D22	Nat Nat
Bowling Green Jo	Mad. Sq. Gdn., N.Y.
Bowling Green Jo Ohno U. Jia	Mad
Bowling Green Jo Ohno U. June June	West St. M 2
Bowling Green Jio	Went St. M 2
Moris Green White. NaD: Edgar G. Barrett MIAMI UNIVERSITY. Taylor Locke 3 yrs. W-54, L-25 Ball State D 2 Dayton D 5 Cincinnati D 8 Charlotte Inv. D 18-19 Purdue D 22 Marshall J 3 Toledo G 6 Bowling Green J13 Xavier J18 Kent St. J20 Western Mich J24 Colors: Red and White.	Mad. Sq. Gdn., N.Y.
Moris Harvey J10 Ohio U. ♦ J13 Colors: Green & White. N AD: Edgar G. Barrett MIAMI UNIVERSITY. Taylor Locke 3 yrs. W-54, L-25 Ball State ♦ D2 Dayton D5 Cincinnati † D8 Charlotte Inv.* D18-19 Purdue D22 Marshall J3 Toledo ∮ J6 Bowling Green J13 Xavier J18 Kent St. J20 Western Mich. ∮ J24 Colors: Red and White. AD: Richard G. Shrider	Kent St
Bowling Green	Mad
Taylor Locke 3 yrs. W-54, L-25	Oxford, Ohio Bowling Green J27 Pittsburgh J30 Ohio U. F 3 Marshall F 7 Western Mich. F10 Kent St. F14 Ohio U. F17 Xavier F22 Toledo F24 Eastern Ky. F28 Dayton M 2 † Cincinnati Gardens Nickname: Redskins SID: Dave Young
Taylor Locke 3 yrs. W-54, L-25	Oxford, Ohio
Taylor Locke 3 yrs. W-54, L-25	Oxford, Ohio
MIAMI UNIVERSITY Taylor Locke 3 yrs. W-54, L-25 Ball State ♠ D 2 Dayton D 5 Cincinnati ↑ D 8 Charlotte Inv. D 18-19 Purdue D22 Marshall J 3 Toledo ♠ J 6 Bowling Green J13 Xavier J18 Kent St. J20 Western Mich. ♠ J24 Colors: Red and White. AD: Richard G. Shrider KENT STATE U Frank Truitt 2 yrs. W-11, L-38 UC Dayis ♠ D 2	Oxford, Ohio
MIAMI UNIVERSITY Taylor Locke 3 yrs. W-54, L-25 Ball State ♠ D 2 Dayton D 5 Cincinnati ↑ D 8 Charlotte Inv. D 18-19 Purdue D22 Marshall J 3 Toledo ♠ J 6 Bowling Green J13 Xavier J18 Kent St. J20 Western Mich. ♠ J24 Colors: Red and White. AD: Richard G. Shrider KENT STATE U Frank Truitt 2 yrs. W-11, L-38 UC Davis ♠ D 2 North Carolina D 6	Oxford, Ohio
MIAMI UNIVERSITY Taylor Locke 3 yrs. W-54, L-25 Ball State ♠ D 2 Dayton D 5 Cincinnati ↑ D 8 Charlotte Inv. D 18-19 Purdue D22 Marshall J 3 Toledo ♠ J 6 Bowling Green J13 Xavier J18 Kent St. J20 Western Mich. ♠ J24 Colors: Red and White. AD: Richard G. Shrider KENT STATE U Frank Truitt 2 yrs. W-11, L-38 UC Davis ♠ D 2 North Carolina D 6	Oxford, Ohio
Taylor Locke 3 yrs. W-54, L-25	Oxford, Ohio
Taylor Locke 3 yrs. W-54, L-25	Oxford, Ohio
Taylor Locke 3 yrs. W-54, L-25	Oxford, Ohio
Taylor Locke 3 yrs. W-54, L-25	Oxford, Ohio
Taylor Locke 3 yrs. W-54, L-25	Oxford, Ohio
Taylor Locke 3 yrs. W-54, L-25	Oxford, Ohio
Taylor Locke 3 yrs. W-54, L-25	Oxford, Ohio

WESTERN MICH. U	Miami (0.)
Clarence Means	Miami (0.)J24
Central Mich D 2	Northern IllJ30
Illinois St D 9	Kent StateF 3
Ball StateD12	Miami (0.) •F10
Ark. St. Inv. * D27-28	DetroitF14
Ohio UJ 6	Toledo A F21
Northern IllJ 8	MarshallF24
Kent StJ13	Loyola (Ill.)F28
Bowling GreenJ20	marquette W
Colors: Brown and Gold. AD: Dr. Joseph T. Hoy	Nickname: Broncos
AD: Dr. Joseph T. Hoy	SID: Hal Bateman
OHIO UNIVERSITY	Athens, Ohio
Jim Snyder	Mestern Mich. J17 Toledo J20 Marshall J24 Kent State J24 Kent State J37 Loyola (III.) J30 Miami (0.) F 3 Bowling Green F 7 Kent State F10 Northern III. F12 Miami (0.) F17 Bowling Green F24 Toledo M 2 Nickname: Bobcats Nickna
Northwestern A D 2	ToledoJ20
OtterbeinD 5	Kent StateJ27
Indiana D 9	Loyola (Ill.)J30
SeattleD15	Bowling Green .F 7
PortlandD19	Kent StateF10
MinnesotaD22	Miami (0.)F17
Virginia Tech .J 2	Bowling GreenF24
MarshallJ13	101cd0 🗣
Colors: Green and White.	Nickname: Bobcats
AKRON II OF	Muskingum J20 Mt. Union ♦ J24 Hiram J27 Hofstra F 2 Eastern Mich. ♦ F 3 Baldwin-Wall. F 6 Otterbein ♦ F10 Ky. Wesleyan F17 Eastern Mich. F20 Cleveland St. ♦ F23 No. Caro. A&T ♦ F24 Youngstown F27 Gannon ♦ M 2
Tony Laterza	Muskingum
8 yrs. W-164, L-47	Mt. UnionJ24
Youngstown •D 2	HiramJ27
Marietta D 9	Eastern Mich. • F 3
Ky. Wesleyan . D14	Baldwin-Wall F 6
Kent StateD23	Ky. WesleyanF17
Cleveland St.tr. *D29-30	Eastern Mich F20
Bellarmine •J 8	No. Caro. A&T • F24
GannonJ11	YoungstownF27
BethanyJ17	Gannon V
Colors: Blue and Gold. 1 AD: Kenneth Cochrane	Nickname: Zips
AD: Kenneth Cochrane	ID: Kenneth MacDonald
LOYOLA UNIVERSITY.	Chicago, III.
George M. Ireland	Marquette †J26
16 yrs. W-241, L-152	Brigham Young † .J27
Eastern Mich. • .D 6	MarquetteF 7
Kansas † D 9	New Mexico St. † F10
Cable Car cl. * D15-16	Wichita St. †F17
Colo. St. UD20	Bowling Green .F19
UTex. El Paso †D30	Wichita StF26
Western Mich J 3	Western Mich. • F28
Wash. (Mo.) ♦ .J 6 Iowa	7 Chicago Stadium
Colors: Maroon and Old G	Chicago, III. Marquette †
AD: George M. Ireland	SID: Jerry P. Lyne
VIRGINIA TECH	Blacksburg, Va.
Howie Shannon	ClemsonJ27
3 yrs. W-52, L-22	Davidson §J31
North CarolinaD 2	North Carolina A F10
VIRGINIA TECH. Howie Shannon 3 yrs. W-52, L-22 Duke † D 1 North Carolina D 2 Alabama D 4 Wake Expect D 6	RichmondF15
Wake Forest ♦D 6 VaVPI Inv. * D16-18	
	Rowling Green A F28
All-College tr. B27-30 Ohio U. J 2 Virginia J 6 Wm. & Mary ♦ J 8 Richmond J11 Loyola (Md.) ♦ J13 Eastern Ky. ♦ J17 Villanova ‡ J20	Houston M 2 Tulane M 4 † Greensboro, N.C.
Wm. & MaryJ 8	† Greensboro, N.C.
RichmondJ11	† Greensboro, N.C. ‡ Palestra, Phila. § Charlotte, N.C.
Eastern KyJ17	# Ft. Eustis, Va.
Villanova ‡J20	
Colors: Orange and Maroon AD: Frank Moseley SID:	Wendell Weisend
Raymond I Meyer	
Paymond J. Meyer 25 yrs. W-405, L-209	Dayton J20 Ill. Wesleyan ♦ J24 Northern Ill. ♦ J27
Augustana (III.) D 2	Northern Ill J27
St. John's (Minn) AD 8	XavierJ29
Iowa State ♦D20	$\begin{array}{c cccc} \text{Ill. Wesleyan} & \text{J24} \\ \text{Northern Ill.} & \text{J27} \\ \text{Indiana} & \text{J29} \\ \text{Xavier} & \text{J31} \\ \text{Marquette} & \text{F3} \\ \text{Notre Dame} & \text{F6} \\ \end{array}$
Tenn. Tech . D22	Villanova A F10
Bellarmine ♦D30	ProvidenceF12
Augustana (III.) D 2 Cent. Mo. St. D 4 St. John's (Minn) D 8 Iowa State D20 Loyola (Cal.) D27 Hellarmine D30 Marquette J 3 UW Milwaukee J 6 St. Bonaventure J10	DuquesneF14 Dayton F17
St. BonaventureJ10	111. 127 132 132 132 132 132 133 134 134 135
Notre Dame •J13	DetroitF24 Bowling GreenM 2
NiagaraJ16 Colors: Scarlet and Blue.	Nickname: Blue Demons
AD: Raymond J. Meyer S	

1967-68 FRESHMAN SCHEDULE

Dec. 5 at Ohio University

Dec. 12 PORT HURON

Dec. 16 ALUMNI

Jan. 3 at Toledo

Jan. 6 FRANKLIN

Jan. 13 OHIO STATE

Jan. 16 KENT STATE

Jan. 20 WESTERN MICHIGAN

Feb. 14 TOLEDO

Feb. 17 at Western Michigan

Feb. 21 at Kent State

Feb. 24 EASTERN MICHIGAN

Feb. 29 at Detroit

March 2 FINDLAY

FRESHMAN ROSTER

Name	Pos.	Ht.	Hometown
Bill Beckman	G	6-2	Shelby, Mich.
Mike Buckalew	F	6-4	Troy
Jim Connally	С	6-7	Detroit, Mich.
Terry Connor	G	6-1	Defiance
Mike Ehrenfried	F	6-2	Tiffin
Don Epps	F	6-2	Bellefontaine
Bob Hill	F	6-4	Worthington
Eric Hymes	F	6-5	Detroit, Mich.
Chuck Parker	G	5-11	Columbus
Bob Quayle	G	6-2	Bay Village
Bill Schlelein	G	6-1	Cincinnati
Larry Smolenski	G	6-1	Toledo
Dan Todd	G	5-10	Canton
Chuck Vrabel	F	6-2	Akron
Rich Walker	G	6-2	Inkster, Mich.
John Zarnstorff	C	6-4	Ashland

THE COACHES

HEAD COACH WILLIAM FITCH



William Fitch, a highly successful head coach at the University of North Dakota for the past five years, was named as Bowling Green State University's new head basketball coach before the 1967-68 campaign got underway.

Discussing Fitch's appointment, Bowling Green's Athletic Director, Doyt L. Perry, said, "In Fitch, we feel we have one of the outstanding young coaches in America. We feel fortunate that he has accepted this position."

Fitch, who is one of the

youngest coaches in the major college ranks at 34 years old, is Bowling Green State University's ninth head coach in the Falcons 52-year basketball history.

During the past five seasons at North Dakota University, Fitch led the Sioux to a 94-45 record and won three straight North Central Conference championships. During the past three seasons, the Sioux have recorded a 68-15 mark.

Fitch came to North Dakota in 1962-63 and promptly gave the University its first winning team in 10 years as the Sioux finished with a 14-13 record.

North Dakota came up with a 10-16 record in 1963-64 before finishing with 26-5, 24-5, and 18-5 marks in the next three seasons. In 1964-65, the Sioux won the North Central Conference crown and became only the second squad in the league's history to compile an undefeated year.

During the 1965-66 year, North Dakota again captured the conference title and finished fourth in the NCAA's College Division national tournament. That season, the Sioux were ranked second in the final United Press International poll and third in the final Associated Press poll.

This past year, North Dakota clinched its third consecutive conference crown as the Sioux brought their three-year record in the league up a fine 37-3 total. This season, the Sioux marked up one of their victories by scoring a 93-92 win over Loyola of Chicago.

Before coming to North Dakota, Fitch was the head basketball and baseball coach at Coe College. In four years at the Cedar Rapids, Iowa school, Fitch led the Kohawks to a 48-39 record.

Fitch received his BA degree in physical education from Coe in 1954. While at Coe, Fitch lettered for three years in both basketball and baseball and captained the conference championship squads in both sports during the 1953-54 year.

In 1959, Fitch then received his Masters Degree in education from Creighton University.

Fitch is married and has three daughters, Tammy, Lisa, and Marcy Ann.

THE ASSISTANT COACHES

ROBERT CONIBEAR

After leading Bowling Green State University's freshman teams to a 22-13 record in two seasons, Conibear stepped up to the varsity squad last year as an assistant coach.

This season, under new coach Bill Fitch, he will continue in the same capacity.

For seven years, Conibear served as head basketball coach at Detroit's Northeastern High School where he won three league and two metropolitan championships. In seven years of coaching, his record was 99-19 before coming to BG.

Conibear, who received both his bachelor's and master's de-

grees from Wayne State University, carned four varsity letters in basketball and two in track during his collegiate career.

After graduation, he played for an AAU basketball team, composed of outstanding players from Wayne State, University of Detroit and the University of Michigan. This team twice won the state championship and progressed to the finals for the regional title.

Conibear, after graduating from Southeastern High School, was drafted into the Armed Services and spent one and one-half years in the United States Army Mountain and Ski Infantry. While working in Detroit's elementary schools, Conibear received his Master's degree in Health and Physical Education.

At Northeastern High, Conibear also was track, cross country and swimming coach. During the summer months, he served as assistant camp director at Al-gon-quian, Michigan's finest and largest boys' camp.

Conibear is married and has a daughter, Connie, and a son,

Michael.



JIM LESSIG

Jim Lessig, the newest addition to Bowling Green State University's basketball staff, will serve as the Falcons' freshman coach during the 1967-68 season.

In his first year as Bowling Green's freshman coach, Lessig posted a 9-7 rec-

ord in 1966-67.

Lessig, who also is the university's Di-rector of Athletic Promotions, moved into the college coaching field with six years of experience in the high school and military service ranks.

He served as an assistant high school coach at Glenwood High School for three years and was head coach at Marlington High School for one season. During this

stretch, Lessig's squads posted a 74-27 mark.

Lessig, a native of Canton and a graduate of Canton Lincoln, lettered in both football and basketball in high school, then played freshman basketball at Bowling Green. When he gradu-ated from Bowling Green, he was awarded the Distinguished Service Award and the ROTC Distinguished Military Student Award.


After graduation, Lessig served for two years in the United States Air Force at Kirtland Air Base, in New Mexico, where

he coached basketball.

A 1957 Bowling Green State University graduate, Lessig held the position of Assistant Director of Development at BG for one year. Previously, he was the University's Coordinator of Space Assignments.

Lessig is married and has a daughter, Andrea, and a son,

Thomas.



PERSONNEL DATA

Returning Lettermen (6) Other Returnees (3)

Carl Assenheimer John Compton

Al Dixon John Heft

Al Hairston Mark Hoffman

Joe Henderson Sophomores (5)

Walt Piatkowski Dennis Cavanaugh

Dick Rudgers Mark Hennessey

Wayne Kroll

Sid Rodeheffer

Adrian Zuber

1966-67 SCORING AVERAGES

Walt Piatkowski, 22.3 Joe Henderson, 7.0

Al Hairston, 15.4 Carl Assenheimer, 5.6

Adrian Zuber, 14.3 Dick Rudgers, 5.3

Wayne Kroll, 14.2 John Heft, 0.7

Dennis Cavanaugh, 9.5

Mark Hennessey, 11.9 John Compton, 0.5

Al Dixon, 9.9 Mark Hoffman, 0.3

Sid Rodeheffer didn't play in 1966-67

PLAYERS BY HEIGHTS

Al Dixon, 6-9 Adrian Zuber, 6-4

Walt Piatkowski, 6-8 John Compton, 6-2

John Heft, 6-7 Mark Hennessey, 6-2

Joe Henderson, 6-5 Sid Rodeheffer, 6-2

Carl Assenheimer, 6-4 Dick Rudgers, 6-2

Mark Hoffman, 6-4 Al Hairston, 6-1

Wayne Kroll, 6-4 Dennis Cavanaugh, 5-10

SQUAD BREAKDOWN

Five Seniors Eleven Ohio Residents

Three Juniors Three Michigan Residents

Six Sophomores

BOWLING GREEN STATE UNIV

	DOWLING OREEN STA	E-15a	OIAL
No.	Name	0	Ht.
34	*Carl Assenheimer		6-4
43	Dennis Cavanaugh		5-10
45	John Compton		6-2
15	*Al Dixon		6-9
25	*Al Hairston		6-1
44	John Heft		6-7
32	*Joe Henderson		6-5
22	Mark Hennessey		6-2
54	Mark Hoffman		6-4
53	Wayne Kroll		6-4
35	*Walt Piatkowski		6-8
21	Sid Rodeheffer	G	6-2
52	*Dick Rudgers		6-2
30	Adrian Zuber		0-1
	*denotes lettermen		
	NUMERICAL ROSTER		
No.	Name	os.	Ht.
15	Al Dixon	C	6-9
21	Sid Rodeheffer	G	6-2
22	Mark Hennessey	G	6-2
25	Al Hairston	G	6-1
30	Adrian Zuber	F	6-4
32	Joe Henderson	F	6-5
34	Carl Assenheimer	F	6-4
35	Walt Piatkowski	F-C	6-8
43	Dennis Cavanaugh	G	5-10
44	John Heft	C	6-7
45	John Compton	G	6-2
52	Dick Rudgers	G	6-2
		F-C	6-4
53	Wayne Kroll		6-4
54	Mark Hoffman	F	0.1

RSIT 'S 1967-1968 ROSTER

Wt.	Class	Age	Hometown (High School)
210	Sr.	21	Tiffin (Columbian)
155	So.	19	Gross Pointe, Michigan
195	Jr.	21	Cincinnati (Walnut Hills)
220	Sr.	21	Toledo (Scott)
170	Sr.	21	Mt. Clemens, Michigan
200	Jr.	21	Columbus (Whetstone)
200	Sr.	24	Detroit, Michigan
165	So.	19	Troy
190	Jr.	20	Bellevue
180	So.	19	Canton (Perry)
220	Sr.	22	Toledo (Woodward)
185	So.	20	Bowling Green
175	Jr.	20	Akron (Central)
180	So.	19	Lima (Shawnee)

DEPTH CHART

FORWARDS

Class

Ht.

Wt.

1. Wal Piatkowski	Sr.	6-8	220
2. Joe lenderson	Sr.	6-5	200
3. Carl Assenheimer	Sr.	6-4	210
4. Mark Hoffman	Jr.	6-4	190
5. Adrian Zuber	So.	6-4	180
CENT	ERS		
l. Al Dixon	Sr.	6-9	220
2. John Heft	Jr.	6-7	200
3. Walt Piatkowski	Sr.	6-8	220
4. Wayne Kroll	So.	6-4	180
GUA	RDS		
l. Al Hairston	Sr.	6-1	170
2. Dick Rudgers	Jr.	6-2	175
3. John Compton	Jr.	6-2	195
4. Dennis Cavanaugh		5-10	155
5. Sid Rodeheffer	So.	6-2	185
6. Mark Hennessey	So.	6-2	165

	52	YEARS	OF B	G BASKETBALL	
Years	G	W	L	Coach	Career Totals
1915-16	11	- 3	8	F. G. Beyerman	
1916-17	8	2	6	F. G. Beyerman	
1917-18	10	6	4	F. G. Beyerman	
1918-19	7	2	5	F. G. Beyerman	
1919-20	13	4	9	F. G. Beyerman	
1920-21	14	7	7	F. G Beyerman	24-39
1921-22	14	4	10	E. C. Kreiger	4-10
1922-23	13	9	4	A. Snyder	9- 4
1923-24	18	3	15	R. McCandless	3-15
1924-25	14	9	5	W. Steller	9- 5
1925-26	13	10	3	P. E. Landis	
1926-27	19	12	7	P. E. Landis	
1927-28	16	9	7	P. E. Landis	
1928-29	17	6	11	P. E. Landis	
1929-30	16	5	11	P. E. Landis	
1930-31	15	10	5	P. E. Landis	
1931-32	18	6	12	P. E. Landis	
1932-33	14	9	5	P. E. Landis	
1933-34	15	10	5	P. E. Landis	
1934-35	15	6	9	P. E. Landis	
1935-36	15	7	8	P. E. Landis	
1936-37	15	4	11	P. E. Landis	
1937-38	20	16	4	P. E. Landis	
1938-39	19	12	7	P. E. Landis	
1939-40	21	16	5	P. E. Landis	
1940-41	21	10	11	P. E. Landis	
1941-42	20	8	12	P. E. Landis	156-133
1942-43	23	18	5	H. Anderson	
1943-44	26	22	4	H. Anderson	
1944-45	28	24	4	H. Anderson	
1945-46	32	27	5	H. Anderson	
1946-47	35	28	7	H. Anderson	
1947-48	33	27	6	H. Anderson	
1948-49	31	24	7	H. Anderson	
1949-50	30	19	11	H. Anderson	
1950-51	27	15	12	H. Anderson	r 0
				and G. Muellich	5- 8
1951-52	27	17	10	H. Anderson	
1952-53	27	12	15	H. Anderson	
1953-54	24	17	7	H. Anderson	
1954-55	22	6	16	H. Anderson	
1955-56	23	4	19	H. Anderson	
1956-57	23	14	9	H. Anderson	
1957-58	23	15	8	H. Anderson	
1958-59	26	18	8	H. Anderson	
1959-60	24		14	H. Anderson	
1960-61	24	10	14	H. Anderson	
1961-62	25	21	4	H. Anderson	
1962-63	27	19	8	H. Anderson	362-185
1963-64	23	14	9	W. Scholler	
1964-65	24	9	15	W. Scholler	
1965-66	24	9	15	W. Scholler	40.50
1966-67	24	11	13	W. Scholler	43-52
	1066	615	451 26	.577	

26

BG TEAM RECORDS

BG TEAM RECORDS						
MAC		GAME	A	ll Games		
114 vs	. Marshall	Most Points	114 vs.	Marshall		
at BG	, 2-25-63		at BG,	2-25-63		
	Marshall , 2-22-65			Marshall		
at bG	, 4-44-05		at BG	, 2-22-65		
		Most Points (Both Teams)				
207 vs	. Marshall	(Dota Tenno)	207 vs.	Marshall		
at BG 2-22-6	(114-93)		at BG 2-22-65	(114-93)		
2-22-0			4-44-00			
104 vs	. Marshall	Most FGA	104 vs.	Marshall		
	, 2-6-54		at BG,			
		Most FGM				
	Marshall			Marshall		
at BG	, 2-22-65		at BG	2-22-65		
F1	V () 1	Most FTA	60	West Ky.		
100000110000	Miami , 2-19-54			2-23-53		
		Most FTM				
N. St. Co. Co. Co.	Miami			West Ky.		
	2-19-54		at BG,	2-23-53		
34 vs.	Kent 12-17-56					
at DO,	14-17-50	Most PF				
38 vs.	Toledo	a farjetinatis	38 vs. 7	Гoledo		
at BG,	2-20-52		at BG,	2-20-52		
		SEASON				
MAC			A	ll Games		
11	1961-62	Most Wins	28	1946-47		
1086	1953-54	Most Points	2327	1947-48		
83.5	1953-54	Highest Point Avg. Per Game	84.0	1963-64		
1044	1954-55	Most FG Att.	2639	1947-48		
394	1953-54	Most FG Made	918	1947-48		
.464	1963-64	Highest FG Pct.	.463	1963-64		
438	1953-54	Most FTA	966	1952-53		
298	1953-54	Most FT	598	1952-53		
.768	1963-64	Highest FT Pct.	.753	1963-64		
288	1965-66	Most Per. Fouls	687	1946-47		
21	1953-54	Most Disqualif.	45	1951-52		

BG'S INDIVIDUAL RECORDS

GAME

MAC

ALL GAMES

Most Points

- 52 James Darrow vs. Toledo at BG, 1-13-60 (OT)
- 52 James Darrow vs. Marshall at BG, 2-27-60.
- 52 James Darrow vs. Toledo at BG, 1-13-60 (OT)
- 52 James Darrow vs. Marshall at BG, 2-27-60.

Most FG Attempted

- 36 James Gerber vs. Marshall at MU, 1-23-54.
- 41 Howard Komives vs. Niagara at BG, 2-15-64.

Most FG Made

- 22 James Darrow vs. Marshall at BG, 2-27-60.
- 22 James Darrow vs. Marshall at BG, 2-27-60.
- 22 James Darrow vs. Hillsdale at BG, 12-1-59.

Highest FG Pct.

.800 (8 of 10) Tom Baker vs. Toledo at BG, 1-8-64. .818 (9 of 11) Tom Baker vs. Canisius at BG, 2-26-64

Most FT Attempted

22 Howard Komives vs. Marshall 22 Howard Komives vs. Marshall at MU, 3-7-64.

Most FT Made

21 Howard Komives vs. Marshall 21 Howard Komives vs. Marshall at MU, 3-7-64.

Most Rebounds

- 28 Nate Thurmond vs. Miami at BG, 2-4-61
- 31 Nate Thurmond vs. Miss. St. at BG, 3-16-63.
- 31 Al Dixon vs. Northern Illinois at BG 1-20-66.

SEASON

MAC

ALL GAMES

Most Points

427 Howard Komives 1963-64 844 Howard Komives 1963-64

Most FG Attempted

344 Howard Komives 1963-64 672 Howard Komives 1963-64

Most FG Made

149 Jim Darrow 1959-60 292 Howard Komives 1963-64

Highest FG Pct.

.597 Tom Baker 1963-64 .549 Tom Baker 1963-64

Most FT Attempted

167 Howard Komives 1963-64 303 Howard Komives 1963-64

Most FT Made

143 Howard Komives 1963-64 260 Howard Komives 1963-64

Highest FT Pct.

.856 Howard Komives 1963-64 .859 Howard Komives 1961-62

Most Personals

54 Clarence Yackey 1953-54 113 Charles Share 1948-49

Most Disqualifications

6 Al Bianchi 1953-54 12 Al Bianchi 1952-53 Clarence Yackey

MOST POINTS IN ONE SEASON

MOST P	OINTS II	N ONE	SEASO	V	
Player	Yea	ir C	FG	FT	Total
Howard Komives				260	844
James Darrow			-	127	705
Al Bianchi				148	600
Charles Share				188	596
Al Bianchi			7 212	172	596
James Gerber			7 221	113	555
Bob Dwors			1 204	145	553
Nate Thurmond			7 206	124	536
Walt Piatkowski	1966	-67 2	1 227	80	534
James Darrow	1958	59 2	5 215	97	527
Howard Komives				134	526
Charles Share	1948	49 31	1 193	135	521
James Darrow	1957-	58 25	3 211	86	508
Wyndol Gray	1942	43 22	200	103	503
James Gerber	1953-	54 25	3 174	125	473
Don Otten	1945-	46 32	188	94	470
	CAREER	SCORIN	G		
Player	Fr.		Jr.	Sr.	Total
Howard Komives, '64		526	464	844	1834
James Darrow, '60		508	527	705	1740
Charles Share, '50	246	367	521	596	1730
James Gerber, '54		467	555	473	1495
Al Bianchi, '54		291	596	600	1487
Nate Thurmond, '63		427	393	536	1356
Don Otten, '46		282	452	470	1312
Stanley Weber, '50	255	254	243	284	1036
Walt Piatkowski, '68		441	534	534	975
Wyndol Gray, '47	503	408			911
	21	275	288	307	891
James McDonald, '59		324	299	255	878
Bob Dwors, '65		29	225	553	807
John Payak, '49	161	220	200	217	798
Leo Kubiak, '48	110	246	189	238	783
Lou Drago, '54		153	231	327	711
	CAREER R	ECORDS			
	(4 YEA	ARS)			
Most Points	1730	Charles	Share	1	946-50
Highest Point Avg.	14.3	Charles	Share	1	946-50
Most FG Attempted	1471	Charles	Share	1	946-50
Most FG Made	635	Charles	Share	1	946-50
Highest FG Pct.	.432	Charles	Share	1	946-50
Most FT Attempted	711	Charles	Share	1	946-50
Most FT made	460	Charles	Share	1	946-50
Most PF	349	Charles	Share	1	946-50
Most Games	126	Eugene	Dudley	1	946-50
	(3 YEA	ARS)			
Most Points	1834	Howard	Komives	1	961-64
Highest Point Avg.	25.8		Komives	1	961-64
Most FG Attempted	1506	Howard	Komives		961-64
Most FG Made	715	James I)arrow	1	957-60
Highest FG Pct.	.523	Tom B	aker	1	961-64
Most FT Attempted	609	Howard	Komives	1	961-64
Most FT Made	516	Howard	Komives	1	961-64
Most PF	295	Al Bian	chi	15	951-54
Most Games	93	Emersor	Speiche	r 1	946-49

ALL-TIME

BOWLING GREEN STATE UNIVERSITY BASKETBALL RESULTS

	1915-16			1919-20	
	Coach: F. G. Beyer		BC		OPP.
B		OPP.	18	at Ypsilanti	
15			15	at St. John's	
26			30	DEFIANCE	
13			25	at Findlay	
41	WOODVILLE NORMAL	19	19	ST JOHN'S	
10			38	at Kent State	
14			20	at Defiance	
31			25	BLUFFTON	
20	and the second s		21	KENT STATE	
14			19	FINDLAY	
22			11	Ypsilanti	33
14			12	at Bluffton	
14	Won 3, Lost 8		11	TOLEDO	
				Won 4, Lost 9	
BC	1916-17	OPP.			
-				1920-21	
18	Toledoat Kent State		BG		OPP.
22			20		25
16	DEFIANCE		22	KENT STATE	
31	at Findlay		11	at Findlay	
20	FINDLAY		25	TOLEDO	
15	at Defiance		30	CEDARVILLE	
13	KENT STATE		19	at Bluffton	
53		16	21	at Toledo	15
	Won 2, Lost 6		22	at Defiance	
	1917-18		24	WILMINGTON	
BG		OPP.	25	at Kent State	27
43	BG Merchants	19	17	FINDLAY	
27	at Eastern Michiga		38	PERRYSBURG CIT	
21	at Adrian		21	at Wilmington	
12	at Bluffton	26	21	at Cedarville	
30	at Findlay		23	ALUMNI	21
54	TOLEDO			Won 7, Lost 7	
26	DEFIANCE	18			
29	BLUFFTON	20			
30	ADRIAN	31		1921-22	
51	FINDLAY			Coach: E. C. Kriege	
	Won 6, Lost 4		BG		OPP.
	1918-19		21	BALDWIN- WALLACE	36
BG		OPP.	20	DEFIANCE	
16	Ypsilanti	61	27	KENT STATE	10
78	FINDLAY	19	29	at Findlay	
25	BLUFFTON		22	at Ashland	
11	at Bluffton		28	at Kent State	
17	at St. John's			at Baldwin-Wallace	
25	ST. JOHN'S	26		TOLEDO	
30	DEFIANCE			BLUFFTON	
	Won 2, Lost 5	4T		ASHLAND	
	11 011 4, 11051 3		30	MOLILAND	31

15	at Toledo	41	28	DETROIT CITY	22
20	at Defiance		28	at St. John's	37
17	at Bluffton		35	BLISS	32
39	FINDLAY		21	at Bluffton	18
	Won 4, Lost 10		15	DAYTON	30
			41	at Toledo	48
	1922-23		27	DEFIANCE	26
9	Coach: Allen W. Snyo	der	41	FINDLAY	34
BG	Controller Street Land Land			Won 9, Lost 5	
32	at Toledo	17			
24	at St. John's				
28	FINDLAY			1925-26	
27	TOLEDO			Coach: Paul E. Land	
25	at Defiance		BG		OFP.
31	at Ashland		35	OHIO NORTHER	
19	BLUFFTON	18	42	ADRIAN	
41	ST. JOHN'S		52	FINDLAY	
29			38	at Bluffton	
	BALDWIN- WALLACE		25	DEFIANCE	
19	at Findlay	17	40	URBANA	
35	DEFIANCE		33	at Defiance	
21	at Bluffton		36	BLUFFTON	
21	ASHLAND		29	at Oberlin	
	Won 9, Lost 4		28	at Bliss	
			26	at Urbana	
	1923-24		35	at Findlay	10
(Coach: R. B. McCand		47	KENT STATE	23
BG		OPP.		Won 10, Lost 3	
15	at Dayton	29			
11.0		AN L			
19	at Toledo			1926-27	
		30	RC	1926-27	OPP.
19	at Toledo	30 23	BG 30		OPP.
19 21	at Toledoat St. John's	30 23 31	30	HEIDELBERG	27
19 21 15	at Toledo at St. John's at Detroit City	30 23 31 13	30 25	HEIDELBERGOHIO NORTHER	27 N _38
19 21 15 46	at Toledo at St. John's at Detroit City FINDLAY	30 23 31 13 28	30 25 31	HEIDELBERG OHIO NORTHERS	27 N 38 26
19 21 15 46 25	at Toledoat St. John'sat Detroit City FINDLAYBLISSat Blufftonat Bluffton	30 23 31 13 28 30 26	30 25 31 30	HEIDELBERG OHIO NORTHERS ST. JOHN'S at Bluffton	27 N 38 26 19
19 21 15 46 25 24	at Toledo at St. John's at Detroit City FINDLAY BLISS DAYTON at Bluffton at Wilmington	30 23 31 13 28 30 26 53	30 25 31 30 37	HEIDELBERG OHIO NORTHERS ST. JOHN'S at Bluffton TOLEDO	27 N 38 26 19
19 21 15 46 25 24 22	at Toledo at St. John's at Detroit City FINDLAY BLISS DAYTON at Bluffton at Wilmington DEFIANCE	30 23 31 13 28 30 26 53 25	30 25 31 30 37 30	HEIDELBERG OHIO NORTHERS ST. JOHN'S at Bluffton TOLEDO at Wilmington	27 N 38 26 19 33 34
19 21 15 46 25 24 22 28	at Toledo at St. John's at Detroit City FINDLAY BLISS DAYTON at Bluffton at Wilmington	30 23 31 13 28 30 26 53 25	30 25 31 30 37 30 26	HEIDELBERG OHIO NORTHERS ST. JOHN'S at Bluffton TOLEDO at Wilmington at Dayton	27 N 38 26 19 33 34 27
19 21 15 46 25 24 22 28 20	at Toledo at St. John's at Detroit City FINDLAY BLISS DAYTON at Bluffton at Wilmington DEFIANCE	30 23 31 13 28 30 26 53 25 32	30 25 31 30 37 30 26 36	HEIDELBERG OHIO NORTHERS ST. JOHN'S at Bluffton TOLEDO at Wilmington at Dayton ANTIOCH	27 N 38 26 19 33 34 27 22
19 21 15 46 25 24 22 28 20 27	at Toledo at St. John's at Detroit City FINDLAY BLISS DAYTON at Bluffton at Wilmington DEFIANCE DETROIT CITY	30 23 31 13 28 30 26 53 25 32 40	30 25 31 30 37 30 26 36 41	HEIDELBERG OHIO NORTHERS ST. JOHN'S at Bluffton TOLEDO at Wilmington at Dayton ANTIOCH at Findlay	27 N 38 26 19 33 34 27 22 25
19 21 15 46 25 24 22 28 20 27 29 25 24	at Toledo at St. John's at Detroit City FINDLAY BLISS DAYTON at Bluffton at Wilmington DEFIANCE DETROIT CITY at Bliss at Baldwin-Wallace BLUFFTON	30 23 31 13 28 30 26 53 25 32 40 30 26	30 25 31 30 37 30 26 36 41 29	HEIDELBERG OHIO NORTHERS ST. JOHN'S at Bluffton TOLEDO at Wilmington at Dayton ANTIOCH at Findlay at Defiance	27 N 38 26 19 33 34 27 22 25 32
19 21 15 46 25 24 22 28 20 27 29 25 24	at Toledo at St. John's at Detroit City FINDLAY BLISS DAYTON at Bluffton at Wilmington DEFIANCE DETROIT CITY at Bliss at Baldwin-Wallace BLUFFTON ST. JOHN'S	30 23 31 13 28 30 26 53 25 32 40 30 26 14	30 25 31 30 37 30 26 36 41 29 45	HEIDELBERG OHIO NORTHERI ST. JOHN'S at Bluffton TOLEDO at Wilmington at Dayton ANTIOCH at Findlay at Defiance at Toledo	27 N 38 26 19 33 34 27 22 25 32 47
19 21 15 46 25 24 22 28 20 27 29 25 24	at Toledo at St. John's at Detroit City FINDLAY BLISS DAYTON at Bluffton at Wilmington DEFIANCE DETROIT CITY at Bliss at Baldwin-Wallace BLUFFTON	30 23 31 13 28 30 26 53 25 32 40 30 26 14	30 25 31 30 37 30 26 36 41 29 45 51	HEIDELBERG OHIO NORTHERI ST. JOHN'S at Bluffton TOLEDO at Wilmington at Dayton ANTIOCH at Findlay at Defiance at Toledo	27 N _38 _ 26 _ 19 _ 33 _ 34 _ 27 _ 22 _ 25 _ 32 _ 47 _ 36
19 21 15 46 25 24 22 28 20 27 29 25 24 39	at Toledo at St. John's at Detroit City FINDLAY BLISS DAYTON at Bluffton at Wilmington DEFIANCE DETROIT CITY at Bliss at Baldwin-Wallace BLUFFTON ST. JOHN'S	30 23 31 13 28 30 26 53 25 32 40 30 26 14 22	30 25 31 30 37 30 26 36 41 29 45 51	HEIDELBERG OHIO NORTHERI ST. JOHN'S at Bluffton TOLEDO at Wilmington at Dayton ANTIOCH at Findlay at Defiance at Toledo FINDLAY BLUFFTON	27 N 38 26 19 33 34 27 22 25 32 47 36 22
19 21 15 46 25 24 22 28 20 27 29 25 24 39 15	at Toledo at St. John's at Detroit City FINDLAY BLISS DAYTON at Bluffton at Wilmington DEFIANCE DETROIT CITY at Bliss at Baldwin-Wallace BLUFFTON ST. JOHN'S at Defiance TOLEDO at Findlay	30 23 31 13 28 30 26 53 25 32 40 30 26 14 22 28	30 25 31 30 37 30 26 36 41 29 45 51 29 27	HEIDELBERG OHIO NORTHERI ST. JOHN'S at Bluffton TOLEDO at Wilmington at Dayton ANTIOCH at Findlay at Defiance at Toledo FINDLAY BLUFFTON at Capital	27 N 38 26 19 33 34 27 22 25 32 47 36 22 50
19 21 15 46 25 24 22 28 20 27 29 25 24 39 15 24	at Toledo at St. John's at Detroit City FINDLAY BLISS DAYTON at Bluffton at Wilmington DEFIANCE DETROIT CITY at Bliss at Baldwin-Wallace BLUFFTON ST. JOHN'S at Defiance TOLEDO	30 23 31 13 28 30 26 53 25 32 40 30 26 14 22 28	30 25 31 30 37 30 26 36 41 29 45 51	HEIDELBERG OHIO NORTHERI ST. JOHN'S at Bluffton TOLEDO at Wilmington at Dayton ANTIOCH at Findlay at Defiance at Toledo FINDLAY BLUFFTON at Capital ANTIOCH	27 N 38 26 19 33 34 27 22 25 32 47 36 22 50
19 21 15 46 25 24 22 28 20 27 29 25 24 39 15 24	at Toledo at St. John's at Detroit City FINDLAY BLISS DAYTON at Bluffton at Wilmington DEFIANCE DETROIT CITY at Bliss at Baldwin-Wallace BLUFFTON ST. JOHN'S at Defiance TOLEDO at Findlay	30 23 31 13 28 30 26 53 25 32 40 30 26 14 22 28	30 25 31 30 37 30 26 36 41 29 45 51 29 27	HEIDELBERG OHIO NORTHERI ST. JOHN'S at Bluffton TOLEDO at Wilmington at Dayton ANTIOCH at Findlay at Defiance at Toledo FINDLAY BLUFFTON at Capital ANTIOCH WILMINGTON	27 N 38 26 19 33 34 27 22 25 32 47 36 22 50 34 31
19 21 15 46 25 24 22 28 20 27 29 25 24 39 15 24	at Toledo at St. John's at Detroit City FINDLAY BLISS DAYTON at Bluffton at Wilmington DEFIANCE DETROIT CITY at Bliss at Baldwin-Wallace BLUFFTON ST. JOHN'S at Defiance TOLEDO at Findlay	30 23 31 13 28 30 26 53 25 32 40 30 26 14 22 28	30 25 31 30 37 30 26 36 41 29 45 51 29 27 44 34 42	HEIDELBERG OHIO NORTHERI ST. JOHN'S at Bluffton TOLEDO at Wilmington at Dayton ANTIOCH at Findlay at Defiance at Toledo FINDLAY BLUFFTON at Capital ANTIOCH	27 N 38 26 19 33 34 27 22 25 32 47 36 22 50 34 31
19 21 15 46 25 24 22 28 20 27 29 25 24 39 15 24 29 29 29 29 29 29 29 29 29 29 29 29 29	at Toledo at St. John's at Detroit City FINDLAY BLISS DAYTON at Bluffton at Wilmington DEFIANCE DETROIT CITY at Bliss at Baldwin-Wallace BLUFFTON ST. JOHN'S at Defiance TOLEDO at Findlay Won 3, Lost 15	30 23 31 13 28 30 26 53 25 32 40 30 26 14 22 28 22	30 25 31 30 37 30 26 36 41 29 45 51 29 27 44 34	HEIDELBERG OHIO NORTHERI ST. JOHN'S at Bluffton TOLEDO at Wilmington at Dayton ANTIOCH at Findlay at Defiance at Toledo FINDLAY BLUFFTON at Capital ANTIOCH WILMINGTON ASHLAND	27 N 38 26 19 33 34 27 22 25 32 47 36 22 50 34 31
19 21 15 46 25 24 22 28 20 27 29 25 24 39 15 24 29 29 29 29 29 29 29 29 29 29 29 29 29	at Toledo at St. John's at Detroit City FINDLAY BLISS DAYTON at Bluffton at Wilmington DEFIANCE DETROIT CITY at Bliss at Baldwin-Wallace BLUFFTON ST. JOHN'S at Defiance TOLEDO at Findlay Won 3, Lost 15	30 23 31 13 28 30 26 53 25 32 40 30 26 14 22 28 22	30 25 31 30 37 30 26 36 41 29 45 51 29 27 44 34 42 37	HEIDELBERG OHIO NORTHERI ST. JOHN'S at Bluffton TOLEDO at Wilmington at Dayton ANTIOCH at Findlay at Defiance at Toledo FINDLAY BLUFFTON at Capital ANTIOCH WILMINGTON ASHLAND DAYTON DEFIANCE	27 N 38 26 19 33 34 27 22 25 32 47 36 22 50 34 31 26
19 21 15 46 25 24 22 28 20 27 29 25 24 39 15 24 29	at Toledo at St. John's at Detroit City FINDLAY BLISS DAYTON at Bluffton at Wilmington DEFIANCE DETROIT CITY at Bliss at Baldwin-Wallace BLUFFTON ST. JOHN'S at Defiance TOLEDO at Findlay Won 3, Lost 15	30 23 31 13 28 30 26 53 25 32 40 26 14 22 28 22 Eller OPP.	30 25 31 30 37 30 26 36 41 29 45 51 29 27 44 34 42 37	HEIDELBERG OHIO NORTHERI ST. JOHN'S at Bluffton TOLEDO at Wilmington at Dayton ANTIOCH at Findlay at Defiance at Toledo FINDLAY BLUFFTON at Capital ANTIOCH WILMINGTON ASHLAND DAYTON	27 N 38 26 19 33 34 27 22 25 32 47 36 22 50 34 31 26
19 21 15 46 25 24 22 28 20 27 29 25 24 39 15 24 29 25 26 27 29 25 26 27 29 27 29 20 20 20 20 20 20 20 20 20 20 20 20 20	at Toledo at St. John's at Detroit City FINDLAY BLISS DAYTON at Bluffton at Wilmington DEFIANCE DETROIT CITY at Bliss at Baldwin-Wallace BLUFFTON ST. JOHN'S at Defiance TOLEDO at Findlay Won 3, Lost 15 1924-25 Coach: Warren E. Stel	30 23 31 13 28 30 26 53 25 32 40 26 14 22 28 22 lller OPP. 20	30 25 31 30 37 30 26 36 41 29 45 51 29 27 44 34 42 37	HEIDELBERG OHIO NORTHERI ST. JOHN'S at Bluffton TOLEDO at Wilmington at Dayton ANTIOCH at Findlay at Defiance at Toledo FINDLAY BLUFFTON at Capital ANTIOCH WILMINGTON ASHLAND DAYTON DEFIANCE	27 N 38 26 19 33 34 27 22 25 32 47 36 22 50 34 31 26
19 21 15 46 25 24 22 28 20 27 29 25 24 39 15 24 29	at Toledo at St. John's at Detroit City FINDLAY BLISS DAYTON at Bluffton at Wilmington DEFIANCE DETROIT CITY at Bliss at Baldwin-Wallace BLUFFTON ST. JOHN'S at Defiance TOLEDO at Findlay Won 3, Lost 15 1924-25 Coach: Warren E. Stel HUNTINGTON at Findlay	30 23 31 13 28 30 26 53 25 32 40 26 14 22 28 22 Eller OPP. 20 12	30 25 31 30 37 30 26 36 41 29 45 51 29 27 44 34 42 37	HEIDELBERG OHIO NORTHERI ST. JOHN'S at Bluffton TOLEDO at Wilmington at Dayton ANTIOCH at Findlay at Defiance at Toledo FINDLAY BLUFFTON at Capital ANTIOCH WILMINGTON ASHLAND DAYTON DEFIANCE	27 N 38 26 19 33 34 27 22 25 32 47 36 22 50 34 31 26
19 21 15 46 25 24 22 28 20 27 29 25 24 39 15 24 29	at Toledo at St. John's at Detroit City FINDLAY BLISS DAYTON at Bluffton at Wilmington DEFIANCE DETROIT CITY at Bliss at Baldwin-Wallace BLUFFTON ST. JOHN'S at Defiance TOLEDO at Findlay Won 3, Lost 15 1924-25 Coach: Warren E. Stel HUNTINGTON at Findlay at Detroit City at Detroit City	30 23 31 13 28 30 26 53 25 32 40 26 14 22 28 22 HIER OPP. 20 12 18	30 25 31 30 37 30 26 36 41 29 45 51 29 27 44 34 42 37	HEIDELBERG OHIO NORTHERI ST. JOHN'S at Bluffton TOLEDO at Wilmington at Dayton ANTIOCH at Findlay at Defiance at Toledo FINDLAY BLUFFTON at Capital ANTIOCH WILMINGTON ASHLAND DAYTON DEFIANCE Won 12, Lost 7	27 N 38 26 19 33 34 27 22 25 32 47 36 22 50 34 31 26
19 21 15 46 25 24 22 28 20 27 29 25 24 39 15 24 29 29 6 6 6 6 6 7 7 8 6 7 8 7 8 7 8 7 8 7 8 7	at Toledo at St. John's at Detroit City FINDLAY BLISS DAYTON at Bluffton at Wilmington DEFIANCE DETROIT CITY at Bliss at Baldwin-Wallace BLUFFTON ST. JOHN'S at Defiance TOLEDO at Findlay Won 3, Lost 15 1924-25 Coach: Warren E. Stel HUNTINGTON at Findlay at Detroit City BLUFFTON	30 23 31 13 28 30 26 53 25 32 40 26 14 22 28 22 HIER OPP. 20 12 18 20	30 25 31 30 37 30 26 36 41 29 45 51 29 27 44 34 42 37 30	HEIDELBERG OHIO NORTHERI ST. JOHN'S at Bluffton TOLEDO at Wilmington at Dayton ANTIOCH at Findlay at Defiance at Toledo FINDLAY BLUFFTON at Capital ANTIOCH WILMINGTON ASHLAND DAYTON DEFIANCE Won 12, Lost 7	27 N 38 26 19 33 34 27 22 25 32 47 36 22 50 34 31 26 38 23
19 21 15 46 25 24 22 28 20 27 29 25 24 39 15 24 29 25 42 29	at Toledo at St. John's at Detroit City FINDLAY BLISS DAYTON at Bluffton at Wilmington DEFIANCE DETROIT CITY at Bliss at Baldwin-Wallace BLUFFTON ST. JOHN'S at Defiance TOLEDO at Findlay Won 3, Lost 15 1924-25 Coach: Warren E. Stel HUNTINGTON at Findlay at Detroit City at Detroit City	30 23 31 13 28 30 26 53 25 32 40 26 14 22 28 22 Iller OPP. 20 12 18 20 42	30 25 31 30 37 30 26 36 41 29 45 51 29 27 44 42 37 30	HEIDELBERG OHIO NORTHERI ST. JOHN'S at Bluffton TOLEDO at Wilmington at Dayton ANTIOCH at Findlay at Defiance at Toledo FINDLAY BLUFFTON at Capital ANTIOCH WILMINGTON ASHLAND DAYTON DEFIANCE Won 12, Lost 7	27 N 38 26 19 33 34 27 22 25 32 47 36 22 50 34 31 26 38 23

37	at Bliss	38	24	DEFIANCE	38
41	at Capital	_ 24	24	at Toledo	28
60	at Findlay	39		Won 5, Lost 11	
31	OHIO NORTHERN	_40			
33	BLUFFTON			1930-31	
28	at Dayton		BG	(OPP.
30	ELON, N. C	40	32	at Western Reserve	_ 38
27	FINDLAY		29	OTTERBEIN	
29	at Toledo		19	BALDWIN-	
32	at Bluffton	27		WALLACE	
43	DEFIANCE	28	17	at Detroit City	15
34	TOLEDO		26	BLUFFTON	24
35	at Defiance		38	at Findlay	42
31	DAYTON		23	OHIO NORTHERN	
31	Won 9, Lost 7		35	at Toledo	33
	Woll 3, Lose 1		35	DETROIT CITY	
			38	DEFIANCE	
			24	at Bluffton	
	1928-29		29	FINDLAY	
BG	0	PP.	27	at Ohio Northern	30
23	BALDWIN-	00	31	TOLEDO	
	WALLACE		15	at Defiance	
34	at Ohio Northern			Won 10, Lost 5	
23	WITTENBERG			1701110, 20010	
30	CAPITAL			1021 22	
46	at Western Reserve			1931-32	OPP.
20	KENT STATE		BG		
32	at Findlay	50	38	KENYON	17
29	MOUNT UNION		33	at Ohio Northern	
21	DEFIANCE		20	at Hiram	28
35	at Bluffton	27	30	at Western Reserve	
42	OHIO NORTHERN		28	at Otterbein	
17	HEIDELBERG		29	BLUFFTON	
30	FINDLAY	33	28	at Findlay	34
17	at Toledo		22	MARIETTA	
25	BLUFFTON	26	32	at Defiance	
22	at Defiance	45	26	TOLEDO	28
44	TOLEDO	19	30	FINDLAY	
	Won 6, Lost 11		44	DEFIANCE	
			24	at Baldwin-Wallace	
			31	at Fenn	33
	7		40	at Bluffton	19
200	1929-30	nn	33	OHIO NORTHERN	N_{-32}
BG	And the second s	OPP.	25	HIRAM	34
33	KENYON	38	32	at Toledo	25
13	BALDWIN- WALLACE	90		Won 6, Lost 12	
91	CASE				
31					
28	at Western Reserve			1932-33	OBB
31	at Bluffton		BG		OPP.
27	OHIO NORTHERN		42	BLUFFTON	28
36	FINDLAY		33	DETROIT CITY -	
23	BLUFFTON		31	OTTERBEIN	
27	at Mount Union		28	OHIO NORTHERN	
30	at Kent State		43	at Toledo	
38	at Ohio Northern		37	MARIETTA	
28	at Defiance		27	ALUMNI	21
27	TOLEDO	30	32	BALDWIN-	
54	at Findlay	40		WALLACE	19

21	at Findlay	23	40	OHIO NORTHERN	1_39
39			24	at Mount Union	48
30	at Bluffton	29	24	at Kent State	27
32			25	WITTENBERG	28
51	DAYTON	28	30	at Ohio Northern	38
46	TOLEDO	21	38	at Heidelberg	
	Won 9, Lost 5		45	HEIDELBERG	36
			24	at Toledo	40
			38	HIRAM	23
	1933-34			Won 7, Lost 8	
BO	G (OPP.			
30	at Baldwin-Wallace	43			
35	at Kent State	31			
46	BLUFFTON			1936-37	
27	at Dayton	38	BG		OPP.
29	TOLEDO	16	32	BLUFFTON	
35	at Ohio Northern		25	at Ohio Northern	
24	FINDLAY	35	21	CAPITAL	
39	ALUMNI	28	31	OTTERBEIN	
35	at Otterbein		50	OHIO NORTHERN	
34	MARIETTA	29	26	at Kent State	
32	at Bluffton		25	at Hiram	
23	HEIDELBERG	26	30	at Defiance	
33	OHIO NORTHERN		29	HEIDELBERG	
16	at Toledo	35	31	at Denison	
35	at Detroit City		38	at Findlay	
	Won 10, Lost 5		47	DENISON	
			16	at Heidelberg	
			14	at Wittenberg	
	1934-35		31	KENT STATE	35
BG		PP.		Won 4, Lost 11	
41	KENT STATE				
39	at Ashland				
41	OTTERBEIN	35		1027 20	
22	at Toledo		BG	1937-38	PP.
32	MARIETTA		50	Griffin Jr. College	
30	at Ohio Northern		50	DEFIANCE	
39	CAPITAL		50	OHIO NORTHERN	
47	ALUMNI		34	at Detroit Tech	
46	HEIDELBERG		42	MOUNT UNION	
26	BALDWIN- WALLACE		36	at Heidelberg	
0.0			43	HIRAM	
36	at Ohio Chiropody			KENT STATE	
25	at Hiram		45	at Ashland	
49	OHIO NORTHERN		34	at Otterbein	
35	at Heidelberg		49	BLUFFTON	
22	TOLEDO	30	55	at Capital	
	Won 6, Lost 9		49	at Ohio Northern	43
			40	WITTENBERG	
	1935-36		34	at Cleary Jr. College	
BG		PP.	32	at Michigan Normal	
33	FINDLAY			HEIDELBERG	
37	ASHLAND		29	at Akron	
18	at Otterbein			FINDLAY	
38	TOLEDO		47	CLEARY IR	00
25	at Marietta	TOTAL CO.	1,	CLEARY JR. COLLEGE	_22
28	at Capital			Won 16, Lost 4	

			27	Akron at Kent	30
	1938-39	OPP.	30	Kent at Akron	
BG			41	BALDWIN-	
46	Giffin Jr. College	34	41	WALLACE	33
39	BLUFFTON	34	47	CAPITAL	100.00
48	MICHIGAN NORMAL	41	51	at Muskingum	
33	at Kent State		38	MARIETTA	32
36	at Grand Rapids		44	at Mount Union	
42	at Toledo DeSales		36	at John Carroll	
31	HEIDELBERG		35	FINDLAY	34
43	MARIETTA		47	at Hiram	
21	Mount Union		53	at Heidelberg	45
27	at Hiram		29	WOOSTER	52
50	DETROIT TECH		39	MICHIGAN	
49	at Defiance			NORMAL	40
39	WOOSTER		38	at Toledo DeSales	44
47	at Findlay		28	at Wittenberg	57
30	at Wittenberg		50	OTTERBEIN	
33	at Youngstown	97	45	HEIDELBERG	30
54	CAPITAL			Won 10, Lost 11	
39	OTTERBEIN				
57	at Heidelberg				
51	Won 12, Lost 7			1041 42	
	11011 12, 2000		BG	1941-42	OPP.
			53	BLUFFTON	
	1020 40		37	DETROIT TECH	
BG	1939-40	OPP.	38	KENT STATE	
				at Michigan Norma	
48	at Bluffton DEFIANCE		37	MOUNT UNION	
44 31	YOUNGSTOWN .		38 35	at Baldwin-Wallace	
47	at Ashland		33	MUSKINGUM	
39	at Detroit Tech			at Ashland	
57	at Grand Rapids		42	HIRAM	
44	at Lawrence Tech		39	at Wooster	
39	at Michigan Norm		57	HEIDELBERG	
57	at Heidelberg		45	at Oberlin	
29	HIRAM			at Findlay	
61	TOLEDO DESALE		54 64	at Marietta	
42	at Capital		64	at Capital	79
33	at Wooster		45	WITTENBERG	46
34	MOUNT UNION		43	at Otterbein	
40	at Marietta		28	JOHN CARROLL	
44	at Otterbein		32	at Heidelberg	97
53	HEIDELBERG		32	FINDLAY	
53	OBERLIN		34	Won 8, Lost 12	10
40	WITTENBERG			WOH o, LOST 12	
	KENT STATE				
	FINDLAY	22			
30	Won 16, Lost 5			1942-43	
	Wolf 10, Lost 5		C	oach: Harold Ander	
			BG		OPP.
			57	BLUFFTON	33
	1940-41		73	CAMP PERRY	
BG		OPP.	64	TOLEDO NAVAL	
41	BLUFFTON	30	70	HILLSDALE	
39	LAWRENCE TEC		63	ASHLAND	35
45	at Findlay		64	MICHIGAN	
24	ASHLAND	30		NORMAL	47

GA.	WAYNE	41		1944-45	
64	at Heidelberg		BG		OPP.
78	FINDLAY		75	LOCKBOURNE	
70	at Ohio Northern		15	AIR BASE	43
	at Findlay		103	CAMP PERRY	36
65	ROMULUS		52	West Kentucky	51
03	AIR BASE	18	63	CRILE GENERAL	
49	OHIO NORTHERN	. 28		HOSPITAL	
59	at Toledo Naval	_34	57	at Ohio University	
53	at Youngstown	56	65	at Romulus Air Ba	se_50
51	at Kent State	39	60	ROMULUS AIR BASE	35
42	at Ohio University	- 51	67	ASSUMPTION	33
59	at Muskingum (OT)	65	07	COLLEGE	36
38	at Akron	47	66	at Oberlin	
52	BALDWIN-	10	69	at Denison	
Table 1	WALLACE		68	CASE	
58	HEIDELBERG		57	at Great Lakes	
36	CAMP PERRY		72	Long Island	51
24	at Dayton	41	78	OHIO WESLEYAN	
	Won 18, Lost 5		70	BALDWIN-	
				WALLACE	48
			51	DENISON	
			90	CAMP PERRY	43
			69	Fort Knox	53
			68	OBERLIN	53
			78	WESTMINSTER	
	1042 44		67	at Ohio Wesleyan	
DC	1943-44	PP.	64	GREAT LAKES	
BG 64	TOLEDO NAVAL		54	at Baldwin-Wallace	
50	CAMP PERRY		74	at Case	42
66	FORT HAYES		60	Renesselaer Poly Tech	40
49	Toledo Sun Oil				
64	Cleveland Naval		57	St. John's DePaul	44
59	Ohio Northern		54	N. Y. University	
52	GROSSE ILE		61	Won 24, Lost 4	00
34	NAVAL	_32		Won 24, Lost 4	
41	at Great Lakes	_63			
69	OHIO UNIVERSITY	47			
73	at Oberlin	_42			
53	CAMP ELLIS	38		1945-46	
53	DENISON	39	BG		OPP.
39	at Patterson Field	. 29	57	ROMULUS	
48	at Grosse Ile Naval	_40		AIR BASE	
54	PATTERSON		83	BLUFFTON	21
	FIELD	30	84	OHIO NORTHERN	
84		54	42	TOLEDO NAVAL .	
66	OHIO WESLEYAN		66	HILLSDALE	
56	BLUFFTON		64	E. Kentucky	44
68	OHIO NORTHERN		60	CRILE GENERAL	
63	at Toledo Naval		W. D.	HOSPITAL	
37	GREAT LAKES		75	DEFIANCE	
55	at Denison		54	DePaul	
44	at Baldwin-Wallace		54	VALPARAISO	
59	at Miami		78	U. OF OREGON	
76	at Ohio Wesleyan		51	Long Island	49
40	St. John's	_44	63	Western Ontario	
	Won 22 Lost 4		50	GREAT LAKES	52

65	PUERTO RICO		77	John Carroll	49
56	W. MICHIGAN		66	VALPARAISO	38
63	Holy Cross	69	80	FINDLAY	26
63	at Gannon	42		Won 28, Lost 7	
68	DAYTON				
49	OHIO U	41			
72	Valparaiso	_49		1947-48	
58	XAVIER	_43	BG		OPP.
63	FINDLAY		84	TIFFIN	
55	Camp Atterbury	_61	75	DEFIANCE	
93	JOHN CARROLL	_27	80	ASSUMPTION	
50	Hamline	35	73	BLUFFTON	43
48	Oklahoma A & M		95	BLISS	
80	at Hillsdale		102	DETROIT TECH	
59	at Great Lakes		72	at City College of N. Y.	
66	FINDLAY		10 100	of N. Y	68
59	at Western Michigan		44	Duquesne	50
79	Rhode Island State		67	OHIO U	49
	Won 27, Lost 5		47	TEXAS CHRISTIAN	9.4
			05	S. CAROLINA	
			95 75	W. KENTUCKY	64
			50	at Loyola	53
			80	BROWN	44
	1946-47		81	ALBION	
BG	0	PP.	54	XAVIER	36
46	TIFFIN		68	LOYOLA	
63	KENT STATE		66	at Findlay	
71	DEFIANCE		66	at Marquette	69
88	OHIO NORTHERN		75	at Youngstown	
65	at Central Michigan		49	at Xavier	51
60	PEPPERDINE		52	at W. Kentucky	66
57	BLUFFTON		71	DAYTON	
57	KALAMAZOO		74	at Boston	
39	Western Kentucky		96	at American	
75	Wilmington		-	International	46
55	at Boston	54	63	at Syracuse	53
45	at City College	F0.	62	Kent State	46
70	(of N. Y.) at Syracuse	-52	88	Baldwin-Wallace	
70	ALBION		74	MARQUETTE	55
63 40	at Loyola	40	64	John Carroll	31
43	at Western Kentucky	-49	42	at Toledo	38
66	LOYOLA	50	90	FINDLAY	33
42	at Western Michigan		53	St. Louis	69
43	at Xavier			Won 27, Lost 6	
60	Baldwin-Wallace				
66	Gannon	_44			
69	Univ. of Havana			1948-49	
65	at Ohio University		BG		OPP.
45	Loyola		73	BLUFFTON	
59	DePaul		87	HILLSDALE	
60	YOUNGSTOWN		97	Long Island at N.Y.	
69	W. MICHIGAN		51	at Western Kentuck	
72	at Findlay		68	Holy Cross	
69	CENTRAL MICH.		62	Loyola	
62	XAVIER		72	Valparaiso	44
73	at Valparaiso		83	S. CAROLINA	54
4.76	THE PERSON LEADER STREET,		20.00		-

		Carrier of			20
77	BELOIT		55	Toledo	
38	at Loyola	60	75	LAWRENCE TECH	65
65	at Xavier		CA.	OKLA. CITY	
70	at Kent State		64	at Beloit	
60	Baldwin-Wallace		79	at DePaul	
61	Kentucky	63	73		33
79	MARQUETTE	56		Won 19, Lost 11	
62	DUQUESNE	48			
59	XAVIER				
57	VILLANOVA			1950-51	
57	LASALLE		BG		OPP.
83	John Carroll		70	GUSTAVUS	
72	W. KENTUCKY			ADOLPHUS	47
59	at Marquette	56	45	at Dayton	57
77	at Ohio University		75	TAMPA	70
56	at Dayton	38	74	ARK. STATE	51
65	at Toledo	60	73	MIAMI	50
85	Loyola		79	TEXAS TECH	
86	TOLEDO		74	Ohio University	69
77	St. John's		64	Miami	
80	St. Louis	74	68	Holy Cross	67
39	San Francisco		79	COLBY	53
82	Bradley		63	at Loyola	
04	Won 24, Lost 7		63	Long Island	69
	17011 41, 2000 7		57	LaSalle	85
			66	at Toledo	
			78	LOYOLA	
			72	MARQUETTE	
	1949-50		68	W. Kentucky	
BG		PP.		KENT STATE	65
111	TIFFIN		84	W. Kentucky	78
99			77	Baldwin-Wallace	
	BLUFFTON		59	at Lawrence Tech	
72	GUSTAVUS	_ 33	53	Holy Cross	
73	ADOLPHUS	41	65	HOLY CARROLL	40
57	W. Kentucky	78	72	JOHN CARROLL	
71	Evansville	73	- 66	at Ohio University	
55	E. Kentucky	64	62	Toledoat DePaul	
69		48	80		
74		- 10	56	at Marquette	00
1.1	MARY	_ 58		Won 15, Lost 12	
75	The second second second second				
59					
70				1951-52	
63			BG	1771-72	OPP.
75	TO THE PARTY OF TH		76	GUSTAVUS	
15	YOUNG	_ 50	7.0	ADOLPHUS	63
63			77	HILLSDALE	42
62	The Control of the Co		57	at W. Kentucky	
57			52	at Duquesne	70
74			70	NIAGARA	58
81			94	LOYOLA OF	
48			JI	SOUTH	69
84		- 60	83	HAMLINE	68
67		64	77	at Loyola	83
87	and the second s		76	Dartmouth	
65			68	DUQUESNE	
			54	at Toledo	53
78	Daidwill-Wallace _	00	3.1		

6						
0	3 LOYOLA		n	_	1953-54	ODD
	0 OHIO U			G	DETROIT	OPP.
				78	DETROIT	
7				92	at Kent State	
7				79	at Miami	
6				1(
7				8	at W. Michigan	
6.				9	at Lawrence Tech	05
68				0		
68				8	W. ONTARIO	
89				8	at Toledo	
57				4	at John Carroll	
68				8	at Ohio University	
95			8		at Marshall	
82		69	8		MARQUETTE	
75		82	82		W. Kentucky	
	Won 17, Lost 10		83		MARSHALL	
			75		TOLEDO	
			78		OHIO U	
			59		at Western Reserve	
			96		MIAMI	
			52		at Duquesne	
			107		DAYTON	
			95		W. MICHIGAN	
			88		Wichita	
	1952-53		81	1	Western Kentucky	95
BC		OPP.			Won 17, Lost 7	
73				Wo	on 10, Lost 3 in MA	C
92	HILLSDALE	48				
83	GUSTAVUS ADOLPHUS	70				
55	at Niagara				1954-55	
56	LAWRENCE TECH	57				
62			BG		(OPP
NO.		_73	BG 68			OPP.
58	Oklahoma City	_73 65	68	H	ILLSDALE	_ 71
56	Oklahoma City Penn State	_73 65 67	68 80	H	ILLSDALE	_ 71 _ 57
56 75	Oklahoma City Penn State Tulsa	_73 65 67 79	68 80 60	H W at	ILLSDALE	- 71 - 57 - 91
56 75 78	Oklahoma City Penn State Tulsa at Bradley	_73 _65 _67 _79 _81	68 80 60 75	H W at M	ILLSDALE V. ONTARIO Detroit IAMI	_ 71 _ 57 _ 91 _ 78
56 75 78 88	Oklahoma City Penn State Tulsa at Bradley at Detroit	_73 65 67 79 81 84	68 80 60 75 39	H W at M at	ILLSDALE V. ONTARIO Detroit IAMI Dayton	71 57 91 78 109
56 75 78 88 76	Oklahoma City Penn State Tulsa at Bradley at Detroit at Western Ontario	_73 65 67 79 81 84 61	68 80 60 75 39 80	H W at M at	ILLSDALE V. ONTARIO Detroit IAMI Dayton V. RESERVE	71 - 57 - 91 - 78 - 109 - 69
56 75 78 88 76 80	Oklahoma City Penn State Tulsa at Bradley at Detroit at Western Ontario at Toledo	_73 _65 _67 _79 _81 _84 _61 _73	68 80 60 75 39 80 63	H W at M at W Lo	ILLSDALE 7. ONTARIO Detroit ILAMI Dayton 7. RESERVE OYOLA	- 71 - 57 - 91 - 78 - 109 - 69 - 82
56 75 78 88 76 80 87	Oklahoma City Penn State Tulsa at Bradley at Detroit at Western Ontario at Toledo JOHN CARROLL	_73 _65 _67 _79 _81 _84 _61 _73	68 80 60 75 39 80 63 86	H W at M at W Lo	ILLSDALE	71 57 91 78 109 69 82 83
56 75 78 88 76 80 87 71	Oklahoma City Penn State Tulsa at Bradley at Detroit at Western Ontario at Toledo JOHN CARROLL MIAMI	_73 _65 _67 _79 _81 _84 _61 _73 _71 _90	68 80 60 75 39 80 63 86 55	H W at M at W Lo at at	ILLSDALE 7. ONTARIO Detroit ILAMI Dayton 7. RESERVE OYOLA Western Reserve Miami	- 71 - 57 - 91 - 78 - 109 - 69 - 82 - 83 - 89
56 75 78 88 76 80 87	Oklahoma City Penn State Tulsa at Bradley at Detroit at Western Ontario at Toledo JOHN CARROLL MIAMI at Ohio University		68 80 60 75 39 80 63 86 55	H W at M at W Lo at at at at	ILLSDALE 7. ONTARIO Detroit IAMI Dayton 7. RESERVE OYOLA Western Reserve Miami Toledo	71 - 57 - 91 - 78 - 109 - 69 - 82 - 83 - 89 - 75
56 75 78 88 76 80 87 71	Oklahoma City Penn State Tulsa at Bradley at Detroit at Western Ontario at Toledo JOHN CARROLL MIAMI at Ohio University at Western Kentucky	_73 _65 _67 _79 _81 _84 _61 _73 _71 _90 _71	68 80 60 75 39 80 63 86 55 69 76	H W at M at W Lo at at at at at	ILLSDALE 7. ONTARIO Detroit Dayton 7. RESERVE OYOLA Western Reserve Miami Toledo W. Michigan	- 71 - 57 - 91 - 78 - 109 - 69 - 82 - 83 - 89 - 75 - 88
56 75 78 88 76 80 87 71 58	Oklahoma City Penn State Tulsa at Bradley at Detroit at Western Ontario at Toledo JOHN CARROLL MIAMI at Ohio University at Western Kentucky at Loyola	73 - 65 - 67 - 79 - 81 - 84 - 61 - 73 - 71 - 90 - 71 - 71 - 66	68 80 60 75 39 80 63 86 55 69 76 77	H W at M At W Lo at at at at at	ILLSDALE 7. ONTARIO Detroit IAMI Dayton 7. RESERVE OYOLA Western Reserve Miami Toledo W. Michigan HIO U.	- 71 - 57 - 91 - 78 - 109 - 69 - 82 - 83 - 89 - 75 - 88 - 69
56 75 78 88 76 80 87 71 58 60	Oklahoma City Penn State Tulsa at Bradley at Detroit at Western Ontario at Toledo JOHN CARROLL MIAMI at Ohio University at Western Kentucky at Loyola KENT STATE	73 - 65 - 67 - 79 - 81 - 84 - 61 - 73 - 71 - 90 - 71 - 71 - 66 - 63	68 80 60 75 39 80 63 86 55 69 76 77	H W at M At	ILLSDALE 7. ONTARIO Detroit IAMI Dayton 7. RESERVE OYOLA Western Reserve Miami Toledo W. Michigan HIO U. KENTUCKY	- 71 - 57 - 91 - 78 - 109 - 69 - 82 - 83 - 89 - 75 - 88 - 69 - 89
56 75 78 88 76 80 87 71 58 60 70	Oklahoma City Penn State Tulsa at Bradley at Detroit at Western Ontario at Toledo JOHN CARROLL MIAMI at Ohio University at Western Kentucky at Loyola	73 - 65 - 67 - 79 - 81 - 84 - 61 - 73 - 71 - 90 - 71 - 71 - 66 - 63	68 80 60 75 39 80 63 86 55 69 76 77 69 64	H W att M att att att att att KI	ILLSDALE 7. ONTARIO Detroit IAMI Dayton 7. RESERVE OYOLA Western Reserve Miami Toledo W. Michigan HIO U. KENTUCKY ENT STATE	- 71 - 57 - 91 - 78 - 109 - 69 - 82 - 83 - 89 - 75 - 88 - 69 - 89 - 73
56 75 78 88 76 80 87 71 58 60 70 81	Oklahoma City Penn State Tulsa at Bradley at Detroit at Western Ontario at Toledo JOHN CARROLL MIAMI at Ohio University at Western Kentucky at Loyola KENT STATE TOLEDO LOYOLA OF	73 65 67 79 81 84 61 73 71 90 71 71 66 63 65	68 80 60 75 39 80 63 86 55 69 76 77 69 64 54	H W at M At W Lo at at at at at C W KI DI	ILLSDALE 7. ONTARIO Detroit IAMI Dayton 7. RESERVE OYOLA Western Reserve Miami Toledo W. Michigan HIO U. KENTUCKY ENT STATE UQUESNE	- 71 - 57 - 91 - 78 - 109 - 69 - 82 - 83 - 89 - 75 - 88 - 69 - 89 - 73 - 64
56 75 78 88 76 80 87 71 58 60 70 81 50 88	Oklahoma City Penn State Tulsa at Bradley at Detroit at Western Ontario at Toledo JOHN CARROLL MIAMI at Ohio University at Western Kentucky at Loyola KENT STATE TOLEDO	73 65 67 79 81 84 61 73 71 90 71 71 66 63 65	68 80 60 75 39 80 63 86 55 69 76 77 69 64 54	H W at M M LG at at at at at T C W KI DI T C	ILLSDALE 7. ONTARIO Detroit IAMI Dayton 7. RESERVE OYOLA Western Reserve Miami Toledo W. Michigan HIO U. KENTUCKY ENT STATE UQUESNE	- 71 - 57 - 91 - 78 - 109 - 69 - 82 - 83 - 89 - 75 - 88 - 69 - 89 - 73 - 64 - 58
56 75 78 88 76 80 87 71 58 60 70 81 50	Oklahoma City Penn State Tulsa at Bradley at Detroit at Western Ontario at Toledo JOHN CARROLL MIAMI at Ohio University at Western Kentucky at Loyola KENT STATE TOLEDO LOYOLA OF SOUTH at Duquesne	73 65 67 79 81 84 61 73 71 90 71 71 66 63 65	68 80 60 75 39 80 63 86 55 69 76 77 69 64 54 61 56	H W at M At	ILLSDALE 7. ONTARIO Detroit IAMI Dayton 7. RESERVE OYOLA Western Reserve Miami Toledo W. Michigan HIO U. KENTUCKY ENT STATE UQUESNE OLEDO Marquette	- 71 - 57 - 91 - 78 - 109 - 69 - 82 - 83 - 89 - 75 - 88 - 69 - 89 - 73 - 64 - 58 - 101
56 75 78 88 76 80 87 71 58 60 70 81 50 88	Oklahoma City Penn State Tulsa at Bradley at Detroit at Western Ontario at Toledo JOHN CARROLL MIAMI at Ohio University at Western Kentucky at Loyola KENT STATE TOLEDO LOYOLA OF SOUTH at Duquesne BALDWIN-	73 65 67 79 81 84 61 73 71 90 71 71 66 63 65 75 92	68 80 60 75 39 80 63 86 55 69 76 77 69 64 54	H W at M at W Lo at at at at at at at at at M.	ILLSDALE 7. ONTARIO Detroit IAMI Dayton 7. RESERVE OYOLA Western Reserve Miami Toledo W. Michigan HIO U. KENTUCKY ENT STATE UQUESNE OLEDO Marquette ARSHALL	71 - 57 - 91 - 78 - 109 - 69 - 82 - 83 - 89 - 75 - 88 - 69 - 89 - 73 - 64 - 58 - 101 - 91
56 75 78 88 76 80 87 71 58 60 70 81 50 88 63 88	Oklahoma City Penn State Tulsa at Bradley at Detroit at Western Ontario at Toledo JOHN CARROLL MIAMI at Ohio University at Western Kentucky at Loyola KENT STATE TOLEDO LOYOLA OF SOUTH at Duquesne BALDWIN- WALLACE	73	68 80 60 75 39 80 63 86 55 69 76 77 69 64 54 61 56	H W at M at at at at at at TO W KI DI TO at M. at	ILLSDALE J. ONTARIO Detroit IAMI Dayton J. RESERVE OYOLA Western Reserve Miami Toledo W. Michigan HIO U. KENTUCKY ENT STATE UQUESNE OLEDO Marquette ARSHALL Ohio University	71 - 57 - 91 - 78 - 109 - 69 - 82 - 83 - 89 - 75 - 88 - 69 - 89 - 73 - 64 - 58 - 101 - 91 - 81
56 75 78 88 76 80 87 71 58 60 70 81 50 88 63 88	Oklahoma City Penn State Tulsa at Bradley at Detroit at Western Ontario at Toledo JOHN CARROLL MIAMI at Ohio University at Western Kentucky at Loyola KENT STATE TOLEDO LOYOLA OF SOUTH at Duquesne BALDWIN- WALLACE at Marquette	73 65 67 79 81 84 61 73 71 90 71 71 66 63 65 75 92	68 80 60 75 39 80 63 86 55 69 76 77 69 64 54 61 56 89	H W at M At at at at T C W KI DI T C at M. at at at	ILLSDALE J. ONTARIO Detroit IAMI Dayton J. RESERVE OYOLA Western Reserve Miami Toledo W. Michigan HIO U. KENTUCKY ENT STATE UQUESNE OLEDO Marquette ARSHALL Ohio University Marshall	71 - 57 - 91 - 78 - 109 - 69 - 82 - 83 - 89 - 75 - 88 - 69 - 89 - 73 - 64 - 58 - 101 - 91 - 81 - 91
56 75 78 88 76 80 87 71 58 60 70 81 50 88 63 88 67 86	Oklahoma City Penn State Tulsa at Bradley at Detroit at Western Ontario at Toledo JOHN CARROLL MIAMI at Ohio University at Western Kentucky at Loyola KENT STATE TOLEDO LOYOLA OF SOUTH at Duquesne BALDWIN- WALLACE at Marquette W. KENTUCKY	73 65 67 79 81 84 61 73 71 90 71 71 66 63 65 75 92 67 90 82	68 80 60 75 39 80 63 86 55 69 76 77 69 64 54 61 56 89 70	H W at M At at at at T C W KI DI T C at M. at at at	ILLSDALE J. ONTARIO Detroit IAMI Dayton J. RESERVE OYOLA Western Reserve Miami Toledo W. Michigan HIO U. KENTUCKY ENT STATE UQUESNE OLEDO Marquette ARSHALL Ohio University	71 - 57 - 91 - 78 - 109 - 69 - 82 - 83 - 89 - 75 - 88 - 69 - 89 - 73 - 64 - 58 - 101 - 91 - 81 - 91
56 75 78 88 76 80 87 71 58 60 70 81 50 88 63 88 67 86 56	Oklahoma City Penn State Tulsa at Bradley at Detroit at Western Ontario at Toledo JOHN CARROLL MIAMI at Ohio University at Western Kentucky at Loyola KENT STATE TOLEDO LOYOLA OF SOUTH at Duquesne BALDWIN- WALLACE at Marquette W. KENTUCKY at Dayton	73 65 67 79 81 84 61 73 71 90 71 71 66 63 65 75 92 67 90 82 81	68 80 60 75 39 80 63 86 55 69 76 77 69 64 54 61 56 89 70 69	H W att M att att at T of t att Att att att att att att att att w M att att att w	ILLSDALE J. ONTARIO Detroit IAMI Dayton J. RESERVE OYOLA Western Reserve Miami Toledo W. Michigan HIO U. KENTUCKY ENT STATE UQUESNE OLEDO Marquette ARSHALL Ohio University Marshall	71 - 57 - 91 - 78 - 109 - 69 - 82 - 83 - 89 - 75 - 88 - 69 - 89 - 73 - 64 - 58 - 101 - 91 - 81 - 91 - 68
56 75 78 88 76 80 87 71 58 60 70 81 50 88 63 88 67 86	Oklahoma City Penn State Tulsa at Bradley at Detroit at Western Ontario at Toledo JOHN CARROLL MIAMI at Ohio University at Western Kentucky at Loyola KENT STATE TOLEDO LOYOLA OF SOUTH at Duquesne BALDWIN- WALLACE at Marquette W. KENTUCKY	73 65 67 79 81 84 61 73 71 90 71 71 66 63 65 75 92 67 90 82 81	68 80 60 75 39 80 63 86 55 69 76 77 69 64 54 61 56 89 70 69 80	H W att M att att at T of t att Att att att att att att att att w M att att att w	ILLSDALE 7. ONTARIO Detroit IAMI Dayton 7. RESERVE OYOLA Western Reserve Miami Toledo W. Michigan HIO U. KENTUCKY ENT STATE UQUESNE OLEDO Marquette ARSHALL Ohio University Marshall MICHIGAN	71 - 57 - 91 - 78 - 109 - 69 - 82 - 83 - 89 - 75 - 88 - 69 - 89 - 73 - 64 - 58 - 101 - 91 - 81 - 91 - 68

1955-56	1957-58
BG OPP.	BG OPP.
84 FINDLAY 80	98 FINDLAY 58
93 W. MICHIGAN 89	86 HILLSDALE 52
72 MIAMI 93	64 MIAMI 70
60 DETROIT 76	82 DEPAUL 69
66 at Western Ontario _ 71	78 CANISIUS 65
81 HILLSDALE 53	65 OHIO U 60
65 E. Kentucky 94	81 at Duquesne 77
79 Morehead111	86 at W. Ontario 60
92 Arizona 75	104 W. MICHIGAN 74
68 at Loyola	67 TOLEDO
63 W. MICHIGAN 82	74 at Miami 76 73 DETROIT 72
65 at Miami	
69 at Toledo 71 70 KENT STATE 72	65 at W. Kentucky 83 51 at Kent State 60
54 at Duquesne 76	74 MARSHALL 76
81 OHIO U	73 Wheaton 90
57 at W. Kentucky 70	74 at Toledo 69
60 at Toledo 73	87 at Marshall101
85 MARSHALL 87	82 at Ohio University _ 84
72 CANISIUS 85	91 MARQUETTE 76
74 at Ohio University 78	53 KENT STATE 43
91 at Marshall	65 at Loyola 63
91 at Kent State 93	75 at W. Michigan 58
Won 4, Lost 19	Won 15, Lost 8
Won 1, Lost 11 in MAC	Won 6, Lost 6 in MAC
	1958-59
	BG OPP.
	BG OPP. 102 HILLSDALE64
1956-57	
BG OPP.	102 HILLSDALE 64 58 at Miami 59 75 DUQUESNE 61
BG OPP. 90 W. ONTARIO53	102 HILLSDALE 64 58 at Miami 59 75 DUQUESNE 61 70 at DePaul 73
BG OPP. 90 W. ONTARIO 53 89 HILLSDALE 54	102 HILLSDALE 64 58 at Miami 59 75 DUQUESNE 61 70 at DePaul 73 85 Wichita 81
BG OPP. 90 W. ONTARIO 53 89 HILLSDALE 54 59 DUQUESNE 51	102 HILLSDALE 64 58 at Miami 59 75 DUQUESNE 61 70 at DePaul 73 85 Wichita 81 65 Duquesne 69
BG OPP. 90 W. ONTARIO 53 89 HILLSDALE 54 59 DUQUESNE 51 55 at Miami 76	102 HILLSDALE 64 58 at Miami 59 75 DUQUESNE 61 70 at DePaul 73 85 Wichita 81 65 Duquesne 69 92 Xavier 71
BG OPP. 90 W. ONTARIO 53 89 HILLSDALE 54 59 DUQUESNE 51 55 at Miami 76 67 at Detroit 66	102 HILLSDALE 64 58 at Miami 59 75 DUQUESNE 61 70 at DePaul 73 85 Wichita 81 65 Duquesne 69 92 Xavier 71 86 at Canisius 76
BG OPP. 90 W. ONTARIO 53 89 HILLSDALE 54 59 DUQUESNE 51 55 at Miami 76 67 at Detroit 66 87 at DePaul 81	102 HILLSDALE 64 58 at Miami 59 75 DUQUESNE 61 70 at DePaul 73 85 Wichita 81 65 Duquesne 69 92 Xavier 71 86 at Canisius 76 78 W. ONTARIO 44
BG OPP. 90 W. ONTARIO 53 89 HILLSDALE 54 59 DUQUESNE 51 55 at Miami 76 67 at Detroit 66 87 at DePaul 81 88 KENT STATE 66	102 HILLSDALE 64 58 at Miami 59 75 DUQUESNE 61 70 at DePaul 73 85 Wichita 81 65 Duquesne 69 92 Xavier 71 86 at Canisius 76 78 W. ONTARIO 44 86 at W. Michigan 65
BG OPP. 90 W. ONTARIO 53 89 HILLSDALE 54 59 DUQUESNE 51 55 at Miami 76 67 at Detroit 66 87 at DePaul 81 88 KENT STATE 66 91 at Western Michigan 72	102 HILLSDALE 64 58 at Miami 59 75 DUQUESNE 61 70 at DePaul 73 85 Wichita 81 65 Duquesne 69 92 Xavier 71 86 at Canisius 76 78 W. ONTARIO 44 86 at W. Michigan 65 76 W. KENTUCKY 61
BG OPP. 90 W. ONTARIO 53 89 HILLSDALE 54 59 DUQUESNE 51 55 at Miami 76 67 at Detroit 66 87 at DePaul 81 88 KENT STATE 66 91 at Western Michigan 72 56 at Brigham Young 73	102 HILLSDALE 64 58 at Miami 59 75 DUQUESNE 61 70 at DePaul 73 85 Wichita 81 65 Duquesne 69 92 Xavier 71 86 at Canisius 76 78 W. ONTARIO 44 86 at W. Michigan 65 76 W. KENTUCKY 61 72 at Toledo 64
BG OPP. 90 W. ONTARIO 53 89 HILLSDALE 54 59 DUQUESNE 51 55 at Miami 76 67 at Detroit 66 87 at DePaul 81 88 KENT STATE 66 91 at Western Michigan 72 56 at Brigham Young 73 69 at Brigham Young 78	102 HILLSDALE 64 58 at Miami 59 75 DUQUESNE 61 70 at DePaul 73 85 Wichita 81 65 Duquesne 69 92 Xavier 71 86 at Canisius 76 78 W. ONTARIO 44 86 at W. Michigan 65 76 W. KENTUCKY 61 72 at Toledo 64 68 MIAMI 70
BG OPP. 90 W. ONTARIO 53 89 HILLSDALE 54 59 DUQUESNE 51 55 at Miami 76 67 at Detroit 66 87 at DePaul 81 88 KENT STATE 66 91 at Western Michigan 72 56 at Brigham Young 73 69 at Brigham Young 78 59 MIAMI 83	102 HILLSDALE 64 58 at Miami 59 75 DUQUESNE 61 70 at DePaul 73 85 Wichita 81 65 Duquesne 69 92 Xavier 71 86 at Canisius 76 78 W. ONTARIO 44 86 at W. Michigan 65 76 W. KENTUCKY 61 72 at Toledo 64 68 MIAMI 70 68 KENT STATE 59
BG OPP. 90 W. ONTARIO 53 89 HILLSDALE 54 59 DUQUESNE 51 55 at Miami 76 67 at Detroit 66 87 at DePaul 81 88 KENT STATE 66 91 at Western Michigan 72 56 at Brigham Young 73 69 at Brigham Young 78 59 MIAMI 83 56 at Toledo 46	102 HILLSDALE 64 58 at Miami 59 75 DUQUESNE 61 70 at DePaul 73 85 Wichita 81 65 Duquesne 69 92 Xavier 71 86 at Canisius 76 78 W. ONTARIO 44 86 at W. Michigan 65 76 W. KENTUCKY 61 72 at Toledo 64 68 MIAMI 70 68 KENT STATE 59 79 at Detroit 85
BG OPP. 90 W. ONTARIO 53 89 HILLSDALE 54 59 DUQUESNE 51 55 at Miami 76 67 at Detroit 66 87 at DePaul 81 88 KENT STATE 66 91 at Western Michigan 72 56 at Brigham Young 73 69 at Brigham Young 78 59 MIAMI 83 56 at Toledo 46	102 HILLSDALE 64 58 at Miami 59 75 DUQUESNE 61 70 at DePaul 73 85 Wichita 81 65 Duquesne 69 92 Xavier 71 86 at Canisius 76 78 W. ONTARIO 44 86 at W. Michigan 65 76 W. KENTUCKY 61 72 at Toledo 64 68 MIAMI 70 68 KENT STATE 59 79 at Detroit 85
BG OPP. 90 W. ONTARIO 53 89 HILLSDALE 54 59 DUQUESNE 51 55 at Miami 76 67 at Detroit 66 87 at DePaul 81 88 KENT STATE 66 91 at Western Michigan 72 56 at Brigham Young 78 69 at Brigham Young 78 59 MIAMI 83 56 at Toledo 46 80 OHIO U. 69	102 HILLSDALE 64 58 at Miami 59 75 DUQUESNE 61 70 at DePaul 73 85 Wichita 81 65 Duquesne 69 92 Xavier 71 86 at Canisius 76 78 W. ONTARIO 44 86 at W. Michigan 65 76 W. KENTUCKY 61 72 at Toledo 64 68 MIAMI 70 68 KENT STATE 59 79 at Detroit 85 62 at Marquette 73
BG OPP. 90 W. ONTARIO 53 89 HILLSDALE 54 59 DUQUESNE 51 55 at Miami 76 67 at Detroit 66 87 at DePaul 81 88 KENT STATE 66 91 at Western Michigan 72 56 at Brigham Young 78 69 at Brigham Young 78 59 MIAMI 83 56 at Toledo 46 80 OHIO U. 69 80 MARSHALL 75	102 HILLSDALE 64 58 at Miami 59 75 DUQUESNE 61 70 at DePaul 73 85 Wichita 81 65 Duquesne 69 92 Xavier 71 86 at Canisius 76 78 W. ONTARIO 44 86 at W. Michigan 65 76 W. KENTUCKY 61 72 at Toledo 64 68 MIAMI 70 68 KENT STATE 59 79 at Detroit 85 62 at Marquette 73 88 at Marshall 85
BG OPP. 90 W. ONTARIO 53 89 HILLSDALE 54 59 DUQUESNE 51 55 at Miami 76 67 at Detroit 66 87 at DePaul 81 88 KENT STATE 66 91 at Western Michigan 72 56 at Brigham Young 78 59 MIAMI 83 56 at Toledo 46 80 OHIO U. 69 80 MARSHALL 75 94 W. MICHIGAN 82 67 at Marquette 70 83 LOYOLA 75	102 HILLSDALE 64 58 at Miami 59 75 DUQUESNE 61 70 at DePaul 73 85 Wichita 81 65 Duquesne 69 92 Xavier 71 86 at Canisius 76 78 W. ONTARIO 44 86 at W. Michigan 65 76 W. KENTUCKY 61 72 at Toledo 64 68 MIAMI 70 68 KENT STATE 59 79 at Detroit 85 62 at Marquette 73 88 at Marshall 85 77 TOLEDO 68 67 at Ohio University 89 60 at Kent State 53
BG OPP. 90 W. ONTARIO 53 89 HILLSDALE 54 59 DUQUESNE 51 55 at Miami 76 67 at Detroit 66 87 at DePaul 81 88 KENT STATE 66 91 at Western Michigan 72 56 at Brigham Young 78 59 MIAMI 83 56 at Toledo 46 80 OHIO U. 69 80 MARSHALL 75 94 W. MICHIGAN 82 67 at Marquette 70 83 LOYOLA 75 80 at Ohio University 91	102 HILLSDALE 64 58 at Miami 59 75 DUQUESNE 61 70 at DePaul 73 85 Wichita 81 65 Duquesne 69 92 Xavier 71 86 at Canisius 76 78 W. ONTARIO 44 86 at W. Michigan 65 76 W. KENTUCKY 61 72 at Toledo 64 68 MIAMI 70 68 KENT STATE 59 79 at Detroit 85 62 at Marquette 73 88 at Marshall 85 77 TOLEDO 68 67 at Ohio University 89 60 at Kent State 53 88 W. MICHIGAN 84
BG OPP. 90 W. ONTARIO 53 89 HILLSDALE 54 59 DUQUESNE 51 55 at Miami 76 67 at Detroit 66 87 at DePaul 81 88 KENT STATE 66 91 at Western Michigan 72 56 at Brigham Young 78 59 MIAMI 83 56 at Toledo 46 80 OHIO U. 69 80 MARSHALL 75 94 W. MICHIGAN 82 67 at Marquette 70 83 LOYOLA 75 80 at Ohio University 91 66 at Marshall 87	102 HILLSDALE 64 58 at Miami 59 75 DUQUESNE 61 70 at DePaul 73 85 Wichita 81 65 Duquesne 69 92 Xavier 71 86 at Canisius 76 78 W. ONTARIO 44 86 at W. Michigan 65 76 W. KENTUCKY 61 72 at Toledo 64 68 MIAMI 70 68 KENT STATE 59 79 at Detroit 85 62 at Marquette 73 88 at Marshall 85 77 TOLEDO 68 67 at Ohio University 89 60 at Kent State 53 88 W. MICHIGAN 84 80 OHIO U. 67
BG OPP. 90 W. ONTARIO 53 89 HILLSDALE 54 59 DUQUESNE 51 55 at Miami 76 67 at Detroit 66 87 at DePaul 81 88 KENT STATE 66 91 at Western Michigan 72 56 at Brigham Young 78 59 MIAMI 83 56 at Toledo 46 80 OHIO U. 69 80 MARSHALL 75 94 W. MICHIGAN 82 67 at Marquette 70 83 LOYOLA 75 80 at Ohio University 91 66 at Toledo 68	102 HILLSDALE 64 58 at Miami 59 75 DUQUESNE 61 70 at DePaul 73 85 Wichita 81 65 Duquesne 69 92 Xavier 71 86 at Canisius 76 78 W. ONTARIO 44 86 at W. Michigan 65 76 W. KENTUCKY 61 72 at Toledo 64 68 MIAMI 70 68 KENT STATE 59 79 at Detroit 85 62 at Marquette 73 88 at Marshall 85 77 TOLEDO 68 67 at Ohio University 89 60 at Kent State 53 88 W. MICHIGAN 84 80 OHIO U. 67 86 LOYOLA 70
BG OPP. 90 W. ONTARIO 53 89 HILLSDALE 54 59 DUQUESNE 51 55 at Miami 76 67 at Detroit 66 87 at DePaul 81 88 KENT STATE 66 91 at Western Michigan 72 56 at Brigham Young 78 59 MIAMI 83 56 at Toledo 46 80 OHIO U. 69 80 MARSHALL 75 94 W. MICHIGAN 82 67 at Marquette 70 83 LOYOLA 75 80 at Ohio University 91 66 at Toledo 68 75 at Toledo 68 75 at Kent State 80	102 HILLSDALE 64 58 at Miami 59 75 DUQUESNE 61 70 at DePaul 73 85 Wichita 81 65 Duquesne 69 92 Xavier 71 86 at Canisius 76 78 W. ONTARIO 44 86 at W. Michigan 65 76 W. KENTUCKY 61 72 at Toledo 64 68 MIAMI 70 68 KENT STATE 59 79 at Detroit 85 62 at Marquette 73 88 at Marshall 85 77 TOLEDO 68 67 at Ohio University 89 60 at Kent State 53 88 W. MICHIGAN 84 80 OHIO U. 67 86 LOYOLA 70 94 MARSHALL
BG OPP. 90 W. ONTARIO 53 89 HILLSDALE 54 59 DUQUESNE 51 55 at Miami 76 67 at Detroit 66 87 at DePaul 81 88 KENT STATE 66 91 at Western Michigan 72 56 at Brigham Young 78 59 MIAMI 83 56 at Toledo 46 80 OHIO U. 69 80 MARSHALL 75 94 W. MICHIGAN 82 67 at Marquette 70 83 LOYOLA 75 80 at Ohio University 91 66 at Toledo 68 75 at Kent State 80 70 at Canisius 83	102 HILLSDALE 64 58 at Miami 59 75 DUQUESNE 61 70 at DePaul 73 85 Wichita 81 65 Duquesne 69 92 Xavier 71 86 at Canisius 76 78 W. ONTARIO 44 86 at W. Michigan 65 76 W. KENTUCKY 61 72 at Toledo 64 68 MIAMI 70 68 KENT STATE 59 79 at Detroit 85 62 at Marquette 73 88 at Marshall 85 77 TOLEDO 68 67 at Ohio University 89 60 at Kent State 53 88 W. MICHIGAN 84 80 OHIO U. 67 86 LOYOLA 70 94 MARSHALL
BG OPP. 90 W. ONTARIO 53 89 HILLSDALE 54 59 DUQUESNE 51 55 at Miami 76 67 at Detroit 66 87 at DePaul 81 88 KENT STATE 66 91 at Western Michigan 72 56 at Brigham Young 78 59 MIAMI 83 56 at Toledo 46 80 OHIO U. 69 80 MARSHALL 75 94 W. MICHIGAN 82 67 at Marquette 70 83 LOYOLA 75 80 at Ohio University 91 66 at Toledo 68 75 at Kent State 80 70 at Canisius 83 72 FINDLAY 49	102 HILLSDALE 64 58 at Miami 59 75 DUQUESNE 61 70 at DePaul 73 85 Wichita 81 65 Duquesne 69 92 Xavier 71 86 at Canisius 76 78 W. ONTARIO 44 86 at W. Michigan 65 76 W. KENTUCKY 61 72 at Toledo 64 68 MIAMI 70 68 KENT STATE 59 79 at Detroit 85 62 at Marquette 73 88 at Marshall 85 77 TOLEDO 68 67 at Ohio University 89 60 at Kent State 53 88 W. MICHIGAN 84 80 OHIO U. 67 86 LOYOLA 70 94 MARSHALL
BG OPP. 90 W. ONTARIO 53 89 HILLSDALE 54 59 DUQUESNE 51 55 at Miami 76 67 at Detroit 66 87 at DePaul 81 88 KENT STATE 66 91 at Western Michigan 72 56 at Brigham Young 78 59 MIAMI 83 56 at Toledo 46 80 OHIO U. 69 80 MARSHALL 75 94 W. MICHIGAN 82 67 at Marquette 70 83 LOYOLA 75 80 at Ohio University 91 66 at Toledo 68 75 at Kent State 80 70 at Canisius 83	102 HILLSDALE 64 58 at Miami 59 75 DUQUESNE 61 70 at DePaul 73 85 Wichita 81 65 Duquesne 69 92 Xavier 71 86 at Canisius 76 78 W. ONTARIO 44 86 at W. Michigan 65 76 W. KENTUCKY 61 72 at Toledo 64 68 MIAMI 70 68 KENT STATE 59 79 at Detroit 85 62 at Marquette 73 88 at Marshall 85 77 TOLEDO 68 67 at Ohio University 89 60 at Kent State 53 88 W. MICHIGAN 84 80 OHIO U. 67 86 LOYOLA 70 94 MARSHALL

### BG OPP. BG OPP. 99 HILLSDALE 31 78 BRADLEY 63 73 tA Michigan State 96 85 HILLSDALE 41 86 CANISIUS 71 74 CANISIUS 66 DEPAUL 74 94 at Western Ontario 43 72 at Bradley 99 44 at Duquesne 68 81 Tulsa 58 77 at Michigan 67 80 Klahoma City 80 70 Seattle 61 82 Wichita 84 69 Wichita 68 65 at Duquesne 71 47 Houston 45 65 at Duquesne 71 47 Houston 45 67 10 HOU. 86 64 at Ohio University 62 67 COLEDO 60 73 MIAMI 62 85 MIAMI 73 at Kentucky 85 68 MARSHALL 55 at Marshall 85 94 at Miami 61 at Michigan 89 59 at Toledo 70 at Ohio U. 85 64 at Ohio University 62 85 MIAMI 70 85 KENT STATE 71 82 KENT STATE 70 86 MIASHALL 86 84 W. MICHIGAN 86 83 DEPAUL 51 90 MARSHALL 86 84 W. MICHIGAN 64 87 0 at Loyola 67 68 DETROIT 55 68 DETROIT 55 68 DUQUESNE 65 80 MARSHALD 58 68 DUQUESNE 65 80 MARSHALD 58 68 DUQUESNE 65 80 MARSHALD 58 68 DUQUESNE 65 80 MARSHALD 55 60 at Toledo 68 67 67 LaSalle 74 88 AL A. STATE 82 70 W. MICHIGAN 66 67 MICH. STATE 82 70 W. MICHIGAN 66 68 DUQUESNE 65 80 MARSHALD 55 66 AT Toledo 68 BTROIT 55 68 DUQUESNE 65 80 MARSHALD 55 84 MIAMI 70 86 MIAMI 70 70 70 AT NOTO 70 70 AT		1959-60			1961-62	
99 HILLSDALE	B	A STATE OF THE PARTY OF THE PAR	OPP.	BG		OPP.
67 at Michigan State 96 85 HILLSDALE 41 80 CANISIUS 71 74 CANISIUS 66 86 DEPAUL 74 94 at Western Ontario 43 72 at Bradley 99 44 at Duquesne 68 61 Tulsa 58 77 at Michigan 67 80 Kolahoma City 80 70 Seattle 61 Tulsa 68 46 69 Wichita 68 85 at Duquesne 71 47 Houston 45 66 at Duquesne 71 47 Houston 45 60 at W. Michigan 63 73 at Western Michigan 72 OHIO U. 86 64 at Ohio University 62 86 TOLEDO 82 66 TOLEDO 60 82 66 TOLEDO 60 83 MIAMI 62 85 MIAMI 73 61 at Kent State 74 68 at Kent State 56 61 at W. Kentucky 85 68 MARSHALL 55 64 at Miami 89 59 at Toledo 70 70 85 KENT STATE 71 82 KENT STATE 70 81 AL Oyola 67 73 at World MICHIGAN 64 86 83 DEPAUL 51 Won 10, Lost 14 Won 10, Lost 14 Won 10, Lost 14 Won 11, Lost 1 in MAC 1960-61 1960-61 1960-61 1960-61 1960-61 1960-61 1970 W. MICHIGAN 66 80 AT Notre Dame 61 57 St. Joseph's 58 50 at Notre Dame 61 57 St. Joseph's 58 50 at Notre Dame 61 57 St. Joseph's 58 50 at Notre Dame 61 57 St. Joseph's 58 50 at Notre Dame 61 57 St. Joseph's 58 50 AT Notre Dame 61 57 St. Joseph's 58 50 AT MICHIGAN 56 56 AT Toledo 68 DUQUESNE 65 80 Manhattan 73 66 AT Toledo 68 AT AT TOLEDO 68 AT TOLEDO 69 AT TOLEDO 69 AT TOLEDO 60 60 AT TOLEDO 60 AT KENT STATE 71 60 AT TOLEDO 60 AT	-		31	78	BRADLEY	63
80 CANISIUS 71 74 CANISIUS 66 68 DEPAUL 74 94 at Western Ontario 43 72 at Bradley 99 44 at Duquesne 68 61 Tulsa 58 77 at Michigan 67 78 Oklahoma City 80 70 Seattle 61 80 Toleno 84 69 Wichita 68 65 at Duquesne 71 47 Houston 45 60 at W. Michigan 63 73 at Western Michigan 72 70 OHIO U. 86 64 at Ohio University 62 86 TOLEDO 82 66 TOLEDO 60 73 MIAMI 62 85 MIAMI 73 76 at Kent State 74 68 at Kent State 56 75 at Marshall 85 68 MARSHALL 55 81 at Marshall 89 94 at Marshall 70 70 at Ohio U. 85 83 OHPOL 58	67			85	HILLSDALE	41
72 at Bradley 99 44 at Duquesne 68 61 Tulsa 58 77 at Michigan 67 78 Oklahoma City 80 70 Seattle 61 82 Wichita 84 69 Wichita 68 65 at Duquesne 71 47 Houston 45 60 at W. Michigan 63 73 at Western Michigan 72 2 OHIO U. 86 64 at Ohio University 62 86 TOLEDO 82 66 TOLEDO 60 73 MIAMI 62 85 MIAMI 73 66 at Kent State 74 68 at Kent State 56 61 at W. Kentucky 85 68 MARSHALL 55 75 at Marshall 85 94 at Miami 61 93 at Miami 89 59 at Toledo 70 76 at Toledo 76 73 at Marshall 70 85 KENT STATE 71 82 KENT STATE 70 70 at Ohio U. 85 83 OHIO U. 58 90 W. MICHIGAN 86 83 DEPAUL 51 90 WARSHALL 86 84 W. MICHIGAN 64 70 at Loyola 67 89 DETROIT 55 68 DETROIT 71 68 at Loyola 81 Won 10, Lost 14 Won 6, Lost 6 in MAC 1962-63 BG OPP. BG OPP. 79 HILLSDALE 45 50 AW ON TARIO 46 76 MICH. STATE 70 86 MIAMI 36 76 MICH. STATE 82 70 W. ONTARIO 46 78 W. ONTARIO 36 83 at W. Kentucky 58 80 at Notre Dame 61 57 St. Joseph's 58 80 DQUESNE 65 80 Manhattan 73 80 AW MICHIGAN 60 47 81 L. A. STATE 82 70 W. MICHIGAN 60 82 AT Toledo 68 57 at Miami 62 83 at Miami 72 88 KENT STATE 71 84 W. MICHIGAN 60 67 85 W. MICHIGAN 60 67 86 W. MICHIGAN 60 67 87 W. MICHIGAN 60 67 88 W. MICHIGAN 60 68 57 at Miami 62 84 MIAMI 70 80 TOLEDO 48 85 KENT STATE 56 93 at Marshall 77 86 AT Toledo 68 57 at Miami 62 86 AT TOLEDO 63 66 at Toledo 60 87 AT MIAMI 70 80 TOLEDO 48 88 MIAMI 70 80 TOLEDO 48 89 AT MIAMI 70 80 TOLEDO 48 80 AT STATE 56 93 at Marshall 77 81 W. KENT UCKY 62 53 at DePaul 55 84 AT MIAMI 70 80 TOLEDO 48 85 AT MIAMI 70 80 TOLEDO 48 86 AT MIAMI 70 80 TOLEDO 48 87 AT MIAMI 70 80 TOLEDO 48 88 AT W. KENT STATE 56 80 AT MARSHALL 67 67 NOTRE DAME 58 80 AT W. Michigan 86 82 AT W. Michigan 75 81 Won 10, Lost 14 80 AT W. Michigan 86 82 AT W. Michigan 75 81 Won 1, Lost 14 80 AT W. Michigan 77 81 Won 10, Lost 14 80 AT DUQUESNE 59 80 AT W. Michigan 75 81 DUQUESNE 59 80 AT W. Michigan 76 81 DUQUESNE 59 80 AT W. Michigan 76 81 DUQUESNE 59 80 AT W. Michigan 76 81 DUQUESNE 59 80 AT W. Michigan 86 81 AT OHO WICHIGAN 60 81 AT OHORDESNE 59 80 AT W. Michigan 75 81 AT DEPAUL 50 80 AT W. Michigan	80			74	CANISIUS	66
61 Tulsa	68	DEPAUL	74	94	at Western Ontario	43
61 Tulsa	72	at Bradley	99	44		
82 Wichita 84 69 Wichita 68 65 at Duquesne 71 47 Houston 45 60 at W. Michigan 63 3 at Western Michigan 72 20 OHIO U. 86 64 at Ohio University 62 86 TOLEDO 82 66 TOLEDO 60 73 MIAMI 62 85 MIAMI 73 76 at Kent State 74 68 at Kent State 56 61 at W. Kentucky 85 68 MARSHALL 55 75 at Marshall 85 94 at Miami 61 93 at Toledo 76 73 at Marshall 70 75 at Marshall 80 79 at Toledo 70 70 at Ohio U. 85 83 OHIO U. 58 90 W. MICHIGAN 86 84 W. MICHIGAN 64 80	61			77	at Michigan	67
82 Wichita 84 69 Wichita 68 65 at Duquesne 71 47 Houston 45 60 at W. Michigan 63 73 at Western Michigan 72 72 OHIO U. 86 64 at Ohio University 62 86 TOLEDO 82 66 TOLEDO 60 73 MIAMI 62 85 MIAMI 73 61 at Kent State 74 68 at Kent State 56 61 at W. Kentucky 85 68 MARSHALL 55 75 at Marshall 85 94 at Miami 61 93 at Miami 89 59 at Toledo 70 76 at Solido 76 73 at Marshall 70 70 at Ohio U. 85 83 OHIO U. 58 90 W. MICHIGAN 86 84 W. MICHIGAN 64 40 MICHIGAN <td>78</td> <td>Oklahoma City</td> <td>80</td> <td>70</td> <td>Seattle</td> <td>61</td>	78	Oklahoma City	80	70	Seattle	61
60 at W. Michigan 63 73 at Western Michigan 72 72 OHIO U. 86 64 at Ohio University 62 86 TOLEDO 82 66 TOLEDO 60 86 TOLEDO 62 85 MIAMI 73 73 MIAMI 62 85 MIAMI 73 76 at Kent State 74 68 at Kent State 56 61 at W. Kentucky 85 68 MARSHALL 55 75 at Maimi 89 94 at Miami 61 80 at Toledo 76 73 at Marshall 70 86 at Toledo 76 73 at Marshall 70 80 W. MICHIGAN 86 83 OHIO U. 58 90 W. MICHIGAN 86 84 W. MICHIGAN 64 70 at Loyola 67 89 DETROIT 55 80 <	82			69	Wichita	68
72 OHIO U. 86 64 at Ohio University 62 86 TOLEDO 82 66 TOLEDO 60 73 MIAMI 62 85 MIAMI 73 61 at Kent State 74 68 at Kent State 56 61 at W. Kentucky 85 68 MARSHALL 55 75 at Marshall 85 94 at Miami 61 93 at Miami 89 59 at Toledo 70 76 73 at Marshall 70 70 at Ohio U. 85 83 OHIO U. 58 90 W. MICHIGAN 86 83 DEPAUL 51 90 MARSHALL 86 84 W. MICHIGAN 64 84 W. MICHIGAN 64 84 W. MICHIGAN 64 89 DETROIT 55 68 DETROIT 55 48 at Loyola 81 81 80 MILLIGAN 64 80 <	65			47	Houston	45
86 TOLEDO 82 66 TOLEDO 60 73 MIAMI 62 85 MIAMI 73 76 at Kent State 74 68 at Kent State 56 61 at W. Kentucky 85 68 MARSHALL 55 75 at Marshall 85 94 at Miami 61 93 at Miami 89 59 at Toledo 70 56 at Toledo 76 73 at Marshall 70 85 KENT STATE 71 82 KENT STATE 70 70 at Ohio U. 85 83 OHO U. 58 90 W. MICHIGAN 86 83 DEPAUL 51 90 MARSHALL 86 84 W. MICHIGAN 64 70 at Loyola 67 89 DETROIT 55 81 DETROIT 71 68 at Loyola 81 80 DETROIT	60	at W. Michigan	63	73	at Western Michiga	n _72
73 MIAMI 62 85 MIAMI 73 76 at Kent State 74 68 at Kent State 56 61 at W. Kentucky 85 68 MARSHALL 55 75 at Marshall 85 94 at Miami 61 93 at Miami 89 59 at Toledo 70 56 at Toledo 76 73 at Marshall 70 85 KENT STATE 71 82 KENT STATE 70 70 at Ohio U. 85 83 OHIO U. 58 90 W. MICHIGAN 86 83 DEPAUL 51 90 MARSHALL 86 84 W. MICHIGAN 64 70 at Loyola 67 89 DETROIT 55 68 DETROIT 71 68 at Loyola 81 Won 10, Lost 14 Won 21, Lost 4 Won 11, Lost 1 in MAC 1960-61 BG OPP. 79 HILLSDALE 45 102 HILLSDALE 53 52 at Canisius 70 97 W. ONTARIO 46 67 MICH. STATE 70 86 MIAMI 36 68 DUQUESNE 65 80 Manhattan 73 68 at Notre Dame 61 57 St. Joseph's 58 68 DUQUESNE 65 80 Manhattan 73 60 at DePaul 62 67 LaSalle 74 78 L. A. STATE 82 70 W. MICHIGAN 60 61 OHIO U. 62 56 at Toledo 60 62 at Miami 72 88 KENT STATE 71 63 KENT STATE 56 64 AT Toledo 68 57 at Miami 62 65 at Miami 72 88 KENT STATE 71 66 AT Toledo 68 57 at Miami 62 67 W. KENTUCKY 62 53 at DePaul 55 68 MIAMI 70 80 TOLEDO 48 69 AT W. KENTUCKY 62 53 at DePaul 55 60 AT NOTE DAME 55 61 COYOLA 65 60 AT Canisius 59 62 AT MIAMI 70 80 TOLEDO 48 63 AT W. KENTUCKY 62 53 at DePaul 55 64 LOYOLA 65 60 AT Canisius 59 65 AT NOTE DAME 58 66 AT TOLEDO 63 66 AT Ohio University 62 67 TOLEDO 63 66 AT Ohio University 62 68 AT W. MICHIGAN 86 82 AT W. MICHIGAN 86 69 AT STATE 75 60 MARSHALL 67 67 NOTRE DAME 58 60 AT W. MICHIGAN 86 82 AT W. MICHIGAN 75 60 MARSHALL 67 67 NOTRE DAME 58 60 AT W. MICHIGAN 86 82 AT W. MICHIGAN 56 61 LOYOLA 65 60 AT Canisius 59 62 AT W. MICHIGAN 86 82 AT W. MICHIGAN 75 63 AT W. MICHIGAN 86 82 AT W. MICHIGAN 75 64 AT OHIO University 74 65 AT OHIO University 74 66 AT OHIO University 74 67 AT OLEDO 63 68 AT W. MICHIGAN 86 82 AT W. MICHIGAN 75 69 AT DETOLEDO 63 60 AT Canisius 59 61 AT OHIO University 74 61 AT OHIO University 75 62 AT OHIO University 74 63 AT OHIO University 75 64 AT OHIO University 74 65 AT OHIO UNIVERSITY 75 65 AT OHIO UNIVERSITY 75 66 AT OHIO UNIVERSITY 75 67 AT OHIO UNIVERSITY 75 68 AT MARSHALL 86 67 AT OHIO UNIVERSITY 75 68 AT MARSHALL 86 67 AT OHIO UNIVERSITY 75 68 AT OHIO U	72	OHIO U	86	64	at Ohio University	62
76 at Kent State 74 68 at Kent State 56 61 at W. Kentucky 85 68 MARSHALL 55 75 at Marshall 89 94 at Miami 61 93 at Miami 89 59 at Toledo 70 76 73 at Amrshall 70 85 KENT STATE 71 82 KENT STATE 70 70 at Ohio U. 85 83 OHIO U. 58 90 W. MICHIGAN 86 83 DEPAUL 51 90 W. MICHIGAN 86 84 W. MICHIGAN 64 70 at Loyola 67 89 DETROIT 55 68 DETROIT 71 68 at Loyola 81 80 MEROIT 71 68 at Loyola 81 80 DETROIT 71 68 at Loyola 81 80 DETROIT 71 68	86	TOLEDO	82	66	TOLEDO	60
61 at W. Kentucky 85 68 MARSHALL 55 75 at Marshall 85 94 at Miami 61 93 at Toledo 70 70 70 at Toledo 70 85 KENT STATE 71 82 KENT STATE 70 70 at Ohio U. 85 83 OHIO U. 58 90 W. MICHIGAN 86 83 DEPAUL 51 90 W. MICHIGAN 86 84 W. MICHIGAN 64 70 at Loyola 67 89 DETROIT 55 68 DETROIT 55 at Butler 56 80 DETROIT 55 at Butler 56 80 DETROIT 56 Won 21, Lost 4 Won 11, Lost 1 MAC 80 DETROIT 71 68 at Loyola 81 80 DETROIT 56 WOn 21, Lost 4 Won 12, Lost 4 Won 12, Lost 4 Won 12, Lost 4 <	73			85	MIAMI	73
75 at Marshall 85 94 at Miami 61 93 at Miami 89 59 at Toledo 70 56 at Toledo 76 73 at Marshall 70 85 KENT STATE 71 82 KENT STATE 70 70 at Ohio U. 85 83 OHIO U. 58 90 W. MICHIGAN 86 83 DEPAUL 51 90 MARSHALL 86 84 W. MICHIGAN 64 70 at Loyola 67 89 DETROIT 55 68 DETROIT 75 68 at Loyola 81 Won 10, Lost 14 Won 21, Lost 4 Won 21, Lost 4 Won 21, Lost 4 Won 21, Lost 4 Won 11, Lost 1 in MAC 1960-61 BG OPP. BG OPP. 79 HILLSDALE 53 48 at Unit SDALE 53 48 MIAMI 36 34 W. Kentucky 58 52 at Canisius	76	at Kent State	74	68	at Kent State	56
93 at Miami	61	at W. Kentucky	85	68	MARSHALL	55
93 at Miami	75	at Marshall	85	94	at Miami	61
85 KENT STATE 71 82 KENT STATE 70 70 at Ohio U. .85 83 OHIO U. .58 90 W. MICHIGAN 86 84 W. MICHIGAN 64 90 MARSHALL 86 84 W. MICHIGAN 64 70 at Loyola 67 89 DETROIT .55 68 DETROIT .71 68 at Loyola 81 Won 10, Lost 14 Won 12, Lost 4 Won 21, Lost 4 Won 21, Lost 4 Won 11, Lost 1 in MAC Won 11, Lost 1 in MAC Won 11, Lost 1 in MAC Won 11, Lost 1 in MAC	93			59		
70 at Ohio U. 85 83 OHIO U. 58 90 W. MICHIGAN 86 83 DEPAUL 51 90 MARSHALL 86 84 W. MICHIGAN 64 70 at Loyola 67 89 DETROIT 55 68 DETROIT 71 68 at Loyola 81 Won 10, Lost 14 Won 10, Lost 14 Won 21, Lost 4 Won 21, Lost 4 Won 21, Lost 4 Won 21, Lost 4 Won 21, Lost 4 Won 21, Lost 4 Won 11, Lost 1 in MAC 1962-63 BG OPP. BG OPP. 79 HILLSDALE 45 102 HILLSDALE 53 52 at Canisius 70 97 W. ONTARIO 46 MIAMI 36 67 MICH. STATE 70 86 MIAMI 36 83 at W. Kentucky 58 50 at Notre Dame 61 57 St. Joseph's 58 80 68	56	at Toledo	76	73	at Marshall	70
70 at Ohio U. 85 83 OHIO U. 58 90 W. MICHIGAN 86 83 DEPAUL 51 90 MARSHALL 86 84 W. MICHIGAN 64 70 at Loyola 67 89 DETROIT 55 68 DETROIT 71 68 at Loyola 81 Won 10, Lost 14 Won 10, Lost 14 Won 21, Lost 4 Won 21, Lost 4 Won 21, Lost 4 Won 21, Lost 4 Won 21, Lost 4 Won 21, Lost 4 Won 11, Lost 1 in MAC 1962-63 BG OPP. BG OPP. 79 HILLSDALE 45 102 HILLSDALE 53 52 at Canisius 70 97 W. ONTARIO 46 MIAMI 36 67 MICH. STATE 70 86 MIAMI 36 83 at W. Kentucky 58 50 at Notre Dame 61 57 St. Joseph's 58 80 68	85	KENT STATE	71	82		
90 W. MICHIGAN	70					
90 MARSHALL 86 84 W. MICHIGAN 64 70 at Loyola 67 89 DETROIT 55 68 DETROIT 71 68 at Loyola 81 Won 10, Lost 14 55 at Butler 56 Won 21, Lost 4 Won 21, Lost 4 Won 11, Lost 1 in MAC 1960-61 1962-63 BG OPP. BG OPP. 79 HILLSDALE 45 102 HILLSDALE 53 52 at Canisius 70 97 W. ONTARIO 46 67 MICH. STATE 70 86 MIAMI 36 68 W. ONTARIO 36 83 at W. Kentucky 58 50 at Notre Dame 61 57 St. Joseph's 58 68 DUQUESNE 65 80 Manhattan 73 60 at DePaul 62 67 LaSalle 74 78 L. A. STATE 82 70 W. MICHIGAN 60 78 W. MICHIGAN 56 56 OHIO U. 61 61 OHIO U. 62 56 at Toledo 60 64 at Toledo 68 57 at Miami 62 65 at Miami 72 88 KENT STATE 71 66 KENT STATE 56 93 at Marshall 77 74 W. KENTUCKY 62 53 at DePaul 55 66 LOYOLA 65 60 at Canisius 59 84 MIAMI 70 80 TOLEDO 48 67 TOLEDO 63 66 at Ohio University 62 66 at Kent State 73 59 at Kent State 55 72 at Ohio University 74 92 LOYOLA 75 60 MARSHALL 67 67 NOTRE DAME 58 80 at W. Michigan 86 82 at W. Michigan 75 95 FINDLAY 54 114 MARSHALL 86 76 at Detroit 97 95 DUQUESNE 59 Won 10, Lost 14 Won 4, Lost 8 in MAC 67 Illinois 70	Blan					
70 at Loyola 67 89 DETROIT 55 68 DETROIT 71 68 at Loyola 81 Won 10, Lost 14 Won 21, Lost 4 Won 21, Lost 4 Won 21, Lost 4 Won 11, Lost 1 in MAC 1960-61 1962-63 BG OPP. 79 HILLSDALE 53 52 at Canisius 70 97 W. ONTARIO 46 67 MICH. STATE 70 86 MIAMI 36 56 W. ONTARIO 46 46 MIAMI 36 50 at Notre Dame 61 57 St. Joseph's 58 68 DUQUESNE 65 80 Manhattan 73 68 DUQUESNE 65 80 Manhattan 73 78 L. A. STATE 82 70 W. MICHIGAN 60 78 W. MICHIGAN 60 60 61						
68 DETROIT 71 68 at Loyola 81 Won 10, Lost 14 Won 6, Lost 6 in MAC Won 21, Lost 4 Won 11, Lost 1 in MAC 1960-61 BG OPP. BG OPP. 79 HILLSDALE 45 102 HILLSDALE 53 52 at Canisius 70 97 W. ONTARIO 46 67 MICH. STATE 70 86 MIAMI 36 68 DUQUESNE 65 80 Manhattan 73 60 at Notre Dame 61 57 St. Joseph's 58 68 DUQUESNE 65 80 Manhattan 73 60 at DePaul 62 67 LaSalle 74 78 L. A. STATE 82 70 W. MICHIGAN 60 78 W. MICHIGAN 56 56 OHIO U. 61 61 OHIO U. 62 56 at Toledo 60 64 at Toledo 68 57 at Miami 62 65 at Miami 72 88 KENT STATE 71 66 AT MIAMI 70 67 W. KENTUCKY 62 53 at DePaul 55 88 at Marshall 64 63 at St. John's 55 84 MIAMI 70 80 TOLEDO 48 65 TOLEDO 63 66 at Ohio University 62 66 at Kent State 73 59 at Kent State 55 72 at Ohio University 74 92 LOYOLA 75 60 MARSHALL 67 67 NOTRE DAME 58 80 at W. Michigan 86 82 at W. Michigan 75 Won 10, Lost 14 Won 4, Lost 8 in MAC 67 Illinois 70	25					
Won 10, Lost 14 Won 21, Lost 4 Won 21, Lost 4 Won 21, Lost 1 in MAC						
Won 6, Lost 6 in MAC	00					
Won 11, Lost 1 in MAC 1960-61 1962-63 OPP. BG OPP. OPP. BG OPP. OP			C	33		
1960-61 1962-63 OPP. BG OPP. OPP. OPP. BG OPP.		Wolf o, Lost o III MA			The state of the s	C
BG OPP. BG OPP. 79 HILLSDALE 45 102 HILLSDALE 53 52 at Canisius 70 97 W. ONTARIO 46 67 MICH. STATE 70 86 MIAMI 36 56 W. ONTARIO 36 83 at W. Kentucky 58 50 at Notre Dame 61 57 St. Joseph's 58 68 DUQUESNE 65 80 Manhattan 73 60 at DePaul 62 67 LaSalle 74 78 L. A. STATE 82 70 W. MICHIGAN 60 78 W. MICHIGAN 56 56 OHIO U. 61 61 OHIO U. 62 56 at Toledo 60 62 at Miami 72 88 KENT STATE 71 58 KENT STATE 56 93 at Marshall 77 74 W. KENTUCKY 62 <t< th=""><th></th><th></th><th></th><th></th><th></th><th></th></t<>						
79 HILLSDALE 45 102 HILLSDALE 53 52 at Canisius 70 97 W. ONTARIO 46 67 MICH. STATE 70 86 MIAMI 36 56 W. ONTARIO 36 83 at W. Kentucky 58 50 at Notre Dame 61 57 St. Joseph's 58 68 DUQUESNE 65 80 Manhattan 73 60 at DePaul 62 67 LaSalle 74 78 L. A. STATE 82 70 W. MICHIGAN 60 78 W. MICHIGAN 56 56 OHIO U. 61 61 OHIO U. 62 56 at Toledo 60 62 at Miami 72 88 KENT STATE 71 58 KENT STATE 56 93 at Marshall 77 74 W. KENTUCKY 62 53 at DePaul 55 58		1000 01			1062 62	
52 at Canisius 70 97 W. ONTARIO 46 67 MICH. STATE 70 86 MIAMI 36 56 W. ONTARIO 36 83 at W. Kentucky 58 50 at Notre Dame 61 57 St. Joseph's 58 68 DUQUESNE 65 80 Manhattan 73 60 at DePaul 62 67 LaSalle 74 78 L. A. STATE 82 70 W. MICHIGAN 60 78 W. MICHIGAN 56 56 OHIO U. 61 61 OHIO U. 62 56 at Toledo 60 66 at Toledo 68 57 at Miami 62 62 at Miami 72 88 KENT STATE 71 58 KENT STATE 56 93 at Marshall 77 74 W. KENTUCKY 62 53 at DePaul 55 58 <	BG	7, 7, 7, 7, 7, 7, 7, 7, 7, 7, 7, 7, 7, 7	OPP	BG		OPP.
67 MICH. STATE 70 86 MIAMI 36 56 W. ONTARIO 36 83 at W. Kentucky 58 50 at Notre Dame 61 57 St. Joseph's 58 68 DUQUESNE 65 80 Manhattan 73 60 at DePaul 62 67 LaSalle 74 78 L. A. STATE 82 70 W. MICHIGAN 60 78 W. MICHIGAN 56 56 OHIO U. 61 61 OHIO U. 62 56 at Toledo 60 63 at Toledo 68 57 at Miami 62 62 at Miami 72 88 KENT STATE 71 58 KENT STATE 56 93 at Marshall 77 74 W. KENTUCKY 62 53 at DePaul 55 58 at Marshall 64 63 at St. John's 55 66 LOYOLA 65 60 at Canisius 59 84 MIAMI 70 80 TOLEDO 48 67 TOLEDO 63 66 at Ohio University 62 68 at Kent State 73 59 at Kent State 55 72 at Ohio University 74 92 LOYOLA 75 60 MARSHALL 67 67 NOTRE DAME 58 80 at W. Michigan 86 82 at W. Michigan 75 95 FINDLAY 54 114 MARSHALL 86 76 at Detroit 97 95 DUQUESNE 59 Won 10, Lost 14 77 Notre Dame 72 Won 4, Lost 8 in MAC 67 Illinois 70				-		
56 W. ONTARIO 36 83 at W. Kentucky 58 50 at Notre Dame 61 57 St. Joseph's 58 68 DUQUESNE 65 80 Manhattan 73 60 at DePaul 62 67 LaSalle 74 78 L. A. STATE 82 70 W. MICHIGAN 60 78 W. MICHIGAN 56 56 OHIO U. 61 61 OHIO U. 62 56 at Toledo 60 66 at Toledo 68 57 at Miami 62 62 at Miami 72 88 KENT STATE 71 58 KENT STATE 56 93 at Marshall 77 74 W. KENTUCKY 62 53 at DePaul 55 58 at Marshall 64 63 at St. John's 55 58 at Marshall 64 63 at St. John's 55 66 <td>79</td> <td>HILLSDALE</td> <td>45</td> <td>102</td> <td>HILLSDALE</td> <td>53</td>	79	HILLSDALE	45	102	HILLSDALE	53
50 at Notre Dame 61 57 St. Joseph's 58 68 DUQUESNE 65 80 Manhattan 73 60 at DePaul 62 67 LaSalle 74 78 L. A. STATE 82 70 W. MICHIGAN 60 78 W. MICHIGAN 56 56 OHIO U. 61 61 OHIO U. 62 56 at Toledo 60 66 at Toledo 68 57 at Miami 62 62 at Miami 72 88 KENT STATE 71 58 KENT STATE 56 93 at Marshall 77 74 W. KENTUCKY 62 53 at DePaul 55 58 at Marshall 64 63 at St. John's 55 58 at Marshall 64 63 at St. John's 55 66 LOYOLA 65 60 at Canisius 59 84	79 52	HILLSDALEat Canisius	45 70	102 97	HILLSDALE W. ONTARIO	53 46
68 DUQUESNE 65 80 Manhattan 73 60 at DePaul 62 67 LaSalle 74 78 L. A. STATE 82 70 W. MICHIGAN 60 78 W. MICHIGAN 56 56 OHIO U. 61 61 OHIO U. 62 56 at Toledo 60 66 at Toledo 68 57 at Miami 62 62 at Miami 72 88 KENT STATE 71 58 KENT STATE 56 93 at Marshall 77 74 W. KENTUCKY 62 53 at DePaul 55 58 at Marshall 64 63 at St. John's 55 58 at Marshall 64 63 at St. John's 55 66 LOYOLA 65 60 at Canisius 59 84 MIAMI 70 80 TOLEDO 48 67 TOLEDO<	79 52 67	HILLSDALEat Canisius	45 70	102 97 86	HILLSDALE	53 46 36
60 at DePaul 62 67 LaSalle 74 78 L. A. STATE 82 70 W. MICHIGAN 60 78 W. MICHIGAN 56 56 OHIO U. 61 61 OHIO U. 62 56 at Toledo 60 66 at Toledo 68 57 at Miami 62 62 at Miami 72 88 KENT STATE 71 58 KENT STATE 56 93 at Marshall 77 74 W. KENTUCKY 62 53 at DePaul 55 58 at Marshall 64 63 at St. John's 55 66 LOYOLA 65 60 at Canisius 59 84 MIAMI 70 80 TOLEDO 48 67 TOLEDO 63 66 at Ohio University 62 68 at Kent State 73 59 at Kent State 55 72 at Ohio University 74 92 LOYOLA 75 60 MARSHALL 67 67 NOTRE DAME 58 80 at W. Michigan 86 82 at W. Michigan 75 95 FINDLAY 54 114 MARSHALL 86 76 at Detroit 97 95 DUQUESNE 59 Won 10, Lost 14 77 Notre Dame 72 Won 4, Lost 8 in MAC 67 Illinois 70	79 52 67 56	HILLSDALE at Canisius	45 70 70 36	102 97 86 83	HILLSDALE	53 46 36 58
78 L. A. STATE 82 70 W. MICHIGAN 60 78 W. MICHIGAN 56 56 OHIO U. 61 61 OHIO U. 62 56 at Toledo 60 66 at Toledo 68 57 at Miami 62 62 at Miami 72 88 KENT STATE 71 58 KENT STATE 56 93 at Marshall 77 74 W. KENTUCKY 62 53 at DePaul 55 58 at Marshall 64 63 at St. John's 55 58 at MiAMI 70 80 TOLEDO 48 67 TOLEDO 63 66 at Ohio University 62 66 at Kent State 73 59 at Kent State 55 72 at Ohio University 74 92 LOYOLA 75 60 MARSHALL 67 67 NOTRE DAME 58 80 <td>79 52 67 56 50</td> <td>HILLSDALE at Canisius</td> <td>45 70 70 36 61</td> <td>97 86 83 57</td> <td>HILLSDALE</td> <td>53 46 36 58 58</td>	79 52 67 56 50	HILLSDALE at Canisius	45 70 70 36 61	97 86 83 57	HILLSDALE	53 46 36 58 58
78 W. MICHIGAN 56 56 OHIO U. 61 61 OHIO U. 62 56 at Toledo 60 66 at Toledo 68 57 at Miami 62 62 at Miami 72 88 KENT STATE 71 58 KENT STATE 56 93 at Marshall 77 74 W. KENTUCKY 62 53 at DePaul 55 58 at Marshall 64 63 at St. John's 55 58 at MiAMI 70 80 TOLEDO 48 67 TOLEDO 63 66 at Ohio University 62 48 MIAMI 70 80 TOLEDO 48 66 at Kent State 73 59 at Kent State 55 72 at Ohio University 74 92 LOYOLA 75 60 MARSHALL 67 67 NOTRE DAME 58 80 <	79 52 67 56 50 68	HILLSDALE at Canisius MICH. STATE W. ONTARIO at Notre Dame DUQUESNE	45 70 36 61	97 86 83 57 80	HILLSDALE	53 46 36 58 58 73
61 OHIO U. 62 56 at Toledo 60 66 at Toledo 68 57 at Miami 62 62 at Miami 72 88 KENT STATE 71 58 KENT STATE 56 93 at Marshall 77 74 W. KENTUCKY 62 53 at DePaul 55 58 at Marshall 64 63 at St. John's 55 66 LOYOLA 65 60 at Canisius 59 84 MIAMI 70 80 TOLEDO 48 67 TOLEDO 63 66 at Ohio University 62 at Kent State 73 59 at Kent State 55 72 at Ohio University 74 92 LOYOLA 75 60 MARSHALL 67 67 NOTRE DAME 58 80 at W. Michigan 86 82 at W. Michigan 75 95 FINDLAY 54 114 MARSHALL 86 76 at Detroit 97 95 DUQUESNE 59 Won 10, Lost 14 77 Notre Dame 72 Won 4, Lost 8 in MAC 67 Illinois 70	79 52 67 56 50 68 60	HILLSDALE at Canisius	45 -70 -70 -36 -61 -65 -62	97 86 83 57 80 67	HILLSDALE	53 46 36 58 58 73 74
66 at Toledo 68 57 at Miami 62 62 at Miami 72 88 KENT STATE 71 58 KENT STATE 56 93 at Marshall 77 74 W. KENTUCKY 62 53 at DePaul 55 58 at Marshall 64 63 at St. John's 55 66 LOYOLA 65 60 at Canisius 59 84 MIAMI 70 80 TOLEDO 48 67 TOLEDO 63 66 at Ohio University 62 66 at Kent State 73 59 at Kent State 55 72 at Ohio University 74 92 LOYOLA 75 60 MARSHALL 67 67 NOTRE DAME 58 80 at W. Michigan 86 82 at W. Michigan 75 95 FINDLAY 54 114 MARSHALL 86 76 </td <td>79 52 67 56 50 68 60 78</td> <td>HILLSDALE at Canisius MICH. STATE W. ONTARIO at Notre Dame DUQUESNE at DePaul L. A. STATE</td> <td>45 70 70 36 61 65 62 82</td> <td>102 97 86 83 57 80 67 70</td> <td>HILLSDALE W. ONTARIO MIAMI at W. Kentucky St. Joseph's Manhattan LaSalle W. MICHIGAN</td> <td>53 46 36 58 58 73 74 60</td>	79 52 67 56 50 68 60 78	HILLSDALE at Canisius MICH. STATE W. ONTARIO at Notre Dame DUQUESNE at DePaul L. A. STATE	45 70 70 36 61 65 62 82	102 97 86 83 57 80 67 70	HILLSDALE W. ONTARIO MIAMI at W. Kentucky St. Joseph's Manhattan LaSalle W. MICHIGAN	53 46 36 58 58 73 74 60
62 at Miami 72 88 KENT STATE 71 58 KENT STATE 56 93 at Marshall 77 74 W. KENTUCKY 62 53 at DePaul 55 58 at Marshall 64 63 at St. John's 55 66 LOYOLA 65 60 at Canisius 59 84 MIAMI 70 80 TOLEDO 48 67 TOLEDO 63 66 at Ohio University 62 6a at Kent State 73 59 at Kent State 55 72 at Ohio University 74 92 LOYOLA 75 60 MARSHALL 67 67 NOTRE DAME 58 80 at W. Michigan 86 82 at W. Michigan 75 95 FINDLAY 54 114 MARSHALL 86 76 at Detroit 97 95 DUQUESNE 59 Won 10, Lost 14 77 Notre Dame 72 Won 4, Lost 8 in MAC 67 Illinois 70	79 52 67 56 50 68 60 78 78	HILLSDALE at Canisius MICH. STATE W. ONTARIO at Notre Dame DUQUESNE at DePaul L. A. STATE W. MICHIGAN	45 70 70 36 61 65 62 82 56	102 97 86 83 57 80 67 70 56	HILLSDALE W. ONTARIO MIAMI at W. Kentucky St. Joseph's Manhattan LaSalle W. MICHIGAN OHIO U.	53 46 36 58 58 73 74 60
58 KENT STATE 56 93 at Marshall 77 74 W. KENTUCKY 62 53 at DePaul 55 58 at Marshall 64 63 at St. John's 55 66 LOYOLA 65 60 at Canisius 59 84 MIAMI 70 80 TOLEDO 48 67 TOLEDO 63 66 at Ohio University 62 66 at Kent State 73 59 at Kent State 55 72 at Ohio University 74 92 LOYOLA 75 60 MARSHALL 67 67 NOTRE DAME 58 80 at W. Michigan 86 82 at W. Michigan 75 95 FINDLAY 54 114 MARSHALL 86 76 at Detroit 97 95 DUQUESNE 59 Won 10, Lost 14 77 Notre Dame 72 Won 4, Lost 8 in MAC <t< td=""><td>79 52 67 56 50 68 60 78 78 61</td><td>HILLSDALE at Canisius MICH. STATE W. ONTARIO at Notre Dame DUQUESNE at DePaul L. A. STATE W. MICHIGAN OHIO U.</td><td>45 -70 -70 -36 -61 -65 -62 -82 -56 -62</td><td>102 97 86 83 57 80 67 70 56 56</td><td>HILLSDALE W. ONTARIO MIAMI at W. Kentucky St. Joseph's Manhattan LaSalle W. MICHIGAN OHIO U. at Toledo</td><td>53 46 36 58 58 73 74 60 61</td></t<>	79 52 67 56 50 68 60 78 78 61	HILLSDALE at Canisius MICH. STATE W. ONTARIO at Notre Dame DUQUESNE at DePaul L. A. STATE W. MICHIGAN OHIO U.	45 -70 -70 -36 -61 -65 -62 -82 -56 -62	102 97 86 83 57 80 67 70 56 56	HILLSDALE W. ONTARIO MIAMI at W. Kentucky St. Joseph's Manhattan LaSalle W. MICHIGAN OHIO U. at Toledo	53 46 36 58 58 73 74 60 61
74 W. KENTUCKY 62 53 at DePaul 55 58 at Marshall 64 63 at St. John's 55 66 LOYOLA 65 60 at Canisius 59 84 MIAMI 70 80 TOLEDO 48 67 TOLEDO 63 66 at Ohio University 62 66 at Kent State 73 59 at Kent State 55 72 at Ohio University 74 92 LOYOLA 75 60 MARSHALL 67 67 NOTRE DAME 58 80 at W. Michigan 86 82 at W. Michigan 75 95 FINDLAY 54 114 MARSHALL 86 76 at Detroit 97 95 DUQUESNE 59 Won 10, Lost 14 77 Notre Dame 72 Won 4, Lost 8 in MAC 67 Illinois 70	79 52 67 56 50 68 60 78 78 61 66	HILLSDALE at Canisius MICH. STATE W. ONTARIO at Notre Dame DUQUESNE at DePaul L. A. STATE W. MICHIGAN OHIO U. at Toledo	45 70 70 36 61 65 62 82 56 62 68	102 97 86 83 57 80 67 70 56 56	HILLSDALE W. ONTARIO MIAMI at W. Kentucky St. Joseph's Manhattan LaSalle W. MICHIGAN OHIO U. at Toledo at Miami	53 46 36 58 58 73 74 60 61 60 62
58 at Marshall 64 63 at St. John's 55 66 LOYOLA 65 60 at Canisius 59 84 MIAMI 70 80 TOLEDO 48 67 TOLEDO 63 66 at Ohio University 62 66 at Kent State 73 59 at Kent State 55 72 at Ohio University 74 92 LOYOLA 75 60 MARSHALL 67 67 NOTRE DAME 58 80 at W. Michigan 86 82 at W. Michigan 75 95 FINDLAY 54 114 MARSHALL 86 76 at Detroit 97 95 DUQUESNE 59 Won 10, Lost 14 77 Notre Dame 72 Won 4, Lost 8 in MAC 67 Illinois 70	79 52 67 56 50 68 60 78 78 61 66 62	HILLSDALE at Canisius MICH. STATE W. ONTARIO at Notre Dame DUQUESNE at DePaul L. A. STATE W. MICHIGAN OHIO U. at Toledo at Miami	45 70 70 36 61 65 62 82 56 62 68 72	102 97 86 83 57 80 67 70 56 56 57 88	HILLSDALE W. ONTARIO MIAMI at W. Kentucky St. Joseph's Manhattan LaSalle W. MICHIGAN OHIO U. at Toledo at Miami KENT STATE	53 46 36 58 58 73 74 60 61 60 62
66 LOYOLA 65 60 at Canisius 59 84 MIAMI 70 80 TOLEDO 48 67 TOLEDO 63 66 at Ohio University 62 66 at Kent State 73 59 at Kent State 55 72 at Ohio University 74 92 LOYOLA 75 60 MARSHALL 67 67 NOTRE DAME 58 80 at W. Michigan 86 82 at W. Michigan 75 95 FINDLAY 54 114 MARSHALL 86 76 at Detroit 97 95 DUQUESNE 59 Won 10, Lost 14 77 Notre Dame 72 Won 4, Lost 8 in MAC 67 Illinois 70	79 52 67 56 50 68 60 78 61 66 62 58	HILLSDALE at Canisius MICH. STATE W. ONTARIO at Notre Dame DUQUESNE at DePaul L. A. STATE W. MICHIGAN OHIO U. at Toledo at Miami KENT STATE	45 70 70 36 61 65 62 82 56 62 68 72 56	102 97 86 83 57 80 67 70 56 56 57 88	HILLSDALE W. ONTARIO MIAMI at W. Kentucky St. Joseph's Manhattan LaSalle W. MICHIGAN OHIO U. at Toledo at Miami KENT STATE at Marshall	53 46 36 58 58 73 74 60 61 60 62 71 77
84 MIAMI 70 80 TOLEDO 48 67 TOLEDO 63 66 at Ohio University 62 66 at Kent State 73 59 at Kent State 55 72 at Ohio University 74 92 LOYOLA 75 60 MARSHALL 67 67 NOTRE DAME 58 80 at W. Michigan 86 82 at W. Michigan 75 95 FINDLAY 54 114 MARSHALL 86 76 at Detroit 97 95 DUQUESNE 59 Won 10, Lost 14 77 Notre Dame 72 Won 4, Lost 8 in MAC 67 Illinois 70	79 52 67 56 50 68 60 78 78 61 66 62 58 74	HILLSDALE at Canisius MICH. STATE W. ONTARIO at Notre Dame DUQUESNE at DePaul L. A. STATE W. MICHIGAN OHIO U. at Toledo at Miami KENT STATE W. KENTUCKY	45 70 70 36 61 65 62 82 56 62 68 72 56 62	102 97 86 83 57 80 67 70 56 56 57 88 93 53	HILLSDALE W. ONTARIO MIAMI at W. Kentucky St. Joseph's Manhattan LaSalle W. MICHIGAN OHIO U. at Toledo at Miami KENT STATE at Marshall at DePaul	53 46 36 58 58 73 74 60 61 60 62 71 77 55
67 TOLEDO 63 66 at Ohio University 62 66 at Kent State 73 59 at Kent State 55 72 at Ohio University 74 92 LOYOLA 75 60 MARSHALL 67 67 NOTRE DAME 58 80 at W. Michigan 86 82 at W. Michigan 75 95 FINDLAY 54 114 MARSHALL 86 76 at Detroit 97 95 DUQUESNE 59 Won 10, Lost 14 77 Notre Dame 72 Won 4, Lost 8 in MAC 67 Illinois 70	79 52 67 56 50 68 60 78 78 61 66 62 58 74 58	HILLSDALE at Canisius MICH. STATE W. ONTARIO at Notre Dame DUQUESNE at DePaul L. A. STATE W. MICHIGAN OHIO U. at Toledo at Miami KENT STATE W. KENTUCKY at Marshall	45 70 70 36 61 65 62 82 56 62 68 72 56 62 64	102 97 86 83 57 80 67 70 56 56 57 88 93 53	HILLSDALE W. ONTARIO MIAMI at W. Kentucky St. Joseph's Manhattan LaSalle W. MICHIGAN OHIO U. at Toledo at Miami KENT STATE at Marshall at DePaul at St. John's	53 46 36 58 58 73 74 60 61 60 62 71 77 55
66 at Kent State 73 59 at Kent State 55 72 at Ohio University 74 92 LOYOLA 75 60 MARSHALL 67 67 NOTRE DAME 58 80 at W. Michigan 86 82 at W. Michigan 75 95 FINDLAY 54 114 MARSHALL 86 76 at Detroit 97 95 DUQUESNE 59 Won 10, Lost 14 77 Notre Dame 72 Won 4, Lost 8 in MAC 67 Illinois 70	79 52 67 56 50 68 60 78 78 61 66 62 58 74 58	HILLSDALE at Canisius MICH. STATE W. ONTARIO at Notre Dame DUQUESNE at DePaul L. A. STATE W. MICHIGAN OHIO U. at Toledo at Miami KENT STATE W. KENTUCKY at Marshall LOYOLA	45 70 70 36 61 65 62 82 56 62 68 72 56 62 64 65	102 97 86 83 57 80 67 70 56 56 57 88 93 53 63	HILLSDALE W. ONTARIO MIAMI at W. Kentucky St. Joseph's Manhattan LaSalle W. MICHIGAN OHIO U. at Toledo at Miami KENT STATE at Marshall at DePaul at St. John's at Canisius	53 46 36 58 58 73 74 60 61 60 62 71 77 55 55
72 at Ohio University 74 92 LOYOLA 75 60 MARSHALL 67 67 NOTRE DAME 58 80 at W. Michigan 86 82 at W. Michigan 75 95 FINDLAY 54 114 MARSHALL 86 76 at Detroit 97 95 DUQUESNE 59 Won 10, Lost 14 77 Notre Dame 72 Won 4, Lost 8 in MAC 67 Illinois 70	79 52 67 56 50 68 60 78 61 66 62 58 74 58 66 84	HILLSDALE at Canisius MICH. STATE W. ONTARIO at Notre Dame DUQUESNE at DePaul L. A. STATE W. MICHIGAN OHIO U. at Toledo at Miami KENT STATE W. KENTUCKY at Marshall LOYOLA MIAMI	45 70 70 36 61 65 62 82 56 62 68 72 56 62 64 65 70	102 97 86 83 57 80 67 70 56 56 57 88 93 53 63	HILLSDALE W. ONTARIO MIAMI at W. Kentucky St. Joseph's Manhattan LaSalle W. MICHIGAN OHIO U. at Toledo at Miami KENT STATE at Marshall at DePaul at St. John's at Canisius TOLEDO	53 46 36 58 58 73 74 60 61 60 62 71 77 55 55 59
60 MARSHALL 67 67 NOTRE DAME 58 80 at W. Michigan 86 82 at W. Michigan 75 95 FINDLAY 54 114 MARSHALL 86 76 at Detroit 97 95 DUQUESNE 59 Won 10, Lost 14 77 Notre Dame 72 Won 4, Lost 8 in MAC 67 Illinois 70	79 52 67 56 50 68 60 78 78 61 66 62 58 74 58 66 84 67	HILLSDALE at Canisius MICH. STATE W. ONTARIO at Notre Dame DUQUESNE at DePaul L. A. STATE W. MICHIGAN OHIO U. at Toledo at Miami KENT STATE W. KENTUCKY at Marshall LOYOLA MIAMI TOLEDO	45 70 70 36 61 65 62 82 56 62 68 72 56 62 64 65 62	102 97 86 83 57 80 67 70 56 56 57 88 93 53 63 60 80	HILLSDALE W. ONTARIO MIAMI at W. Kentucky St. Joseph's Manhattan LaSalle W. MICHIGAN OHIO U. at Toledo at Miami KENT STATE at Marshall at DePaul at St. John's at Canisius TOLEDO at Ohio University	53 46 36 58 58 73 74 60 61 60 62 71 77 55 59 48 62
80 at W. Michigan 86 82 at W. Michigan 75 95 FINDLAY 54 114 MARSHALL 86 76 at Detroit 97 95 DUQUESNE 59 Won 10, Lost 14 77 Notre Dame 72 Won 4, Lost 8 in MAC 67 Illinois 70	79 52 67 56 50 68 60 78 78 61 66 62 58 74 58 66 84 67 66	HILLSDALE at Canisius MICH. STATE W. ONTARIO at Notre Dame DUQUESNE at DePaul L. A. STATE W. MICHIGAN OHIO U. at Toledo at Miami KENT STATE W. KENTUCKY at Marshall LOYOLA MIAMI TOLEDO at Kent State	45 70 70 36 61 65 62 82 56 62 68 72 56 62 63 73	102 97 86 83 57 80 67 70 56 56 57 88 93 53 60 80 66	HILLSDALE W. ONTARIO MIAMI at W. Kentucky St. Joseph's Manhattan LaSalle W. MICHIGAN OHIO U. at Toledo at Miami KENT STATE at Marshall at DePaul at St. John's at Canisius TOLEDO at Ohio University at Kent State	53 46 36 58 58 73 74 60 61 60 62 71 77 55 55 59 48 62 55
95 FINDLAY 54 114 MARSHALL 86 76 at Detroit 97 95 DUQUESNE 59 Won 10, Lost 14 77 Notre Dame 72 Won 4, Lost 8 in MAC 67 Illinois 70	79 52 67 56 50 68 60 78 61 66 62 58 74 58 66 84 67 66 72	HILLSDALE at Canisius MICH. STATE W. ONTARIO at Notre Dame DUQUESNE at DePaul L. A. STATE W. MICHIGAN OHIO U. at Toledo at Miami KENT STATE W. KENTUCKY at Marshall LOYOLA MIAMI TOLEDO at Kent State at Ohio University	45 70 70 36 61 65 62 82 56 62 68 72 56 62 63 73 74	102 97 86 83 57 80 67 70 56 56 57 88 93 53 60 80 66 59	HILLSDALE W. ONTARIO MIAMI at W. Kentucky St. Joseph's Manhattan LaSalle W. MICHIGAN OHIO U. at Toledo at Miami KENT STATE at Marshall at DePaul at St. John's at Canisius TOLEDO at Ohio University at Kent State LOYOLA	53 46 36 58 58 73 74 60 61 60 62 71 77 55 59 48 62 55 75
76 at Detroit 97 95 DUQUESNE 59 Won 10, Lost 14 77 Notre Dame 72 Won 4, Lost 8 in MAC 67 Illinois 70	79 52 67 56 50 68 60 78 61 66 62 58 74 58 66 84 67 66 67 26 60 78	HILLSDALE at Canisius MICH. STATE W. ONTARIO at Notre Dame DUQUESNE at DePaul L. A. STATE W. MICHIGAN OHIO U. at Toledo at Miami KENT STATE W. KENTUCKY at Marshall LOYOLA MIAMI TOLEDO at Kent State at Ohio University	45 70 70 36 61 65 62 82 56 62 68 72 56 62 63 73 74	102 97 86 83 57 80 67 70 56 56 57 88 93 53 60 80 66 59	HILLSDALE W. ONTARIO MIAMI at W. Kentucky St. Joseph's Manhattan LaSalle W. MICHIGAN OHIO U. at Toledo at Miami KENT STATE at Marshall at DePaul at St. John's at Canisius TOLEDO at Ohio University at Kent State LOYOLA	53 46 36 58 58 73 74 60 61 60 62 71 77 55 59 48 62 55 75
76 at Detroit 97 95 DUQUESNE 59 Won 10, Lost 14 77 Notre Dame 72 Won 4, Lost 8 in MAC 67 Illinois 70	79 52 67 56 50 68 60 78 61 66 62 58 74 58 66 84 67 66 72 60	HILLSDALE at Canisius MICH. STATE W. ONTARIO at Notre Dame DUQUESNE at DePaul L. A. STATE W. MICHIGAN OHIO U. at Toledo at Miami KENT STATE W. KENTUCKY at Marshall LOYOLA MIAMI TOLEDO at Kent State at Ohio University MARSHALL	45 70 70 36 61 65 62 82 56 62 68 72 56 62 63 73 74 67	102 97 86 83 57 80 67 70 56 56 57 88 93 63 60 80 66 59 92 67	HILLSDALE W. ONTARIO MIAMI at W. Kentucky St. Joseph's Manhattan LaSalle W. MICHIGAN OHIO U. at Toledo at Miami KENT STATE at Marshall at DePaul at St. John's at Canisius TOLEDO at Ohio University at Kent State LOYOLA NOTRE DAME at W. Michigan	53 46 36 58 58 73 74 60 61 60 62 71 77 55 59 48 62 55 75 58 75
Won 10, Lost 14 77 Notre Dame 72 Won 4, Lost 8 in MAC 67 Illinois 70	79 52 67 56 50 68 60 78 78 61 66 62 58 74 58 66 84 67 66 67 68 80 80 80 80 80 80 80 80 80 80 80 80 80	HILLSDALE at Canisius MICH. STATE W. ONTARIO at Notre Dame DUQUESNE at DePaul L. A. STATE W. MICHIGAN OHIO U. at Toledo at Miami KENT STATE W. KENTUCKY at Marshall LOYOLA MIAMI TOLEDO at Kent State at Ohio University MARSHALL at W. Michigan FINDLAY	45 70 70 36 61 65 62 82 56 62 68 72 56 62 63 73 74 67 86 54	102 97 86 83 57 80 67 70 56 56 57 88 93 63 60 80 66 59 92 67 82	HILLSDALE W. ONTARIO MIAMI at W. Kentucky St. Joseph's Manhattan LaSalle W. MICHIGAN OHIO U. at Toledo at Miami KENT STATE at Marshall at DePaul at St. John's at Canisius TOLEDO at Ohio University at Kent State LOYOLA NOTRE DAME at W. Michigan	53 46 36 58 58 73 74 60 61 60 62 71 77 55 59 48 62 55 75 58 75
Won 4, Lost 8 in MAC 67 Illinois70	79 52 67 56 50 68 60 78 78 61 66 62 58 74 58 66 84 67 66 80 95	HILLSDALE at Canisius MICH. STATE W. ONTARIO at Notre Dame DUQUESNE at DePaul L. A. STATE W. MICHIGAN OHIO U. at Toledo at Miami KENT STATE W. KENTUCKY at Marshall LOYOLA MIAMI TOLEDO at Kent State at Ohio University MARSHALL at W. Michigan FINDLAY	45 70 70 36 61 65 62 82 56 62 68 72 56 62 63 73 74 67 86 54	102 97 86 83 57 80 67 70 56 56 57 88 93 63 60 80 66 59 92 67 82	HILLSDALE W. ONTARIO MIAMI at W. Kentucky St. Joseph's Manhattan LaSalle W. MICHIGAN OHIO U. at Toledo at Miami KENT STATE at Marshall at DePaul at St. John's at Canisius TOLEDO at Ohio University at Kent State LOYOLA NOTRE DAME at W. Michigan MARSHALL	53 46 36 58 58 73 74 60 61 60 62 71 77 55 59 48 62 55 75 58 75 86
	79 52 67 56 50 68 60 78 78 61 66 62 58 74 58 66 84 67 66 80 95	HILLSDALE at Canisius MICH. STATE W. ONTARIO at Notre Dame DUQUESNE at DePaul L. A. STATE W. MICHIGAN OHIO U. at Toledo at Miami KENT STATE W. KENTUCKY at Marshall LOYOLA MIAMI TOLEDO at Kent State at Ohio University MARSHALL at W. Michigan FINDLAY at Detroit	45 70 70 36 61 65 62 82 56 62 68 72 56 62 63 73 74 67 86 54	102 97 86 83 57 80 67 70 56 56 57 88 93 63 60 80 66 59 92 67 82 114	HILLSDALE W. ONTARIO MIAMI at W. Kentucky St. Joseph's Manhattan LaSalle W. MICHIGAN OHIO U. at Toledo at Miami KENT STATE at Marshall at DePaul at St. John's at Canisius TOLEDO at Ohio University at Kent State LOYOLA NOTRE DAME at W. Michigan MARSHALL DUQUESNE	53 46 36 58 58 73 74 60 61 60 62 71 77 55 59 48 62 55 75 58 75 58 75 58 76 77 77 77 77 77 77 77 77 77
	79 52 67 56 50 68 60 78 78 61 66 62 58 74 58 66 67 66 67 66 67 72 60 95 76	HILLSDALE at Canisius MICH. STATE W. ONTARIO at Notre Dame DUQUESNE at DePaul L. A. STATE W. MICHIGAN OHIO U. at Toledo at Miami KENT STATE W. KENTUCKY at Marshall LOYOLA MIAMI TOLEDO at Kent State at Ohio University MARSHALL at W. Michigan FINDLAY at Detroit Won 10, Lost 14	45 70 70 36 61 65 62 82 56 62 68 72 56 62 64 65 70 63 73 74 67 86 54 97	102 97 86 83 57 80 67 70 56 56 57 88 93 63 60 80 66 59 92 67 82 114 95 77	HILLSDALE W. ONTARIO MIAMI at W. Kentucky St. Joseph's Manhattan LaSalle W. MICHIGAN OHIO U. at Toledo at Miami KENT STATE at Marshall at DePaul at St. John's at Canisius TOLEDO at Ohio University at Kent State LOYOLA NOTRE DAME at W. Michigan MARSHALL DUQUESNE Notre Dame	53 46 36 58 58 73 74 60 61 60 62 71 77 55 59 48 62 55 75 58 75 58 75 77 77 77 77 77 77 77 77 77

60	Mississippi State	55	Won 9, Lost 15
	Won 19, Lost 8		Won 6, Lost 6 in MAC
7	Won 9, Lost 3 in MAC		1965-66
		BO	
	1963-64	91	
	oach: Warren Scholler	in a	
BG	OP		The second secon
98	HILLSDALE		
81	at Michigan State10	0.0	
65	at Notre Dame		
61	at Miami		
57	WITTENBERG	78 79	
79	at Ohio University	88 70	
80	TOLEDO	02	
85	at W. Michigan	The same of the same of	
63	at Kent State	O.h	at W. Michigan 81
59	MIAMI	0/	at Kent State 83
107	FINDLAY	C.	3 MIAMI 65
87	at W. Ontario	h-	
		00	and the second s
71	at Toledo	70	
76	OHIO U.	00	and the second s
82	KENT STATE	00	
104	NIAGARA	01	The same of the sa
83	at Loyola		
101	W. MICHIGAN		
106	MARSHALL		
94	CANISIUS	62 90	
88	at Detroit10	06 70	
89	DEPAUL	80 105	
106	at Marshall	72	Won 9, Lost 15
	Won 14, Lost 9		Won 6, Lost 6 in MAC
7	Won 7 Lost 5 in MAC		1966-67
1	Won 7, Lost 5 in MAC	ВС	1966-67
	Non 7, Lost 5 in MAC 1964-65	Q*	1966-67 OPP.
BG	Von 7, Lost 5 in MAC 1964-65 <i>OP</i>	P. 97	1966-67 OPP. 7 at Ball State
BG 77	Von 7, Lost 5 in MAC 1964-65 OP W. KENTUCKY	P. 97 90 68	1966-67 OPP. at Ball State
BG	Von 7, Lost 5 in MAC 1964-65 OP W. KENTUCKY	P. 97 90 68 90 90	1966-67 OPP. at Ball State
BG 77	Von 7, Lost 5 in MAC 1964-65 OP W. KENTUCKY	P. 97 90 68 90 90 90 81 87	1966-67 7 at Ball State 87 8 WITTENBERG 60 9 MICHIGAN 83 WISCONSIN 69
BG 77 62	Von 7, Lost 5 in MAC 1964-65 OP W. KENTUCKY	P. 97 90 68 90 90 90 81 87 57 91 78	1966-67 7 at Ball State 87 8 WITTENBERG 60 9 MICHIGAN 83 WISCONSIN 69 7 at Niagara 68
BG 77 62 56	Von 7, Lost 5 in MAC 1964-65 OP W. KENTUCKY	P. 97 90 68 90 90 87 81 91 57 78	1966-67 7 at Ball State 87 8 WITTENBERG 60 9 MICHIGAN 83 WISCONSIN 69 7 at Niagara 68 8 at N. Illinois 79
BG 77 62 56 54	Von 7, Lost 5 in MAC 1964-65 OP W. KENTUCKY	P. 97 90 68 90 90 87 81 91 78 78	1966-67 7 at Ball State 87 8 WITTENBERG 60 9 MICHIGAN 83 WISCONSIN 69 7 at Niagara 68 8 at N. Illinois 79 9 Princeton 87
BG 77 62 56 54 65	Won 7, Lost 5 in MAC 1964-65 OP W. KENTUCKY	P. 97 90 68 90 90 87 81 87 57 78 78 60 75	1966-67 7 at Ball State 87 8 WITTENBERG 60 9 MICHIGAN 83 WISCONSIN 69 7 at Niagara 68 8 at N. Illinois 79 8 Princeton 87 9 Michigan State 67
BG 77 62 56 54 65 54	Won 7, Lost 5 in MAC 1964-65 OP W. KENTUCKY at Illinois at Wisconsin MIAMI at Providence at St. Joseph's	P. 97. 96. 90. 90. 90. 90. 81. 78. 78. 78. 78. 78. 78. 78. 78. 78. 78	1966-67 7 at Ball State 87 8 WITTENBERG 60 9 MICHIGAN 83 WISCONSIN 69 7 at Niagara 68 8 at N. Illinois 79 8 Princeton 87 9 Michigan State 67 1 LaSalle 78
BG 77 62 56 54 65 54 69	Won 7, Lost 5 in MAC 1964-65 OP. W. KENTUCKY at Illinois 10 at Wisconsin MIAMI at Providence at St. Joseph's OHIO U. TOLEDO	P. 97. 90 96. 90 96. 81. 81. 78. 78. 78. 78. 78. 79. 79. 79. 79. 77.	1966-67 7 at Ball State 87 8 WITTENBERG 60 9 MICHIGAN 83 WISCONSIN 69 7 at Niagara 68 8 at N. Illinois 79 8 Princeton 87 9 Michigan State 67 1 LaSalle 78 1 TOLEDO 98
BG 77 62 56 54 65 54 69 73 88	Won 7, Lost 5 in MAC 1964-65 OP. W. KENTUCKY at Illinois 10 at Wisconsin MIAMI at Providence at St. Joseph's OHIO U. TOLEDO W. MICHIGAN	P. 97 90 68 90 90 87 81 78 78 78 78 60 75 69 97 77 74	1966-67 7 at Ball State 87 8 WITTENBERG 60 9 MICHIGAN 83 WISCONSIN 69 7 at Niagara 68 8 at N. Illinois 79 8 Princeton 87 9 Michigan State 67 1 LaSalle 78 1 TOLEDO 98 1 MARSHALL 79
BG 77 62 56 54 65 54 69 73 88 71	Won 7, Lost 5 in MAC 1964-65 OP. W. KENTUCKY at Illinois at Wisconsin MIAMI at Providence at St. Joseph's OHIO U. TOLEDO W. MICHIGAN KENT STATE	P. 97 90 98 90 90 87 81 78 78 60 75 60 77 77 94 65 74	1966-67 7 at Ball State 87 8 WITTENBERG 60 9 MICHIGAN 83 WISCONSIN 69 7 at Niagara 68 8 at N. Illinois 79 8 Princeton 87 9 Michigan State 67 1 LaSalle 78 1 TOLEDO 98 1 MARSHALL 79 1 KENT STATE 68
BG 77 62 56 54 65 54 69 73 88 71 58	Won 7, Lost 5 in MAC 1964-65 OP W. KENTUCKY at Illinois 10 at Wisconsin MIAMI at Providence at St. Joseph's 0 OHIO U. TOLEDO W. MICHIGAN KENT STATE at Miami	P. 97. 99. 68. 99. 99. 99. 99. 99. 99. 99. 99. 99. 9	1966-67 7 at Ball State 87 8 WITTENBERG 60 9 MICHIGAN 83 WISCONSIN 69 7 at Niagara 68 8 at N. Illinois 79 8 Princeton 87 9 Michigan State 67 1 LaSalle 78 1 TOLEDO 98 1 MARSHALL 79 1 KENT STATE 68 2 at Miami 70
BG 77 62 56 54 65 54 69 73 88 71 58 64	Won 7, Lost 5 in MAC 1964-65 OP W. KENTUCKY at Illinois 10 at Wisconsin MIAMI at Providence at St. Joseph's 0 OHIO U. TOLEDO W. MICHIGAN KENT STATE at Miami at DePaul	P. 90 90 96 87 81 87 78 78 78 60 79 77 74 65 74 694 65	1966-67 7 at Ball State 87 8 WITTENBERG 60 9 MICHIGAN 83 WISCONSIN 69 7 at Niagara 68 8 at N. Illinois 79 8 Princeton 87 9 Michigan State 67 1 LaSalle 78 1 TOLEDO 98 1 MARSHALL 79 1 KENT STATE 68 2 at Miami 70 2 at DePaul 73
BG 77 62 56 54 65 54 69 73 88 71 58 64 79	Won 7, Lost 5 in MAC 1964-65 OP W. KENTUCKY at Illinois 10 at Wisconsin MIAMI at Providence at St. Joseph's OHIO U. TOLEDO W. MICHIGAN KENT STATE at Miami at DePaul at Syracuse	P. 97. 90 98. 90 98. 87 81. 78 78. 66 78. 67 74 665 74 62. 88 78.	1966-67 7 at Ball State 87 8 WITTENBERG 60 9 MICHIGAN 83 1 WISCONSIN 69 7 at Niagara 68 8 at N. Illinois 79 8 Princeton 87 9 Michigan State 67 1 LaSalle 78 1 TOLEDO 98 1 MARSHALL 79 1 KENT STATE 68 2 at Miami 70 2 at DePaul 73
BG 77 62 56 54 65 54 69 73 88 71 58 64 79 74	Won 7, Lost 5 in MAC 1964-65 OP W. KENTUCKY at Illinois 10 at Wisconsin MIAMI 4 at Providence 5 at St. Joseph's 6 OHIO U. TOLEDO 6 W. MICHIGAN 6 KENT STATE 6 at Miami 6 at DePaul 6 at Syracuse 6 at Canisius	P. 90 90 90 90 90 87 81 78 78 60 75 64 77 74 65 74 62 94 75 80 75 80 75	1966-67 7 at Ball State 87 8 WITTENBERG 60 9 MICHIGAN 83 WISCONSIN 69 7 at Niagara 68 8 at N. Illinois 79 8 Princeton 87 9 Michigan State 67 1 LaSalle 78 1 TOLEDO 98 1 MARSHALL 79 1 KENT STATE 68 2 at Miami 70 3 at DePaul 73 3 at W. Michigan 62
BG 77 62 56 54 65 54 69 73 88 71 58 64 79 74 86	Won 7, Lost 5 in MAC 1964-65 OP W. KENTUCKY at Illinois 10 at Wisconsin 10 at Providence 11 at St. Joseph's 11 OHIO U. 11 TOLEDO 11 W. MICHIGAN 12 KENT STATE 12 at Miami 12 at DePaul 13 at Syracuse 13 at Canisius 11	P. 95 90 96 90 96 87 81 78 78 60 75 64 77 65 74 66 72 67 74 68 75 69 94 69 94 69 95 70 94 60 75 70 94 71 95 72 95 73 96 74 96 75 76 76 76 77 76 78	1966-67 7 at Ball State 87 8 WITTENBERG 60 9 MICHIGAN 83 WISCONSIN 69 7 at Niagara 68 8 at N. Illinois 79 8 Princeton 87 9 Michigan State 67 1 LaSalle 78 1 TOLEDO 98 1 MARSHALL 79 1 KENT STATE 68 2 at Miami 70 2 at DePaul 73 3 at W. Michigan 62 4 FINDLAY 98
BG 77 62 56 54 65 54 69 73 88 71 58 64 79 74 86 60	Won 7, Lost 5 in MAC 1964-65 OP W. KENTUCKY at Illinois 10 at Wisconsin 10 at Wisconsin 10 at Providence 10 at St. Joseph's 10 ATOLEDO 10 W. MICHIGAN 10 KENT STATE 10 at Miami 11 at DePaul 12 at Syracuse 13 at Canisius 11 at Toledo 12 at Ohio University 11	P. 90 90 90 90 90 87 81 78 78 78 78 60 75 74 65 74 62 94 72 94 72 94 72 95 70 96 72 97 72 98 72 99 72 90	1966-67 7 at Ball State 87 8 WITTENBERG 60 9 MICHIGAN 83 WISCONSIN 69 7 at Niagara 68 8 at N. Illinois 79 8 Princeton 87 7 LaSalle 78 8 TOLEDO 98 8 MARSHALL 79 8 KENT STATE 68 2 at Miami 70 2 at DePaul 73 3 at W. Michigan 62 6 FINDLAY 98 8 OHIO U. 79
BG 77 62 56 54 65 54 69 73 88 71 58 64 79 74 86 60 67	Won 7, Lost 5 in MAC 1964-65 OP W. KENTUCKY at Illinois 10 at Wisconsin 10 at Providence 11 at St. Joseph's 11 at St. Joseph's 11 at Providence 12 at St. Joseph's 12 at St. Joseph's 13 at DePaul 14 at Syracuse 15 at Canisius 16 at Toledo 16 at Ohio University 16 at Kent State 17	P. 90 90 96 87 81 87 78 91 57 78 78 60 79 77 74 65 74 69 94 75 76 76 77 68	1966-67 7 at Ball State 87 8 WITTENBERG 60 9 MICHIGAN 83 WISCONSIN 69 7 at Niagara 68 8 at N. Illinois 79 8 Princeton 87 7 LaSalle 78 7 LaSalle 78 8 TOLEDO 98 8 MARSHALL 79 8 KENT STATE 68 2 at Miami 70 2 at DePaul 73 3 at W. Michigan 62 6 FINDLAY 98 8 OHIO U. 79 8 MIAMI 75
BG 77 62 56 54 65 54 69 73 88 71 58 64 79 74 86 60 67 99	Won 7, Lost 5 in MAC 1964-65 OP W. KENTUCKY at Illinois 10 at Wisconsin 10 at Providence 11 at Providence 12 at St. Joseph's 11 at Providence 13 at St. Joseph's 14 at Providence 14 at St. Joseph's 15 at Miami 15 at Miami 16 at DePaul 17 at Syracuse 17 at Canisius 17 at Toledo 18 at Ohio University 18 at Kent State 18 at N. ILLINOIS 18	P. 97. 90 68. 90 90 90. 87 81. 78 78 78. 69 77. 74 69 77. 68 78 78. 68 88.	1966-67 7 at Ball State 87 8 WITTENBERG 60 9 MICHIGAN 83 1 WISCONSIN 69 7 at Niagara 68 8 at N. Illinois 79 8 Princeton 87 9 Michigan State 67 1 LaSalle 78 1 TOLEDO 98 1 MARSHALL 79 1 KENT STATE 68 2 at Miami 70 2 at DePaul 73 3 at W. Michigan 62 4 FINDLAY 98 2 OHIO U. 79 3 MIAMI 75 3 at Marshall 89
BG 77 62 56 54 65 54 69 73 88 71 58 64 79 74 86 60 67 99 72	Won 7, Lost 5 in MAC 1964-65 OP W. KENTUCKY at Illinois 10 at Wisconsin 10 at Wisconsin 10 at Providence 10 at St. Joseph's 10 AT OLEDO 10 W. MICHIGAN 10 KENT STATE 10 AT Miami 11 AT DePaul 12 AT Syracuse 13 AT Cledo 14 AT Oledo 15 AT Oledo 16 AT Olio University 16 AT Kent State 17 N. ILLINOIS 16 NOTRE DAME	P. 97 90 68 90 90 87 87 87 87 86 97 77 74 66 97 77 68 88 88 88	1966-67 7 at Ball State 87 8 WITTENBERG 60 9 MICHIGAN 83 1 WISCONSIN 69 7 at Niagara 68 8 at N. Illinois 79 8 Princeton 87 7 Michigan State 67 7 LaSalle 78 8 TOLEDO 98 8 MARSHALL 79 8 KENT STATE 68 9 at Miami 70 9 at DePaul 73 9 at W. Michigan 62 9 FINDLAY 98 9 OHIO U 79 8 MIAMI 75 9 at Marshall 89 9 at Toledo 103
BG 77 62 56 54 65 54 69 73 88 71 58 64 79 74 86 60 67 99 72 83	Won 7, Lost 5 in MAC 1964-65 OP W. KENTUCKY at Illinois 10 at Wisconsin 10 at Wisconsin 10 at Providence 11 at Providence 12 at St. Joseph's 10 OHIO U. 10 TOLEDO 10 W. MICHIGAN 11 KENT STATE 12 at Miami 12 at DePaul 13 at Syracuse 14 at Ganisius 14 at Canisius 15 at Toledo 16 at Ohio University 16 at Kent State 17 N. ILLINOIS 16 NOTRE DAME 16 at W. Michigan 17	P. 97. 90 68. 90 90 90 887 81 878 78 78 78 78 78 69 77 74 62 74 62 77 74 68 88 88 88 88 88	1966-67 7 at Ball State 87 8 WITTENBERG 60 9 MICHIGAN 83 1 WISCONSIN 69 7 at Niagara 68 8 at N. Illinois 79 8 Princeton 87 9 Michigan State 67 1 LaSalle 78 1 TOLEDO 98 1 MARSHALL 79 1 KENT STATE 68 2 at Miami 70 2 at DePaul 73 3 at W. Michigan 62 4 FINDLAY 98 2 OHIO U. 79 3 MIAMI 75 3 at Marshall 89 3 at Toledo 103 3 W. MICHIGAN 62
BG 77 62 56 54 65 54 69 73 88 71 58 64 79 74 86 60 67 99 72	Won 7, Lost 5 in MAC 1964-65 OP W. KENTUCKY at Illinois 10 at Wisconsin 10 at Wisconsin 10 at Providence 11 at Providence 12 at St. Joseph's 10 OHIO U. 10 TOLEDO 10 W. MICHIGAN 11 KENT STATE 11 at Miami 12 at DePaul 13 at Syracuse 14 at Canisius 14 at Canisius 15 at Toledo 16 at Ohio University 16 at Kent State 17 N. ILLINOIS 16 NOTRE DAME 16 at W. Michigan 16 MARSHALL	P. 97. 90 68. 90 90 90 887 81 878 78 78 78 78 78 78 78 77 74 69 77 74 62 63 70 63 70 64 72 65 76 67 77 68 68 88 88 88 81 70 93 59	1966-67 7 at Ball State 87 8 WITTENBERG 60 9 MICHIGAN 83 1 WISCONSIN 69 7 at Niagara 68 8 at N. Illinois 79 8 Princeton 87 9 Michigan State 67 9 LaSalle 78 9 TOLEDO 98 9 MARSHALL 79 9 KENT STATE 68 9 at Miami 70 9 at DePaul 73 9 at W. Michigan 62 9 FINDLAY 98 9 OHIO U. 79 9 MIAMI 75 9 at Marshall 89 9 at Toledo 103 9 W. MICHIGAN 62 9 at Kent State 61
BG 77 62 56 54 65 54 69 73 88 71 58 64 79 74 86 60 67 99 72 83	Won 7, Lost 5 in MAC 1964-65 OP W. KENTUCKY at Illinois 10 at Wisconsin 10 at Wisconsin 10 at Providence 11 at Providence 12 at St. Joseph's 10 OHIO U. 10 TOLEDO 10 W. MICHIGAN 11 KENT STATE 12 at Miami 12 at DePaul 13 at Syracuse 14 at Ganisius 14 at Canisius 15 at Toledo 16 at Ohio University 16 at Kent State 17 N. ILLINOIS 16 NOTRE DAME 16 at W. Michigan 17	P. 97 90 68 90 90 87 81 87 88 78 78 78 60 75 77 74 62 63 77 64 63 77 68 88 88 88 88 87 77 77 68	1966-67 7 at Ball State 87 8 WITTENBERG 60 9 MICHIGAN 83 1 WISCONSIN 69 7 at Niagara 68 8 at N. Illinois 79 8 Princeton 87 8 Michigan State 67 8 LaSalle 78 8 TOLEDO 98 8 MARSHALL 79 8 KENT STATE 68 9 at Miami 70 9 at DePaul 73 9 at W. Michigan 62 8 FINDLAY 98 9 OHIO U. 79 8 MIAMI 75 9 at Marshall 89 9 at Toledo 103 9 W. MICHIGAN 62 9 at Kent State 61 1 at Ohio University 76 8 LOYOLA 110
BG 77 62 56 54 69 73 88 71 58 64 79 74 86 60 67 99 72 83 114	Won 7, Lost 5 in MAC 1964-65 OP W. KENTUCKY at Illinois 10 at Wisconsin 10 at Wisconsin 10 at Providence 11 at Providence 12 at St. Joseph's 10 OHIO U. 10 TOLEDO 10 W. MICHIGAN 11 KENT STATE 11 at Miami 12 at DePaul 13 at Syracuse 14 at Ganisius 14 at Canisius 15 at Toledo 16 at Ohio University 16 at Kent State 17 N. ILLINOIS 18 NOTRE DAME 18 at W. Michigan 18 MARSHALL 19 DETROIT 16 LOYOLA	P. 97. 90 68. 90 90 90 887 81 878 78 78 78 60 75 84 77 74 62 94 72 68 88 88 88 81 77 75 98 82	1966-67 OPP.
BG 77 62 56 54 69 73 88 71 58 64 79 74 86 60 67 99 72 83 114 73	Won 7, Lost 5 in MAC 1964-65 OP W. KENTUCKY at Illinois 10 at Wisconsin 10 at Wisconsin 10 at Providence 10 at St. Joseph's 10 OHIO U. 10 TOLEDO 10 W. MICHIGAN 10 KENT STATE 10 at Miami 11 at DePaul 11 at Syracuse 11 at Syracuse 12 at Canisius 11 at Toledo 12 at Ohio University 12 at Kent State 13 N. ILLINOIS 13 NOTRE DAME 14 at W. Michigan 14 MARSHALL 15 DETROIT 16	P. 97. 90 68. 90 90 90 887 81 878 78 78 78 60 75 84 77 74 62 94 72 68 88 88 88 81 77 75 98 82	1966-67 7 at Ball State 87 8 WITTENBERG 60 9 MICHIGAN 83 1 WISCONSIN 69 7 at Niagara 68 8 at N. Illinois 79 8 Princeton 87 8 Michigan State 67 8 LaSalle 78 8 TOLEDO 98 8 MARSHALL 79 8 KENT STATE 68 9 at Miami 70 9 at DePaul 73 9 at W. Michigan 62 8 FINDLAY 98 9 OHIO U. 79 8 MIAMI 75 9 at Marshall 89 9 at Toledo 103 9 W. MICHIGAN 62 9 at Kent State 61 1 at Ohio University 76 8 LOYOLA 110

1966-67 MID-AMERICAN STATISTICS FINAL STANDINGS

Team	W	L	Pct.	Pts.	Opp.
Toledo (Mid-Am)	11	1	.917	1049	935
Overall	0.0	2	.920	2174	1889
Marshall (Mid-Am)	10	2	.844	944	893
Overall		8	.714	2394	2257
Miami (Mid-Am)	7	5	.583	811	726
Overall	14	10	.583	1780	1816
Bowling Green (Mid-Am)	5	7	.417	925	942
Overall		13	.458	1890	1901
Western Michigan (Mid-Am)	4	8	.333	830	888
Overall		14	.417	1698	1748
Ohio University (Mid-Am)	4	8	.333	869	908
Overall	8	15	.348	1732	1758
Kent State (Mid-Am)	1	11	.083	753	889
Overall	5	18	.217	1526	1681

TEAM STATISTICS

Off. A	lug.	Def. A	lvg.	FGI	ct.	FTI	Pct.	Rbnd.	Aug.
Tol.	87.4	Mia.	60.5	Tol.	.515	Mia.	.758	Ohio	51.6
Mar.	78.7	WMU	74.0	Mia.	.457	Mar.	.714	BG	48.0
BG	77.9	Kent	74.1	BG	.425	BG	.687	Tol.	46.4
Ohio	72.4	Mar.	74.4	Mar.	.424	WMU	.686	Mar.	46.3
Mia.	67.6	Tol.	77.9	Ohio	.415	Kent	.629	WMU	43.0
WMU	69.1	Ohio	75.7	WMU	.410	Tol.	.659	Kent	43.7
Kent	62.8	BG	78.3	Kent	.400	Ohio	.590	Mia.	33.9

1966-67 ALL MID-AMERICAN CONFERENCE TEAM

FIRST TEAM

MAC

				Pt.
Player	School	Ht.	Class	Avg.
Fred Foster	Miami	6-4	Jr.	21.8
George Stone	Marshall	6-7	Tr.	24.5
Steve Mix			So.	21.4
Bob Redd	Marshall	6-3	Jr.	15.1
Jerry Fisher	Miami	6-1	Sr.	9.0
Walt Piatkowski Reggie Lacefield		n 6-8	Jr. Jr.	23.0 17.5
			Jr.	
Doug Grayson			So.	14.5
Bob Allen			Jr.	5.8
Bill Backensto				15.0
Jerry McKee				17.9
Will Babione	Toledo	6-2	Jr.	13.2
Bowling Green's Hairston, 6-1, Jr.	Honorable Me	ntions: Al	Dixon, 6-9	, Jr.; Al

BG'S MAC SELECTIONS

Year	Player	Team	Year	Player	Team
1953-54	Al Bianchi	1st	1960-61	N. Thurmond	1st
1953-54	Jim Gerber	1st	1961-62	N. Thurmond	1st
1954-55	Bill Rogers	2nd	1962-63	H. Komives	1st
1955-56	Gene Ray	2nd	1962-63	N. Thurmond	Ist
1956-57	Rex Leach	2nd	1962-63	H. Komives	1st
1957-58	Jim Darrow	1st	1963-64	H. Komives	1st
1957-58	C. McCampbell	2nd	1963-64	Tom Baker	2nd
1958-59	Jim Darrow	1st	1964-65	Bob Dwors	Ist
1958-59	C. McCampbell	2nd	1965-66	W. Piatkowski	1st
1959-60	Jim Darrow	1st	1966-67	W. Piatkowski	2nd

1966-67 INDIVIDUAL MAC STATISTICS

LEADING SCORERS

	G	FG	FT	TP	Ave.
George Stone, Marshall	12	119	56	294	24.5
WALT PIATKOWSKI, BG		114	48	276	23.0
Fred Foster, Miami	12	94	74	262	21.8
Steve Mix, Toledo	12	99	59	257	21.4
Jerry McKee, Ohio	12	93	29	215	17.9
Reggie Lacefield, WMU	12	78	55	211	17.5
Jim Davidson, Marshall	12	78	50	206	17.2
Bob Redd, Marshall	12	65	52	182	15.1
Bill Backensto, Toledo	12	67	46	180	15.0
Doug Grayson, Kent State	12	79	16	174	14.5
Gene Ford, WMU	12	71	30	172	14.3
AL HAIRSTON, BG	12	68	27	163	13.6

FIELD GOAL PERCENTAGE

	FGA	FGM	Pct.
Bill Backensto, Toledo	119	67	.563
JOE HENDERSON, BG	57	32	.561
Steve Mix, Toledo	183	99	.541
John Rudley, Toledo	70	37	.528
Ty Fleming, Kent State		23	.500
George Stone, Marshall	243	119	.494
Fred Foster, Miami	192	94	.489
Phil Snow, Miami	86	42	.488
AL DIXON, BG	105	51	.486
WALT PIATKOWSKI, BG	243	114	.473
Mark McClintock, Ohio	106	50	.472
Clarence Harville, WMU	114	68	.472

FREE THROW PERCENTAGE

	FTA	FTM	Pct.
Phil Stillings, Miami	30	27	.900
John Brisker, Toledo	38	34	.895
George Fannin, Miami	27	23	.852
George Stone, Marshall	67	56	.836
Ron Kidney, WMU	29	24	.828
JOE HENDERSON, BG	37	30	.811
Fred Foster, Miami	95	74	.779
Mike Hammond, Ohio	37	28	.750
Dan D'Antoni, Marshall	68	50	.735
Clarence Harville, WMU	34	25	.735

REBOUND LEADERS

	No.	Ave.
John Schroeder, Ohio	175	14.6
Bob Allen, Marshall		12.7
Steve Mix, Toledo	142	11.8
Norm Curry, Kent State	127	10.6
AL DIXON, BG	126	10.5
Jerry McKee, Ohio	122	10.2
Reggie Lacefield, WMU	119	9.9
Fred Foster, Miami	112	9.3
WALT PIATKOWSKI, BG	110	9.2
Gene Ford, WMU	101	8.4

MID-AMERICAN CONFERENCE STANDINGS

MID-AMERIC	AIT CC	JINI LKI		ANDINO	3
1946-47	W	L	Pct.	Pts.	Opp.
Butler		2	.750	511	434
Cincinnati		2	.750	484	403
Ohio University		3	.625	453	416
Western Reserve		6	.250	417	461
Wayne	1	,	.125	311	462
1947-48					
Cincinnati	7	2	.778	613	506
Butler		2	.667	346	207
Ohio University		4	.500	420	444
Miami		5	.375	410	464
Western Michigan		2	.333	177	173
Western Reserve		6	.250	413	504
1948-49					
Cincinnati	9	1	.900	717	537
Butler	8	2	.800	654	499
Western Michigan	4	6	.400	617	655
Western Reserve	4	6	.400	590	731
Miami		7	.300	493	571
Ohio University	2	8	.200	537	617
1949-50				20000	10000
Cincinnati		0	1.000	707	481
Western Michigan		4	.600	688	613
Butler		4	.600	613	539
Miami		7	.300	545	638
Ohio University Western Reserve		7 8	.300	572	668
western Reserve	····· 4	0	.200	540	726
1950-51					
Cincinnati	7	1	.875	628	474
Western Michigan	1000	4	.500	558	532
Miami		4	.500	462	465
Ohio University		4	.500	461	481
Western Reserve		7	.125	491	630
1951-52					
Miami		3	.750	919	733
Western Michigan	9	3	.750	854	762
Toledo		4	.667	752	729
Ohio University	6	6	.500	831	819
Cincinnati		5	.500	718	629
Kent State		7	.300	658	716
Western Reserve	0	12	.000	655	997
1952-53			000	1000	
Miami		2	.833	1052	821
Toledo		3	.750	863	820
Cincinnati		3	.750	948	881
Western Michigan		6	.500	845	862
Ohio University Kent State		8	.333	870 896	918
Western Reserve		11	.083	813	978 1007
Western Reserve	1	11	.003	013	1007

1953-54	W	L	Pct.	Pts.	Opp.
Toledo	10	2	.833	919	820
Bowling Green	10	3 5	.769	986	922
Miami Marshall		7	.583 .462	965 1013	834 1047
Western Michigan		5	.444	642	672
Kent State	3	9	.250	810	913
Ohio University	5	7	.417	898	881
Western Reserve	2	9	.182	735	879
1954-55					
Miami		3	.786	1132	1005
Marshall	10	4	.714	1153	1056
Western Michigan	9	5	.643	1119	1089
Ohio University Bowling Green	9	5 9	.643 .357	1119 1021	1086 1087
Kent State	5	9	.357	1008	1118
Toledo	4	10	.286	936	974
Western Reserve	3	11	.215	1070	1143
1955-56					
Marshall		2	.833	1054	972
Miami	8	4	.667	990	899
Toledo		5	.583	958 878	930 938
Kent State	5	7	.417	1002	1031
Ohio University	5	7	.417	912	946
Bowling Green	1	11	.083	914	990
1956-57					
Miami	11	1	.909	1020	850
Marshall		4	.667	1036	952
Ohio University	7	5	.583	1004	940
Bowling Green	A	5	.583	896 960	895 1087
Toledo	3	9	.250	809	867
Kent State		10	.167	912	1046
1957-58					
Miami	12	0	1.000	927	797
Marshall	9	3	.750	1006	907
Ohio University	7	5	.583	915	879
Bowling Green		6	.500	870	836
Toledo		8	.333	769 641	820 720
Western Michigan	1	11	.083	876	1064
The state of the s		**	.005	0,0	1001
1958-59					
*Bowling Green	9	3	.750	906	844
Miami	annes (E)	3	.750	862	811
Ohio University		6	.500	889	851
Kent State	6	6	.500	818	770
Marshall		6	.500	941	928
Toledo		7	.417	811	829
*Won playoff.	1	11	.083	834	1028
won playou.					
1050 (0					
1959-60	10	0	.833	1004	889
Ohio University	0	2 3	.750	797	702
Miami	6	6	.500	918	929
Bowling Green	6	6	.500	921	946
Western Michigan	5	7	.417	859	930
Marshall	4	8	.333	928	965
Kent State	2	10	.167	880	946

1960-61					
Ohio University	10	2	.833	921	901
Toledo		4	.667	813	779
Miami		5	.583	917	913
Marshall	5	7	.417	832	843
Bowling Green	4	8	.333	812	811
Western Michigan	4	8	.333	855	
Kent State	4	8	.333	883	934
1961-62					
Bowling Green	11	1	.917	899	771
Ohio University	8	4	.667	906	876
Toledo	7	5	.583	823	820
Western Michigan	6	6	.500	914	921 843
Marshall		6	.500 .250	851 833	912
Kent State		11	.083	850	923
1962-63	0	9	.750	907	753
Bowling Green	9	3 4	.667	757	704
Ohio University	8	4	.667	788	753
Miami	8	4	.667	775	783
Western Michigan	7	5	.583	858	895
Marshall	1	11	.083	821	933
Kent State		11	.083	707	792
1963-64					
Ohio University	10	2	.833	951	845
Miami	9	3	.750	891	752
Bowling Green	7	5	.583	971	923
Western Michigan	6	6	.500	984	1017
Kent State		7	.417	801	892
Toledo		8	.333	937	915
Marshall	1	11	.083	893	1082
1964-65					
Ohio University	11	1	.917	1003	828
Miami	11	1	.917	991	758
Bowling Green	6	6	.500	931	973
Toledo	6	6	.500	906	953
Kent State	4	8	.333	848	936
Western Michigan Marshall	1	9	.250	964 1019	1043 1171
1965-66 Miami	11	1	017	884	737
Toledo		4	.917	930	880
Bowling Green	6	6	.500	943	943
Ohio University	6	6	.500	906	920
Marshall		8	.333	939	985
Western Michigan	4	8	.333	927	995
Kent State	3	9	.250	946	1015
1966-67					
Toledo	11	1	.917	1049	935
Marshall		2	.844	944	893
Miami	7	2 5	.583	811	726
Bowling Green	5	7	.417	925	942
Western Michigan	4	8	.333	830	888
Ohio University		8	.333	869	908
Kent State	1	11	.083	753	889

MID-AMERICAN CONFERENCE TEAM RECORDS

GAMI

	GAME	
Record	School Opponent	Date
***	Most Points	10 11 14
118	West. Mich. Kent	12-11-54
218	Marshall (110) Kent (108)	1-28-56
115 (Made 4	Most FGA 1) Miami Kent	2-21-53
52 (of 78)	Most FG Toledo Kent	2-2-66
61 (Made 4	2) Most FTA 2) Kent West. Mich.	12-11-54
	Most FT	
42 (Of 61) 42 (Of 51)	Kent West. Mich. West. Mich. Bowling Green	12-11-54 1-18-55
40	Most PF Miami Toledo	2-23-52
	Most Rebounds	
97	Miami Kent	2-21-53
	SEASON	
	Most Wins	
12	Miami (12-0)	1957-58
	Most Points	
1054	Marshall (12 games)	1955-56
AW 6	Highest Pt. Avg.	
87.8	Marshall	1955-56
1106	Most FGA West. Mich	1951-52
407 (of 994)	Most FG Marshall	1964-65
.515 (418 of 8	Highest FG Pct. Toledo	1966-67
470	Most FTA Kent (12 games)	1953-54
295	Most FT Kent	1956-57
.795 (261/328)	Highest FT Pct. Marshall	1957-58

ALL-TIME MAC STANDINGS

V.V.	L	Pct.	Tot. Games
152	80	.655	232*
110	84	.567	194
135	104	.565	239*
	79	.541	172*
81	90	.474	171
95	127	.428	222
	141	.266	192
	135 93	110 84 135 104 93 79 81 90 95 127	152 80 .655 110 84 .567 135 104 .565 93 79 .541 81 90 .474 95 127 .428

MID-AMERICAN CONFERENCE INDIVIDUAL RECORDS GAME

	GAME	
52 52		1-13-60 2-27-60
36	Jim Gerber (BG) Mar.	1-23-54
22	Jim Darrow (BG) Mar.	2-27-60
25	John Ayling (TU) Most FTA Bowling Green	2-3-65
22	Jim Ray (TU) Ohio U.	2-27-56
34 34	Rebounds Wayne Embry (Mia.) Kent Charlie Slack (Mar.) Miami	2-16-57 1-6-54
	SEASON	
427	Most Points Howard Komives (BG) Avg. 35.5	1963-64
344	Most FGA Howard Komives (BG)	1963-64
149	Jim Darrow (BG)	1959-60
.597	Highest FG Pct. Tom Baker (BG) 74/124	1963-64
167	Howard Komives (BG)	1963-64
143	Most FT Howard Komives (BG)	1963-64
.900	Highest FT Pct. Phil Stillings (Mia.)	1966-67
264	Charlie Slack (Mar.)	1955-56
22.0	Average Rebounds Charlie Slack (Mar.)	1955-56
	HID AMERICAN CONFERENCE IN N.C.A.A.	

MID-AMERICAN CONFERENCE IN N.C.A.A. TOURNAMENT PLAY

	TOURNAMENT	LPWI		
Season	Site Tean	n	Opponent	
1952-53	Ft. Wayne, Ind. Miami	72	DePaul	74
1953-54	Ft. Wayne, Ind. Toledo	50	Penn State	62
1954-55	Lexington, Ky. Miami	79	Marquette	90
1955-56	Ft. Wayne, Ind. Marshall	92	Morehead	107
1956-57	Columbus, O. Miami	77	Notre Dame	89
1957-58	Evanston, Ill. Miami	82	Pittsburgh	77
	Lexington, Ky. Miami	70	Kentucky	94
	Lexington, Ky. Miami	91	Indiana	98
1958-59	Lexington, Ky. BG	71	Marquette	89
1959-60	Lexington, Ky. Ohio	74	Notre Dame	66
	Louisville, Ky. Ohio	54	Georgia Tech	57
	Louisville, Ky. Ohio	87	West. Kentucky	97
1960-61	Louisville, Ky. Ohio	70	Louisville	76
1961-62	Lexington, Ky. BG	55	Butler	56
1962-63	Evanston, Ill. BG	77	Notre Dame	72
	East Lansing, Mich. BG	68	Illinois	71
	East Lansing, Mich. BG	60	Miss. State	65
1963-64	Evanston, Ill. Ohio	71	Louisville	69
	Minneapolis, Minn. Ohio	85	Kentucky	69
	Minneapolis, Minn. Ohio	57	Michigan	69
1964-65	Bowling Green, Ky. Ohio	65	Dayton	66
1965-66	Kent, O. Miami		Dayton	58
1966-67	Lexington, Ky. Toledo	76	Virginia Tech	82

GENERAL INFORMATION

Name: Bowling Green State University

Location: Bowling Green, Ohio Founded: 1910; first classes 1914

Enrollment: 11,885

School Colors: Burnt Orange and Seal Brown

Nickname: Falcons

Conference: Mid-American

Home court: Anderson Arena of Memorial Hall (5,000 capacity)

Size of Floor: 94' x 50' (Glass Backboards)

ADMINISTRATION

President	William T. Jerome
Athletic Director	
Business Manager of Athletics	Don Cunningham
Sports Information Director	
Tickets and Promotion	
Director of Facilities	

BASKETBALL STAFF

Head Coach	Bill Fitch
	Bob Conibear
	Jim Lessig
	Bob Livengood
Assistant Trainer	Steve Thomas
Team Physician	Dr. Henry Vogtsberger
	Glenn Sharp

OTHER ATHLETIC STAFF MEMBERS

Football Coach Bob G		
Soccer and Lacrosse	Mickey Cochrane	
Track and Cross Country Coach	Mel Brodt	
Swimming Coach		
Wrestling Coach	Bruce Bellard	
Baseball Coach		
Golf Coach	Forrest Creasor	
Tennis Coach	Bob Keefe	
Assistant Football Coach		
Assistant Football Coach	Jim Ruchl	
Assistant Football Coach	Don Nehler	
Assistant Football Coach	Tom Kisselle	
Freshman Football Coach		
Assistant Football Coach	Tom Reicosky	

TELEPHONE NUMBERS

Athletic Office 353-	8411	Ext.	3900
Basketball Staff Office353-	8411	Ext.	3900
Mr. Fitch's Residence		352	-7174
Mr. Mix's Residence		359	-7409

