

COVID-19 Press Briefing

April 14, 2021



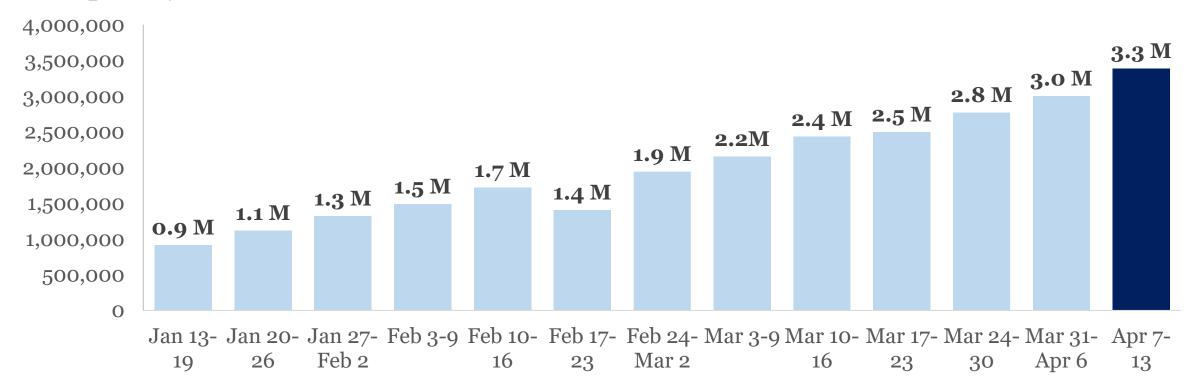




The Vaccination Progress Report

7-day average daily doses administered by week as of 4/13/2021

Doses per day





Daily Change in COVID-19 Cases, US

January 22, 2020 – April 12, 2021

TOTAL Cases Reported Since 1/22/20

31,076,891

NEW Cases Reported to CDC on 4/12/21

61,526

Change in 7-Day Case Average

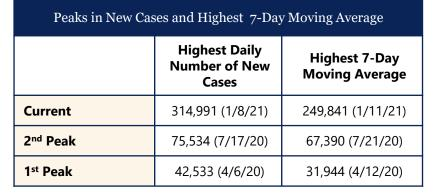
+6.0%

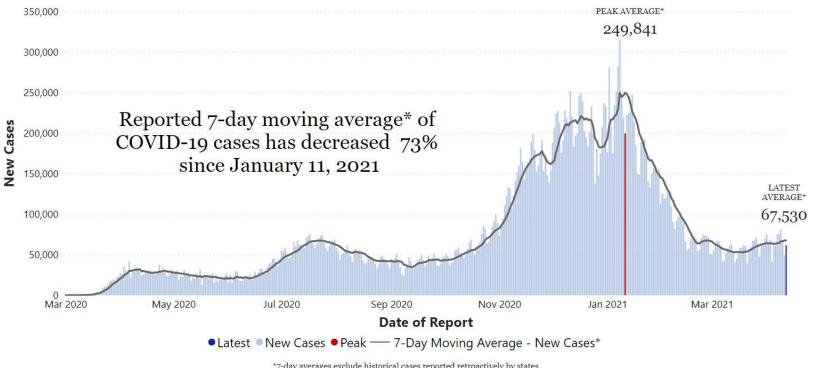
Current 7-Day Case Average (4/6/21 - 4/12/21)

67,530

Prior 7-Day Case Average (3/30/21 - 4/5/21)

63,682











New Admissions of Patients with Confirmed COVID-19

August 1, 2020 – April 11, 2021

Patients Currently Hospitalized with COVID on 4/11/21

35,762

New Admissions on 4/11/21

4,968

Peak in New Admissions (1/5/21)

17,988

Change in 7-Day Average of New Admissions

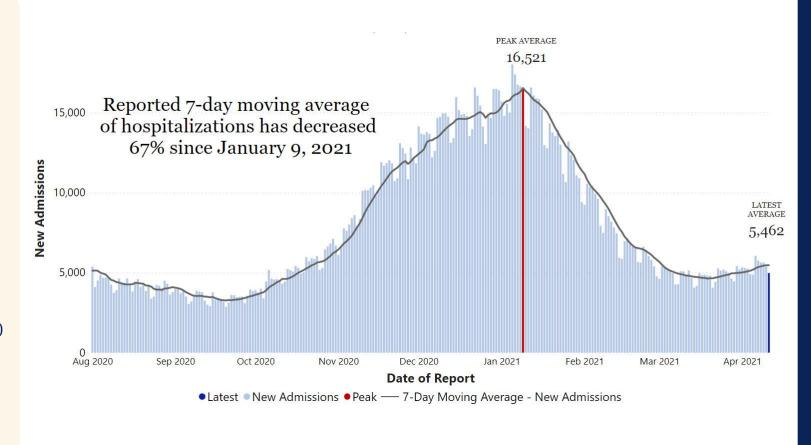
+6.8%

Current 7-Day Average of New Admissions (4/5/21 - 4/11/21)

5,462

Prior 7-Day Average of New Admissions (3/29/21 - 4/4/21)

5,113







Daily Change in COVID-19 Deaths, United States

January 22, 2020 – April 12, 2021

TOTAL Deaths Reported Since 1/22/2020

559,741

NEW Deaths Reported to CDC on 4/12/21 569

Change in 7-Day Death Average

+7.1%

Current 7-Day Death Average (4/6/21 - 4/12/21)

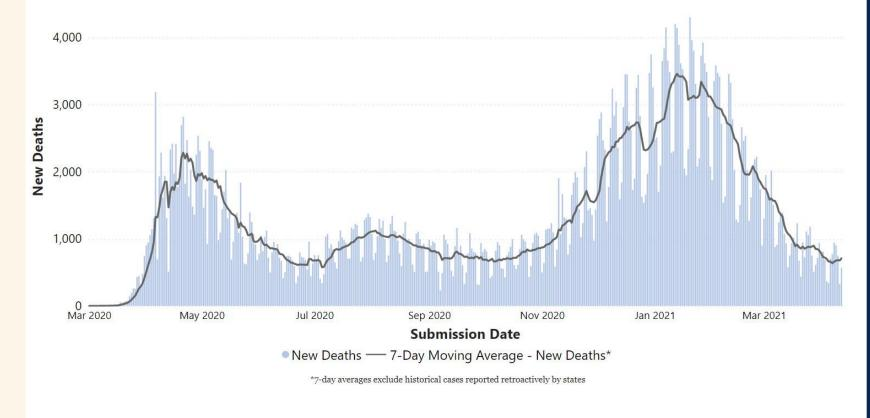
710

Prior 7-Day Death Average (3/30/21 - 4/5/21)

662

Forecasted Total Deaths by 5/1/21

568,000 to 588,000

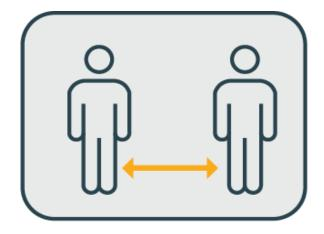








WEAR A MASK



STAY 6 FEET APART



AVOID CROWDS



AVOID TRAVEL







THE WHITE HOUSE WASHINGTON

WH.GOV