LIBRARY BUREAU OF THE CENSUS







Superintendent of Documents U.S. Government Printing Office Washington, D.C. 20402

Official Business
Penalty for Private Use, \$300





POSTAGE AND FEES PAID U.S. DEPARTMENT OF COMMERCE COM-202

Special Fourth-Class
Rate-Book

ST. SELLINGS TO SUSUAL ZAR



Census REF HD 9981.4 .U54x 1984 [v.1] pt.42

## 1982

# Census of Service Industries

SC82-A-42

GEOGRAPHIC AREA SERIES

## South Dakota



U.S. Department of Commerce BUREAU OF THE CENSUS

BUREAU OF THE CENSUS LIPPARY The publications
from the 1982 Economic and
Agriculture Censuses are dedicated
to the memory of Shirley Kallek,
Associate Director for Economic Fields.
During her career at the Bureau of the
Census (1955 to 1983), she continually
directed efforts to improve
the timeliness and accuracy of
economic statistics.

# 1982 Census of Service Industries

SC82-A-42

GEOGRAPHIC AREA SERIES

## South Dakota

Issued September 1984



U.S. Department of Commerce
Malcolm Baldrige, Secretary
Clarence J. Brown, Deputy Secretary
Sidney Jones, Under Secretary for
Economic Affairs

BUREAU OF THE CENSUS John G. Keane, Director



#### BUREAU OF THE CENSUS John G. Keane, Director

C. L. Kincannon, Deputy Director

Charles A. Waite, Associate Director for Economic Fields

John H. Berry, Assistant Director for Economic and Agriculture Censuses

BUSINESS DIVISION
Howard N. Hamilton, Chief

ACKNOWLEDGMENTS—Many persons participated in the various activities of the 1982 Census of Service Industries. Primary direction of the program was performed by Shirley Kallek, Associate Director for Economic Fields (until May 1983), Charles A. Waite, her successor, and Michael G. Farrell, Assistant Director for Economic and Agriculture Censuses (until August 1984), and John H. Berry, his successor.

This report was prepared in the Business Division under the general direction of Gerald F. Cranford, Chief (until December 1983), and Howard N. Hamilton, his successor. Bobby E. Russell, Assistant Division Chief for Census Programs, was responsible for the overall planning and management of the census of service industries; he also coordinated Business Division's activities with other divisions.

Planning and implementing this report were under the direction of Sidney O. Marcus, Chief, Service Census Branch, with primary staff assistance by Jack B. Moody, Rockwell Livingston, Leatrice D. Hines, Thomas E. Bell, Tom S. Hinman, Kathryn B. Cheza, Helen M. Reilly, and Donna L. Nafzinger. Alvin H. Barten, Chief, Cross Industries Branch, with primary staff assistance by Edward D. Walker, coordinated activities, specifications, and procedures with the other economic censuses. Computer programs were developed under the general supervision of Howard R. Dennis, Assistant Division Chief for Data Processing. William C. Wester, Chief, Census Programming Branch, assisted by Steven G. McCraith, Judith A. McKay, William E. Jagg, and Robert J. Hemmig, was primarily responsible for planning and implementing the programs. The computer programs were developed by Leonard S. Sammarco, Jane M. Jaworski, Ann Chen Liau, Janice S. Farguhar, Donald K. Salzman, and Christina Arledge. Emory G. Fuller and Pearl E. Young were responsible for scheduling and control of computer processing. Quality control and sample design were under the direction of Nash J. Monsour, Assistant Division Chief for Research and Methodology, with primary staff assistance by Joseph K. Garrett, Carl A. Konschnik, and Michael Z. Shimberg. Dorothy J. Reynolds, Assistant Division Chief for Current Programs, provided valuable assistance in coordinating the current survey interface.

Systems and procedures for mailout, receipt, correspondence, data input, industry classification, other clerical processing, administrative record processing, and quality control, along with the associated electronic computer programs, were developed in the Economic Surveys Division, W. Joel Richardson, Chief.

Planning, design, review, and composition of report forms were performed in the Administrative Services Division, Robert L. Kirkland, Chief.

Publication planning, design, editorial review, composition, and printing procurement were performed in the Publications Services Division, Raymond J. Koski, Chief.

Geographic coding procedures and associated computer programs were developed in the Geography Division, Robert W. Marx, Chief.

Mailout preparation and receipt operations, clerical and analytical review activities, data keying, and geocoding review were performed in the Data Preparation Division, **Don L. Adams**, Chief.

Computer processing was performed in the Computer Services Division, C. Thomas DiNenna, Chief (until February 1984), and John E. Halterman, his successor.

Photocomposition programs for the statistical tables were developed in the Systems Support Division, Larry J. Patin, Chief (until October 1983), and Arnold E. Levin, his successor.

The overall planning and review of the census operations were performed by the staff of the office of the Assistant Director for Economic and Agriculture Censuses.

Special acknowledgment is also due the many businesses whose cooperation has contributed to the publication of these data.

#### Library of Congress Cataloging in Publication Data

Census of service industries (1982) 1982 census of service industries.

Contents: [1] Geographic area series — [2] Industry series.

Supt. of Doc. no.: C 3.257/3: SC82-A-

1. Service industries—United States—Statistics.

I. United States. Bureau of the Census. II. Title. HD9981.4.C46 1984 338.4'7'000973

For sale by Superintendent of Documents, U.S. Government Printing Office, Washington, D.C. 20402.

83-600218

#### INTRODUCTION

#### **ECONOMIC CENSUSES OVER TIME**

The early beginnings of America's industrial output were first measured in the United States in the 1810 Decennial Census and again in 1820, when questions on manufacturing were included with those for population. Beginning with the 1840 Decennial Census, there were enumerations of manufactures and mineral industries at 10-year intervals up to and including the year 1900 for manufactures and 1940 for mineral industries. The latter census was again taken for 1954, 1958, 1963, and 1967.

Because of the increasing dominance of manufacturing in the early 20th century, Congress directed that quinquennial censuses of manufactures be taken beginning in 1905. However, from 1919 through 1939, these censuses were conducted every 2 years. The need for warrelated current surveys in the early 1940's postponed the next census of manufactures until 1948 (for 1947). That census was again taken for 1954, 1958, 1963, and 1967.

Retail and wholesale trade data were first collected in 1930, and in 1933 information on selected service industries was added to the data-collection operation. These business censuses, as they were called. were again taken for 1935, 1939 (as part of the 1940) decennial program), 1948, 1954, 1958, 1963, and 1967.

Information on construction industries was first obtained in 1930 and again for 1935 and 1939. Data for the full spectrum of construction industries were not gathered again until 1968 (for 1967).

The need for transportation data to supplement information available from existing governmental or private sources was recognized by Congress in the late 1950's and early 1960's. The census of transportation (consisting of several surveys) was first taken for 1963 and again for 1967.

Since 1967, all of the above censuses have been taken quinquennially as part of the Census Bureau's economic census program. (For the 1977 censuses, the coverage of the service industries was broadened from "selected services" to all services, except religious organizations and private households. A total of 41 additional four-digit standard industrial classifications1 (SIC's) in 7 SIC major groups was added to the scope of the census. While most of the industries included for the first time for 1977 were covered again for 1982, some were not, i.e., hospitals; elementary and secondary schools; colleges, universities, and professional schools; junior colleges and technical institutes; labor unions and similar labor organizations; and political organizations.)

1Standard Industrial Classification Manual: 1972. For sale by Superintendent of Documents, U.S. Government Printing Office. Washington, D.C. 20402. Stock No. 041-001-00066-6. 1977 Supplement. Stock No. 003-005-00176-0.

The first manufacturing census for an outlying area was conducted in Puerto Rico for the year 1909. Thereafter, with the exception of 1929, a census was taken at 10-year intervals through 1949. The first censuses of retail trade, wholesale trade, and selected service industries in Puerto Rico were conducted for 1939. These censuses also were taken for the years 1949, 1954, 1958, 1963, and 1967. A census of construction industries was first introduced in Puerto Rico for 1967. These censuses of Puerto Rico have been taken since then for the years 1972, 1977, and 1982.

Censuses of manufactures, retail trade, wholesale trade, and selected service industries were conducted in Guam and the Virgin Islands of the United States for 1958, 1963, 1967, 1972, 1977, and 1982. Censuses of mineral industries were taken in the Virgin Islands of the United States for the years 1958, 1963, and 1967 but not since that time. A census of construction industries was also undertaken in these areas for 1972, 1977, and 1982.

Retail trade, wholesale trade, selected service industries, manufacturing, and construction industries were canvassed for the first time in the Northern Mariana Islands in 1983 (for 1982).

For 1982, the economic censuses and agriculture censuses were conducted concurrently.

#### USES OF THE ECONOMIC CENSUSES

The economic censuses are the major source for facts about the structure and functioning of the Nation's economy and provide essential information for government, business, industry, and the general public. They provide an important part of the framework for such composite measures as the gross national product, inputoutput measures, indexes of industrial production, and indexes measuring productivity and price levels. Information from the censuses is used to establish sampling frames and as benchmarks for current surveys of business activity, which are essential for measuring short-term economic conditions.

State and local governments use census data to assess business activities within their jurisdictions. The private sector uses the data to forecast general economic conditions; analyze sales performance; lay out sales territories; allocate funds for advertising; decide on locations for new plants, warehouses, or stores; and measure potential markets in terms of size, geographic areas, kinds of business, and kinds of products made or sold.

Following every census, thousands of businesses and other users purchase reports. Likewise, census facts are widely disseminated by trade associations, business journals, and newspapers. Volumes containing census statistics are available in most major public and college libraries. All 1982 data are available on microfiche from the U.S. Government Printing Office and most data on

computer tape from the Census Bureau. Finally, the more than 50 State Data Centers also are suppliers of economic census statistics.

#### AUTHORITY AND SCOPE OF THE ECONOMIC CENSUSES

The economic censuses are required by law under title 13 of the United States Code, sections 131, 191, and 224, which directs that they be taken at 5-year intervals for the years ending in 2 and 7. The 1982 Economic Censuses covered manufacturing, mining, construction industries, retail trade, wholesale trade, service industries, and selected transportation activities. Special programs also cover minority-owned and women-owned businesses. The next economic censuses are scheduled to be taken in 1988 for the year 1987.

#### CENSUS OF SERVICE INDUSTRIES

The 1982 Census of Service Industries, part of the 1982 Economic Censuses, covered service industries as defined in the Standard Industrial Classification (SIC) Manual, except Hospitals (SIC 806), Elementary and secondary schools (SIC 821), Colleges, universities, professional schools, and junior colleges (SIC 822), Labor unions and similar labor organizations (SIC 863), Political organizations (SIC 865), Religious organizations (SIC 866), Private households (SIC 881), and governmental organizations classified in the covered industries.

Data are presented for establishments in the following classifications:

SIC code	Title
70	Hotels, rooming houses, camps, and other lodging places
72	Personal services
73	Business services
75 *	Automotive repair, services, and garages
76	Miscellaneous repair services
78, 79	Amusement and recreation services, including motion pictures
80, ex. 806 81	Health services, except hospitals Legal services
823, 4, 9	Selected educational services
83	Social services
84	Noncommercial museums, art galleries, and botanical and zoological gardens
861, 2, 4, 9	Selected membership organizations
89	Miscellaneous services

This series of reports presents data for service establishments of firms subject to Federal income tax and

'Standard Industrial Classification Manual: 1972. For sale by Superintendent of Documents, U.S. Government Printing Office, Washington, D.C. 20402. Stock No. 041-001-00066-6. 1977 Supplement, Stock No. 003-005-00176-0.

(in separate tables) for firms which are exempt from Federal income tax under provisions of section 501 of the Internal Revenue Code. For 1982, only establishments with some payroll during the year are included; for previous census years, all establishments are included. For a more detailed explanation, see appendix A.

Many of the 'kinds of business' or operation included in this report are not commercial in the sense of a 'forprofit' activity; and the terms used to describe commercial business units often are not descriptive of such services. However, in the aggregate measurement of the production and delivery of goods and services in the economy, an attempt is made to maintain as much conformity of measures as practicable. Therefore, while some of the data measures, concepts, or terms (such as 'business,' 'establishment,' and 'firm') are not usually associated with many of the noncommercial and professional activities, it must be recognized that they refer to an economic unit, such as a physical location or legal entity, involved in the production or distribution of goods or rendering of services.

The basic tabulations in this report do not include data for establishments which are auxiliary (primary function is providing a service, such as warehouses) to service establishments within the same organization. Data for auxiliaries are presented for selected industrial classifications in tables included in the United States Summary report issued as part of this series. Data for auxiliaries are presented for more detailed industry breakdowns in a subsequent report issued as part of the 1982 Enterprise Statistics reports.

For the 1982 Census of Service Industries, large- and medium-size firms, plus all firms known to operate more than one establishment, were sent questionnaires to be completed and returned to the Bureau by mail. For most very small firms, data from existing administrative records of other Federal agencies were used instead. These records provided basic information on location, kind of business, receipts, payroll, number of employees, and legal form of organization. In addition, more detailed information for selected kinds of business was obtained on the various questionnaires.

Appendix A gives a more detailed explanation of census coverage and methodology.

#### **CENSUS DISCLOSURE RULES**

In accordance with Federal law governing census reports, no data are published that would disclose the operations of an individual establishment or business. However, the number of establishments in a kind-of-business classification is not considered a disclosure, so this information may be released even though other information is withheld.

#### **GEOGRAPHIC AREAS COVERED**

This report series presents data for the following areas:

- 1. The United States as a whole.
- 2. Each State and the District of Columbia.

- 3. Each standard consolidated statistical area (SCSA) defined by the Office of Management and Budget as of January 1, 1982, meeting the criteria published in the 1975 Standard Metropolitan Statistical Areas manual or Federal Register, January 3, 1980, Vol. 45, No. 2.23 An SCSA is an area used to facilitate the presentation and analysis of data for large concentrations of metropolitan populations. It includes two or more contiguous standard metropolitan statistical areas which have a population of at least 1,000,0004 and which meet specific criteria of urban character and of social and economic integration.
- 4. Each standard metropolitan statistical area (SMSA) defined by the Office of Management and Budget as of January 1, 1982, meeting the criteria published in the 1975 Standard Metropolitan Statistical Areas manual or Federal Register, January 3, 1980, Vol. 45, No. 2.3 An SMSA is an integrated economic and social unit with a population nucleus of at least 50,000 inhabitants.4 Each SMSA consists of one or more counties meeting standards of metropolitan character; in New England, cities and towns rather than counties are the component geographic units.
- 5. The area within the State outside standard metropolitan statistical areas.
- 6. Each county or county equivalent. 5 6
- 7. Each municipality of 2,500 inhabitants or more incorporated as a city, borough, village, or town.4 5
  - For the economic censuses, boroughs and census areas in Alaska, boroughs in New York, and towns in New York and Wisconsin are not included in this category.
- 8. Special economic urban areas (SEUA's), which include townships in New Jersey and Pennsylvania and towns in New England with 10,000 inhabitants or more.4

<sup>2</sup>Standard Metropolitan Statistical Areas, Revised Edition 1975 (for SMSA's prior to January 3, 1980). For sale by Superintendent of Documents, U.S. Government Printing Office, Washington, D.C. 20402 and Federal Register (for SMSA's since January 3, 1980), Vol. 45, No. 2, pages 956-963. Available from Office of Information and Regulatory Affairs, Office of Management and Budget, Washington, D.C. 20503.

<sup>3</sup>On June 30, 1983, the Office of Management and Budget announced newly defined metropolitan statistical areas (MSA's), consolidated metropolitan statistical areas (CMSA's), and primary metropolitan statistical areas (PMSA's) into which previously defined SMSA's and SCSA's were restructured. The 1982 Economic Censuses publications do not present data for the newly defined areas. These areas were defined after 1982 publication plans were almost complete. Inclusion of the newly defined areas would have materially delayed the publication of the 1982 Economic Censuses reports. However, limited 1977 data for the new areas will be published in the 1984 edition of the State and Metropolitan Area Data Book, and limited 1982 data will be published in the 1985 edition.

According to 1980 Census of Population.

Those defined as of January 1, 1982.

#### **DOLLAR VALUES**

All dollar values presented in this report are expressed in current dollars, i.e., 1982 data are expressed in 1982 dollars and 1977 data in 1977 dollars. Consequently, when making comparisons to prior years, users of the data should consider the inflation that has occurred.

#### **RELIABILITY OF DATA**

All data compiled in this report originated from either census questionnaires or administrative records of other Federal agencies and, therefore, are not subject to sampling errors. However, the data are subject to nonsampling errors. Nonsampling errors can be attributed to many sources: inability to identify all cases in the actual universe; definition and classification difficulties; differences in the interpretation of questions; errors in recording or coding the data obtained; and other errors of collection, response, coverage, and estimation for missing or misreported data.

The accuracy of these tabulated data is determined by the joint effects of the various nonsampling errors. No direct measurement of these effects has been obtained except for estimation for missing or misreported data; however, precautionary steps were taken in all phases of the collection, processing, and tabulation of the data in an effort to minimize the effects of nonsampling errors.

The Bureau of the Census obtains on computer tape limited information extracted from administrative records of other Federal agencies. This information is used in conjunction with other information available to the Census Bureau to develop estimates for small employers and other establishments for which responses were not received in time for publication. For an indication of the extent that data included in these reports were obtained from the administrative records of other Federal agencies and from estimation, rather than reports directly from respondents, see appendix E. Also, see appendix A for a more detailed explanation of census coverage and methodology.

#### MICROFICHE AND COMPUTER TAPES

The data in this report series are also available on microfiche and computer tapes. Microfiche reports are sold by the U.S. Government Printing Office. Computer tapes are sold by the Data User Services Division, Customer Services (Tapes), Bureau of the Census, Washington, D.C. 20233.

#### SPECIAL TABULATIONS

Special tabulations of data collected in the 1982 Census of Service Industries may be obtained, depending on availability of time and personnel, on computer tape or in tabular form. The data will be in summary form and subject to the same rules prohibiting disclosure of confidential information (including name, address, kind of business, or other data for individual business establishments or companies) as are the regular publications.

<sup>&</sup>lt;sup>6</sup>See appendix F for Alaska, Louisiana, Maryland, Missouri, Montana, Nevada, Virginia, and District of Columbia county equivalents.

Special tabulations are prepared on a cost basis. A request for a cost estimate, as well as exact specifications on the type and format of the data to be provided, should be directed to the Chief, Business Division, Bureau of the Census, Washington, D.C. 20233.

To discuss a special tabulation before submitting specifications, call 301-763-5282.

#### ABBREVIATIONS AND SYMBOLS

The following abbreviations and symbols are used in this publication:

- \* See kind-of-business descriptions in appendix A for treatment of plant outlets.
- \*\* Data not provided because establishments without payroll are classified only at a broader kind-of-business level by the Internal Revenue Service.
- Represents zero.

- Not available. Data for most establishments without payroll were extracted from information reported by businesses on Internal Revenue Service (IRS) Form 1040, Schedule C. These data could not be published as planned because many businesses were miscoded by IRS into miscellaneous categories rather than being classified in the specific kind of business.
- (D) Withheld to avoid disclosing data for individual companies; data are included in broader kind-of-business totals.
- (IC) Independent city. (NA) Not available.
- (NC) Not comparable.
  (X) Not applicable.
- n.e.c. Not elsewhere classified.
- pt. Part. r Revised.
- SIC Standard Industrial Classification.
- SCSA Standard Consolidated Statistical Area.
  SMSA Standard Metropolitan Statistical Area.

## Users' Guide for Locating Statistics in This Report by Table Number

Information about in tables	Table														
Information shown in tables	1a	1b	2a	2b	За	3b	4a	4b	5a	5b	6	7	8	9	10
GEOGRAPHIC AREAS									,						
The State	X	×	X	×	Х	X							×	X	×
SCSA's in the State							Х	×							
Area of the State not in any SMSA Counties in the State									X	X	¹X		×	X	
Places in the State												1X	2 X		²X
DATA ITEMS <sup>3</sup>				•											
Establishments	X	×		×			×	×	X	Х	Х	Х	×		
Receipts	Х	×	Х				Х	×	Х	X	Х	Х	X		
Expenses		^		Х				^							
Annual payroll	Х	Х	Х	X			Х	X	Х	X	X	Х	X		
First quarter payroll	X	X					×	×	×	Х	×	×	X		
Paid employees for pay period including March 12	×	×					×	l x	×	X	×	Х	l x		
1977 to 1982 comparative statistics															
(receipts, payroll)			X												
1977 to 1982 comparative statistics				×											
(expenses, payroll)				^	X										
Revenue per establishment						Х									
Expenses per establishment						Х									
Receipts per employee					Х										
Revenue per employee						X									
Annual payroll per employee					X	X									
Employees per establishment					X	Х			:						
Counties ranked by volume of															
receipts														X	
Places ranked by volume of															2 X
receipts															-^

<sup>&</sup>lt;sup>1</sup>Includes areas with 300 or more service establishments of firms subject to Federal income tax. <sup>2</sup>Includes places with 2,500 inhabitants or more, according to the 1980 Census of Population.

<sup>&</sup>lt;sup>3</sup>See Explanation of Terms, appendix A.

## Users' Guide for Locating Statistics in the 1982 Census of Service Industries Reports

										~				
	Information shown in reports by kind of business or industry category													
Report and geographic area	Number of estab- lish- ments	Receipts/ Revenue (\$1,000)	Payroll (\$1,000)	Number of employ- ees	Selected ratios	Receipts size and employ- ment size of establish- ments and firms	Concentration ratio of largest firms	Single units and multi- units	Legal form of organi- zation	Selected topics				
GEOGRAPHIC AREA SERIES														
United States	X X X X	× × × ×	x x x x	× × × ×	X X					1				
ESTABLISHMENT AND FIRM SIZE (INCLUDING LEGAL FORM OF ORGANIZATION)	X	X	х	х										
United States	x	x	х	×		х	×	×	x					
CAPITAL EXPENDI- TURES, DEPRECI- ABLE ASSETS, AND OPERATING EXPENSES														
United States		×	×						X	Χŧ				
HOTELS, MOTELS, AND OTHER LODGING PLACES	-													
United States State	X X X	X X X	X X	X X						X10				
MOTION PICTURE INDUSTRY						-								
United States State	X X X	X X X	×	X X						X <sup>1</sup>				
MISCELLANEOUS SUBJECTS														
United States State	X X X	X X X	X X X	X X X						X) X) X)				

#### South Dakota

#### CONTENTS

[Page numbers listed here omit the prefix that appears as part of the number of each page]

Page

Users' Guide for Locating Statistics in This Report by Table Number	VII
TABLES	
<ul> <li>1a, Summary Statistics for Firms Subject to Federal Income Tax for the State: 1982</li> <li>1b. Summary Statistics for Firms Exempt From Federal Income Tax for the State: 1982</li> <li>2a. Comparative Statistics for Firms Subject to Federal Income Tax for the State: 1982 and 1977</li> <li>2b. Comparative Statistics for Firms Exempt From Federal Income Tax for the State: 1982 and 1977 .</li> <li>3a. Selected Ratios for Firms Subject to Federal Income Tax for the State: 1982</li> <li>3b. Selected Ratios for Firms Exempt From Federal Income Tax for the State: 1982</li> <li>4a. Summary Statistics for Firms Subject to Federal Income Tax for Standard Metropolitan Statistical</li> </ul>	5 6 9 9
Areas: 1982	al
5a. Summary Statistics for Firms Subject to Federal Income Tax for the Area Outside Standard Metropolitan Statistical Areas: 1982	
<ul> <li>5b. Summary Statistics for Firms Exempt From Federal Income Tax for the Area Outside Standard Metropolitan Statistical Areas: 1982</li></ul>	
More: 1982	r
8. Summary Statistics for Firms Subject to Federal Income Tax for Counties and for Places With 2,50 Inhabitants or More: 1982	00 21
9. Counties Ranked by Volume of Receipts of Firms Subject to Federal Income Tax: 1982 10. Places With 2,500 Inhabitants or More Ranked by Volume of Receipts of Firms Subject to Federal Income Tax: 1982	
APPENDIXES	
A. General Explanation  B. General Questions  C. Kind-of-Business Titles and Reporting-Form Numbers  D. Standard Metropolitan Statistical Areas  E. Percent of Receipts/Revenue Based on Administrative Records and Estimation for the State: 1982  Geographic Notes	B-1 C-1 D-1
Publication Program	back cover
SERVICE INDUSTRIES—GEOGRAPHIC AREA SERIES CONTENTS	S. DAK1

#### **SUMMARY OF FINDINGS**

#### FIRMS SUBJECT TO FEDERAL INCOME TAX

Data from the 1982 Census of Service Industries show that South Dakota's 3,517 service industries establishments of firms with payroll that were subject to Federal income tax had receipts totaling \$674 million and payroll of \$234 million.

For establishments with payroll, receipts of offices of physicians totaled \$122 million, compared to \$67 million in 1977. Other leading service kinds of business in 1982 were hotels, motor hotels, and motels with receipts of \$78 million; legal services with \$47 million in receipts; and offices of dentists, \$36 million.

Receipts per establishment averaged \$192 thousand in 1982. Medical laboratories averaged \$1.3 million per establishment; photofinishing laboratories, \$1.1 million; nursing and personal care facilities, \$857 thousand; and data processing services, \$451 thousand.

Receipts per employee averaged \$32 thousand in 1982. Medical laboratories had receipts per employee of \$66 thousand, which contrasts sharply with the \$7 thousand per employee average for help supply services.

There were 21,379 paid employees (full- and part-time) working in service industries in the State as of mid-March 1982. Hotels, motor hotels, and motels had 3,347

employees; nursing and personal care facilities, 2,583 employees; and offices of physicians, 2,270.

Minnehaha County led all counties in the State, accounting for 32 percent of the State total for service industries receipts. Sioux Falls had the largest receipts among the places in the State, with 30 percent of the State total.

#### ORGANIZATIONS EXEMPT FROM FEDERAL INCOME TAX

Data from the census show that South Dakota's 746 service industries establishments of firms and other organizations with payroll that were exempt from Federal income tax had revenue totaling \$154 million, expenses of \$145 million, and payroll of \$68 million in 1982.

For establishments in the tax-exempt category, nursing and personal care facilities had revenue of \$43 million. Other leading classifications were civic, social, and fraternal associations with revenue of \$22 million; and individual and family social services, \$11 million.

There were 9,461 paid employees (full- and part-time) working in establishments of organizations exempt from Federal income tax as of mid-March 1982. Nursing and personal care facilities had 3,536 employees; civic, social, and fraternal associations, 1,682; and residential care facilities, 671.

## Table 1a. Summary Statistics for Firms Subject to Federal Income Tax for the State: 1982

(1 or meaning	g or appreviations and symbols, see introductory text. For explanation of		All establishments				Establishments with payroll					
SIC code	Kind of business or operation			Unincor busines opera	ses or					Paid employees		
		Number	Receipts (\$1,000)	Individual proprie- torships (number)	Partner- ships (number)	Number	Receipts (\$1,000)	Annual payroll (\$1,000)	First quarter payroll (\$1,000)	for pay period including March 12 (number)		
	Total	#	Ħ	Ħ	Ħ	3 517	674 358	233 711	<b>55</b> 166	<b>21 37</b> 9		
70	Hotels, motels, and other lodging places	#	Ħ	Ħ	Ħ	327	80 794	19 576	4 179	3 393		
7011 7011 pt. 7011 pt. 7011 pt. 7011 pt. 7011 pt. 7011 pt. 7011 pt.	Hotels, motor hotels, and motels  Hotels, 25 guestrooms or more  Hotels, less than 25 guestrooms  Motels, motor hotels, and tourist courts  Motels, tourist courts  Motor hotels	## ## ## ##	11	†† †† **	†† †† ††	297 42 23 19 255 235 20	78 085 14 005 12 923 1 082 64 080 53 017 11 063	19 159 3 830 3 621 209 15 329 12 539 2 790	4 126 857 820 37 3 269 2 708 561	3 347 663 617 46 2 684 2 187 497		
702, 3, 4 703 702, 4	Other lodging places	# # #	†† †† ††	†† †† ††	†† †† ††	30 23 7	2 709 2 436 273	417 352 65	53 37 16	46 34 12		
72	Personal services	Ħ	Ħ	Ħ	Ħ	540	<b>53 10</b> 9	16 9 <b>3</b> 6	3 854	<b>2 25</b> 9		
721 7215 721 ex. 7215	Laundry, cleaning, and garment services Coin-operated laundries and dry cleaning Other laundry, cleaning, and garment services	†† †† ††	##	## ## ##	## ## ##	119 36 83	14 651 1 973 12 678	4 958 399 4 559	1 133 90 1 043	706 88 618		
7211 7216 Other 721 7212	Power laundries, family and commercial*	**	**	**	**	11 43 29	3 200 4 802 4 676	1 296 1 596 1 667	305 361 377	178 276 164		
7213 7217 7218	cleaners	**	**	••	••	6 3 10 2	95 2 353 941 (D)	33 925 337 (D)	10 208 63 (D)	10 77 47 (D)		
7214, 9	Other laundry, garment services, including diaper*	**	••	•	**	8	(D)	(D)	(D)	(D)		
722	Photographic studios, portrait	#	##	#	#	34	3 415	813	178	77		
723, 4 723 724	Beauty and barber shops  Beauty shops  Barber shops	#     #     #	†† ††	†† ) †† ) ††	†† †† ††	266 249 17	15 313 14 621 692	6 630 6 390 240	1 500 1 429 71	954 920 34		
725 726 729	Shoe repair, shoe shine, and hat-cleaning shops Funeral service and crematories Miscellaneous personal services	##	†† †† ††	†† †† ††	†† †† ††	11 70 40	663 13 965 5 102	184 2 834 1 517	40 623 380	25 247 250		
73	Business services	#	Ħ	Ħ	Ħ	394	74 692	29 545	6 996	<b>2</b> 66 <b>0</b>		
731 7311 7312 7313 7319	Advertising	11	<u>::</u>	**	##	33 22 5 2 4	6 322 3 542 1 965 (D) (D)	2 601 1 566 714 (D) (D)	599 397 127 (D) (D)	193 105 39 (D) (D)		
734 7341 7342 7349	Services to dwellings and other buildings	!! ::	::	::	!! ::	76 3 3 70	6 224 199 371 5 654	2 908 70 119 2 719	668 14 27 627	502 7 11 484		
737 7372 7374 7379	Computer and data processing services Computer programming and other software services Data processing services Computer related services, n.e.c.	11	##	<u>!!</u>	##	31 10 13 8	9 774 1 207 5 867 2 700	4 073 549 2 426 1 098	927 110 608 209	234 39 149 46		
7392 7394	Management, consulting, and public relations servicesEquipment rental and leasing services	#	†† ††	##	†† ††	55 29	9 740 8 660	2 949 1 562	640 378	191 153		
Other 73 732	Other business services Credit reporting, collection agencies	#	<u> </u>	<u>!!</u>	<u>!!</u>	170 27	33 972 3 675	15 452 1 559	3 784 455	1 387 147		
7331 7332 7333 7339	Direct mail advertising services  Blueprinting and photocopying services  Commercial photography, art, and graphics  Stenographic services; and reproduction services, n.e.c.	**	• •	**	**	2 9 5	(D) 2 669 391	(D) 830 161	(D) 198 43	(D) 50 12		
736 7361 7362 7369	Personnel supply services Employment agencies Help supply services Facilities management services	**	••	• •	**	19 12 7	1 803 630 1 173	1 151 253 898	242 69 173	206 34 172		
7391 7397 7393 7395 7399 pt. 7399 pt. 7399 pt. 735, 7396, 7399 pt.	Research and development laboratories Testing laboratories and facilities Detective agencies and protective services Photofinishing laboratories* Sign painting shops Interior designing Telephone answering services Other business services, n.e.c.	00	0 0 0 0 0 0 0 0 0 0 0 0	• • • • • • • • • • • • • • • • • • • •	*** *** *** ***	6 4 22 9 3 3 4 57	1 993 (D) 2 439 9 479 480 (D) (D) 9 032	537 (D) 1 368 5 841 133 (D) (D) 3 015	84 (D) 305 1 440 25 (D) (D) 803	30 (D) 219 365 13 (D) (D) 277		
75	Automotive repair, services, and garages	#	Ħ	Ħ	Ħ	357	60 971	13 <b>25</b> 5	3 090	1 162		
751	Automotive rental and leasing, without drivers	tt	tt i	##	##	27	11 984	1 458	360	146		
752 7523 7525	Automobile parking Parking lots Parking structures	**	<u>!!</u>	<u>;;</u>	<u>††</u>	3 3	(D) (D)	(D) (D)	(D) (D)	(D) (D)		

## Table 1a. Summary Statistics for Firms Subject to Federal Income Tax for the State: 1982—Con.

		All establishments					Establi	shments with	payroll	~
SIC code	Kind of business or operation			Unincor busines opera	ses or					Paid employees
		Number	Receipts (\$1,000)	Individual proprie- torships (number)	Partner- ships (number)	Number	Receipts (\$1,000)	Annual payroll (\$1,000)	First quarter payroll (\$1,000)	for pay period including March 12 (number)
<b>7</b> 5	Automotive repair, services, and garages—Con.									
753 7538	Automotive repair shops	#	#	#	##	299 120	46 345 16 363	11 192 3 504	2 601 851	924 322
7538 pt. 7538 pt.	General automotive repair shops, except diesel	::	!! **	11	11	104	11 386 4 977	2 317 1 187	556 295	249 73
7531	Diesel repair shops Top and body repair shops	#	Ħ	††	tt	104	14 347	3 857	911	323
7534, 5, 9 7534	Other automotive repair shops Tire retreading and repair shops	##	<b>!!</b>	#	##	75   5	15 635 2 520	3 831 481	839 97	279 21
7535 7539 pt.	Paint shopsAuto electrical and fuel system services	**	**	**	**	3 2	(D) (D)	(D) (D)	(D) (D)	(D) (D) 16 53 93 26 50 (D)
7539 pt. 7539 pt.	Radiator repair Glass replacement and repair		**	••		8 14	833 2 836	168 599	43 137	16 53
7539 pt. 7539 pt.	Brake, front end, and wheel alignment	••	**	**	**	16 7 17	3 929 1 490	1 331 343	283 69	93 26
7539 pt. 7539 pt.	Transmission repair shops. Other automotive repair shops, n.e.c.	**	**	**	**	3	2 706 (D)	627 (D)	144 (D)	(D)
754 7542	Automotive services, except repair Car washes	<b>!!</b>	#	11	<b>!!</b>	28 18	(D)	(D) (D)	(D) (D)	(D) (D) 28
7549	Other automotive services	**	**	**	**	10	1 113	277	54	28
76	Miscellaneous repair services	Ħ	Ħ	Ħ	Ħ	161	20 774	<b>5</b> 6 <b>4</b> 9	1 385	519
762 7622	Electrical and electronic repair shopsRadio and TV repair shops	#	##	#	# # #	35 19	5 406 2 093	1 616 487	425 116	135 49
7623, 9 7623	Other electrical and electronic repair shops Refrigeration and air-conditioning repair shops	#		#		16 6	3 313 694	1 129 187	309 37	86 16
7629	Electrical and electronic repair shops, n.e.c.	**	**	**	**	10	2 619	942	272	70
764	Reupholstery and furniture repair	## <u> </u>	#	††	††	13	650	187	43	28
763, 9 763	Other repair shops and related servicesWatch, clock, and jewelry repair	# #	#	# #	##	113	14 718   (D)	3 846 (D) (D)	917 (D)	356 (D)
769 7692	Miscellaneous repair and related services Welding repair	**	**	**	**	110 42	(D) 3 874	1 285	(D) 290	(D) (D) 103
7694 7699	Armature rewinding shops Repair shops and related services, n.e.c	**	**	**	**	6 62	1 216 (D)	266 (D)	90 (D)	34 (D)
<b>78, 7</b> 9	Amusement and recreation services, including motion pictures	Ħ	Ħ	Ħ	Ħ	295	47 335	10 555	2 201	1 849
781, 2	Motion picture production, distribution, and services	++	tt	††	##	3	115	40	10	6
783 7832 7833	Motion picture theaters	!!	#	##	#	67 48 19	8 943 8 070 873	1 629 1 445 184	372 354 18	517 499 18
792 7922	Producers, orchestras, and entertainers Theatrical producers (except motion picture) and miscellaneous	##	Ħ	##	††	8	1 038	277	39	39
7929	Bands, orchestras, actors, and other entertainers and	**	**	**	**	4	(D)	(D)	(D)	(D)
700	entertainment groups	**	••	**	••	4	(D)	(D)	(D)	(D)
793 7932 7933	Bowling alleys and billiards and pool establishments  Billiard and pool establishments  Bowling alleys  Bowling alleys	#	# # #	##	# #	66 9 57	9 507 593 8 914	2 466 124 2 342	663 27 636	554 20 534
79 ex. 792, 3	Commercial sports and other amusement and recreation services _	††	tt	††	tt	151	27 732	6 143	1 117	733
794 7941 7948	Commercial sports Professional sports clubs, managers, promoters	#	#	##	# # # # # # # # # # # # # # # # # # #	11	5 532	1 379	107	45
79 ex. 792,	Racing, including track operation  Other amusement and recreation services	π #	#	π tt	π #	11	5 532 22 200	1 379 4 764	107 1 010	45 688
3, 4 791	Dance halls, studios, and schools	**	**	••	**	7	(D)			
7992 7993	Public golf coursesCoin-operated amusement device operators	**	**	**	**	2 24	(D) 5 622	(D) (D) 1 231	(D) (D) 300	(D) (D) 124
7996 7997	Amusement parks Membership sports and recreation clubs	**	**	**	**	4 29	1 966 3 877	373 1 051	41 199	31 139
7999 7999 pt.	Amusement and recreation services, n.e.c Concession operators of amusement devices, rides	**	**	**	**	74 3	10 335	2 031	459	374
7999 pt. 7999 pt.	Carnivals, circuses, and fairs Other commercial recreation and amusements	**	**	**	**	2 69	(D) (D) 8 850	(D) (D) 1 714	(D) (D) 359	(D) (D) 275
80, ex. 806	Health services, except hospitals	#	Ħ	#	#	796	231 602	101 758	24 406	6 758
801	Offices of physicians	††	#	#		289	121 977	59 034	14 502	2 270
802 803 8041	Offices of dentists	# # # # # # # # # # # # # # # # # # #	††	#	#	250	35 571 1 662	11 389 722	2 575 176	982 45
8042	Offices of chiropractorsOffices of optometrists	# H	#	# # #	#	61 69	5 121 8 088	1 422 1 887	272 453	143 201
805	Nursing and personal care facilities	#	tt	tt	##	41	35 142	17 391	4 183	2 583
8049, 807, 8, 9	Other health services	#	#	tt	††	77	24 041	9 913	2 245	534
807 8071	Medical and dental laboratories	# #	#	##	#	30 10	16 118 13 120	6 840 5 630	1 553 1 262	305 200
8072 8049, 808, 9	Other health services, n.e.c.	#	# # #	#	##	20 47	2 998 7 923	1 210 3 073	291 692	105 229
81	Legal services	<sub>#</sub>	#	Ħ	#	347	47 139	12 389	2 970	953
S DAK		- 11						DADI 110		

## Table 1a. Summary Statistics for Firms Subject to Federal Income Tax for the State: 1982—Con.

[For meaning of abbreviations and symbols, see introductory text. For explanation of terms and comparability of 1977 and 1982 censuses, see appendix A]

			All establis	shments		Establishments with payroll								
SIC code	Kind of business or operation			Unincor busines opera	ses or					Paid employees				
			Receipts (\$1,000)	Individual proprie- torships (number)	Partner- ships (number)	Number	Receipts (\$1,000)	Annual payroll (\$1,000)	First quarter payroll (\$1,000)	for pay period including March 12 (number)				
823, 4, 9	Selected educational services	Ħ	Ħ	#	#	16	<b>2 9</b> 3 <b>7</b>	1 203	2 <b>72</b>	92				
823 824 829	Libraries and information centers	**	**	**	**	2 4 10	(D) (D) 849	(D) (D) 257	(D) (D) 44	(D) (D) 20				
891	Engineering, architectural, and surveying services	Ħ	Ħ	Ħ	Ħ	83	20 746	9 967	2 463	523				
891 pt. 891 pt. 891 pt.	Architectural services Engineering services Surveying services	**	**	• •	**	23 45 15	6 045 12 554 2 <b>1</b> 47	2 397 6 598 972	514 1 744 205	126 335 62				
893	Accounting, auditing, and bookkeeping services	Ħ	Ħ	Ħ	Ħ	132	26 470	9 <b>530</b>	2 543	693				
83, 892, 9	Social and other services	Ħ	Ħ	Ħ	Ħ	69	<b>7 78</b> 9	3 348	807	518				
83 835 832, 3, 6, 9 892, 9	Social services	**	**	**	**	62 38 24 7	7 199 1 377 5 822 590	3 185 652 2 533 163	768 170 598 39	506 201 305 12				

#### Table 1b. Summary Statistics for Firms Exempt From Federal Income Tax for the State: 1982

[Includes only establishments with payroll. For meaning of abbreviations and symbols, see introductory text. For explanation of terms and comparability of 1977 and 1982 censuses, see appendix A]

SIC code	Kind of business or operation	Establishments (number)	Revenue (\$1,000)	Annual payroll (\$1,000)	First quarter payroll (\$1,000)	Paid employees for pay period including March 12 (number)
	Total	746	154 247	68 284	16 100	9 461
7011 pt., 7032, 704	Hotels, camps, and membership lodging	18	1 216	480	121	149
7011 pt. 7032 704	HotelsSporting and recreational campsOrganization hotels and lodging houses, on membership basis	5 13	(D) (D)	(D) (D)	(D) (D)	(D) (D)
7391, 2, 7	Research, testing, and consulting services	2	(D)	(D)	(D)	(D)
7391 7392 7397	Research and development laboratories Management, consulting, and public relations services Testing laboratories and facilities	2	(D)	(D)	(D)	(D)
7 <b>92</b> , 7997, 7999 pt., <b>84</b>	Selected amusement, recreation, and related services	57	<b>10 8</b> 95	3 254	531	427
792	Producers, orchestras, and entertainers	6	(D)	(D)	(D)	(D)
7922	Theatrical producers (except motion picture) and miscellaneous theatrical services	4	293	78	6	18
7929	Bands, orchestras, actors, and other entertainers and entertainment groups	2	(D)	(D)	(D)	(D)
7999 pt., 84	Museums, art galleries, and botanical and zoological gardens	15	1 764	511	96	74
7999 pt.	Commercial museums, art galleries, and botanical and zoological gardens	5	883	196	28	25
84	Noncommercial museums, art galleries, and botanical and zoological gardens	10		315	68	49
8411 8421	Noncommercial museums and art galleries Noncommercial arboreta, botanical and zoological gardens	9	881 (D) (D)	(D) (D)	(D) (D)	(D) (D)
7997 7999 pt.	Membership sports and recreation clubs	34 2	6 747 (D)	2 276 (D)	350 (D)	241 (D)
805, 8, 9	Selected health services	83	52 999	29 879	7 163	3 970
805 8051 8059 808 809	Nursing and personal care facilities Skilled nursing care facilities. Nursing and personal care facilities, n.e.c. Outpatient care facilities Health and allied services, n.e.c.	49 24 25 30 4	43 042 27 033 16 009 9 002 955	24 712 15 608 9 104 4 720 447	5 988 3 738 2 250 1 070 105	3 536 2 167 1 369 396 38
81	Legal aid societies and similar legal services	10	1 439	807	188	51
823, 4, 9	Selected educational services	10	1 254	451	111	45
823 824 8241, 9	Libraries and information centersCorrespondence schools and vocational schoolsCorrespondence and vocational schools, except vocational high	2	(D) (D)	(D) (D)	(D) (D)	(D) (D)
8243, 4	schools, n.e.c.  Data processing, business, and secretanal schools	1	(D)	(D)	(D)	(D)
829	Schools and educational services, n.e.c.	7	(D)	(D)	(D)	(D)

## Table 1b. Summary Statistics for Firms Exempt From Federal Income Tax for the State: 1982—Con.

[Includes only establishments with payroll. For meaning of abbreviations and symbols, see introductory text. For explanation of terms and comparability of 1977 and 1982 censuses, see appendix A]

SIC code	Kind of business or operation	Establishments (number)	Revenue (\$1,000)	Annual payroll (\$1,000)	First quarter payroll (\$1,000)	Paid employees for pay period including March 12 (number)
83	Social services	232	40 712	19 186	4 551	2 580
835 832, 3, 6, 9 832 833 836 839	Child day care services Other social services Individual and family social services Job training and vocational rehabilitation services Residential care Social services, n.e.c.	44 188 86 14 42 46	1 800 38 912 11 228 6 806 9 688 11 190	1 184 18 002 5 200 3 840 5 087 3 875	297 4 254 1 274 869 1 231 880	239 2 341 629 625 671 416
861, 2, 4, 9	Selected membership organizations	329	45 027	13 9 <b>2</b> 6	3 359	2 205
861 864 862, 9 862 869	Business associations Civic, social, and fraternal associations Other membership organizations Professional membership organizations Membership organizations, n.e.c.	62 202 65 32 33	7 113 22 011 15 903 5 011 10 892	2 425 7 534 3 967 2 168 1 799	630 1 771 958 507 451	201 1 682 322 119 203
892	Noncommercial educational, scientific, and research organizations	5	(D)	(D)	(D)	(D)

## Table 2a. Comparative Statistics for Firms Subject to Federal Income Tax for the State: 1982 and 1977

			Α	II establishmen	ts			Est	ablishments	s with payroll		
					Receipts			Receipts		An	nual payroll	
SIC code	ode Kind of business or operation		1977 (number)	1982 (\$1,000)	1977 (\$1,000)	Percent change 1977 to 1982	1982 (\$1,000)	1977 (\$1,000)	Percent change 1977 to 1982	1982 (\$1,000)	1977 (\$1,000)	Percent change 1977 to 1982
	Total	Ħ	8 843	Ħ	(D)	(NA)	674 358	(D)	(D)	233 711	(D)	(D)
70	Hotels, motels, and other lodging places	#	664	#	<b>5</b> 8 3 <b>1</b> 9	(NA)	80 794	<b>5</b> 3 85 <b>0</b>	50.0	19 576	12 215	60.3
7011 7011 pt. 7011 pt. 7011 pt. 7011 pt. 7011 pt. 7011 pt.	Hotels, motor hotels, and motels	##	463 88 ** 375	##	53 020 7 731 ** 45 289 **	(NA) (NA) ** (NA)	78 085 14 005 12 923 1 082 64 080 53 017 11 063	50 826 7 433 6 752 681 43 393 37 102 6 291	53.6 88.4 91.4 58.9 47.7 42.9 75.9	19 159 3 830 3 621 209 15 329 12 539 2 790	11 751 1 950 1 834 116 9 801 8 564 1 237	63.0 96.4 97.4 80.2 56.4 46.4 125.5
702, 3, 4 703 702, 4	Other lodging places Trailering parks and camps Rooming, boarding, and membership	#	(NC) 166	##	(NC) 4 653	(X) (NA)	2 709 2 436	(NC) 2 609	(X) -6.6	417 352	(NC) 355	(X) 9
	lodging	#	(NC)	##	(NC)	(X)	273	(NC)	(X)	65	(NC)	(X)
72	Personal services	#	2 137	Ħ	45 674	(NA)	<b>5</b> 3 <b>10</b> 9	34 644	53.3	16 936	11 398	48.6
721 7215	Laundry, cleaning, and garment services Coin-operated laundries and dry	††	256	tt	12 706	(NA)	14 651	10 939	33.9	4 958	3 935	26.0
721 ex.	cleaningOther laundry, cleaning, and garment	††	126	tt	2 565	(NA)	1 973	1 432	37.8	399	262	52.3
7215 7211	services	#	130	##   **	10 141	(NA)	12 678	9 507	33.4	4 559	3 673	24.1
7216 Other 721	commercial* Dry-cleaning plants, except rug cleaning* Laundry and cleaning services, n.e.c.*	**	**	**	**	**	3 200 4 802 4 676	2 530 3 747 3 230	26.5 28.2 44.8	1 296 1 596 1 667	1 115 1 394 1 164	16.2 14.5 43.2
7212	Garment pressing and agents for laundries and dry cleaners	**	**	**	**	**	95	(D)	(D)	33	(D)	(D)
7213 7217 7218	Linen supply* Carpet and upholstery cleaning Industrial launderers*	**	**	** **	**	**	2 353 941 (D)	1 861 (D) (D)	26.4 (D) (D)	925 337 (D)	658 (D) (D)	40.6 (D) (D)
7214, 9	Other laundry, garment services, including diaper*	**	**	**	**	**	(D)	(D)	(D)	(D)	(D)	(D)
722	Photographic studios, portrait	tt	102	11	3 947	(NA)	3 415	3 082	10.8	813	560	45.2
723, 4 723 724	Beauty and barber shops Beauty shops Barber shops	#	1 042 786 256	##	14 918 12 246 2 672	(NA) (NA) (NA)	15 313 14 621 692	9 878 9 167 711	55.0 59.5 -2.7	6 630 6 390 240	4 644 4 398 246	42.8 45.3 -2.4
725 726 729	Shoe repair, shoe shine, and hat-cleaning shops	   # #	35 79 623	†† †† ††	1 122 9 429 3 552	(NA) (NA) (NA)	663 13 965 5 102	921 8 507 1 317	-28.0 64.2 287.4	184 2 834 1 517	157 1 782 320	17.2 59.0 374.1

## Table 2a. Comparative Statistics for Firms Subject to Federal Income Tax for the State: 1982 and 1977—Con.

		All establishments						Esta	ablishment	ts with payroll		
					Receipts			Receipts		An	nual payroll	
SIC code	Kind of business or operation	1982 (number)	1977 (number)	1982 (\$1,000)	1977 (\$1,000)	Percent change 1977 to 1982	1982 (\$1,000)	1977 (\$1,000)	Percent change 1977 to 1982	1982 (\$1,000)	1977 (\$1,000)	Percent change 1977 to 1982
73	Buainess aervices	Ħ	787	Ħ	42 250	(NA)	74 692	36 574	104.2	29 545	13 958	111.7
731 7311 7312 7313	AdvertIsing	:: ::	70 **	†† **	4 799	(NA)	6 322 3 542 1 965 (D)	4 216 2 067 (D) (D)	50.0 71.4 (D) (D)	2 601 1 566 714 (D) (D)	1 341 781 (D) (D) (D)	94.0 100.5 (D) (D)
7319 734 7341 7342	Services to dwellings and other buildings	##	205	##	4 058	(NA)	6 224 199 371	3 197 (D) (D)	94.7 (D) (D)	2 908 70 119	1 496 (D)	94.4 (D) (D)
7349	Cleaning and maintenance services,	**	**	**	**	**	5 654	3 051	85.3	2 719	1 444	88.3
737 7372	Computer and data processing services Computer programming and other _software services	†† ::	10	## <b>::</b>	'3 334	(NA)	9 774 1 207	(D) (D)	(D)	4 073 549	(D)	(D)
7374 7379	Data processing servicesComputer related services, n.e.c.	**	**	**	**	**	5 867 2 700	'3 162	85.5 (X)	2 426 1 098	r1 194	103.2 (X)
7392 7394	Management, consulting, and public relations services Equipment rental and leasing services	#	211 64	##	'5 655 3 862	(NA) (NA)	9 740 8 660	'3 925 3 218	148.2 169.1	2 949 1 562	790 647	273.3 141.4
Other 73 732	Other business services Credit reporting, collection agencies Direct mail advertising services	##	227	##	20 542	(NA)	33 972 3 675	(D) 2 143	(D) 71.5	15 452 1 559	(D) 939	(D) 66.0
7331 7332 7333	Blueprinting and photocopying services Commercial photography, art, and	••	**	**	**	**	(D)	(D)	(D)	(D)	(D)	(D)
7339	graphicsStenographic services; and reproduction services, n.e.c		**	**	**	**	2 669	(D) (D)	(D) (D)	830 161	(D)	(D) (D)
736 7361 7362 7369	Personnel supply services	**	**	**	**	**	1 803 630 1 173	(D) 664 605 (D)	(D) -5.1 93.9 (D)	1 151 253 898	(D) 348 440 (D)	(D) -27.3 104.1 (D)
7391 7397 7393	Research and development laboratories _ Testing laboratories and facilities Detective agencies and protective	**	**	**	**	**	1 993 (D)	(D) 299	000	537 (D)	(D) 155	(D) (D)
7395 7399 pt. 7399 pt. 7399 pt.	services	**	**	**	**	**	2 439 9 479 480 (D) (D)	(D) 5 964 116 (D) 283	(D) 58.9 313.8 (D) (D)	1 368 5 841 133 (D) (D)	(D) 3 436 47 (D) 157	(D) 70.0 183.0 (D) (D)
735, 7396, 7399 pt.	Other business services, n.e.c.	**	**	**	**	**	9 032	4 522	99.7	3 015	1 389	117.1
75 751	Automotive repair, servicea, and garages	#	781	#	48 798	(NA)	60 971	39 558	54.1	13 255	8 667	5 <b>2.9</b>
,	drivers	††	29	##	6 926	(NA)	11 984	6 641	80.5	1 458	878	66.1
752 7523 7525	Automobile parking Parking lots Parking structures	##	2 **	##	(D)	(NA)	(D) (D)	(D) (D)	. OO	(D) (D)	(D) (D)	(D) -
753 7538 7538 pt.	Automotive repair shops General automotive repair shops General automotive repair shops, except diesel	#	678 391	#	39 629 18 098	(NA) (NA)	46 345 16 363 11 386	31 405 12 414 8 971	47.6 31.8 26.9	11 192 3 504 2 317	7 404 2 418 1 736	51.2 44.9 33.5
7538 pt. 7531	Diesel repair shops	#	189	##	12 413	(NA)	4 977 14 347	3 443 10 497	44.6 36.7	1 187 3 857	682 2 790	74.0 38.2
7534, 5, 9 7534 7535 7539 pt.	Other automotive repair shops Tire retreading and repair shops Paint shops Auto electrical and fuel system	#	98	#	9 118	(NA)	15 635 2 520 (D)	8 494 (D) (D)	84.1 (D) (D)	3 831 481 (D)	2 196 (D) (D)	74.5 (D) (D)
7539 pt. 7539 pt. 7539 pt.	services Radiator repair Glass replacement and repair Brake, front end, and wheel alignment	**	**	**	**	**	(D) 833 2 836 3 929	(D) 434 2 420 2 488	(D) 91.9 17.2 57.9	(D) 168 599 1 331	(D) 98 531 788	(D) 71.4 12.8 68.9
7539 pt. 7539 pt. 7539 pt.	Exhaust system services (muffler shops) Transmission repair shops Other automotive repair shops, n.e.c	**	**	**	**	**	1 490 2 706 (D)	(D) 1 524 (D)	(D) 77.6 (D)	343 627 (D)	(D) 342 (D)	(D) 83.3 (D)
754 7542 7549	Automotive services, except repair Car washes Other automotive services	†† **	72 ** **	##	(D)	(NA)	(D) (D) 1 113	(D) 705 (D)	000	(D) (D) 277	(D) 194 (D)	(D) (D) (D)
76	Miscellaneous repair services	Ħ	785	Ħ	22 653	(NA)	20 774	14 906	<b>3</b> 9. <b>4</b>	5 649	4 075	<b>38.</b> 6
762 7622 7823, 9	Electrical and electronic repair shops Radio and TV repair shops Other electrical and electronic repair shops	#	219 152 67	##	7 322 4 618 2 704	(NA) (NA)	5 406 2 093 3 313	4 898 2 857 2 041	10.4 -26.8 62.3	1 616 487 1 129	1 395 616 709	15.8 -21.0 59.2
7623 7829	shops Refrigeration and air-conditioning repair shops	**	**	**	2 704	(NA)	694	<sup>2</sup> 041	24.8	187	'150	24.7
	Electrical and electronic repair shops, n.e.c.	**	**	**	**	**	2 619	1 394	87.9	942	559	68.5
764	Reupholstery and furniture repair		100	##	1 039	l (NA)	650	487	33.5	187	120	55.8

## Table 2a. Comparative Statistics for Firms Subject to Federal Income Tax for the State: 1982 and 1977—Con.

763, 9 763 769 7692 7694 7699 78, 79 Amuse Includ 781, 2 Motio	kind of business or operation  laneous repair services—Con.  In repair shops and related services—atch, clock, and jewelry repair—scellaneous repair and related ervices—welding repair—Armature rewinding shops—Armature rewinding shops—Armature services, n.e.c.—ement and recreation services, n.e.c.—ement and recreation services, on picture production, distribution, and vices————————————————————————————————————	1982 (number)	1977 (number) 466	1982 (\$1,000)	1977 (\$1,000)	Percent change 1977 to 1982	1982 (\$1,000)	1977 (\$1,000)	Percent change 1977 to 1982	1982 (\$1,000)	1977 (\$1,000)	Percent change 1977 to 1982
76 Miscell 763, 9 Othe 763 Wa 769 Misse 7692 V 7694 7699 F  78, 79 Amuse Includ 781, 2 Motio	Janeous repair services—Con.  or repair shops and related services — atch, clock, and jewelry repair — scellaneous repair and related ervices — Welding repair — Armature rewinding shops — Repair shops and related services, n.e.c. — ement and recreation services, aling motion pictures — on picture production, distribution, and vices —	(number)	466	(\$1,000)	(\$1,000) 14 292	change 1977 to 1982			change 1977 to			change 1977 to
763, 9 769 7692 7694 7699 78, 79 Amuse Includ 781, 2 Mothod Walk Walk Walk Amuse Includ Motion Motio	r repair shops and related services	**	**	**	**	(NA)						1002
763 Wa 769 Mis 7692 7694 7699 F  78, 79 Amuse Includ 781, 2 Motio	atch, clock, and jewelry repairscellaneous repair and related ervices	**	**	**	**	(ALA)					_	
7692 7694 7699 F 78, 79 Amuse Includ 781, 2 Motio	Welding repair Armature rewinding shops Repair shops and related services, n.e.c  ment and recreation services, ding motion pictures on picture production, distribution, and vices	••	::	**		(NA)	14 718 (D)	9 521 (D)	54.6 (D)	3 846 (D)	2 560 (D)	50.2 (D)
7699 F 78, 79 Amuse Includ 781, 2 Motio	Repair shops and related services, n.e.c.  ment and recreation services, ding motion pictures  on picture production, distribution, and vices	**			••	**	(D) 3 874	(D) 3 514	(D) 10.2	(D) 1 285	(D) 946	(D) 35.8
781, 2 Motio	ding motion pictureson picture production, distribution, and vices	Ħ		**	**	••	1 216 (D)	1 015 (D)	19.8 (D)	266 (D)	255 (D)	4.3 (D)
	vices		704	Ħ	38 851	(NA)	47 335	34 399	37.6	10 555	7 560	39.6
serv	on picture theaters	tt	7	tt	223	(NA)	115	150	-23.3	40	25	60.0
7832 Mo	otion picture theaters, except drive-in ive-in motion picture theaters	#	91	#	7 861	(NA)	8 943 8 070 873	7 664 6 343 1 321	16.7 27.2 -33.9	1 629 1 445 184	1 526 1 288 238	6.7 12.2 -22.7
7922 The	ucers, orchestras, and entertainers eatrical producers (except motion icture) and miscellaneous theatrical	#	239	##	1 972	(NA)	1 038	224	363.4	277	55	403.6
7929 Ba	ervices nds, orchestras, actors, and other ntertainers and entertainment groups	**	**	**	**	**	(D) (D)	(D) (D)	(D) (D)	(D) (D)	(D) (D)	(D) (D)
7932 esta Bill	ing alleys and billiards and pool ablishmentsliard and pool establishments wing alleys	## ## ##	100 27 73	##	6 858 746 6 112	(NA) (NA) (NA)	9 507 593 8 914	6 198 494 5 704	53.4 20.0 56.3	2 466 124 2 342	1 537 122 1 415	60.4 1.6 6 <b>5.5</b>
3 and 794 Co	mercial sports and other amusement recreation services	#	267	#	21 937	(NA) (NA)	27 732 5 532	20 163 5 283	37. <b>5</b> 4.7	6 143 1 379	4 417 1 139	39.1 21.1
	promotersRacing, including track operation	#	**	## ##	**	(NA) (NA)	5 <b>5</b> 32	(D) (D)	(0)	1 379	(D) (D)	(D) (D)
	her amusement and recreation ervices	#	**	#	**	(NA)	22 200	14 880	49.2	4 764	3 278	45.3
791 E 7992 F 7993 C	Dance halls, studios, and schools Public golf courses Coin-operated amusement device	**	**	**	::	**	(D) (D)	(D) (D)	(D)	(D) (D)	00 (	(0)
7996 / 7997 N	operatorsAmusement parks	**	••	••	**	**	5 622 1 966 3 877	(D) '1 317 1 870	(D) 49.3 107.3	1 231 373 1 051	(D) '253 680	(D) 47.4 54.6
7999	Amusement and recreation services, n.e.c.	••		**			10 335	8 442	22.4	2 031	1 576	28.9
7999 pt.	Concession operators of amusement devices, rides	::	::	**	::	**	(D) (D)	1 243	(D)	(D) (D)	252	(D) (D)
7999 pt. 7999 pt.	Carnivals, circuses, and fairs Other commercial recreation and amusements	**	**	**	**	••	8 850	1 903 5 296	(D) 67.1	1 714	236 1 088	57.5
	services, except hospitals	Ħ	930	Ħ	(D)	(NA)	231 602	(D)	(D)	101 758	(D)	(D)
802 Office 803 Office 8041 Office	es of physicians es of dentists es of osteopathic physicians es of chiropractors es of optometrists	# #	287 234 7 80 64	# # # #	68 646 20 983 856 4 261 6 442	(NA) (NA) (NA) (NA) (NA)	121 977 35 571 1 662 5 121 8 088	66 614 20 143 856 3 407 6 098	83.1 76.6 94.2 50.3 32.6	59 034 11 389 722 1 422 1 887	25 576 5 198 424 846 862	130.8 119.1 70.3 68.1 118.9
	ing and personal care facilities	++	139	††	18 496	(NA)	35 142	17 879	96.6	17 391	8 904	95.3
8049, 807, Other	r health services	Ħ	119	Ħ	(D)	(NA)	24 041	(D)	(D)	9 913	(D)	(D)
807 Me 8071 N 8072 U 8049, 808, Ott	edical and dental laboratories Medical laboratories Dental laboratories her health services, n.e.c	# # # #	36 10 26 83	## ## ##	(D) (D) 2 208 (D)	(NA) (NA) (NA) (NA)	16 118 13 120 2 998 7 923	6 099 3 994 2 105 (D)	164.3 228.5 42.4 (D)	6 840 5 630 1 210 3 073	2 867 2 026 841 (D)	138.6 177.9 43.9 (D)
9 81 Legal s	services	#	440	Ħ	3 <b>2 088</b>	(NA)	47 139	28 977	62.7	12 389	5 461	<b>126.</b> 9
	ed educational services	#	225	#	2 954	(NA)	2 937	1 948	50.8	1 203	660	<b>82.</b> 3
824 Corre	nes and information centers espondence schools and vocational ools	••	**	**	**	**	(D) (D)	1 429	(X)	(D)	- 517	(X) (D)
829 Scho	ools and educational services, n.e.c	**	**	**	**	**	849	519	(D) 63.6	257	143	(D) 79.7
servic	ering, architectural, and surveying	#	137	Ħ	18 034	(NA)	20 746	17 437	19.0	9 967	'8 102	23.0
891 pt. Engir 891 pt. Surve	itectural services neering services eying services	**	**	**	::	**	6 045 12 554 2 147	6 411 9 642 '1 384	-5.7 30.2 55.1	2 397 6 598 972	2 832 4 628 642	-15.4 42.6 51.4
893 Accour	nting, auditing, and bookkeeping	#	297	Ħ	13 625	(NA)	26 470	12 350	114.3	9 530	5 008	<b>90</b> .3
	and other services	#	956	#	13 385	(NA)	<b>7 78</b> 9	3 113	150.2	3 348	1 396	139.8
835 832, 3, 6, 9 Otl	al services	**	**	**	::	**	7 199 1 377 5 822 590	(D) 482 (D) (D)	(D) 185.7 (D) (D)	3 185 652 2 533 163	(D) 212 (D) (D)	(D) 207.5 (D) (D)

#### Table 2b. Comparative Statistics for Firms Exempt From Federal Income Tax for the State: 1982 and 1977

[Includes only establishments with payroll. For meaning of abbreviations and symbols, see introductory text. For explanation of terms and comparability of 1977 and 1982 censuses, see appendix A]

		Establis	hments		Expenses			Annual payroll	
SIC code	Kind of business or operation	1982 (number)	1977 (number)	1982 (\$1,000)	1977 (\$1,000)	Percent change 1977 to 1982	1982 (\$1,000)	1977 (\$1,000)	Percent change 1977 to 1982
	Total	746	(NC)	144 654	(NC)	(X)	68 284	(NC)	(X)
7011 pt., 7032, 704	Hotels, camps, and membership lodging	18	(NC)	1 674	(NC)	(X)	480	(NC)	(X)
7391, 2, 7	Research, testing, and consulting services	2	(NC)	(D)	(NC)	(X)	(D)	(NC)	(X)
792, 7997, 799 <b>9</b> pt., 84	Selected amusement, recreation, and related services	57	(NC)	10 114	(NC)	(X)	3 254	(NC)	(X)
805, 8, 9	Selected health services	83	89	51 122	<b>26</b> 689	91.5	29 879	15 311	95.1
805 808 809	Nursing and personal care facilities Outpatient care facilities Health and allied services, n.e.c	49 30 4	56 24 9	41 575 8 649 898	21 503 4 230 956	93.3 104.5 -6.1	24 712 4 720 447	12 397 2 548 366	99.3 85.2 22.1
81	Legal aid societies and similar legal services	10	5	1 184	(D)	(D)	807	(D)	(D)
823, 4, 9	Selected educational services	10	8	9 <b>7</b> 5	(D)	(D)	451	(D)	(D)
83	Social services	232	193	36 719	21 183	<b>7</b> 3.3	19 186	11 514	6 <b>6.6</b>
835 832, 3, 6, 9	Child day care servicesOther social services	44 188	26 167	1 871 34 848	892 20 291	109.8 71.7	1 184 18 002	565 10 949	109.6 64.4
861, 2, 4, 9	Selected membership organizations	3 <b>2</b> 9	314	42 188	23 725	<b>77</b> .8	13 9 <b>2</b> 6	8 171	70.4
861 864 862, 9	Business associations Civic, social, and fraternal associations Other membership organizations	62 202 65	66 189 59	6 815 25 257 10 116	4 098 13 918 5 709	66.3 81.5 77.2	2 425 7 534 <b>3</b> 967	1 535 4 650 1 986	58.0 62.0 99.7
892	Noncommercial educational, scientific, and research organizations	5	2	(D)	(D)	(D)	(D)	(D)	(D)

#### Table 3a. Selected Ratios for Firms Subject to Federal Income Tax for the State: 1982

[For meaning of abbreviations and symbols, see introductory text. For explanation of terms and comparability of 1977 and 1982 censuses, see appendix A]

				Establishment	with payroll		
SIC code	Kind of business or operation	All	Rece	eipts			Establishments
	The state of the s	establishments— Receipts per establishment (dollars)	Per establishment (dollars)	Per employee <sup>1</sup> (dollars)	Annual payroll per employee <sup>1</sup> (dollars)	Employees per establishment <sup>1</sup> (number)	without payroll— Receipts per establishment (dollars)
	Total	Ħ	191 742	31 543	10 932	6	Ħ
70	Hotels, motels, and other lodging places	Ħ	247 076	23 812	5 <b>770</b>	10	Ħ
7011 7011 pt. 7011 pt. 7011 pt. 7011 pt. 7011 pt. 7011 pt. 7011 pt.	Hotels, motor hotels, and motels  Hotels  Hotels, 25 guestrooms or more  Hotels, less than 25 guestrooms  Motels, motor hotels, and tourist courts  Motels, tourist courts  Motor hotels	#	262 912 333 452 561 870 56 947 251 294 225 604 553 150	23 330 21 124 20 945 23 522 23 875 24 242 22 260	5 724 5 777 5 869 4 543 5 711 5 733 5 614	11 16 27 2 11 9 25	# #
702, 3, 4 703 702, 4	Other lodging places	# #	90 300 105 913 39 000	58 891 71 647 22 750	9 065 10 353 5 417	2 1 2	# #
72	Personal services	Ħ	98 350	23 510	7 497	4	Ħ
721 7215 721 ex. 7215	Laundry, cleaning, and garment services	#	123 118 54 806 152 747	20 752 22 420 20 515	7 023 4 534 7 377	6 2 7	#
7211 7216 Other 721 7212 7213 7217 7218 7214, 9	Power laundries, family and commercial*  Dry-cleaning plants, except rug cleaning*  Laundry and cleaning services, n.e.c.*  Garment pressing and agents for laundries and dry cleaners  Linen supply*  Carpet and upholstery cleaning  Industrial launderers*  Other laundry, garment services, including diaper*	** ** ** ** **	290 909 111 674 161 241 15 833 784 333 94 100 (D) (D)	17 978 17 399 28 512 9 500 30 558 20 021 (D) (D)	7 281 5 783 10 165 3 300 12 013 7 170 (D) (D)	16 6 6 2 26 5 (D)	** ** ** ** ** **
722	Photographic studios, portrait	++	100 441	44 351	10 558	2	Ħ
723, 4 723 724	Beauty and barber shops Beauty shops Barber shops	#	57 568 58 719 40 706	16 051 15 892 20 353	6 950 6 946 7 059	4 4 2	#
725 726 729	Shoe repair, shoe shine, and hat-cleaning shops Funeral service and crematories Miscellaneous personal services	1 11	60 273 199 500 127 550	26 520 56 538 20 408	7 360 11 474 6 068	2 4 6	#

See footnotes at end of table.

#### Table 3a. Selected Ratios for Firms Subject to Federal Income Tax for the State: 1982—Con.

[For meaning of abbreviations and symbols, see introductory text. For explanation of terms and comparability of 1977 and 1982 censuses, see appendix A]

SIC code	Kind of business or operation	All	Rece	eipts			Establishments
Sio code	Kind of business of operation	establishments— Receipts per establishment (dollars)	Per establishment (dollars)	Per employee¹ (dollars)	Annual payroll per employee <sup>1</sup> (dollars)	Employees per establishment <sup>1</sup> (number)	without payroll— Receipts per establishment (dollars)
73	Business services	Ħ	189 574	28 080	11 107	7	Ħ
731 7311 7312 7313 7319	Advertising	**	191 576 161 000 393 000 (D) (D)	32 756 33 733 50 385 (D) (D)	13 477 14 914 18 308 (D) (D)	6 5 8 (D) (D)	**
734 7341 7342 7349	Services to dwellings and other buildings Window cleaning Disinfecting and exterminating services Cleaning and maintenance services, n.e.c.	## ##	81 895 66 333 123 667 80 771	12 398 28 429 33 727 11 682	5 793 10 000 10 818 5 618	7 2 4 7	##
737 7372 7374 7379	Computer and data processing services Computer programming and other software services Data processing services Computer related services, n.e.c	## ##	315 290 120 700 451 308 337 500	41 769 30 949 39 376 58 696	17 406 14 077 16 282 23 870	8 4 11 6	##
7392 7394	Management, consulting, and public relations servicesEquipment rental and leasing services	#	177 091 298 621	50 995 56 601	15 440 10 209	3 5	#
Other 73 732 7331 7332 7333 7339	Other business services  Credit reporting, collection agencies  Direct mail advertising services  Blueprinting and photocopying services  Commercial photography, art, and graphics  Stenographic services; and reproduction services, n.e.c.	**	199 835 136 111 - (D) 296 556 78 200	24 493 25 000 (D) 53 380 32 583	11 141 10 605 (D) 16 600 13 417	8 5 (D) 6 2	**
736 7361 7362 7369	Personnel supply services Employment agencies Help supply services Facilities management services	**	94 895 52 500 167 571	8 752 18 529 6 820	5 587 7 441 5 221	11 3 25	**
7391 7397 7393 7395 7399 pt. 7399 pt. 7399 pt. 735, 7396, 7399 pt.	Research and development laboratories Testing laboratories and facilities Detective agencies and protective services Photofinishing laboratories* Sign painting shops Interior designing Telephone answering services Other business services, n.e.c.		332 167 (D) 110 864 1 053 222 160 000 (D) (D) 158 456	66 433 (D) 11 137 25 970 36 923 (D) (D) 32 606	17 900 (D) 6 247 16 003 10 231 (D) (D) 10 884	5 (D) 10 41 4 (D) (D) 5	**
75	Automotive repair, services, and garages	Ħ	170 787	52 471	11 407	3	Ħ
751	Automotive rental and leasing, without drivers	11	443 852	82 082	9 986	5	Ħ
752 7523 7525	Automobile parking Parking lots Parking structures	<u>!</u> !	(D) (D)	(D) (D)	(D) (D)	(D) (D)	##
753 7538 7538 pt. 7538 pt. 7531	Automotive repair shops General automotive repair shops General automotive repair shops, except diesel Diesel repair shops Top and body repair shops	## ##	155 000 136 358 109 481 311 063 137 952	50 157 50 817 45 727 68 178 44 418	12 113 10 882 9 305 16 260 11 941	3 3 2 5 3	##
7534, 5, 9 7534 7535 7539 pt. 7539 pt. 7539 pt. 7539 pt. 7539 pt. 7539 pt. 7539 pt.	Other automotive repair shops Tire retreading and repair shops Paint shops Auto electrical and fuel system services Radiator repair Glass replacement and repair Brake, front end, and wheel alignment Exhaust system services (muffler shops) Transmission repair shops Other automotive repair shops, n.e.c.	## ** ** ** **	208 467 504 000 (D) (D) 104 125 202 571 245 563 212 857 159 176 (D)	56 039 120 000 (D) (D) 52 063 53 509 42 247 57 308 54 120 (D)	13 731 22 905 (D) (D) 10 500 11 302 14 312 13 192 12 540 (D)	4 (D) (D) 2 4 6 4 3 (D)	**
754 7542 7549	Automotive services, except repair Car washes Other automotive services	##	(D) (D) 111 300	(D) (D) 39 750	(D) (D) 9 893	(D) (D) 3	##
76	Miscellaneous repair services	Ħ	129 031	40 027	10 884	3	#
762 7622 7623, 9 7623 7629	Electrical and electronic repair shops	# # # # # # # # # # # # # # # # # # # #	154 457 110 158 207 063 115 667 261 900	40 044 42 714 38 523 43 375 37 414	11 970 9 939 13 128 11 688 13 457	4 3 5 3 7	##
764	Reupholstery and furniture repair	##	50 000	23 214	6 679	2	##
763, 9 763 769 7692 7694 7699	Other repair shops and related services	**	130 248 (D) (D) 92 238 202 667 (D)	41 343 (D) (D) 37 612 35 765 (D)	10 803 (D) (D) 12 476 7 824 (D)	3 (D) (D) 2 6 (D)	#
78, 79	Amusement and recreation services, including motion pictures	#1	160 458	25 600	<b>5 70</b> 8	6	Ħ
781, 2	Motion picture production, distribution, and services	#	38 333	19 167	6 667	2	#
783 7832 7833	Motion picture theaters  Motion picture theaters, except drive-in  Drive-in motion picture theaters	**	133 478 168 125 45 947	17 298 16 172 48 500	3 151 2 896 10 222	8 10 1	**
792 7922 7929	Producers, orchestras, and entertainers	## •• ••	129 750 (D) (D)	26 615 (D) (D)	7 103 (D)	5 (D) (D)	†† ••

See footnotes at end of table.

#### Table 3a. Selected Ratios for Firms Subject to Federal Income Tax for the State: 1982—Con.

				Establishments	s with payroll		
SIC anda	Vind of hysiness or operation	All	Rec	eipts			Establishments
SIC code	Kind of business or operation	establishments— Receipts per establishment (dollars)	Per establishment (dollars)	Per employee¹ (dollars)	Annual payroll per employee <sup>1</sup> (dollars)	Employees per establishment <sup>1</sup> (number)	without payroll— Receipts per establishment (dollars)
78, <b>79</b>	Amusement and recreation services, including motion pictures— Con.						
793 7932 7933	Bowling alleys and billiards and pool establishments Billiard and pool establishments Bowling alleys	##	144 045 65 889 156 386	17 161 29 650 16 693	4 451 6 200 4 386	8 2 9	#
79 ex. 792,	Commercial sports and other amusement and recreation services	##	183 656	37 834	8 381	5	Ħ
794 7941 7948	Commercial sports Professional sports clubs, managers, promoters Racing, including track operation	#	502 909 502 909	122 933 122 933	30 644 30 644	4	# #
79 ex. 792,	Other amusement and recreation services	++	158 571	32 267	6 924	5	tt
3, 4 791	Dance halls, studios, and schools	**	(D) (D)	(D) (D)	(D) (D)	(D) (D)	**
7992 7993 7996 7997	Public golf courses  Coin-operated amusement device operators  Amusement parks  Membership sports and recreation clubs	**	234 250 491 500 133 690	45 339 63 419 27 892	9 927 12 032 7 561	5 8 5	**
7999	Amusement and recreation services, n.e.c.	**	1 <b>3</b> 9 662	27 634	5 430	5	**
7999 pt. 7999 pt. 7999 pt.	Concession operators of amusement devices, rides Carnivals, circuses, and fairs Other commercial recreation and amusements	**	(D) (D) 128 261	(D) (D) 32 182	(D) (D) 6 233	(D) (D) 4	**
80, ex. 806	Health services, except hospitals	#	290 957	34 271	15 057	8	Ħ
801 802 803 8041 8042	Offices of physicians Offices of dentists Offices of osteopathic physicians Offices of chiropractors Offices of optometrists	# # # #	422 066 142 284 184 667 83 951 117 217	53 734 36 223 36 933 35 811 40 239	26 006 11 598 16 044 9 944 9 388	8 4 5 2 3	# # # #
805	Nursing and personal care facilities	††	857 122	13 605	6 733	63	††
8049, 807,	Other health services	++	312 221	45 021	18 564	7	##
8, 9 807 8071 8072 8049, 808,	Medical and dental laboratories	## ## ##	537 267 1 312 000 149 900 168 574	52 846 65 600 28 552 34 598	22 426 28 150 11 524 13 419	10 20 5 5	## ## ##
81	Legal services	#	135 847	49 464	13 000	3	Ħ
823, 4, 9	Selected educational services	#	183 56 <b>3</b>	31 924	13 076	6	Ħ
823 824 829	Libraries and information centers Correspondence schools and vocational schools Schools and educational services, n.e.c	::	(D) (D) 84 900	(D) (D) 42 450	(D) (D) 12 850	(D) (D) 2	**
891	Engineering, architectural, and surveying services	Ħ	249 952	39 667	19 057	6	Ħ
891 pt. 891 pt. 891 pt.	Architectural services	** **	262 826 278 978 143 133	47 976 37 475 34 629	19 024 19 696 15 677	5 7 4	**
893	Accounting, auditing, and bookkeeping services	#	200 530	38 <b>19</b> 6	13 <b>752</b>	5	Ħ
83, 892, 9	Social and other services	#	112 884	15 037	6 463	8	Ħ
83 835 832, 3, 6, 9 8 <b>9</b> 2, 9	Social services Child day care services Other social services Other services	* * * * * *	116 113 36 237 242 583 84 286	14 227 6 851 19 089 49 167	6 294 3 244 8 305 13 583	8 5 13 2	**

<sup>&</sup>lt;sup>1</sup>Based on number of employees for pay period including March 12.

#### Table 3b. Selected Ratios for Firms Exempt From Federal Income Tax for the State: 1982

[Includes only establishments with payroll. For meaning of abbreviations and symbols, see introductory text. For explanation of terms and comparability of 1977 and 1982 censuses, see appendix A]

		Revenu	16	Expens	es		
SIC code	Kind of business or operation	Per establishment (dollars)	Per employee <sup>1</sup> (dollars)	Per establishment (dollars)	Per employee <sup>1</sup> (dollars)	Annual payroll per employee <sup>1</sup> (dollars)	Employees per establishment <sup>1</sup> (number)
	Total	206 765	16 303	193 906	15 290	7 217	13
7011 pt., 7032, 704	Hotels, camps, and membership lodging	67 556	8 161	93 000	11 235	3 221	8
7391, 2, 7	Research, testing, and consulting services	(D)	(D)	(D)	(D)	(D)	(D)
792, 7997, 7999 pt., 84	Selected amusement, recreation, and related services	191 140	25 515	177 439	23 686	7 621	7
805, 8, 9	Selected health services	636 542	13 350	615 928	12 877	7 526	48
80 <b>5</b> 808 80 <b>9</b>	Nursing and personal care facilities Outpatient care facilities Health and allied services, n.e.c	878 408 300 067 238 750	12 173 22 732 25 132	848 469 288 300 224 500	11 758 21 841 23 632	6 989 11 919 11 763	72 13 10
81	Legal ald societies and similar legal services	143 900	28 216	118 400	23 216	15 824	5
823, 4, 9	Selected educational services	125 400	27 867	97 500	21 667	10 022	5
83	Social services	175 483	15 780	158 272	14 232	7 436	11
835 832, 3, 6, 9	Child day care servicesOther social services	40 909 206 <b>979</b>	7 <b>5</b> 31 16 622	42 523 185 362	7 828 14 886	4 954 7 690	5 12
861, 2, 4, 9	Selected membership organizations	136 860	20 420	128 231	19 133	6 316	7
861 864 862, <b>9</b>	Business associations Civic, social, and fraternal associations Other membership organizations	114 726 108 965 244 662	35 388 13 086 49 388	109 919 125 035 155 631	33 905 15 016 31 416	12 065 4 479 12 <b>3</b> 20	3 8 5
892	Noncommercial educational, scientific, and research organizations	(D)	(D)	(D)	(D)	(D)	(D)

<sup>&</sup>lt;sup>1</sup>Based on number of employees for pay period including March 12.

## Table 4a. Summary Statistics for Firms Subject to Federal Income Tax for Standard Metropolitan Statistical Areas: 1982

			All establis	shments			Establi	shments with	раутоШ	
SIC code	Geographic area and kind of business or operation			busine	porated sses or ations					Paid employees
		Number	Receipts (\$1,000)	Individual proprie- torships (number)	Partner- ships (number)	Number	Receipts (\$1,000)	Annual payroll (\$1,000)	First quarter payroll (\$1,000)	for pay period including March 12 (number)
	SIOUX FALLS SMSA									
	Total	#	п	Ħ	H #	734	216 131	85 801	20 554	6 104
70	Hotels, motels, and other lodging places	#	Ħ	Ħ	Ħ	30	16 930	4 094	910	768
7011 7011 pt 7011 pt 702, <b>3</b> , 4	Hotels, motor hotels, and motels Hotels Hotels Other lodging places	###	##	##	##	28 2 26 2	(D) (D) (D) (D)	(D) (D) (D) (D)	(D) (D) (D)	(D) (D) (D) (D)
702, 0, 4	Personal services	'i'	#	#	"	110	15 406	5 559	1 207	592
721 7215 721 ex.	Laundry, cleaning, and garment services Coin-operated laundries and dry cleaning Other laundry, cleaning, and garment services		##	##	##	26 6 20	5 030 417 4 613	1 804 95 1 709	398 21 377	217 25 192
721 <b>5</b> 721 <b>1</b> 7216 Other 721	Power laundries, family and commercial*	**	**		::	1 11 8	(D) (D) (D)	(D) (D) (D)	(D) (D) (D)	(D) (D) (D)
722	Photographic studios, portrait	Ħ	Ħ	#	Ħ	4	425	72	13	7
723, 4 723 724	Beauty and barber shops Beauty shops Barber shops	##	##	#	#	59 49 10	4 831 4 413 418	2 077 1 <b>9</b> 48 12 <b>9</b>	471 438 33	235 222 13
72 <b>5</b> 726 729	Shoe repair, shoe shine, and hat-cleaning shops Funeral service and crematories Miscellaneous personal services	##	##	##	#	3 7 11	290 2 437 2 <b>393</b>	116 563 927	2 <b>3</b> 1 <b>3</b> 0 172	12 <b>3</b> 4 87
73	Business services	#	Ħ	Ħ	Ħ	136	40 355	18 126	4 294	1 417
731 734 737 7392 7394 Other 73	Advertising	# # #	#######################################	##	## ## ## ## ##	12 23 17 22 6 56	2 875 2 038 6 686 6 024 2 823 19 909	1 353 1 229 3 209 1 450 753 10 132	291 281 757 330 187 2 448	60 17 <b>5</b> 184 70 76 8 <b>5</b> 2

## Table 4a. Summary Statistics for Firms Subject to Federal Income Tax for Standard Metropolitan Statistical Areas: 1982—Con.

[For meaning of abbreviations and symbols, see introductory text. For explanation of terms and comparability of 1977 and 1982 censuses, see appendix A. For definitions of SMSA's, see appendix D]

		All establishments					Establ	ishments with	payroll	
SIC code	Geographic area and kind of business or operation			busines	porated sses or ations					Paid employees
		Number	Receipts (\$1,000)	Individual proprie- torships (number)	Partner- ships (number)	Number	Receipts (\$1,000)	Annual payroll (\$1,000)	First quarter payroll (\$1,000)	for pay period including March 12 (number)
	SIOUX FALLS SMSA—Con.									
<b>7</b> 5	Automotive repair, services, and garages	#	#	#	Ħ	78	16 410	3 488	772	266
751 752 753 753 <b>8</b> 7531 7534, 5, 9 754	Automotive rental and leasing, without drivers  Automobile parking	#######################################	## ## ## ##	# # # # # # #	##	9 1 58 23 12 23 10	(D) (D) 10 924 4 367 1 900 4 657 (D)	(D) (D) 2 794 953 541 1 300 (D)	(D) (D) 618 209 132 277 (D)	(D) (D) 188 63 41 84 (D)
76	Miscellaneous repair services	Ħ	Ħ	Ħ	Ħ	<b>3</b> 5	7 466	1 989	5 <b>12</b>	145
762 7622 7623, 9 764 763, 9	Electrical and electronic repair shops	####	# # # #	# # # #	# # # # #	10 5 5 2 23	2 695 900 1 795 (D) (D)	868 273 595 (D) (D)	244 63 181 (D) (D)	56 22 34 (D) (D)
78, 79	Amusement and recreation services, including motion pictures	Ħ	Ħ	Ħ	Ħ	45	10 398	2 806	<b>69</b> 5	484
781, 2 7 <b>8</b> 3 792 793 79 ex. 792, 3	Motion picture production, distribution, and services  Motion picture theaters  Producers, orchestras, and entertainers  Bowling alleys and billiards and pool establishments  Commercial sports and other amusement and recreation services	##	## ## ## ##	## ## ## ##	# # # # #	1 9 - 9 26	(D) (D) 2 <b>8</b> 03 5 330	(D) (D) - 863 1 456	(D) (D) - 251 326	(D) (D) 173 196
80, ex. 806	Health services, except hospitals	Ħ	#	Ħ	Ħ	156	<b>78 70</b> 5	<b>38 22</b> 5	9 291	1 607
801 802 803 8041 8042 805 8049, 807, 8, 9	Offices of physicians Offices of dentists Offices of osteopathic physicians Offices of chiropractors Offices of optometrists Nursing and personal care facilities Other health services	#	## ## ## ## ##	##	# # # # # # #	55 50 13 11 3 24	45 304 10 076 (D) (D) 4 053 16 067	24 946 3 741 (D) (D) 2 121 6 575	6 151 936 (D) (D) 538 1 465	664 268 (D) (D) 328 277
81	Legal services	#	#	Ħ	#	64	11 683	3 847	967	219
823, 4, 9	Selected educational services	#	Ħ	#	Ħ	9	2 268	<b>97</b> 3	215	47
891	Engineering, architectural, and surveying services	#	#	Ħ	#	22	6 275	2 879	711	138
893	Accounting, auditing, and bookkeeping services	#	#	#	#	35	8 244	2 861	730	198
83, 892, 9 83 892, 9	Social and other services  Social services	#	#	#	# #	14 13 1	1 991 (D) (D)	954 (D) (D)	250 (D) (D)	223 (D) (D)

## Table 4b. Summary Statistics for Firms Exempt From Federal Income Tax for Standard Metropolitan Statistical Areas: 1982

SIC code	Geographic area and kind of business or operation	Establishments (number)	Revenue (\$1,000)	Annual payroll (\$1,000)	First quarter payroll (\$1,000)	Paid employees for pay period including March 12 (number)
	SIOUX FALLS SMSA					
	Total	121	3 <b>9</b> 653	17 462	4 172	2 453
7011 pt., 7032, 704	Hotels, camps, and membership lodging	1	(D)	(D)	(D)	(D)
7391, 2, 7	Research, testing, and consulting services	1	(D)	(D)	(D)	(D)
792, 7997, 7999 pt., 84	Selected amusement, recreation, and related services	8	3 119	1 105	199	207
805, 8, 9	Selected health services	8	9 804	5 919	1 426	766
805 808 809	Nursing and personal care facilities Outpatient care facilities Health and allied services, n.e.c	6 1 1	(D) (D) (D)	0000	(D) (D) (D)	(D) (D) (D)
81	Legal aid societies and similar legal services	1	(D)	(D)	(D)	(D)
823, 4, 9	Selected educational services	1	(D)	(D)	(D)	(D)

## Table 4b. Summary Statistics for Firms Exempt From Federal Income Tax for Standard Metropolitan Statistical Areas: 1982—Con.

[Includes only establishments with payroll. For meaning of abbreviations and symbols, see introductory text. For explanation of terms and comparability of 1977 and 1982 censuses, see appendix A. For definitions of SMSA's, see appendix D]

SIC code	Geographic area and kind of business or operation	Establishments (number)	Revenue (\$1,000)	Annual payroll (\$1,000)	First quarter payroll (\$1,000)	Paid employees for pay period including March 12 (number)
	SIOUX FALLS SMSA—Con.					
83	Social services	45	13 054	8 096	1 488	863
835 832, 3, 6, 9	Child day care servicesOther social services	7 38	353 <b>1</b> 2 701	230 5 866	62 1 426	32 836
861, 2, 4, 9	Selected membership organizations	54	12 282	3 <b>705</b>	904	491
861 864 862, 9	Business associations Civic, social, and fraternal associations Other membership organizations	9 30 15	2 064 5 493 4 725	726 1 887 1 092	192 449 263	63 334 94
892	Noncommercial educational, scientific, and research organizations	2	(D)	(D)	(D)	(D)

#### Table 5a. Summary Statistics for Firms Subject to Federal Income Tax for the Area Outside Standard Metropolitan Statistical Areas: 1982

			All establis	shments			Establ	ishments with	payroll	
SIC code	Kind of business or operation			Unincor busines opera	ses or					Paid employees
		Number	Receipts (\$1,000)	Individual proprie- torships (number)	Partner- ships (number)	Number	Receipts (\$1,000)	Annual payroll (\$1,000)	First quarter payroll (\$1,000)	for pay period including March 12 (number)
	Total	Ħ	##	Ħ	#	2 783	458 227	147 910	34 612	15 275
70	Hotels, motels, and other lodging places	#	Ħ	Ħ	Ħ	297	63 884	15 482	3 <b>2</b> 69	2 625
7011 7011 pt. 7011 pt. 7011 pt. 7011 pt. 7011 pt. 7011 pt. 7011 pt.	Hotels, motor hotels, and motels Hotels Hotels, 25 guestrooms or more Hotels, less than 25 guestrooms Motels, motor hotels, and tourist courts Motels, tourist courts Motor hotels	##	# #	##	## ## ## ##	269 40 23 17 229 215 14	(D) (D) 12 923 (D) (D) 40 199 (D)	(D) (D) 3 621 (D) (D) 9 236 (D)	(D) (D) 820 (D) 1 956 (D)	(D)
702, 3, 4 703 702, 4	Other lodging places Trailering parks and camps Rooming, boarding, and membership lodging	#	#	#	##	28 21 7	(D) (D) 273	(D) (D) 65	(D) (D) 16	(D) ) (D) ) 12 ?
72	Personal services	#	Ħ	Ħ	#	430	3 <b>7 70</b> 3	11 377	2 647	1 667
721 7215 721 ex. 7215	Laundry, cleaning, and garment services Coin-operated laundries and dry cleaning Other laundry, cleaning, and garment services	#	#	##	# # #	93 30 63	9 621 1 556 8 065	3 154 304 2 850	735 69 666	489 ) 63 } 426 ;
7211 7216 Other 721 7212	Power laundries, family and commercial*	**	**	**	**	10 32 21	(D) (D)	(D) (D)	(D) (D)	(D) (D) (D)
7213 7217 7218 7214, 9	cleaners Linen supply* Carpet and upholstery cleaning Industrial launderers* Other laundry, garment services, including diaper*	**	**	**	**	6 2 6 7	95 (D) 437 (D)	33 (D) 164 - (D)	10 (D) 45 (D)	10 (D)
722	Photographic studios, portrait	#	Ħ	Ħ	##	30	2 990	741	165	70
723, 4 723 724	Beauty and barber shops	##	#	#	# # #	207 200 7	10 482 10 208 274	4 553 4 442 111	1 029 991 38	7198 698 21
725 726 729	Shoe repair, shoe shine, and hat-cleaning shops Funeral service and crematories Miscellaneous personal services	#	#	#	#	8 63 29	373 11 528 2 709	68 2 271 590	17 493 208	13 213 163

## Table 5a. Summary Statistics for Firms Subject to Federal Income Tax for the Area Outside Standard Metropolitan Statistical Areas: 1982—Con.

арреник Б			All establis	shments			Establi	shments with	payroll	
SIC code	Kind of business or operation			busines	porated sses or ations					Paid employees
		Number	Receipts (\$1,000)	Individual proprie- torships (number)	Partner- ships (number)	Number	Receipts (\$1,000)	Annual payroll (\$1,000)	First quarter payroll (\$1,000)	for pay period including March 12 (number)
73	Business services	Ħ	Ħ	Ħ	Ħ	258	34 337	11 419	2 702	1 243
731 7311 7312 7313 7319	Advertising Advertising agencies Outdoor advertising services Radio, TV, publishers' advertising representatives Advertising, n.e.c	**	†† ** **	**	**	21 12 3 2 4	3 447 (D) (D) (D) (D)	1 248 (D) (D) (D) (D)	308 (D) (D) (D) (D)	133 (D) (D) (D) (D)
734 7341 7342 7349	Services to dwellings and other buildings Window cleaning Disinfecting and exterminating services Cleaning and maintenance services, n.e.c.	***	<u>!!</u> ::	†† **	**	53 3 1 49	4 186 199 (D) (D)	1 679 70 (D) (D)	387 14 (D) (D)	327 7 (D) (D)
737 7372 7374 7379	Computer and data processing services Computer programming and other software services Data processing services Computer related services, n.e.c.	<u> </u>	<u>::</u>	†! ::	†† **	14 6 5 3	3 088 (D) 1 331 (D)	864 (D) 333 (D)	170 (D) 83 (D)	50 (D) 25 (D)
7392 7394	Management, consulting, and public relations services Equipment rental and leasing services	†† ††	†† ††	†† ††	†† ††	33 23	3 716 5 837	1 499 809	310 191	121 77
Other 73 732 7331 7332 7333 7339	Other business services	**	**	**	**	114 20 1 8 3	14 063 2 534 (D) (D) (D)	5 320 1 070 (D) (D) (D)	1 336 340 (D) (D) (D)	535 110 - (D) (D) (D)
736 7361 7362 7369	Personnel supply services Employment agencies Help supply services Facilities management services	**	**	**	**	9 6 3	554 (D) (D)	307 (D) (D)	56 (D) (D)	37 (D) (D)
7391 7397 7393 7395 7399 pt. 7399 pt. 7399 pt. 735, 7396, 7399 pt.	Research and development laboratories Testing laboratories and facilities Detective agencies and protective services Photofinishing laboratories* Sign painting shops Interior designing Telephone answering services Other business services, n.e.c.	0 0 0 0 0 0 0 0 0 0	** ** ** ** ** ** **		** ** ** ** ** **	3 2 16 4 2 1 3 42	(D) (D) 1 810 522 (D) (D) (D) 4 121	(D) (D) 1 070 115 (D) (D) (D) (D) 1 265	(D) (D) 238 25 (D) (D) (D) 349	(D) (D) 162 17 (D) (D) (D) 116
75	Automotive repair, services, and garages	#	Ħ	п	Ħ	279	44 561	9 767	2 318	896
751	Automotive rental and leasing, without drivers	††	tt	tt	††	18	(D)	(D)	(D)	(D)
752 7523 <b>75</b> 25	Automobile parking	<u>††</u>	::	<u>††</u>	†† **	2 2 -	(D) (D)	(D) (D)	(D) (D)	(D) (D)
753 7538 7538 pt. 7538 pt. 7531	Automotive repair shops	†† †† •• ††	†† †† •• ††	†† †† **	†† †† ** ††	241 97 86 11 92	35 421 11 996 9 299 2 697 12 447	8 398 2 551 1 960 591 3 316	1 983 642 468 174 779	736 259 209 50 282
7534, 5, 9 7534 7535 7539 pt. 7539 pt. 7539 pt. 7539 pt. 7539 pt. 7539 pt. 7539 pt. 7539 pt.	Other automotive repair shops Tire retreading and repair shops Paint shops Auto electrical and fuel system services Radiator repair Glass replacement and repair Brake, front end, and wheel alignment Exhaust system services (muffler shops) Transmission repair shops Other automotive repair shops, n.e.c.	**		**	**	52 3 2 2 5 11 11 4 11 3	10 978 (D) (D) (D) (D) 1 999 2 513 695 1 763 (D)	2 531 (D) (D) (D) (D) 384 853 171 358 (D)	562 (D) (D) (D) (D) 87 187 37 80 (D)	195 (D) (D) (D) (D) 40 67 15 29 (D)
754 7542 7549	Automotive services, except repair Car washes Other automotive services	††	<u>::</u>	†† **	<u> </u>	18 14 4	(D) (D) 489	(D) (D) 123	(D) (D) 21	(D) (D) 12
76	Miscellaneous repair services	Ħ	Ħ	Ħ	н	126	13 308	3 660	873	374
762 7622 7623, 9 7623 7629	Electrical and electronic repair shops Radio and TV repair shops Other electrical and electronic repair shops Refrigeration and air-conditioning repair shops Electrical and electronic repair shops, n.e.c.	†† ††	## ## ## **	†† †† ††	†† †† ††	25 14 11 4 7	2 711 1 193 1 518 (D) (D)	748 214 534 (D)	181 53 128 (D) (D)	79 27 52 (D) (D)
764	Reupholstery and furniture repair	†† ¦	tt	tt	##	11	(D)	(D)	(D)	(D)
763, 9 763 11 769 7692 7694 7699	Other repair shops and related services	***	***	***	##	90 2 88 36 6 46	(D) (D) (D) (D) 1 216 5 486	(D) (D) (D) (D) 266 1 418	(D) (D) (D) (D) 90 327	(D) (D) (D) (D) 34 156

## Table 5a. Summary Statistics for Firms Subject to Federal Income Tax for the Area Outside Standard Metropolitan Statistical Areas: 1982—Con.

аррених Б			All establis	shments			Establ	ishments with	payroll	
SIC code	Kind of business or operation			Unincor busines opera						Paid employees
		Number	Receipts (\$1,000)	Individual proprie- torships (number)	Partner- ships (number)	Number	Receipts (\$1,000)	Annual payroll (\$1,000)	First quarter payroll (\$1,000)	for pay period including March 12 (number)
<b>78, 7</b> 9	Amuaement and recreation services, including motion pictures	Ħ	Ħ	Ħ	Ħ	250	<b>3</b> 6 9 <b>37</b>	7 749	1 506	1 365
781, 2	Motion picture production, distribution, and services	#	††	#	Ħ	2	(D)	(D)	(D)	(D)
783 7832 7833	Motion picture theaters	##	#	#	##	58 40 18	(D) (D) (D)	000	(D) (D) (D)	(D) (D) (D)
792 7922	Producers, orchestras, and entertainers Theatrical producers (except motion picture) and miscellaneous	#	##	#	#	8	1 038	277	39	39
7929	theatrical services	**	••		**	4 4	(D) (D)	(D)	(D) (D)	(D) (D)
793 7932 7933	Bowling alleys and billiards and pool establishments Billiard and pool establishments Bowling alleys	#	#	#	# #	57 8 49	6 704 (D) (D)	1 603 (D) (D)	412 (D) (D)	381 (D) (D)
79 ex. 792,	Commercial sports and other amusement and recreation services _	#	##	Ħ	tt	125	22 402	4 687	791	537
794 7941 7948	Commercial sports	#	##	#	##	8 - 8	5 136 5 136	1 306	98 - 98	41 41
79 ex. 792, 3, 4	Other amusement and recreation services	#	##	#	tt	117	17 266	3 381	693	496
791 7992 7993	Dance halls, studios, and schools Public golf courses Coin-operated amusement device operators	**		**	**	6 2 18	(D) (D) 3 880	(D) (D) 7 <b>5</b> 2	(D) (D) 184	(D) (D) 81
7996 7997	Amusement parks	**	::	**	::	3 25	(D) 1 649	(D) 426	(D) 80	(D) 73
7999 7999 pt. 7999 pt. 7999 pt.	Amusement and recreation services, n.e.c Concession operators of amusement devices, rides Carnivals, circuses, and fairs Other commercial recreation and amusements	**	**	::	**	63 3 1 59	(D) (D) (D) 8 106	(D) (D) (D) 1 495	(D) (D) (D) 278	(D) (D) (D) 210
80, ex. 806	Health aervicea, except hoapitala	#	#	Ħ	Ħ	640	152 <b>8</b> 97	63 533	15 115	5 151
801 802	Offices of physicians Offices of dentists	11	11	#	#	234 200	76 673 2 <b>5</b> 495	34 088 7 648	8 351 1 639	1 606 714
803 8041	Offices of osteopathic physiciansOffices of chiropractors	# #	# # # #		#	9 48	1 662 (D) (D)	722 (D)	176 (D) (D)	45 (D) (D)
8042	Offices of optometrists	#	††	#	††	58		(D)		
805	Nursing and personal care facilities	#	††	#	#	38	31 089	15 270	3 645	2 255
8049, 807, 8, 9 807	Other health services  Medical and dental laboratories	#	#	#	++	53 19	7 974 3 63 <b>5</b>	3 338 1 542	780 383	2 <b>57</b> 7
8071 8072 8049, 808, 9	Medical laboratories  Dental laboratories  Other health services, n.e.c.	# # #	## ## ##	##	#######################################	6 13 34	(D) (D) 4 339	(D) (D) 1 796	(D) (D) 397	(D) (D) 148
81	Legal aervicea	Ħ	Ħ	Ħ	Ħ	283	35 456	8 542	2 003	734
823, 4, 9	Selected educational aervicea	Ħ	Ħ	Ħ	Ħ	7	669	230	57	45 9
823 824 829	Libraries and information centers Correspondence schools and vocational schools Schools and educational services, n.e.c	**	**	::	**	2 2 3	(D) (D) (D)	(D) (D) (D)	(D) (D) (D)	(D) (D) (D)
891	Engineering, architectural, and aurveying aervicea	Ħ	Ħ	Ħ	Ħ.	61	14 471	7 088	1 752	385
891 pt. 891 pt. 891 pt.	Architectural services	**	**	**	**	14 34 13	(D) 8 303 (D)	(D) 4 493 (D)	(D) 1 202 (D)	(D) 242 (D)
893	Accounting, auditing, and bookkeeping servicea	#	Ħ	Ħ	Ħ	97	18 226	6 669	1 813	4951
83, 892, 9	Social and other servicea	#	Ħ	Ħ	Ħ	55	5 798	2 394	557	295
83 835 832, 3, 6, 9	Social services Child day care services Other social services	**	**	**	••	49 30 19	(D) 631 (D)	(D) 272 (D)	(D) 66 (D)	(D) 76 (D)
892, 9	Other services	**	**	••	••	6	(D) (D)	(D) (D)	(D) (D)	(D) (D)

## Table 5b. Summary Statistics for Firms Exempt From Federal Income Tax for the Area Outside Standard Metropolitan Statistical Areas: 1982

SIC code	Kind of business or operation	Establishments (number)	Revenue (\$1,000)	Annual payroll (\$1,000)	First quarter payroll (\$1,000)	Paid employees for pay period including March 12 (number)
*	Total	<b>62</b> 5	114 594	50 822	11 928	7 008
7011 pt., 7032, 704	Hotels, camps, and membership lodging	17	(D)	(D)	(D)	(D)
7011 pt. 7032 704	Hotels Sporting and recreational camps Organization hotels and lodging houses, on membership basis	5 12	(D) 484	(D) 161	(D) 43	(D) 48
7391, 2, 7	Research, testing, and consulting services	1	(D)	(D)	(D)	(D)
7391 7392 7397	Research and development laboratories	1	(D)	(D)	(D)	(D)
792, 7997, 7999 pt., 84	Selected amusement, recreation, and related services	49	7 776	2 149	332	220
792 7922	Producers, orchestras, and entertainers Theatrical producers (except motion picture) and miscellaneous	4	281	79	9	19
7929	theatrical servicesBands, orchestras, actors, and other entertainers and	3	(D)	(D)	(D)	(D)
	entertainment groups	1	(D)	(D)	(D)	(D)
7999 pt., 84	Museums, art galleries, and botanical and zoological gardens	13	(D)	(D)	(D)	(D)
7999 pt. 84	Commercial museums, art galleries, and botanical and zoological gardensNoncommercial museums, art galleries, and botanical and	5	883	196	28	25
8411	zoological gardens	8 7	(D) (D)	(D) (D)	(D) (D)	(D) (D)
8421	Noncommercial arboreta, botanical and zoological gardens	1	(D)	(D)	(D)	(D)
7997 7999 pt.	Membership sports and recreation clubs	31 1	(D) (D)	(D) (D)	(D) (D)	(D) (D)
<b>80</b> 5, 8, 9	Selected health services	75	<b>43</b> 195	23 960	5 737	3 204
805 8051 8059 808 809	Nursing and personal care facilities Skilled nursing care facilities Nursing and personal care facilities, n.e.c. Outpatient care facilities Health and allied services, n.e.c.	43 19 24 29 3	(D) 19 144 (D) (D) (D)	(D) 10 946 (D) (D) (D)	(D) 2 600 (D) (D) (D) (D)	(D) 1 535 (D) (D) (D)
81	Legal aid societies and similar legal services	9	(D)	(D)	(D)	(D)
823, 4, 9	Selected educational services	9	(D)	(D)	(D)	(D)
823 824 8241, 9	Libraries and information centers  Correspondence schools and vocational schools  Correspondence and vocational schools, except vocational high	2	(D) (D)	(D) (D)	(D) (D)	(D) (D)
824 <b>3</b> , 4 829	schools, n.e.c. Data processing, business, and secretanal schools	1	(D)	(D)	(D) - 80	(D) - 33
83	Schools and educational services, n.e.c.	187	903 <b>27</b> 658	325 13 090	3 063	1 712
	Social services					
835 832, 3, 6, 9 832 833 836 839	Child day care services Other social services Individual and family social services Job training and vocational rehabilitation services Residential care Social services, n.e.c.	37 150 70 12 33 35	1 447 26 211 (D) (D) 5 265 7 510	954 12 136 (D) (D) 2 793 3 244	235 2 828 (D) (D) 696 726	207 1 505 (D) (D) 364 370
861, 2, 4, 9	Selected membership organizations	<b>27</b> 5	<b>32 74</b> 5	10 221	2 455	1 714
861 864 862, 9 862 869	Business associations	53 172 50 25 25	5 049 16 518 11 178 (D) (D)	1 699 5 647 2 875 (D) (D)	438 1 322 695 (D) (D)	138 1 348 228 (D) (D)
892	Noncommercial educational, scientific, and research organizations	3	(D)	(D)	(D)	(D)

## Table 6. Summary Statistics for Firms Subject to Federal Income Tax for Counties With 300 Establishments or More: 1982

[For meaning of abbreviations and symbols, see introductory text. For explanation of terms and comparability of 1977 and 1982 censuses, see appendix A. For information on geographic areas followed by Δ, see appendix F]

	owed by Δ, see appendix F]			All establishments				Establishments with payroll				
SIC code	Geographic area and kind of business or operation			Unincor busines opera	sses or					Paid employees		
		Number	Receipts (\$1,000)	Individual proprie- torships (number)	Partner- ships (number)	Number	Receipts (\$1,000)	Annual payroll (\$1,000)	First quarter payroll (\$1,000)	for pay period including March 12 (number)		
	MINNEHAHA COUNTY (Coextensive with Sloux Falls, S. Dak., SMSA; see table 4a.)											
	PENNINGTON COUNTY											
	Total	#	Ħ	Ħ	Ħ	595	136 379	42 027	9 554	3 766		
70	Hotels, motels, and other lodging places	#	Ħ	Ħ	#	78	19 017	4 705	926	669		
7011 7011 pt. 7011 pt. 702, 3, 4	Hotels, motor hotels, and motels Hotels Motels, motor hotels, and tourist courts Other lodging places	#   #   #	# # #	# # # #	# #	66 5 61	17 724 2 700 15 024 1 293	4 509 757 3 752 196	909 149 760 17	674 76 598 15		
72	Personal services	#	Ħ	#	#	72	9 380	2 943	662	395		
721 7215 721 ex.	Laundry, cleaning, and garment services Coin-operated laundries and dry cleaning Other laundry, cleaning, and garment services	#	†† †† ††	†† ††	#	17 6 11	3 323 405 2 918	1 070 79 991	246 16 230	118 14 104		
7215 7211 7216 Other 721	Power laundries, family and commercial*	**	**	**	**	1 4 6	(D) 636 (D)	(D) 153 (D)	(D) 32 (D)	(D) 22 (D)		
722	Photographic studios, portrait	++	tt	††	11	7	822	217	24	14		
723, 4 723 724	Beauty and barber shops	#	†† ††	#	#	36 34 2	2 458 (D) (D)	1 037 (D) (D)	239 (D) (D)	166 (D) (D)		
725 726 729	Shoe repair, shoe shine, and hat-cleaning shops Funeral service and crematories Miscellaneous personal services	#	##	#	#	2 2 8	(D) (D) 1 915	(D) (D) 374	(D) (D) 112	(D) (D) 82		
73	Business services	#	Ħ	Ħ	#	78	14 913	4 930	1 173	455		
731 734	AdvertisingServices to dwellings and other buildings	11	#	11	11	9	2 002 1 372	798 605	209 127	57 93		
737 7392 7394 Other 73	Computer and data processing services	# # # # #	†† †† ††	# # # # #	†† †† †† ††	4 6 7 38	1 481 776 3 093 6 189	401 251 343 2 532	82 61 91 603	17 23 37 228		
75	Automotive repair, services, and garages	#	#	#	#	64	17 053	3 300	608	290		
751 752 753 7538 7531	Automotive rental and leasing, without drivers Automotive repair shops General automotive repair shops Top and body repair shops	## ## ## ## ##	# # # # #	## ## ## ## ##	##	9 1 44 13 14	5 557 (D) 10 546 2 086 3 503	425 (D) 2 653 548 981	117 (D) 645 150 233	52 (D) 197 52 69 76		
7534, 5, 9 754	Other automotive repair shops		11		#	17 10	4 957 (D)	1 124 (D)	262 (D)	(D)		
<b>7</b> 6	Miscellaneous repair services  Electrical and electronic repair shops	#	#	#	H ++	30	3 514 844	1 053	<b>259</b> 72	105 25		
7622 7623, 9 764 763, 9	Radio and TV repair shops Other electrical and electronic repair shops Reupholstery and furniture repair Other repair shops and related services.	#   #   #   #   #	# # # #	##	#	3 4 5 18	282 562 333 2 337	52 209 92 700	16 56 21 166	7 18 11 69		
78, 79	Amusement and recreation services, including motion pictures	"	#	''	#	49	10 945	2 527	386	341		
781, 2 783	Motion picture production, distribution, and services		tt		#	1 7	(D)	(D)	(D) (D)	(D) (D)		
792 793 79 ex. 792,	Producers, orchestras, and entertainers  Bowling alleys and billiards and pool establishments  Commercial sports and other amusement and recreation services	# # # # # # # # # # # # # # # # # # #	## ## ##	##	#	7 7 34	(D) - (D) 7 778	(D) (D) 1 918	(D) (D) 248	(D) (D) 166		
80, ex. 806	Health services, except hospitals	#	#	#	#	127	37 637	14 511	3 485	972		
801 802	Offices of physicians			#	++	56	20 843	8 631	2 180	359		
802 803 8041	Offices of dentists Offices of osteopathic physicians Offices of chiropractors		#	#	#	38 2 6	(D) (D) 461	(D) (D) 74	(D) (D) 14	(D) (D) 11		
8042 805 8049, 807, 8, 9	Offices of optometrists	# # # # # # #	## ## ## ## ##	# # # # # #	#	6 3 16	654 (D) 1 938	131 (D) 587	28 (D) 150	19 (D) 67		
81	Legal services		#	#	#	44	8 016	2 115	438	125		
823, 4, 9	Selected educational services.	#	#	#	Ħ	3	(D)	(D)	(D)	(D)		
891	Engineering, architectural, and surveying services	Ħ	Ħ	#	Ħ	20	5 671	2 549	611	133		
893	Accounting, auditing, and bookkeeping services	Ħ	Ħ	#	Ħ	15	6 991	2 246	544	135		
83, 892, 9	Social and other services	#	#	#	#	17	(D)	(D)	(D)	(D)		
83 892, 9	Social services		**	**	**	13 4	(D) 439	(D) 81	(D) 20	(D) 8		

## Table 7. Summary Statistics for Firms Subject to Federal Income Tax for Places With 300 Establishments or More: 1982

[For meaning of abbreviations and symbols, see introductory text. For explanation of terms and comparability of 1977 and 1982 censuses, see appendix A. For information on geographic areas followed by Δ, see appendix F]

	/ A, see appendix Fj	All establishments				Establishments with payroll				
SIC code	Geographic area and kind of business or operation			Unincor busines opera	ses or					Paid employees
		Number	Receipts (\$1,000)	Individual proprie- torships (number)	Partner- ships (number)	Number	Receipts (\$1,000)	Annual payroll (\$1,000)	First quarter payroll (\$1,000)	for pay period including March 12 (number)
	RAPID CITY									
	Total	#	ш	Ħ	Ħ	529	<b>12</b> 5 <b>0</b> 95	39 343	9 145	3 53 <b>2</b>
70	Hotels, motels, and other lodging places	#	Ħ	Ħ	#	56	15 826	4 179	851	626
7011 7011 pt. 7011 pt. 702, 3, 4	Hotels, motor hotels, and motels Hotels Motels, motor hotels, and tourist courts Other lodging places	## ## ##	## ## ##	†† †† ††	## ## ##	51 4 47 5	15 455 (D) (D) 371	4 125 (D) (D) 54	840 (D) (D) 11	614 (D) (D) 12
72	Personal services	#	Ħ	Ħ	Ħ	66	9 <b>07</b> 9	2 866	651	38 <b>9</b>
721 7215 721 ex. 7215	Laundry, cleaning, and garment services Coin-operated laundries and dry cleaning Other laundry, cleaning, and garment services	## ## ##	##	## ##	## ##	15 5 10	(D) (D) (D)	(D) (D) (D)	(D) (D) (D)	(D) (D) (D)
7211 7216 Other 721	Power laundries, family and commercial*  Dry-cleaning plants, except rug cleaning*  Laundry and cleaning services, n.e.c.*	**	**	**	**	1 4 5	(D) 636 (D)	(D) 153 (D)	(D) 32 (D)	(D) 22 (D)
722	Photographic studios, portrait	#	##	††	†† 	5	(D)	(D)	(D)	(D)
723, 4 723 724	Beauty and barber shops	#   #   #	†† † †† ††	†† †† ††	## ## ##	34 32 2	(D) 2 231 (D)	(D) 940 (D)	(D) 204 (D)	(D) 148 (D)
725 726 729	Shoe repair, shoe shine, and hat-cleaning shops Funeral service and crematories Miscellaneous personal services	††         	## ## ##	†† †† ††	## ## ##	2 2 8	(D) (D) 1 915	(D) (D) 374	(D) (D) 112	(D) (D) 82
<b>7</b> 3	Business services	Ħ	Ħ	Ħ	#	72	14 627	4 798	1 151	441
731 734 737 7392 7394 Other 73	Advertising Services to dwellings and other buildings Computer and data processing services Management, consulting, and public relations services Equipment rental and leasing services Other business services	††   ††   ††   ††   ††	# # # # #	#######################################	## ## ## ## ## ##	9 12 4 6 6 35	2 002 (D) 1 481 776 (D) (D)	798 (D) 401 251 (D) (D)	209 (D) 82 61 (D) (D)	57 (D) 17 23 (D) (D)
<b>7</b> 5	Automotive repair, services, and garages	Ħ	Ħ	Ħ	11	59	15 432	2 889	69 <b>0</b>	<b>2</b> 56
751 752 753 7538 7531 7534, 5, 9 754	Automotive rental and leasing, without drivers Automobile parking Automotive repair shops General automotive repair shops Top and body repair shops Other automotive repair shops Automotive services, except repair	# # # # # #	## ## ## ## ## ##	## ## ## ## ##	## ## ## ## ##	9 1 39 10 13 16 10	5 557 (D) 8 <b>9</b> 25 (D) (D) (D) (D)	425 (D) 2 242 (D) (D) (D) (D)	117 (D) 527 (D) (D) (D) (D)	52 (D) 163 (D) (D) (D) (D)
76	Miscellaneous repair services	Ħ	Ħ	#	#	26	3 <b>202</b>	965	237	97
762 7622 7623, 9 764 763, 9	Electrical and electronic repair shops Radio and TV repair shops Other electrical and electronic repair shops Reupholstery and furniture repair Other repair shops and related services	## ## ## ##	# # # #	# # # # #	## ## ## ##	6 3 3 4 16	(D) 282 (D) (D) (D)	(D) 52 (D) (D) (D)	(D) 16 (D) (D) (D)	(D) 7 (D) (D) (D)
78 <b>, 79</b>	Amusement and recreation services, including motion pictures	Ħ	Ħ	#	#	33	5 9 <b>10</b>	1 263	269	<b>2</b> 56
781, 2 783 792 793 79 ex. 792, 3	Motion picture production, distribution, and services  Motion picture theaters  Producers, orchestras, and entertainers  Bowling alleys and billiards and pool establishments  Commercial sports and other amusement and recreation services	†† †† †† ††	## ## ## ##	††   ††   ††   ††	†† †† †† ††	1 7 6 19	(D) (D) (D) (D)	(D) (D) (D) (D)	(D) (D) (D) (D)	(D) (D) (D) (D)
80, ex. 806	Health services, except hospitals	Ħ	Ħ	#	#	<b>12</b> 5	(D)	(D)	(D)	(D)
801 802 803 8041 8042 805 8049, 807, 8, 9	Offices of physicians Offices of dentists Offices of osteopathic physicians Offices of chiropractors Offices of optometrists Nursing and personal care facilities Other health services	## ## ## ## ## ##	## ## ## ## ##	## ## ## ## ## ##	## ## ## ## ## ##	55 38 2 6 6 3 15	(D) (D) (D) 461 654 (D) (D)	(D) (D) (D) 74 131 (D) (D)	(D) (D) (D) 14 28 (D) (D)	(D) (D) (D) 11 19 (D) (D)
81	Legal services	#	#	#	#	42	(D)	(D)	(D)	(D)
823, 4, 9	Selected educational services	*#	Ħ	Ħ	Ħ	3	(D)	(D)	(D)	(D)
891 893	Engineering, architectural, and surveying services  Accounting, auditing, and bookkeeping services	#    #	#	#	#	20 15	5 6 <b>71</b> 6 991	2 549 2 246	611 544	133 135
<b>8</b> 3, <b>892</b> , 9	Social and other services	π   #	#	#	π #	12	2 705	994	221	96
83 892, 9	Social servicesOther services	**	**	**	••	9	(D) (D)	(D) (D)	(D) (D)	(D) (D)

## Table 7. Summary Statistics for Firms Subject to Federal Income Tax for Places With 300 Establishments or More: 1982—Con.

[For meaning of abbreviations and symbols, see introductory text. For explanation of terms and comparability of 1977 and 1982 censuses, see appendix A. For information on geographic areas followed by Δ, see appendix F]

Tollowed by	Geographic area and kind of business or operation	All establishments				Establishments with payroll				
SIC code		Number	Receipts (\$1,000)	Unincorporated businesses or operations						Paid employees
				Individual proprie- torships (number)	Partner- ships (number)	Number	Receipts (\$1,000)	Annual payroll (\$1,000)	First quarter payroll (\$1,000)	for pay period including March 12 (number)
	SIOUX FALLS									
	Total	#	Ħ	Ħ	#	662	202 333	78 144	18 729	5 530
70	Hotels, motels, and other lodging places	#	Ħ	Ħ	#	25	16 090	3 868	862	725
7011 7011 pt. 7011 pt. 702, 3, 4	Hotels, motor hotels, and motels  Hotels  Motels, motor hotels, and tourist courts  Other lodging places	# #	##	##	## ## ##	23 1 22 2	(D) (D) (D) (D)	(D) (D) (D)	(D) (D) (D)	(D) (D) (D)
72	Personal services	#	Ħ	Ħ	#	98	14 621	5 335	1 171	566
721 7215 721 ex. 7215	Laundry, cleaning, and garment services Coin-operated laundries and dry cleaning Other laundry, cleaning, and garment services	#	#	#	#	25 6 1 <b>9</b>	(D) 417 (D)	(D) <b>9</b> 5 (D)	(D) 21 (D)	(D) 25 (D)
7211 7216 Other 721	Power laundries, family and commercial*	**	**	::	**	1 11 7	(D) (D) (D)	(D) (D) (D)	(D) (D)	(D) (D) (D)
722	Photographic studios, portrait	#	#	#	†† 	4	425	72	13	7
723, 4 723 724	Beauty and barber shops	# #	#	#	# # #	51 41 10	4 601 4 183 418	1 998 1 86 <b>9</b> 12 <b>9</b>	455 422 33	21 <b>9</b> 206 13
725 726 72 <b>9</b>	Shoe repair, shoe shine, and hat-cleaning shopsFuneral service and crematories	#	#	#	##	3 4 11	2 <b>9</b> 0 (D) 2 3 <b>9</b> 3	116 (D) 927	23 (D) 172	12 (D) 87
<b>7</b> 3	Business services	#	Ħ	Ħ	tt i	129	3 <b>2 9</b> 35	12 430	2 860	1 105
731 734 737 7392 73 <b>9</b> 4 Other 73	Advertising Services to dwellings and other buildings Computer and data processing services Management, consulting, and public relations services Equipment rental and leasing services Other business services	# # # #	# # # # #	##	######	12 20 15 22 6 54	2 875 (D) (D) 6 024 2 823 13 470	1 353 (D) (D) 1 450 753 5 058	291 (D) (D) 330 187 1 172	60 (D) (D) 70 76 586
75	Automotive repair, services, and garages	#	Ħ	Ħ	Ħ	67	15 746	3 377	748	248
751 752 753 7538 7531 7534, 5, <b>9</b> 754	Automotive rental and leasing, without drivers Automobile parking Automotive repair shops General automotive repair shops Top and body repair shops Other automotive repair shops Automotive services, except repair	# # # # # # # # # # # # # # # # # # # #	## ## ## ## ##	## ## ## ## ## ## ## ## ## ## ## ## ##	#######################################	9 48 18 9 21	(D) 10 661 3 755 1 7 <b>9</b> 2 5 114 (D)	(D) 2 732 873 511 1 348 (D)	(D) - 606 191 125 290 (D)	(D) - 178 54 37 87 (D)
<b>7</b> 6	Miscellaneous repair services	Ħ	Ħ	Ħ	#	27	6 714	1 840	479	130
762 7622 7623, 9 764 763, <b>9</b>	Electrical and electronic repair shops Radio and TV repair shops Other electrical and electronic repair shops Reupholstery and fumiture repair Other repair shops and related services	# # # # #	## ## ##	# # # # #	#####	8 4 4 1 18	(D) (D) (D) (D)	00000	() () () () () () () () () () () () () (	00000
78, 79	Amusement and recreation services, including motion pictures	Ħ	Ħ	Ħ	Ħ	37	10 022	2 719	674	464
781, 2 783 792 793 79 ex. 792, 3	Motion picture production, distribution, and services  Motion picture theaters  Producers, orchestras, and entertainers  Bowling alleys and billiards and pool establishments  Commercial sports and other amusement and recreation services	# # # #	## ## ##	##	#####	1 8 6 22	(D) (D) (D) 5 150	(D) (D) (D) 1 426	(D) (D) (D) 321	(D) (D) - (D) 1 <b>9</b> 2
80, ex. 806	Health services, except hospitals	Ħ	Ħ	Ħ	Ħ	144	<b>76 48</b> 3	3 <b>7 2</b> 66	9 115	1 488
801 802 803 8041 8042 805 8049, 807,	Offices of physicians Offices of dentists Offices of osteopathic physicians Offices of chiropractors Offices of optometrists Nursing and personal care facilities Other health services	# # # # #	## ## ## ## ##	# # # # # #	#######	51 46 - 11 11 2 23	44 466 (D) (D) (D) (D) (D)	24 611 (D) (D) (D) (D) (D) (D)	6 123 (D) (D) (D) (D) (D)	638 (D) - (D) (D) (D) (D)
8, <b>9</b> 81	Legal services	#	#	#	#	60	11 308	3 <b>75</b> 5	941	207
823, 4, 9	Selected educational services	#	#	#	#	8	(D)	(D)	(D)	(D)
891	Engineering, architectural, and surveying services	#	Ħ	Ħ	#	21	(D)	(D)	(D)	(D)
893	Accounting, auditing, and bookkeeping services	Ħ	Ħ	#	#	33	(D)	(D)	(D)	(D)
83, 89 <b>2, 9</b> 83	Social and other services	#	#	#	#	13 12	( <b>D</b> )	(D)	(D)	(D)
83 892, <b>9</b>	Other services	••	••	••	**	1 1	(D) (D)	(D) (D)	(D) (D)	(D) (D)

# Summary Statistics for Firms Subject to Federal Income Tax for Counties and for Places With 2,500 Inhabitants œ Table

[For meaning of abbreviations and symbols, see introductory text. For explanation of terms and comparability of 1977 and 1982 censuses, see appendix A. For information on geographic areas followed by Δ, see appendix F]

		All establishments	hments								Establishments with payroll	nts with pa	yroll						
							Total						Selected kir	nd-of-busin	Selected kind-of-business or operation groups	ion groups			
Geographic area			Unincorporated businesses or operations	orated ses or tions					Paid employees	Hotels, and lodging (SIC	Hotels, motels, and other lodging places (SIC 70)	Automotive repair, services, and garages (SIC 75)		Amusement and recreation services, including motion pictures (SIC 78, 79)	lent and services, motion rres 3, 79)	Health services, except hospitals (SIC 80, ex. 806)	ervices, nospitals ex. 806)	Legal services (SIC 81)	ervices 81)
	Num- ber	Receipts (\$1,000)	Individual proprie- torships (no.)	Partner- ships (no.)	Num- ber	Receipts (\$1,000)	Annual payroll (\$1,000)	First quarter payroll (\$1,000)	for pay period including March 12 (no.)	Num- ber	Receipts (\$1,000)	Num- ber	Receipts (\$1,000)	Num- ber	Receipts (\$1,000)	Num- ber	Receipts (\$1,000)	Num- ped	Receipts (\$1,000)
South Dakota	=	=	=	=	3 517	674 358	233 711	55 166	21 379	327	80 794	357	1.76 09	282	47 335	962	231 602	347	47 139
Aurora County	±	±	=	#	9	1 233	451	105	72	2	<u>O</u>	4	376	•	٠	2	<u>ê</u>	-	<u>Q</u>
Beadle County	<b>###</b>	===	###	<b>##</b> #	125 113 124	16 481 15 011 1 470	5 451 5 199 252	1 294	702 667 35	99'	<u>6</u> 6 '	850	2 830 1 613 1 217	<u>ων</u> -	- \$66	24,	5 019 5 019	თთ <b>'</b>	851 851
Bennett County	±	=	=	<b>±</b>	=	711	227	9	34	-	<u>0</u>	-	e	8	0	8	<u>Q</u>	-	<u>Q</u>
Bon Homme County	=	=	=	<b>‡</b>	23	1 985	829	139	61	2	<u>O</u>	2	ê	ო	141	7	1 004	4	163
Brookings County Brookings Balance of county	<b>###</b>	<b>###</b>	<b>##</b> #	<b>###</b>	168	16 257 15 011 1 246	5 949 5 454 495	1 392 1 269 123	657 569 88	<b>ω</b> ω'	<u>6</u> 6 '	<u>ನ</u> ಅ ಒ	1 722 1 406 316	~~ '	2 024 2 024	860	4 8 <u>0</u> <u>0</u>	00.	1 246 1 246
Brown County	<b>##</b> #	<b>##</b> #	<b>##</b>	###	245 221 24	50 128 46 493 3 635	18 643 17 140 1 503	4 618 4 262 356	1 651 1 444 207	55-	<u> </u>	<u>6</u> £ 4	3 250 2 854 396	<b>722</b>	1 760 1 631 129	252	6 78 00	200-	° 8€€
Brule County	±	=	=	<b>‡</b>	43	3 875	1 041	539	130	φ	1 192	φ	496	е	132	o	1 065	80	461
Buffalo County	=	=	=	#	2	<u>Q</u>	ê	<u>Q</u>	<u>Q</u>	•	•	2	<u>@</u>	•	•	•	•	•	•
Butte CountyBelle FourcheBalance of county	<b>##</b> #	===	<b>##</b> #	###	39	4 800	- 5 <u>6</u> 6	600%	\$ <u>6</u> 0	₩ <b>4</b> ←	<u>\$</u> 60	. თთ	636 636	604-	<u></u>	ဖဖ ၊	786	ωω'	925 925
Campbell County	=	=	=	#	S	192	4	5	9	8	<u>O</u>	,	•	•	•	•	•	_	0
Charles Mix County	<b>‡</b>	=	=	<b>‡</b>	37	3 482	903	223	142	က	<u>O</u>	ın	621	w	251	6	1 600	ო	315
Clark County	<b>‡</b>	=	=	<b>‡</b>	16	1 326	391	120	92	•	•	ო	172	-	<u>0</u>	က	578	2	<u>©</u>
Clay County	<b>##</b> #	<b>##</b> #	<b>##</b> #	<b>###</b>	440	4 8 6 0 0	- 5 <u>6</u> 6	£66	<u>\$</u> 00	44 '	<u>6</u> 6 '	es-	£ <u>0</u> 0	- N O	£66	66 ,	1 725 1 725 -	~~ '	475 475 -
Codington County Watertown Balance of county	<b>##</b> #	<b>##</b> #	###	###	121 4	25 627 24 811 816	8 715 8 486 229	2 111 2 034 77	863 846 17	<b>ω</b> ω'	<u>6</u> 6 '	50-	1 2 2 6 6 6	თთ '	1 131	££ '	8 357 8 357	रु रु '	1 843 1 843
Corson County	ŧ	±	=	=	8	<u>ê</u>	<u>ê</u>	<u>©</u>	<u>0</u>	•	•	•	•	•	•	-	0	-	<u>©</u>
Custer County	<b>‡</b>	=	#	<b>‡</b>	36	6 074	1 393	220	138	4	3 418	•	•	က	<u>Q</u>	ιΩ	1 270	ღ	166
Davison County	<b>###</b>	<b>###</b>	<b>##</b> #	<b>=</b> ==	126 123 3	23 804 23 480 324	8 706 8 615 91	2 037 2 018 19	805 795 10	44,	2 804 2 804	7 .	<u>6</u> 6 '	<b>ω</b> ω '	595	<del>1</del> 4-	5 8 <u>6</u> 6	თთ '	1 376 1 376
Day County	=	=	=	<b>‡</b>	83	2 670	504	122	79	4	400	2	<u>ê</u>	က	<u>Q</u>	4	626	က	251
Deuel County	=	=	=	#	=	798	183	45	24	•	,	2	<u>Q</u>	•	<u>Q</u>	n	<u>Q</u>	7	<u>Q</u>
Dewey County	=	=	=	<b>‡</b>	80	443	154	32	18	2	(Q)	•	•	2	0	-	<u>Q</u>	•	<u>©</u>
Douglas County	=	=	=	=	5	1 122	341	84	28	2	<u>Q</u>	၈	<u>@</u>	-	<u>Q</u>	ဇ	627	2	<u>©</u>
Edmunds County	=	=	#	=	=	1 717	725	152	8	•	•	0	<u>@</u>	•	•	9	1 321	-	<u>Q</u>
Fall River County	###	===	###	<b>###</b>	238	3 666 3 002 664	831 671 160	211 169 42	<u>\$</u>	50-	- %00	0'0	@'@	00'	<u>6</u> 6 '	257	800	ימטי	<u> </u>
Faulk County	=	=	#	=	Ξ	591	149	38	50	•	•	ო	<u>e</u>	-	<u>0</u>	က	354	-	0
Grant County	===	###	###	###	37	7 916 7 585 331	2 134 2 048 86	514 497 17	256 248 8	00'	<u> </u>	ω <i>ι</i> ν−	<u>\$60</u>	ωω '	<u>6</u> 6 '	~~ '	2 437 2 437	י מימי	380 380

Summary Statistics for Firms Subject to Federal Income Tax for Counties and for Places With 2,500 Inhabitants or More: 1982—Con Table 8.

Legal services (SIC 81) Num-ber 2 389 2 389 5 000 (D) Receipts (\$1,000) 3 074 281 1 304 1 489 252 9 0 760 9 9 0 9 327 ' <u>@</u> Health services, except hospitals (SIC 80, ex. 806) For explanation of terms and comparability of 1977 and 1982 censuses, see appendix A. For information on geographic areas followed by A, see appendix F] Selected kind-of-business or operation groups 99 8c 4c Per jag 2<u>0</u>0% 239 55 55 50 50 50 F6,6 000 0 0 6 6 \$<u>6</u>0 0 Amusement and recreation services, including motion pictures (SIC 78, 79) **δ**απο οα . 4 0 Ped Bed N 224 Receipts (\$1,000) 2 920 89998 9 9 351 202 0 0 0 ē6£6 Automotive repair, services, and garages (SIC 75) Establishments with payroll Num-ber Receipts (\$1,000) 507 542 8<u>0</u>40 0 0 474 99 66 <u>66,6</u> 0 Hotels, motels, and other lodging places (SIC 70) 41 Ped Fed 9 4-12 01 - . L Paid employees for pay period including March 12 (no.) 8<u>0</u>0 34 126 215 191 24 607 60 289 258 8260 First quarter payroll (\$1,000) 049 67 477 505 \$<u>6</u>0 203 8 33 48 203 588 554 34 Annual payroll (\$1,000) ã<u>⊖</u>⊖ 313 135 178 4 369 297 2 240 1 832 3 629 629 63 629 450 637 0 45 897 294 240 109 57 201 Total 16 531 1 198 8 903 6 430 3 105 362 342 020 \$<u>0</u>0 807 530 9 971 턴 Peg. 9 45 37 8 22 22 22 22 23 24 26 25 49 16 3-2 16 S 9 Partner-ships (no.) Unincorporated businesses or operations Individual proprie-torships (no.) ± ± ±±± ±±±± ±±± ± ± # # [For meaning of abbreviations and symbols, see introductory text. All establishments Num Ped # ### #### # # South Dakota-Geographic area Sioux Falls (part) A.
Balance of county. Balance of county -Spearlish Balance of county awrence County ---Balance of county incoln County ----Jackson County A. **Hutchinson County** Hanson County ---Hughes County ---yman County ---Hyde County ----Kingsbury County Jerauld County ---Hand County ---Jones County ---**Gregory County** Haakon County Harding County Hamlin County.

Receipts (\$1,000)

0 0

9 0 0

99

2 0 0 0 1 0 0 0 0 0 0 0 0

@ 0/ 0/ <del>4</del>

40,0

0

N က က က 99'

2 247

0 0 0

က

<u>@</u> <u>ê</u> <u>ê</u>

0

N

183

306

488 599 737

3 634

23

2 372

25

48

#

# #

65 8

153 164

2 -

0

က

629 049

589

. 20

846 846

9 133

2866 6 6

\$<u>6</u>6 6

10 00 00 OI

481 481

₹<u>6</u>6

100

245 161 84

490 376 114

2 183 1 657 526

128 520 608

442

0

9

0

9

0

=== = = ==== =

Minnehaha County ------

Miner County ---

Mellette County

Sturgis \_\_\_\_\_Balance of county

Meade County ----

McPherson County

Marshall County.

McCook County --

Sioux Falls (part) A.
Balance of county ...

Moody County -

Ξ

5550

28 92

9 9

층, 66 6

090

\$800

58 59 50 8

**€400** 

9 9

0

272

258

# Summary Statistics for Firms Subject to Federal Income Tax for Counties and for Places With 2,500 Inhabitants or More: 1982—Con. Table 8.

[For meaning of abbreviations and symbols, see introductory text. For explanation of terms and comparability of 1977 and 1982 censuses, see appendix A. For information on geographic areas followed by Δ, see appendix F]

		Legal services (SIC 81)	Receipts (\$1,000)		8 016	· 66	(Q)	217	<u>6</u> 6 '	(Q)	٠	<u>0</u> 0	(Q)	219	,	9869 869	448	461	367	1 685
		Lega (S	Num- ber		44	, <u>4</u> u	8	3	юю <sup>1</sup>	_	,	m m '	2	3	'	99,	4	7	48 =	00 0
	Sı	Health services, except hospitals (SIC 80, ex. 806)	Receipts (\$1,000)		37 637	· 66	280	514	1 640 656 984	(Q)	,	1 731	(D)	,	(Q)	1 079	1 194	949	1 866	9 788
	ion group	Health except (SIC 80	Num- ber		127	125	ĸ	10	യഗന	-	1	، س	-	•	N	77.	12	9	56,	56
	Selected kind-of-business or operation groups	Amusement and recreation services, including motion pictures (SIC 78, 79)	Receipts (\$1,000)		10 945	5 910 5 035	141	87	<u>0</u> 0 '	•	1	<u> </u>	(D)	(Q)	(Q)	400	(D)	(Q)	444 393 51	911
	nd-of-busi	Amuser recreatio includir pic	Num- ber		49	33	4	'n	1 1 1	•	•	e − α	-	-	•	257	ю	ო	V46	= 5
payroll	Selected ki	Automotive repair, services, and garages (SIC 75)	Receipts (\$1,000)		17 053	15 432	273	387	<u>6</u> 6 '	*	1	<u>0</u> 00	I	g g	(Q)	6 <u>0</u> 0	920	(Q)	8 6 6 6	1 403
nts with		Automo servic gal (SI	Num- ber		45	59	4	4	'	1	4	0	1	•	-	040	S.	0	24-	o i
Establishments with payroll		Hotels, motels, and other lodging places (SIC 70)	Receipts (\$1,000)		19 017	15 826 3 191	412	(Q)	414 (D)	ı		<u>6</u> 6 '	(Q)	(Q)	(Q)	373 373	(Q)	(Q)	776 (D) (D)	1 682
		Hotels and lodgir (S	Num- ber		92	20.22	6	ı	ဖကက	,	1	'	-	Ø	2	44'	-	е	0 1 0	91
		Paid employees	for pay period including March 12 (no.)		3 766	3 23 23 3 3	9/	49	189 66 123	(Q)	(Q)	148 140 8	19	17	28	115	145	153	179 163 16	808
			First quarter payroll (\$1,000)		9 554	9 145 (D)	102	06	229 99 130	(Q)	<u>Q</u>	282 274 8	35	21	2	201 196 5	245	249	374 344 30	1 978
	Total		Annual payroll (\$1,000)		42 027	39 3(5) (D)	405	390	1 036 428 608	(Q)	(Q)	1 159 1 134 25	136	62	336	1 016 994 22	994	1 750	1 643 1 513 130	8 049
			Receipts (\$1,000)		136 379 (D)	125 095 (D)	1 927	1 685	3 325 1 551 1 774	(Q)	(Q)	2 755 2 660 95	499	355	841	3 870 3 684 186	3 499	5 673	5 980 5 236 744	21 834
			Num- ber		595	529 65	22	27	21	ın	0	17	7	<b>6</b> 0	80	36	32	34	51 10	111
		rated s or ns	Partner- ships (no.)		==	<u></u> ===	=	<b>±</b>	###	=	=	===	=	=	=	===	=	#	===	#:
ments		Unincorporated businesses or operations	Individual proprietorships (no.)		±±	===	=	=	###	=	=	###	=	=	#	===	=	=	===	#:
All establishments			Receipts (\$1,000)		‡‡	===	=	=	###	=	±	===	=	#	=	===	=	<b>‡</b>	###	#:
			Num- ber		==	===	=	=	###	=	#	###	=	#	#	###	=	#	===	#:
		Geographic area		South Dakota— Con.		Rapid City	Perkins County	Potter County	Sisseton Sasseton Balance of county	Sanborn County	Shannon County	Spink County Redfield Balance of county	Stanley County	Sully County	Todd County	Tripp County	Turner County	Union County	Walworth County MobridgeBalance of county	Yankton County

# Table 9. Counties Ranked by Volume of Receipts of Firms Subject to Federal Income Tax: 1982

[Includes only establishments with payroll. For meaning of abbreviations and symbols, see introductory text. For explanation of terms and comparability of 1977 and 1982 censuses, see appendix A. For information on geographic areas followed by  $\Delta$ , see appendix F]

			Cumula	tive				Cumula	ative
Geographic area	Rank <sup>1</sup>	Receipts (\$1,000)	Receipts (\$1,000)	Percent of State total	Geographic area	Rank <sup>1</sup>	Receipts (\$1,000)	Receipts (\$1,000)	Percent of State total
South Dakota	(X)	674 358	674 358	100.0	South Dakota—Con.				
Minnehaha Pennington Brown Codington	1 2 3	216 131 136 379 50 128 25 627	216 131 352 510 402 638 428 265	32.0 52.3 59.7 63.5	Day	31 32 33 34 35	2 670 2 619 2 372 1 985 1 927	639 998 642 617 644 989 646 974 648 901	94.9 95.3 95.6 95.9 96.2
Yankton	6 7 8	23 804 21 834 18 956 16 531	452 069 473 903 492 859 509 390	70.3 73.1 75.5	Hand Edmunds McPherson Haakon Potter	36 37 38 39 40	1 885 1 717 1 715 1 700 1 685	650 786 652 503 654 218 655 918 657 603	96.5 96.8 97.0 97.3 97.5
Beadle Brookings Lincoln Grant	9 10 11 12	16 481 16 257 9 808 7 916	525 871 542 128 551 936 559 852	78.0 80.4 81.8 83.0	Clark Aurora Hamlin Douglas Jones	41 42 43 44 45	1 326 1 233 1 137 1 122 1 101	658 929 660 162 661 299 662 421 663 522	97.7 97.9 98.1 98.2 98.4
Lake Meade Custer	13 14 15	7 362 7 128 6 074	567 214 574 342 580 416	84.1 85.2 86.1	Hyde	46 47 48 49 50	930 872 841 807 798	664 452 665 324 666 165 666 972 667 770	98.5 98.7 98.8 98.9 99.0
Walworth Union Sutte Clay Brule	16 17 18 19 20	5 980 5 673 4 048 4 036 3 875	586 396 592 069 596 117 600 153 604 028	87.0 87.8 88.4 89.0 89.6	Bennett	51 52 53 54 55	711 591 530 499 443	668 481 669 072 669 602 670 101 670 544	99.1 99.2 99.3 99.4 99.4
Tripp	21 22 23 24 25	3 870 3 666 3 634 3 499 3 482	607 898 611 564 615 198 618 697 622 179	90.1 90.7 91.2 91.7 92.3	Lyman Sully Harding Campbell Buffalo	56 57 58 59 (X)	439 355 204 192 (D)	670 983 671 338 671 542 671 734 (X)	99.5 99.6 99.6 99.6 (X)
Roberts	26 27 28 29 30	3 325 3 105 2 993 2 971 2 755	625 504 628 609 631 602 634 573 637 328	92.8 93.2 93.7 94.1 94.5	Corson	(X) (X) (X) (X) (X)	(D) (D) (D) (D) (D) (D)	(X) (X) (X) (X) (X) (X)	XXXXXXXXXXXXXXXXXXXXXXXXXXXXXXXXXXXXXX

¹Counties with suppressed receipts (if applicable) are listed at end of table rather than by rank to avoid disclosing data for individual companies.

# Table 10. Places With 2,500 Inhabitants or More Ranked by Volume of Receipts of Firms Subject to Federal Income Tax: 1982

[Includes only establishments with payroll. For meaning of abbreviations and symbols, see introductory text. For explanation of terms and comparability of 1977 and 1982 censuses, see appendix A. For information on geographic areas followed by  $\Delta$ , see appendix F]

			Cumula	tive				Cumula	tive
Geographic area	Rank <sup>1</sup>	Receipts (\$1,000)	Receipts (\$1,000)	Percent of State total	Geographic area	Rank <sup>1</sup>	Receipts (\$1,000)	Receipts (\$1,000)	Percent of State total
South Dakota	(X)	674 358	674 358	100.0	South Dakota-Con.				
Sioux Falls Rapid City Aberdeen Watertown Mitchell	1 2 3 4 5	202 333 125 095 46 493 24 811 23 480	202 333 327 428 373 921 398 732 422 212	59.1		13 14 15 16 17	5 236 3 684 3 002 2 660 2 093	504 972 508 656 511 658 514 318 516 411	74.9 75.4 75.9 76.3 76.6
Yankton	6 7 8 9 10 11 12	19 152 15 011 15 011 8 903 7 585 6 342 5 520	441 364 456 375 471 386 480 289 487 874 494 216 499 736	67.7 69.9 71.2 72.3	Sisseton Lead Brandon City Belle Fourche Box Elder Pierre Vermillion	18 19 20 (X) (X) (X)	1 551 1 198 443 (D) (D) (D)	517 962 519 160 519 603 (X) (X) (X) (X)	76.8 77.0 77.1 (X) (X) (X) (X)

<sup>1</sup>Places with suppressed receipts (if applicable) are listed at end of table rather than by rank to avoid disclosing data for individual companies.

# APPENDIX A. General Explanation

#### **CENSUS COVERAGE AND METHODOLOGY**

Structure and method of enumeration—Firms in the 1982 Census of Service Industries were divided into the nonmail universe and mail universe. The coverage and the method of obtaining census information from each follow:

1. The nonmail universe consists of selected small employers, i.e., single-establishment firms with payroll below a specified cutoff. (The term "employers" refers to firms with one or more paid employees at any time during 1982 as shown in the active administrative records of other Federal agencies, whether or not they were subject to payment of Federal Insurance Contributions Act (FICA) taxes.) Although the cutoff varied by kind of business, small employers generally were firms with one to four employees; they represented about 10 percent of total receipts of establishments covered in the census.

Data on receipts, payroll, and employment for employer firms below the cutoff were derived or estimated from administrative records of other Federal agencies, except for a 10-percent sample of small employer firms in classifications for which specialized data requirements precluded reliance solely on administrative records sources.

- 2. The mail universe consists of firms for which information was obtained basically by means of a mail canvass and includes:
  - a. Large employers, i.e., all employer firms above the size cutoff referred to in section 1. above. Within this category, a report of company organization is conducted periodically to identify firms which operated establishments at more than one location and to obtain information on payroll and mid-March employment at each location. The 1981 Report of Company Organization was used as a coverage check in the census. In the census mailing package containing the appropriate 1982 questionnaires, multiestablishment firms also were sent a form to use in updating the list of establishments with those opened since 1981.
  - b. The 10-percent sample of small employer firms in classifications for which specialized data requirements precluded reliance solely on administrative records sources (see section 1 above). These were sent the census mailing packages containing the appropriate 1982 questionnaire.

Method of classifying kinds of business—The service industries classifications for all establishments were based on the Standard Industrial Classification (SIC) Manual.¹ However, the method of assigning these classifications, and the level of detail at which establishments were classified, differed between the non-mail and mail universes as follows:

1. The nonmail universe was classified on the basis of the most current census kind-of-business classification available from one of the Bureau's current sample surveys or the 1977 census. Otherwise, the classification was obtained from the administrative records of other Federal agencies.

If the census or administrative record classification proved inadequate (none corresponded to a 1982 census classification in the detail required for employers), the firm was sent a brief inquiry requesting information necessary to assign a 1982 census kind-of-business code.

 Establishments in the mail universe were classified on the basis of their self-designation, answers to questions on receipts by type of service provided, and other special inquiries.

# COMPARABILITY OF THE 1977 AND 1982 CENSUSES

The 1977 and 1982 censuses were conducted under similar conditions and procedures except for the following:

Geographic areas—The boundaries of a number of areas for which data are shown in the 1982 census are not the same as in the 1977 census because of annexations, other boundary changes, redefinitions of SMSA's, and changes in qualifying criteria since 1977.

In 1977, separate data were published for certain census-defined, unincorporated places with 25,000 inhabitants or more. For 1982, data for census-defined, unincorporated places are no longer shown separately, but are included as part of the "remainder of county" statistics. In addition, improved methods, used in the 1982 census for determining the proper geographic areas into which businesses are tabulated within a given county, resulted in a number of businesses that were not tabulated as part of the "remainder of county" statistics in previous censuses being included within the "remainder of county" for 1982.

<sup>&</sup>lt;sup>1</sup>Standard Industrial Classification Manual: 1972. For sale by Superintendent of Documents, U.S. Government Printing Office, Washington, D.C. 20402. Stock No. 041-001-00066-6. 1977 Supplement, Stock No. 003-005-00176-0.

In 1977, special economic urban areas (see Geographic Areas Covered in introductory text) in New England qualified for separate publication if they had an urban population of at least 2,500 and a total population of at least 10,000. For 1982, the urban population requirement has been eliminated, and the area must have a population of 10,000 to qualify for separate publication.

Nonemployer firms—In 1977 and prior censuses, the combined data for all establishments (nonemployer firms plus establishments of employer firms) were presented for selected kind-of-business classifications, including all 2-digit major industry groups. For these censuses, data for nonemployer firms were obtained from administrative records of the Internal Revenue Service (IRS) based on business tax returns. For 1982, data for nonemployers and the combined data for all establishments are not available. These data could not be published as planned because many businesses were miscoded by the IRS into various miscellaneous categories rather than in the specific kinds of business. As a result, when the IRS supplied the Bureau of the Census with the kind-of-business codes derived from information reported for 1982 by businesses on IRS form 1040, Schedule C, the Bureau found that there were proportionately far more businesses classified in miscellaneous categories for 1982 than for 1977. The Bureau of the Census and the IRS are taking steps to ensure that data can be published for all establishments by kind of business in the 1987 and subsequent censuses.

Scope - In the 1977 Census of Service Industries, data were presented in the Geographic Area Series of reports in two separate segments. One segment was comprised of establishments of firms subject to Federal income tax and classified in industries covered in censuses prior to 1977.2 The second segment was comprised of two sections. One section included establishments of firms which were subject to Federal income tax but classified in industries which were not covered in the censuses prior to 1977.3 Also included in this section was arrangement of passenger transportation (SIC 4722). The other section included all firms that were exempt from Federal income tax under provisions of section 501 or 521 of the Internal Revenue Code.⁴ Establishments of firms subject to Federal income tax were tabulated separately from those exempt from Federal income tax. The 1982 Census of Service Industries eliminates this segmentation. However, the taxable/tax-exempt distinction is maintained.

Some industries covered in the 1977 census were not covered for 1982: SIC's 806, 821, 822, 863, and 865. SIC 4722, which was included in the 1977 Census of Service Industries, is now published as part of the 1982 report, Selected Statistics for Transportation Industries, part of the 1982 Census of Transportation.

Federal income tax status/kind-of-business combinations—In the 1977 Census of Service Industries, firms were classified based on Federal income tax filing requirements. This classification was based primarily upon the response to an inquiry on the census questionnaire. Establishments which indicated that all or part of their income was exempt from Federal income tax under provision of section 501 or 521 of the IRS code were classified as tax-exempt; establishments indicating no such exemption were classified as taxable. For establishments in the nonmail universe, the tax status classification was based upon the type of tax return filed by the firm or organization.

For the most part, in 1977, establishments were grouped for publication according to their tax status. However, a few kinds of business<sup>5</sup> were assumed to be exempt from Federal income tax, and were tabulated with the tax-exempt category. Establishments of firms that were exempt from Federal income tax, but which were in a kind of business not generally expected to be exempt, were tabulated in a miscellaneous kind-of-business category.

For the 1982 census, the same kinds of business<sup>5</sup> are definitionally considered exempt from Federal income tax, certain kinds of business<sup>6</sup> are tabulated according to their tax status, and the remaining kinds of business are definitionally considered subject to Federal income tax. The miscellaneous kind-of-business category of firms exempt from Federal income tax has been eliminated.

Volume measure—For 1982, as in previous censuses, the basic dollar volume measure for firms subject to Federal income tax is receipts; however, for 1982 the basic dollar volume measure for the tax-exempt category is revenue. For 1977, expenses was used as the basic measure. For 1982, expenses data are shown in table 2 for comparison to 1977. (See definitions of receipts, revenue, and expenses in the Explanation of Terms section below.)

#### **EXPLANATION OF TERMS**

Establishments — An establishment is a single physical location at which business is conducted. It is not necessarily identical with a company or enterprise, which may consist of one establishment or more. Statistics for service industries represent a summary of reports for individual establishments rather than companies. For cases where a census report was received, separate information was obtained for each location where business was conducted. When administrative records of other Federa agencies were used instead of a census report, no information was available on the number of locations operated Estimates of this number were derived from a sample and will be provided in the service industries report Miscellaneous Subjects (SC82-I-4). Each census report was tabulated according to the physical location at which

<sup>&</sup>lt;sup>2</sup>SIC's 701; 703; 72; 73; 75; 76; 78; 79; 8072; 81; 891.

<sup>&</sup>lt;sup>3</sup>SIC's 702; 704; 80 ex. 8072; 82; 83; 89 ex. 891.

<sup>4</sup>SIC's 4722; 84; 86 ex. 866; and other SIC's also mentioned in footnotes 2 and 3.

<sup>&</sup>lt;sup>5</sup>SIC's 84; 86 ex. 866; 8111 pt..

<sup>&</sup>lt;sup>6</sup>7011 pt., 7032, 7041, 7391, 7392, 7397, 7922, 7929, 7997, 799 pt., 8051, 8059, 8081, 8091, 82, 83, and 8922.

the business was conducted. The count of establishments in this publication represents the number in business at the end of the year.

A comparison of the number of establishments in business at the end of the year versus the number active any time during the year for the United States as a whole is presented by kind-of-business group in appendix G of the United States Summary report included as part of this series.

When two activities or more were carried on at a single location under a single ownership, all activities generally were grouped together as a single establishment. The entire establishment was classified on the basis of its major activity and all data for it were included in that classification. However, when distinct and separate economic activities (for which different industry classification codes were appropriate) were conducted under the same ownership at a single location, and when conditions prescribed by the SIC manual for recognizing the existence of more than one establishment were met, separate establishment reports for each of the different activities were obtained in the census.

Leased service departments (separately owned businesses operated as departments or concessions of another service establishment or of a retail business under another ownership, such as a separately owned shoe shine parlor in a barber shop or a beauty salon in a department store) are treated as separate service establishments for census purposes. Leased retail departments located in service establishments (e.g., a gift shop located in a hotel) are considered separate retail establishments.

Firms—A firm is a business organization or entity consisting of one domestic establishment (location) or more under common ownership or control. For economic census purposes, the terms "firm" and "company" are synonymous.

Receipts (Basic dollar volume measure for service establishments of firms subject to Federal income tax)— Includes receipts from customers or clients for services rendered, from the use of facilities, and from merchandise sold during 1982 whether or not payment was received in 1982, except for health practitioners, legal services, and architectural, engineering and surveying services, which reported on a cash basis (payments received in 1982 regardless of when services were rendered). Gasoline, liquor, tobacco, and other excise taxes, which are paid by the manufacturer or wholesaler and included in the cost of goods purchased, are also included.

Receipts are net after deductions for refunds and allowances for merchandise returned by customers. Receipts do not include sales, occupancy, admissions, or other taxes collected from customers and remitted directly by the firm to a local, State, or Federal tax agency; nor do they include nonoperating income from such sources as interest, investments, or sale or rental of real estate.

Receipts in this report do not include service receipts of manufacturers, wholesalers, retail establishments, or other businesses whose primary activity is other than service. They do, however, include receipts other than

from services rendered (e.g., sale of merchandise to individuals or other businesses) by establishments primarily engaged in performing services and classified in the service industries.

Although the count of establishments in this report represents the number in business at the end of the year, the receipts figures include receipts of all establishments in business at any time during the year.

Revenue (Basic dollar volume measure for firms exempt from Federal income tax)—Includes revenue from customers or clients for services rendered and merchandise sold during 1982 whether or not payment was received in 1982. Also included are income from interest, dividends, gross contributions, gifts, and grants (whether or not restricted for use in operations), rents, royalties, dues and assessments from members and affiliates, and net receipts from fundraising activities. Receipts from taxable business activities, as well as tax-exempt activities, are included.

Revenue does not include sales, admissions, and other taxes collected by the organization from customers or clients and paid directly to a local, State, or Federal tax agency; income from the sale of real estate, investments, or other assets; receipts of separately operated departments, concessions, etc., which are leased to others; and amounts transferred to operating funds from capital or reserve funds.

**Expenses**—Expenses include payroll, employee benefits, interest and rent, taxes, cost of supplies used for operation, depreciation expense, fees paid for fundraising, and other expenses charged to operations during 1982.

Expenses in this report exclude outlays for purchase of real estate; construction and all other capital improvements; funds invested; assessments or dues paid to the parent or other chapters of the same organization; and, for fundraising organizations, funds transferred to charities and other organizations.

Annual payroll—Payroll includes all forms of compensation such as salaries, wages, commissions, bonuses, vacation allowances, sick-leave pay, and the value of payments in kind (e.g., free meals and lodgings), paid during the year to all employees. Tips and gratuities received by employees from patrons and reported to employers are included. For corporations, it includes amounts paid to officers and executives; for unincorporated businesses, it does not include profit or other compensation of proprietors or partners. Payroll is reported before deductions for social security, income tax, insurance, union dues, etc. This definition of payroll is the same as that used by the Internal Revenue Service on form 941.

First quarter payroll—This item consists of payroll, as defined above, paid to persons employed at any time during the quarter January to March 1982.

Paid employees for pay period including March 12—Paid employees consist of the full-time and part-time employees, including salaried officers and executives of

corporations, who were on the payroll in the pay period including March 12. Included are employees on paid sick leave, paid holidays, and paid vacations; not included are proprietors and partners of unincorporated businesses. The definition of paid employees is the same as that used on IRS form 941.

Legal form of organization—The legal form of organization for firms in the mail universe was based on the response to the organization status inquiry on the various census forms. The legal form of organization of nonmail firms was generally based on administrative records of other Federal agencies.

Limited data are published in this series of reports for individual proprietorships and partnerships. A later service industries report, Establishment and Firm Size (Including Legal Form of Organization), SC82-I-1, will present data by the following legal forms of organization for firms subject to Federal income taxes:

- 1. Corporations.
- 2. Individual proprietorships.
- 3. Partnerships.
- 4. Other.

Auxiliary establishments—Each company included in this census was asked to identify and report separately auxiliary locations whose primary functions were to manage, administer, service, or support the activities of the other establishments of the company. Data for auxiliaries which primarily support service establishments are presented for selected industrial classifications in tables included in the United States Summary report of this series. Data for auxiliaries are presented for more detailed industry breakdowns in a subsequent report issued as part of the 1982 Enterprise Statistics reports.

## KIND-OF-BUSINESS CLASSIFICATIONS

Services, as defined in the 1972 SIC manual, include establishments primarily engaged in rendering a wide variety of services to individuals and business establishments.

Establishments covered by the census were assigned kind-of-business classifications according to the industry classifications defined in the 1972 SIC manual. When a more detailed classification than defined in the SIC manual was needed, additional kinds of business were identified within an SIC industry.

Some of the kind-of-business titles and/or codes used on several of the report forms are different from those in the 1972 SIC manual. The code variations do not affect the data tabulated in these publications, since all necessary adjustments are made during the data processing stage.

The basis for a kind-of-business classification is described above in Method of Classifying Kinds of Business. Descriptions for those kinds of business for which data are provided in this report follow.

## Hotels, Rooming Houses, Camps, and Other Lodging Places (SIC Major Group 70)

This group includes establishments engaged in providing lodging, or lodging and meals, and camping facilities. Hotels which provide accommodations for permanent residents, tourist homes, and residential mobile home parks are classified in Major Group 65, Real Estate.

Hotels, motor hotels, and motels (SIC 7011)—The SIC manual combines hotels and motels into a single classification, Hotels, motels, and tourist courts.

For large geographic areas, however, data are presented for the following subdivisions of this classification:

- 1. Hotels, 25 guestrooms or more.
- 2. Hotels, less than 25 guestrooms.
- 3. Motels, tourist courts.
- 4. Motor hotels.

The classification of individual establishments into hotels, motor hotels, and motels and tourist courts was based primarily on the respondent's self-designation.

Rooming and boarding houses (SIC 702)—Establishments renting rooms, with or without board, on a fee basis to permanent or transient guests. Homes for the aged, for children, and for the handicapped that provide additional services, other than nursing care, are classified in Residential care (SIC 836) and homes that provide nursing care in Nursing and personal care facilities (SIC 805). Houses run by membership organizations are classified in Organization hotels and lodging houses, on membership basis (SIC 704).

**Sporting and recreational camps (SIC 7032)**—Sporting and recreational camps providing lodging and meals or lodging only. These include children's camps, fishing camps, hunting camps, and dude ranches.

Trailering parks and camp sites for transients (SIC 7033)—Establishments providing overnight or short-term sites for trailers, campers, or tents. Residential mobile home parks are classified in Major Group 65, Real Estate.

Organization hotels and lodging houses, on membership basis (SIC 704)—Lodging houses and hotels operated by membership organizations for the benefit of their members and guests, and not open to the general public. Commercial hotels operated by such organizations are classified in Hotels, motor hotels, and motels (group 701). Resident homes for the aged and others in need of residential, social, and personal care are classified in Residential care (SIC 836).

# Personal Services (SIC Major Group 72)

This group includes establishments primarily engaged in providing services generally involving the care of one's

personal appearance or apparel, such as barber and beauty shops, dry-cleaning plants, laundries, and photographic studios.

For establishments classified in SIC 721, data for collecting and distributing units (branch outlets, pickup stations, terminals, or depots) owned and operated by a firm which does its own work are merged with those for the firm which owned them, and are not considered as separate establishments.

Power laundries, family and commercial (SIC 7211)—Establishments primarily engaged in operating mechanical laundries with steam or other power. Independently owned agencies for laundry plants are classified in SIC 7212. Laundries using small power equipment of household type are classified in SIC 7219. Excluded are establishments which have power laundry equipment, but which are primarily engaged in a specialty, such as industrial laundering, linen rental, or diaper service. These are classified in other categories within SIC 721.

Garment pressing, and agents for laundries and dry cleaners (SIC 7212)—Establishments primarily engaged in providing laundry and dry-cleaning services, but which have laundry and/or dry-cleaning work done by others. Independently owned collecting and distributing agencies serving dry-cleaning plants or power laundries are included in this classification.

Linen supply (SIC 7213)—Establishments primarily engaged in supplying, on a rental basis, such laundered linens as uniforms, aprons, table covers, bed linens, and towels. Establishments included in this classification may or may not operate their own power laundry facilities.

**Diaper service (SIC 7214)**—Establishments primarily engaged in supplying diapers (including disposable) and other baby linens to homes, usually on a rental basis. Such establishments may or may not operate their own power laundry facilities.

Coin-operated laundries and dry cleaning (SIC 7215) — Establishments primarily engaged in the operation of coin-operated laundry and/or dry-cleaning equipment. Included are establishments known as laundromats, launderettes, self-service dry cleaners, etc. Establishments which operate coin-operated laundering machines in apartment houses and similar locations are included. Establishments which rent coin-operated laundering machines (e.g., to apartment houses) are classified in SIC 7394.

For large geographic areas, data are presented for the following subdivisions of this classification:

- 1. Coin-operated laundries and dry-cleaning stores.
- 2. Coin-operated laundry machine routes.

Dry-cleaning plants, except rug cleaning (SIC 7216)—Plants primarily engaged in dry cleaning or dyeing apparel and household fabrics other than rugs for the general public. Establishments primarily engaged in cleaning and repairing rugs are classified in SIC 7217. Independently

owned agencies for cleaning plants are classified as SIC 7212. Establishments known as "tailor shops" or "cleaners" are included in this classification only if they do their own cleaning.

Carpet and upholstery cleaning (SIC 7217)—Plants primarily engaged in cleaning carpets and upholstered furniture. Establishments primarily engaged in rug repairing are classified in SIC 7699.

Industrial launderers (SIC 7218)—Establishments primarily engaged in supplying laundered or dry-cleaned work uniforms, wiping towels, safety equipment (gloves, flame resistant clothing, etc.), dust control items (treated mats or rugs, mops, tool dust covers, cloths, etc.), and similar items to industrial or commercial users. These items may belong to the industrial launderers and be supplied to users on a rental basis, or they may be the customer's own goods. Establishments included in this industry may or may not operate their own laundry or drycleaning facilities.

Laundry and garment services, n.e.c. (SIC 7219)— Establishments primarily engaged in furnishing other laundry services, including repairing, altering, and storing clothes for individuals, and in the operation of Chinese, French, and other hand laundries. Custom tailors and fur shops making fur apparel to custom order are classified in retail trade.

Photographic studios, portrait (SIC 722)—Establishments primarily engaged in photography for the general public. Included in this classification are portrait photographers and school, home, and transient photographers. Establishments primarily engaged in commercial photography are classified in SIC 7333. Establishments primarily engaged in film developing and/or print processing for the trade or for the general public are included in SIC 7395; those engaged in motion picture film processing are classified in SIC 7819.

Beauty shops (SIC 723)—Establishments primarily engaged in providing beauty services or both beauty and barber services. Schools for the instruction of beauticians are also included provided a clinic is operated in which a charge is made for services performed by students. Beauty shop concessions (owned and operated by concessionaires) in hotels, department stores, etc., are included. However, beauty shops owned by another business and operated as part of that other business (e.g., hotels, department stores) are not included.

Barber shops (SIC 724)—Establishments primarily engaged in providing barber services. Barber colleges are also included provided a charge is made for services performed by students. Barber shop concessions (owned and operated by concessionaires) in hotels and other places are included. However, barber shops owned by another business and operated as part of that other business (e.g., hotels) are not included.

Shoe repair, shoe shine, and hat-cleaning shops (SIC 725)—Establishments primarily engaged in repairing footwear, shining shoes, or cleaning and blocking hats. Shoe repair, shoe shine, or hat-cleaning departments operated as part of other service or retail establishments, such as valet shops, laundries; shoe stores, and department stores, are not included as separate service establishments unless independently owned and operated.

Funeral service and crematories (SIC 726) — Establishments primarily engaged in preparing the dead for burial, conducting funerals, and cremating the dead. Receipts include funeral merchandise sold and services provided directly by the establishments, such as caskets, burial clothing, and ambulance service. Also included in the receipts are reimbursements for expenditures made to other establishments for funeral-related merchandise sales and services, such as flower sales and livery service. Cemeteries, and crematories operated in conjunction with cemeteries, are classified in SIC 6553; crematories and burial services for pets, in SIC 0752.

Miscellaneous personal services (SIC 729) — Establishments primarily engaged in providing personal services, not elsewhere classified, such as Turkish baths; reducing salons; costume and formal wear rental; operation of coin-operated personal service machines, such as weighing machines, public lockers (except cold storage), pay toilets, etc.; social escort service; checkroom concessions; dressmaking service (material owned by customer); and income tax return preparation service. Establishments operating coin-operated amusement machines, such as pinball machines and juke boxes, are classified in SIC 7993. Coin-operated machine rental is classified in SIC 7394. Establishments which operate coin-operated laundering machines in apartment houses and similar locations are classified in SIC 7215.

For large geographic areas, data are presented for the following subdivisions of this classification:

- 1. Reducing salons and health clubs, except resorts.
- 2. Tax preparation services.
- 3. Other personal services, n.e.c.

## Business Services (SIC Major Group 73)

This group includes establishments primarily engaged in providing services, not elsewhere classified, to business enterprises on a fee or contract basis.

Advertising agencies (SIC 7311)—Establishments primarily engaged in preparing advertising (writing copy, art work, graphics, and other creative work); providing advertising consultation; and placing advertising in periodicals, newspapers, radio, television, or other advertising media, for clients on a commission or fee basis. Establishments which place advertising with media only (media buying services) are classified in SIC 7319. Establishments which provide commercial art for advertising, but do not place the advertising with media, are

classified in SIC 7333. Establishments which write copy, but do not place advertising with media, are classified in SIC 8999. Establishments which solicit advertising for nonaffiliated radio, television, newspapers, or magazines are classified in SIC 7313.

Outdoor advertising services (SIC 7312)—Establishments primarily engaged in the preparation and presentation of poster displays and painted and electric displays (principally outdoors) on panels, bulletin boards, and frames. Such establishments may (as incidental services) construct, repair, and maintain display boards and post advertisements. Sign painting shops are classified in SIC 7399. Shops which make neon signs to order are classified in manufacturing. Establishments primarily engaged in erecting signs are classified in construction.

Radio, TV, and publishers' advertising representatives (SIC 7313)—Establishments primarily engaged in soliciting advertising on a fee basis for (nonaffiliated) newspapers, magazines, and other publications or for radio and television stations. Advertising sales offices operated by these media are classified as auxiliaries and are not included in this census.

Advertising, n.e.c. (SIC 7319)—Establishments primarily engaged in furnishing advertising services, not elsewhere classified, such as handbill distribution, distribution of samples, and transit advertising. Establishments which are primarily engaged in providing commercial art or graphics for the advertising industry are classified in SIC 7:333. Establishments primarily engaged in mail advertising services, compiling and selling mailing lists, and related services are classified in SIC 7331.

Consumer credit reporting agencies, mercantile reporting agencies, and adjustment and collection agencies (SIC 732)—Establishments primarily engaged in mercantile and consumer credit reporting or the collection or adjustment of claims. Centralized charge services are classified in SIC major group 61. Insurance adjustment agencies and loan companies are also excluded from this census.

For large geographic areas, data are presented for the following subdivisions of this classification:

- 1. Adjustment and collection agencies.
- 2. Mercantile reporting agencies.
- 3. Consumer credit reporting agencies.

Direct mail advertising services (SIC 7331)—Establishments primarily engaged in furnishing services; for direct mail advertising, such as creating, producing, and mailing of direct mail advertising. This industry also includes establishments primarily engaged in compiling; and selling mailing lists. Establishments primarily engaged in reproducing direct mail copy to order, but which perform none of the other direct mail advertising services, are classified in SIC 7339. Establishments engaged only, in printing the copy are classified in manufacturing.

Blueprinting and photocopying services (SIC 7332)— Establishments primarily engaged in reproducing drawings, plans, maps, or other copy, by blueprinting or photocopying. Printing, including "quick printing," is classified in manufacturing.

Commercial photography, art, and graphics (SIC 7333)—Establishments engaged in performing graphics, commercial art, or commercial photography services for advertising agencies, publishers, and other business and industrial users. Producers of still and slide films are included here. Establishments engaged in medical photography and art are classified in SIC 8091. Art, except commercial and medical, is classified in SIC 8999. Establishments primarily engaged in portrait photography are classified in SIC 7221.

For large geographic areas, data are presented for the following subdivisions of this classification:

- 1. Commercial photography.
- 2. Commercial art.
- 3. Graphic arts and related design and commercial photography, n.e.c.

Stenographic services; and reproduction services, n.e.c. (SIC 7339)—Establishments primarily engaged in furnishing stenographic services and establishments primarily engaged in mimeographing, rotoprinting, multilithing, and reproduction services. Not included in this industry are establishments primarily engaged in printing (included in manufacturing), blueprinting and photocopying (SIC 7332), and duplicating in connection with direct mail advertising (SIC 7331).

Window cleaning (SIC 7341)—Establishments primarily engaged in cleaning windows in structures.

Disinfecting and exterminating services (SIC 7342)— Establishments primarily engaged in providing disinfecting and deodorizing services and in exterminating insects, rodents, and other pests.

Cleaning and maintenance services, n.e.c. (SIC 7349)—Establishments primarily engaged in furnishing, to structures, cleaning and maintenance services, not elsewhere classified, such as janitorial services, floor waxing, and office cleaning. General building maintenance service is included, but general repair contractors primarily engaged in building repair and maintenance work, or in the cleaning of building exteriors by sand or steam blasting, or in cleaning up after construction, are classified in construction.

News syndicates (SIC 735)—Establishments primarily engaged in furnishing news, pictures, features, etc., and in supplying news reporting services to newspapers, periodicals, and radio and television broadcasters. Non-profit syndicates operated on a membership basis and commercial (nonmembership) news syndicates are both included in this classification. Separate establishments of newspaper and periodical publishers which are engaged in gathering news are classified as auxiliaries.

Employment agencies (SIC 7361)—Establishments primarily engaged in providing placement and employment services to employers or those seeking employment. Modeling agencies and nurses' registries are included. Theatrical, radio, and television employment agencies are classified in SIC 7922; motion picture casting bureaus, in SIC 7819; and establishments engaged in furnishing help to other businesses, in SIC 7362.

Help supply services (SIC 7362)—Establishments primarily engaged in supplying help (except agricultural) to other businesses on a contract basis. The help supplied is on the payroll of the supplying establishment. Included are establishments known as "labor pools" and "contract labor offices." Establishments primarily engaged in providing placement and employment services are classified in SIC 7361.

For large geographic areas, data are presented for the following subdivisions of this classification:

- 1. Office help supply services.
- 2. Help supply, except office workers.

Facilities management services (SIC 7369) — Establishments, not elsewhere classified, primarily engaged in providing personnel to operate specified facilities or to provide services on a fee or contract basis within another business (or government) establishment or installation. Establishments primarily providing one specialized service are classified in the specialized industry, e.g., janitorial service is included in SIC 7349. Management service only is classified in SIC 7392. Computer facilities management is classified in SIC 7374. Establishments which provide both management and staff to operate a business are classified according to the type of activity of the business operated.

Computer programming and other software services (SIC 7372)—Establishments primarily engaged in providing services in computer programming, systems design and analysis, and other computer software. Establishments primarily engaged in the reproduction and sale of prepackaged computer programs and other software may be included here. When not computer related, these services are classified in SIC 7392.

Data processing services (SIC 7374)—Establishments primarily engaged in providing data processing services to others. Service may consist of complete processing and preparation of reports from data supplied by the customer or it may be specialized, such as keying or making data processing equipment available to others on an hourly or time-sharing basis. Also included are establishments primarily engaged in the management and operation of the computer and data processing facilities of others on a continuing basis.

For large geographic areas, data are presented for the following subdivisions of this classification:

- 1. Data processing services, except facilities management.
- 2. Computer facilities management.

Computer related services, n.e.c. (SIC 7379)—Establishments primarily engaged in providing computer-related services, not elsewhere classified. Renting and leasing of computers and related data processing equipment is included here, except for finance leasing, which is classified in SIC major group 61. Direct leasing by computer manufacturers is classified in manufacturing or wholesale trade. Also included here are establishments engaged in repair and maintenance of computers, and computer consulting services.

Research and development laboratories (SIC 7391)—Establishments primarily engaged in laboratory or other physical research and development activities on a fee or contract basis. Research and development laboratories which perform supporting services for other establishments of the same company are classified as auxiliary to the establishments serviced and are not included here. Also excluded from this classification are establishments engaged in speculative research and development with the intent to manufacture the products of the research or to license others for the use of the patents or processes developed. Nonprofit research agencies funded primarily by investments, grants, or contributions are classified in SIC 8922.

Management, consulting, and public relations services (SIC 7392)—Establishments primarily engaged in furnishing a wide variety of general or specialized management, consulting, or public relations services, such as business analysis, business research, efficiency planning, industrial management, market research, personnel management, and traffic consulting, on a contract or fee basis. Establishments primarily engaged in computer related systems analysis, systems engineering, operations research, and other software services, including computer programming services, are classified in SIC 7372. Management and operation of a business, where operating staff as well as management are provided, is classified in the industry of the establishment managed, e.g., hotel management and operation.

For large geographic areas, data are presented for the following subdivisions of this classification:

- 1. Management and administrative services.
- 2. Public relations services.
- 3. Management consulting services.
- 4. Economic and sociological research.
- 5. Consulting services, n.e.c.

Detective agencies and protective services (SIC 7393)—Establishments primarily engaged in providing personnel for detective, investigative, patrolling, night watching, or personal protection services for businesses and/or individuals. Establishments primarily engaged in installation, maintenance, and monitoring of mechanical protective devices, such as burglar and fire alarm systems, are classified here, but establishments engaged only in the installation of such devices are included in construction,

and establishments engaged only in the sale and installation of such devices are classified in wholesale or retail trade. Armored car services are also included in this industry.

For large geographic areas, data are presented for the following subdivisions of this classification:

- 1. Detective agencies and guard services.
- 2. Armored car services.
- 3. Burglar and fire alarm systems.

Equipment rental and leasing services (SIC 7394) -Establishments primarily engaged in renting or leasing (except finance leasing) of machinery, tools, and other equipment, including heavy construction and earth moving equipment. Establishments primarily engaged in finance leasing are classified in SIC major group 61. Establishments renting and leasing automobiles and trucks without drivers are classified in SIC 751; those renting automobiles with drivers, in SIC major group 41. Establishments renting trucks with drivers are classified in transportation; personal items such as lockers (other than refrigerated), clothes, and pillows, in SIC 7299; amusement and recreation items such as bicycles, canoes, and beach chairs and accessories, in SIC 7999; and commercial boats, in SIC major group 44. Direct leasing of machinery or equipment by the manufacturer is classified in manufacturing or wholesale trade. Establishments primarily leasing computer time, including time-sharing services, are classified in SIC 7374; those leasing or renting computers or data processing equipment, in SIC 7379.

For large geographic areas, data are presented for the following subdivisions of this classification:

- 1. Equipment rental.
- 2. Equipment leasing, except finance leasing.
- 3. Leasing or rental of heavy construction equipment without operators.
- 4. Rental of heavy construction equipment with operators.

Photofinishing laboratories (SIC 7395)—Establishments primarily engaged in the developing of films and in photoprinting and enlarging for the trade and/or for the general public. Data for retail outlets (kiosks) for the pickup and delivery of film, which are owned and operated by photofinishing laboratories, are merged with data for the laboratory which owns them, and are not treated as separate establishments. Establishments primarily engaged in processing motion picture films for the motion picture and television industries are classified in SIC 7819.

Trading stamp services (sales offices) (SIC 7396)— Establishments primarily engaged in selling trading stamps or merchandise coupons to merchants. The redemption stores of trading stamp companies are not included here, but are classified as auxiliary to this industry. Testing laboratories and facilities (SIC 7397)—Establishments primarily engaged in product testing on a fee or contract basis. Testing laboratories which perform supporting services for other establishments of the same company are classified as auxiliary to the establishments serviced and are not included here. Noncommercial testing laboratories are also included in this category. Testing services for education or personnel (not providing instruction or training) are classified in SIC 7392.

Business services, not elsewhere classified (SIC 7399)—Establishments primarily engaged in furnishing business services, not elsewhere classified, such as auctioneers' establishments (service only), business brokers, drafting service, independent lecture bureaus, inspection service, printing brokers, notary publics, and decorating or trimming shop windows.

For large geographic areas, data are presented for the following subdivisions of this classification:

- Sign painting shops—Establishments primarily engaged in making signs to individual order or in doing office door and window lettering. Establishments primarily engaged in making signs other than on a custom basis and neon sign manufacturers are classified in manufacturing.
- 2. Interior designing—Establishments primarily engaged in advising clients on the selection of furniture, draperies, rugs, and other interior decorations on a fee or commission basis. Establishments providing an interior designing service, but primarily engaged in the sale of merchandise, are not included. Painting and papering contractors who frequently call themselves "interior decorators" are classified in construction.
- 3. Telephone answering services—Establishments primarily engaged in transmitting telephone messages to their clients.
- 4. Water softening services Establishments primarily engaged in softening water by chemical treatment or other method.
- 5. Packaging and labeling services—Establishments primarily engaged in packaging and labeling products, on a contract or fee basis, in packages or other containers normally intended for retail distribution. Companies primarily engaged in packing, crating, and otherwise preparing goods for shipping are classified as transportation.
- 6. Miscellaneous business services, n.e.c.—Establishments primarily engaged in furnishing business services, not elsewhere classified.

# Automotive Repair, Services, and Garages (SIC Major Group 75)

This group includes establishments primarily engaged in furnishing automotive repair, parking, rental, and other services to the general public. Similar facilities owned and operated by concerns for their own use and not available

to the general public are treated as auxiliary establishments of those concerns and are not included here. Automobile repair departments maintained by establishments engaged in the sale of new automobiles are classified in retail trade, as are gasoline service stations (where sales of merchandise (including fuel) exceed repair receipts). Automobile driving instruction is classified in SIC 8299.

Automotive rental and leasing, without drivers (SIC 751)—Establishments primarily engaged in daily or extended-term rental or leasing of passenger automobiles, trucks, truck tractors and trailers, and other automotive equipment without drivers. Establishments primarily engaged in renting automobiles with drivers are out of scope; those renting or leasing trucks with drivers are classified in SIC group 421; and those renting or leasing heavy construction and earth moving equipment are classified in SIC 7394. Establishments primarily engaged in finance leasing are classified in SIC major group 61.

For large geographic areas, data are presented for the following subdivisions of this classification:

- Passenger car rental, without drivers (SIC 7512 Part) — Establishments primarily engaged in the shortterm rental of passenger cars without drivers. Data for separate automotive rental offices or concessions (e.g., airport locations) in the same metropolitan area, for which a common fleet is maintained, are merged, and are not considered separate establishments.
- 2. Passenger car leasing, except finance leasing (SIC 7512 Part)—Establishments primarily engaged in extended-term leasing of passenger cars without drivers. These establishments may or may not provide maintenance of the vehicle as part of the lease contract.
- 3. Truck rental, without drivers (SIC 7513 Part)— Establishments primarily engaged in the short-term rental of trucks, truck tractors, or semitrailers without drivers.
- 4. Truck leasing, except finance leasing (SIC 7513 Part) Establishments primarily engaged in extended-term leasing of trucks, truck tractors, or semitrailers without drivers. These establishments may or may not provide maintenance of the vehicle as part of the lease contract.
- Utility trailer and recreational vehicle rental (SIC 7519) — Establishments primarily engaged in the rental (usually short term) of utility and house trailers and recreational vehicles.

Parking lots (SIC 7523)—Establishments primarily engaged in the temporary open air parking of automobiles, usually on an hourly, daily, or monthly basis. Establishments which are a combination of parking lot and structure are classified in SIC 7525. Excluded are municipal parking lots and lots operated by establishments or institutions primarily engaged in other activities, e.g., department stores, hospitals, restaurants. Valet parking is classified in SIC 7299.

Parking structures (SIC 7525)—Establishments primarily engaged in the temporary parking or live storage of automobiles within a structure. Long-time or dead storage of automobiles is not included. Establishments which are a combination of structure and lot are included in this classification. Excluded are municipal parking structures and structures operated by establishments or institutions primarily engaged in other activities, e.g., office buildings, apartment buildings, universities. Valet parking is classified in SIC 7299.

Top and body repair shops (SIC 7531)—Establishments primarily engaged in the repair of automotive tops, bodies, and interiors.

Tire retreading and repair shops (SIC 7534)— Establishments primarily engaged in repairing and retreading automotive tires. Establishments classified here may either retread customers' tires or retread tires for sale or exchange to the user or the trade.

Paint shops (SIC 7535)—Establishments primarily engaged in automotive painting and refinishing.

General automotive repair shops (SIC 7538)— Establishments primarily engaged in the general repair of automotive vehicles. Establishments primarily engaged in the specialized repair of individual engine components, not elsewhere classified, are classified in SIC 7539. Establishments primarily engaged in repair of motorcycles are classified in SIC 7699.

For large geographic areas, data are presented for the following subdivisions of this classification:

- 1. General automotive repair shops, except diesel.
- 2. Diesel repair shops.

Automotive repair shops, n.e.c. (SIC 7539)— Establishments primarily engaged in specialized automotive repair, not elsewhere classified, such as fuel service, brake relining, and exhaust system repair.

For large geographic areas, data are presented for the following subdivisions of this classification:

- Auto electrical and fuel system services—Establishments primarily engaged in providing automotive engine tune-ups and in repairing automotive electrical systems and fuel components, including carburetors.
- 2. Radiator repair Establishments primarily engaged in the repair and cleaning of automotive radiators.
- 3. Glass replacement and repair—Establishments primarily engaged in the repair and replacement of automotive glass.
- 4. Brake, front end, and wheel alignment—Establishments primarily engaged in relining, repairing, and adjusting automotive brakes; wheel alignment; and repairing and installing springs, axles, and shock absorbers.
- 5. Exhaust system services (muffler shops)—Establishments primarily engaged in the installation or

- repair of automotive exhaust systems (mufflers). The sale of the mufflers or tailpipes is considered to be incidental to the installation of these products.
- 6. Transmission repair shops—Establishments primarily engaged in the repair of automotive transmissions. If transmissions are sold and installed, the sale of the transmission is considered incidental to the installation. If the transmissions are repaired on a factory basis, the establishment is classified in manufacturing.
- 7. Other automotive repair shops, n.e.c.—Establishments primarily engaged in specialized automotive repairs, not elsewhere classified, such as frame repair, piston ring service and repair, speedometer repair, heater and air-conditioning repair, etc.

Car washes (SIC 7542)—Establishments primarily engaged in washing cars (custom car wash) or furnishing facilities for the self-service washing of cars and trucks. Waxing and polishing are also classified here.

Other automotive services (SIC 7549)—Establishments primarily engaged in furnishing automotive services, not elsewhere classified, such as lubricating service, towing service, diagnostic service, undercoating service, inspection service, etc.

# Miscellaneous Repair Services (SIC Major Group 76)

This group includes establishments primarily engaged in miscellaneous repair services, not elsewhere classified. Repair departments of retail dealers or manufacturers are not included unless operated as separate establishments and reported as such. This group does not include some repair services of which the more important are: automotive repair services, classified in SIC major group 75; garment and shoe repair, classified in major group 72; and computer maintenance and repair services, classified in SIC 7379. Excluded are ship and boat repair, and railroad repair shops which are included in the census of manufactures.

Radio and TV repair shops (SIC 7622) — Establishments primarily engaged in repairing radio and television sets; phonographs, high fidelity (hi-fi) or stereophonic equipment, and tape recorders; in installing and repairing television, amateur and citizens' band antennas; or in installing and servicing radio transmitting and receiving equipment in homes or offices, or in small boats, automobiles, or other vehicles. Establishments primarily engaged in selling radio and television sets are classified in retail trade. Repair departments of radio and television dealers are not included here unless operated and reported as separate establishments.

Refrigeration and air-conditioning repair shops (SIC 7623)—Establishments primarily engaged in servicing and repairing household and commercial electrical refrigerators and air-conditioning and refrigeration equipment.

Establishments primarily engaged in servicing and repairing gas refrigerators are classified in SIC 7699. Establishments primarily engaged in installing refrigeration and air-conditioning systems are classified in construction.

Electrical and electronic repair shops, n.e.c. (SIC 7629)—Establishments primarily engaged in the servicing and repair of electrical and electronic equipment and electrical appliances (washing machines, vacuum cleaners, irons, toasters, etc.), not elsewhere classified. Radio and television repair shops are classified in SIC 7622. Refrigeration repair shops are classified in SIC 7623. Electrical contractors and electrical shops engaged primarily in house wiring are included in construction. Armature rewinding and the repair of electric motors are classified in SIC 7694. Repair of computers and related equipment is classified in SIC 7379.

Watch, clock, and jewelry repair (SIC 763)—Establishments primarily engaged in the repair of watches, clocks, and jewelry.

Reupholstery and furniture repair (SIC 764)—Establishments primarily engaged in furniture reupholstering and repair. Establishments primarily engaged in selling upholstery materials, making slipcovers, draperies, etc., to order, or in upholstering new frames to individual order are classified in retail trade, as are establishments making furniture and cabinet work on a custom basis to individual order.

Welding repair (SIC 7692)—Establishments primarily engaged in repair work by welding. Automotive welding is classified here. Welding in connection with the manufacture of a product is classified as manufacturing. Welding contractors doing welding work on the construction site are classified in construction, SIC 1799.

Armature rewinding shops (SIC 7694)—Establishments primarily engaged in rewinding armatures and rebuilding or repairing electric motors. Establishments classified here may either repair customers' equipment or repair or rebuild for sale or exchange to users or to the trade. Establishments primarily engaged in the repair of electrical appliances are classified in SIC 7629.

Repair shops and related services, n.e.c. (SIC 7699) — Establishments primarily engaged in specialized repair services, not elsewhere classified, such as farm machinery and equipment repair; lawnmower, saw, knife, and tool sharpening and repair; bicycle repair; lock and gun repair; musical instrument repair; and the repair of typewriters and business machines. Repair services which involve primarily electrical or electronic equipment or components are classified in SIC 7629; however, primarily mechanical repair of electrically powered equipment, for example, electric sewing machine repair, is included here.

For large geographic areas, data are presented for the following subdivisions of this classification:

1. Farm machinery and equipment repair shops— Establishments primarily engaged in the repair of farm machinery and equipment.

- Lawnmower, saw, knife, tool sharpening and repair—Establishments primarily engaged in sharpening and repairing lawnmowers, saws, knives, and tools.
- 3. Sewer and septic tank cleaning services—Establishments primarily engaged in cleaning or repairing sewers and septic tanks. Establishments which install septic tanks are classified in construction.
- 4. Other repair and related services, n.e.c.—Establishments primarily engaged in specialized repair services, not elsewhere classified, such as aircraft flight instrument repair (except electrical), blacksmith shops, bicycle repair, boiler repair, camera repair, dental instrument repair, furnace and chimney cleaning, gunsmith shops, key duplicating shops, motorcycle repair, musical instrument repair, taxidermists, typewriter repair, umbrella repair, and venetian blind repair.

# Motion Pictures (SIC Major Group 78)

This group includes establishments producing and distributing motion pictures, exhibiting motion pictures in commercially operated theaters, and furnishing services to the motion picture industry. The term "motion pictures" includes similar productions for television or other media using film, tape, or other means.

Motion picture production, except for TV (SIC 7813)— Establishments primarily engaged in the production of motion pictures for exhibition other than for television. Establishments engaged in both production and distribution are included here.

Motion picture, tape production for TV (SIC 7814)— Establishments primarily engaged in the production of motion pictures and of tapes, including commercials, for television exhibition. Establishments engaged in both production and distribution are included here.

Services allied to motion picture production (SIC 7819)—Establishments primarily engaged in performing services independent of motion picture production, but allied thereto, such as motion picture film processing, editing, and titling. Also included are casting bureaus, wardrobe and studio property rental, rental and repair of cameras and other motion picture equipment, stock footage film libraries, and television tape services (editing, transfers, etc.).

Motion picture film exchanges (SIC 7823) — Establishments primarily engaged in renting films to exhibitors other than in the field of television. Establishments engaged in both distribution and production are included in SIC 7813.

Film or tape distribution for TV (SIC 7824)—Establishments primarily engaged in renting film or tape to exhibitors in the field of television. Establishments engaged in both distribution and production are in SIC 7814.

Services allied to motion picture distribution (SIC 7829)—Establishments primarily engaged in performing auxiliary services to motion picture distribution, such as film delivery service, film purchasing and booking agencies, and film libraries.

Motion picture theaters, except drive-in (SIC 7832)—Commercially operated conventional "four-wall" theaters primarily engaged in the indoor exhibition of motion pictures. Establishments primarily engaged in the commercial exhibition of motion pictures on an itinerant basis with portable projection and sound equipment are included here.

Drive-in motion picture theaters (SIC 7833) — Commercially operated theaters, commonly known as open-air or drive-in, primarily engaged in the outdoor exhibition of motion pictures.

## Amusement and Recreation Services, Except Motion Pictures (SIC Major Group 79)

This group includes establishments primarily engaged in providing amusement, recreation, or entertainment on payment of a fee or admission charge, except motion pictures. Gambling businesses, where legal, are also included in this major group; however, combined gambling and lodging facilities with 25 guestrooms or more are classified in SIC 7011.

Dance halls, studios, and schools (SIC 791)—Establishments primarily engaged in operating public dance halls or ballrooms and dance studios and schools. The renting of dance halls or ballrooms to operators is classified as real estate and excluded from this census.

For large geographic areas, data are presented for the following subdivisions of this classification:

- 1. Public dance halls or ballrooms.
- 2. Dance schools, including children's and professional.

Theatrical producers (except motion pictures), bands, orchestras, and entertainers (SIC 792)—This classification includes the subgroups indicated below, shown separately for large geographic areas:

- Producers of live theatrical productions (SIC 7922 Part)—Establishments primarily engaged in presenting live theatrical productions. Theaters which are normally rented to theatrical producers are classified as real estate operations and excluded from this census.
- Producers of radio and TV shows, except tape (SIC 7922 Part)—Establishments primarily engaged in producing shows for presentation on radio, television, in night clubs, etc.
- 3. Artists' and entertainers' managers or agents, concert bureaus, booking agents (SIC 7922 Part) Establishments primarily engaged in representing performers and producers for a fee or commission.

- 4. Other theatrical services (SIC 7922 Part) Businesses engaged in theatrical services, not elsewhere classified, such as ticket agencies; theatrical, television, and radio employment agencies; theatrical equipment rental and design; lighting; etc.
- Dance groups and artists (SIC 7929 Part)—Companies, groups, and artists primarily engaged in the presentation of ballet; modern, folk, or ethnic dance; and similar dance presentations.
- 6. Symphony orchestras, opera companies, and chamber music organizations (SIC 7929 Part)—Symphony orchestras, opera companies, and chamber music organizations (including chamber orchestras) organized for the presentation of their musical specialty.
- 7. Other music and entertainment presentations (SIC 7929 Part)—Dance and stage bands, orchestras (except symphony or chamber), combos, quintets, soloists, and similar musical organizations, groups, and artists, as well as other entertainers operating on a contract or fee basis for restaurants, night clubs, radio and television, etc. Also included are promoters of a variety of entertainment.

Billiard and pool establishments (SIC 7932) — Establishments primarily engaged in providing facilities for playing billiards and pool.

Bowling alleys (SIC 7933)—Establishments primarily engaged in providing facilities for bowling.

Professional sports clubs, managers, promoters (SIC 7941)—Operators and promoters of professional and semi-professional athletic clubs, promoters of athletic events, and managers of individual professional athletes. Receipts of such establishments do not include revenue from radio or television broadcasts, from sales of players, from concession operators, or from noncustomer sources. Establishments primarily engaged in renting stadiums and athletic fields to sports promoters and clubs are classified as real estate.

For large geographic areas, data are presented for the following subdivisions of this classification:

- 1. Baseball clubs.
- 2. Football clubs.
- 3. Other professional sports clubs.
- 4. Managers and promoters.

Racing, including track operation (SIC 7948)—Promoters and participants in racing activities, including race track operators, operators of racing stables, jockeys, race horse trainers, and race car owners and operators. Establishments which own race tracks, but do not engage in promotion of racing events, are classified in real estate and are not included in the censuses. Stables and kennels primarily engaged in the breeding or boarding of horses and dogs are classified in agriculture.

For large geographic areas, data are presented for the following subdivisions of this classification:

- 1. Auto race track operation.
- 2. Horse race track operation.
- 3. Dog race track operation.
- 4. Racing stables and racing, n.e.c.

Public golf courses (SIC 7992)—Establishments privately operated and primarily engaged in the operation of golf courses open to the public on a fee basis. Municipally owned and operated golf courses are not included. Membership golf and country clubs are included in SIC 7997. Miniature golf courses and golf driving ranges are classified in SIC 7999.

Coin-operated amusement device operators (SIC 7993)—Establishments primarily engaged in operating coin-operated amusement devices either in their own or in other places of business. Such amusement machines include juke boxes, pinball machines, mechanical games, slot machines (where legal), and similar types of amusement equipment. Amusement arcades or parlors are also included. Establishments primarily engaged in rental of such devices are classified in SIC 7394.

Amusement parks (SIC 7996)—Establishments known as amusement parks, theme parks, kiddie parks, etc., which group together a number of attractions such as mechanical rides, amusement devices, refreshment stands, picnic grounds, etc. Individual ride operators or concessionaires operating within the park are classified in SIC 7999. Carnivals operating without a fixed exhibition site are also classified in SIC 7999. Owners of the grounds who do not operate the amusement park are classified in real estate.

Membership sports and recreation clubs (SIC 7997) — Sports and recreation clubs which maintain facilities restricted to use by members and their guests. Country, golf, tennis, yacht, and swimming clubs are included in this industry. Such establishments are classified here regardless of the proportion of receipts derived from food or liquor sales. Health clubs are classified in SIC 7299. Membership organizations engaged in civic, social, or fraternal activities are classified in SIC 864.

Amusement and recreation services, n.e.c. (SIC 7999)—Establishments primarily engaged in the operation of sports, amusement, and recreation services, not elsewhere classified, such as bathing beaches, swimming pools, riding academies and schools, etc. Membership sports and recreation clubs not open to the general public are classified in SIC 7997.

For large geographic areas, data are presented for the following subdivisions of this classification:

 Concession operators of amusement devices and rides—Concession operators of mechanical rides or of amusement devices in amusement parks, carnivals, circuses, or fairs; or operators of independently operated rides or devices of this type.

- 2. Carnivals and circuses Establishments operating a group of amusement, service, and/or retail units and generally known as carnivals, which do not have any fixed exhibition site; or companies engaged in the operation of circuses having acrobatic and animal shows and individual circus acts. Side shows are included here.
- 3. Fairs Establishments primarily engaged in arranging and operating the exhibitions and related activities usually associated with county or State fairs. Carnivals and side shows which may be part of the fair, but which are independently owned and operated, are included in the subgroup, "Carnivals and circuses." Other amusement device concessions independently owned and operated are included in the subgroup "Concession operators of amusement devices and rides."
- 4. Commercial museums, art galleries, and botanical and zoological gardens—Museums, art exhibitors, and botanical and zoological gardens which are supported primarily by admission charges. Commercial art galleries or art dealers primarily selling to the general public are classified in retail trade, SIC 5999. Museums, art galleries, and botanical and zoological gardens supported primarily by contributions, grants, etc., are classified in SIC major group 84.
- Roller skating rinks—Establishments primarily engaged in operating rinks for roller skating open to the general public for a fee.
- 6. Ice skating rinks—Establishments primarily engaged in operating rinks for ice skating open to the general public for a fee.
- 7. Other amusement and recreation services, n.e.c.—
  Establishments primarily engaged in the commercial operation of sports, amusement, and recreation services, not elsewhere classified. Included are establishments engaged in instruction for sports or recreation, such as baseball, bridge, golf, judo, karate, skiing, swimming, tennis, etc. It also includes establishments renting articles for amusement and recreation, such as beach chairs and accessories, bicycles, golf carts, small boats and canoes, saddle horses, etc.

Other establishments in this classification include commercially operated athletic clubs or gymnasiums, bathing beaches, domino parlors, gambling establishments (where legal), golf driving ranges, miniature golf, riding academies and stables, shooting galleries, slot-car tracks, ski lifts, day camps, and establishments engaged in the commercial operation of swimming pools open to the general public for a fee. Municipally operated golf courses and swimming pools are excluded from this census. Privately owned tourist attractions, such as natural wonders or manmade exhibits, are included.

# Health Services, Except Hospitals (SIC Major Group 80, except 806)

This grouping includes establishments primarily engaged in furnishing medical, surgical, and other health services

to persons. Associations or groups primarily engaged in providing medical or other health services to members are included, but those which only provide insurance covering hospitalization or medical costs are classified in Insurance (major group 63).

Health care facilities were primarily coded based on self-designation. Where multiple levels of care were indicated, but were not apparently separate operations, the facility was generally classified based on the highest level of care provided. Veterinarians are classified in Veterinary services (SIC group 074) and are out of scope. Hospitals (SIC 806) are excluded from the 1982 Census of Service Industries.

Offices of physicians (SIC 801)—Establishments of licensed practitioners having the degree of M.D. or equivalent and engaged in the practice of general or specialized medicine and surgery. Establishments, such as group clinics, in which a group of physicians is associated for the purpose of practicing the profession, are included here. Clinics not owned by physicians are classified in Outpatient care facilities (SIC 808). Osteopathic physicians are classified in SIC 803.

Associations of physicians formed solely for the sharing of expenses (including payroll) and facilities, and not for the purpose of jointly practicing their profession, are also included here. Receipts are not applicable for these associations since their operations are funded by reimbursements from member firms, and not considered operating receipts for medical services provided; neither are such entities tabulated as separate operating establishments. However, their payroll and employment data are included in statistics presented for this category.

Offices of dentists (SIC 802)—Establishments of licensed practitioners having the degree of D.D.S. (or D.D. Sc.) or D.M.D. and engaged in the practice of general or specialized dentistry, including dental surgery. Associations of dentists formed for the sharing of expenses are also included (see SIC 801 for treatment of such associations).

Offices of osteopathic physicians (SIC 803)—Establishments of licensed practitioners having the degree D.O. and engaged in the practice of general or specialized osteopathic medicine.

Offices of chiropractors (SIC 8041)—Establishments of licensed practitioners engaged in the practice of chiropraxis.

Offices of optometrists (SIC 8042)—Establishments of licensed practitioners engaged in the practice of optometry. Establishments where receipts are primarily from the sale of optical goods prescribed as a result of eye examinations performed at another establishment are classified in Miscellaneous retail stores, n.e.c. (SIC 5999).

Offices of health practitioners, n.e.c. (SIC 8049)— Establishments of licensed health practitioners engaged in practice in health fields, not elsewhere classified, such as acupuncturists, chiropodists, midwives, nutritionists, occupational therapists, and psychologists. Skilled nursing care facilities (SIC 8051)—Establishments primarily engaged in providing care and treatment for patients who require continuous health care with inpatient beds, but not hospital services. These establishments must have an organized medical staff, including physician services, and continuous nursing services. Included here are extended care facilities, as well as other types of continuous nursing care facilities.

Nursing and personal care facilities, n.e.c. (SIC 8059)—Establishments primarily engaged in providing some nursing and health-related personal care with inpatient beds, but not continuous nursing services. These establishments have at least one shift with a licensed or registered nurse to provide routine health care and observation. Included are rest homes, convalescent homes, and other institutions where health care is a major element. Residential facilities, such as homes for the retarded and aged, which provide personal care, but where health care is incidental, are classified in Residential care (SIC 836).

Medical laboratories (SIC 8071)—Establishments primarily engaged in providing professional, analytic, or diagnostic services to the medical profession or to the patient as prescribed by a physician. Laboratories engaged in the manufacture of medical or pharmaceutical products are included in the census of manufactures. Laboratories engaged in medical research are classified in Research and development laboratories (SIC 7391) or Noncommercial educational, scientific, and research organizations (SIC 892).

**Dental laboratories (SIC 8072)**—Establishments primarily engaged in making dentures and artificial teeth to order for the dental profession. The manufacture of teeth other than to order is classified in manufacturing.

Outpatient care facilities (SIC 808) - Establishments primarily engaged in outpatient care with permanent facilities and with medical services to provide diagnosis, treatment, or both for patients who are ambulatory and do not require inpatient care. Associations or groups formed primarily to provide medical or other health services to their members, and which themselves provide these services, are included. Health care programs which contract out the provision of services are classified in Accident and health insurance (SIC 6321) and are out of scope of the census. Included in this industry are alcoholism treatment clinics, family planning clinics, health maintenance organizations (HMO's), kidney treatment centers, medical clinics (not owned by licensed health practitioners), physical therapy clinics, and rehabilitation centers (medical treatment).

Health and allied services, n.e.c. (SIC 809)—Establishments primarily engaged in rendering health and allied services, n.e.c., such as blood banks, blood donor stations, childbirth preparation classes, medical photography and art, oxygen tent services, and visiting nurse associations. Establishments of registered or practical nurses in independent practice are classified in Offices of health practitioners, n.e.c. (SIC 8049). Ambulance services are classified in Local passenger transportation, n.e.c. (SIC 4119) and are out of scope.

## Legal Services (SIC Major Group 81)

This major group includes establishments engaged in offering legal advice or legal services, the head or heads of which are members of the bar. Associations of lawyers formed solely for the sharing of expenses (including payroll) and not for the purpose of jointly practicing their profession are also included. Receipts are not applicable for these associations since their operations are funded by reimbursements from member firms, and not considered operating receipts for legal services provided. Neither are such entities considered separate operating establishments; however, their payroll and employment data are included in statistics presented for this category. Nonprofit legal services (including legal aid societies) are classified here.

## Selected Educational Services (SIC's 823, 824, 829)

This grouping includes establishments furnishing formal academic or technical courses, correspondence schools, commercial and trade schools, and libraries. Elementary and secondary schools; colleges, universities, and professional schools; and junior colleges and technical institutes are out of scope of the census.

Libraries and information centers (SIC 823)—Establishments primarily engaged in lending books (free or fixed charge) and disseminating information to the general public, such as circulating libraries and centers for documentation.

Correspondence schools (SIC 8241)—Establishments primarily engaged in furnishing educational courses by mail. Offices maintained by such schools for the sale of correspondence courses are classified as auxiliary establishments and are not included here.

Data processing schools (SIC 8243)—Establishments primarily engaged in offering data processing courses in programming and in computer and peripheral equipment operation, including keypunch operation.

Business and secretarial schools (SIC 8244)— Establishments primarily engaged in offering courses in business machines operation (except data processing), office procedures, and secretarial and stenographic skills.

Vocational schools, except vocational high schools, n.e.c. (SIC 8249) — Establishments primarily engaged in offering specialized trade or commercial courses, not elsewhere classified, but not academic training. This industry includes apprentice training, aviation schools, commercial art schools, and practical nursing schools. Schools for the instruction of beauticians are classified in SIC 723; and barber schools in SIC 724.

Schools and educational services, n.e.c. (SIC 829)— Specialized nondegree granting schools, not elsewhere classified, such as music schools, drama schools, language schools, and civil service and other short-term examination preparatory schools. Vocational counseling (excluding rehabilitation) is also included here. Educational testing is included in Management, consulting, and public relations services (SIC 7392).

## Social Services (SIC Major Group 83)

This major group includes establishments providing social services and rehabilitation services to those persons with social or personal problems requiring special services, and to the handicapped and the disadvantaged. Also included are organizations soliciting funds to be used directly for these and related services, as well as community development and planning agencies.

Individual and family social services (SIC 832) — Establishments primarily engaged in providing one or more of a variety of individual and family social, counseling, welfare, or referral services, including refugee, disaster, and temporary relief services. This industry also includes offices of specialists providing counseling and referral services and settlement houses, neighborhood centers, and senior citizens' centers. Organizations engaged in community improvement, neighborhood development, or social change are classified in Social services, n.e.c. (SIC 839).

Job training and vocational rehabilitation services (SIC 833)—Establishments primarily engaged in providing training and vocational rehabilitation services for the unemployed, the underemployed, the handicapped, and to persons who have a job market disadvantage because of lack of education, job skill or experience, skill obsolescence, or personal characteristics or problems. Included are upgrading and job development services, skill training, world-of-work orientation, and vocational rehabilitation counseling. Also included are establishments primarily engaged in providing work experience for rehabilitees, as well as offices of specialists providing rehabilitation and job counseling.

Child day care services (SIC 835)—Establishments primarily engaged in care of infants or children, or in providing prekindergarten education where medical care or delinquency correction is not a major element. These establishments may or may not have substantial educational programs. Establishments providing babysitting services are classified in Miscellaneous personal services (SIC 7299).

Residential care (SIC 836)—Establishments primarily engaged in the provision of residential social and personal care for children, the aged, and special categories of persons with some limits on ability for self-care, but where medical care is not a major element. Included here are group foster homes; halfway group homes; homes for the retarded, the aged, the deaf, and blind; juvenile correctional homes; and rehabilitation (residential) centers.

Social services, n.e.c. (SIC 839)—Establishments primarily engaged in providing social services, not elsewhere classified, including community improvement, social change, and neighborhood development. Also included are organizations primarily engaged in soliciting contributions on their own account and administering appropriations and allocating funds among other agencies engaged in social welfare services; establishments primarily engaged in the prevention of criminal or antisocial behavior; and regional planning agencies. Establishments which raise funds on a fee basis are classified in Business services, n.e.c. (SIC 7399). Civic, social, fraternal and political organizations are included in Major Group 86, Membership Organizations.

Philanthropic trusts and foundations are out of scope and classified in Major Group 67, Holding and Other Investment Offices, unless they are actually engaged in providing social welfare services.

# Noncommercial Museums, Art Galleries, and Botanical and Zoological Gardens (SIC Major Group 84)

This major group includes museums, art galleries, and botanical and zoological gardens, which are not operated commercially. Funding of these establishments is not primarily from admission charges. These establishments are of historical, educational, or cultural interest.

Noncommercial museums and art galleries (SIC 8411)—Establishments primarily engaged in noncommercial operation of museums and art galleries. Historical, cultural, and educational societies whose functions are primarily providing attractions for the public (funded primarily through contributions and grants) are included here. Establishments primarily operating museums and art galleries commercially (funded primarily from admissions) are included in Amusement and recreation services, n.e.c. (SIC 7999). Art galleries or art dealers primarily selling to the general public are classified in retail trade.

Noncommercial arboreta, botanical and zoological gardens (SIC 8421)—Establishments primarily engaged in the noncommercial operation of arboreta and botanical and zoological gardens. Establishments primarily operating commercial exhibits (funded primarily from admissions) are included in Amusement and recreation services, n.e.c. (SIC 7999).

## Selected Membership Organizations (SIC's 861, 862, 864, 869)

This grouping includes organizations operating on a membership basis for the promotion of the interests of the members. Also included are organizations which are not operated on a membership basis, but for the promotion of the interests of a constituency or group of supporters. This grouping does not include establishments operated by membership organizations which are elsewhere classified, such as hotels open to the general public, golf and country clubs, fraternity and sorority houses, and credit unions.

Establishments of religious organizations operated for worship or for promotion of religious activities, such as churches, convents, religion schools and missions, are classified in Religious organizations (SIC 866) and are out of scope of the census. Also excluded are Labor unions and similar labor organizations (SIC 863) and Political organizations (SIC 865).

Business associations (SIC 861)—Membership organizations engaged in promoting business interests of their members, such as better business bureaus, boards of trade, chambers of commerce, industrial standards committees, merchants associations, real estate boards, and trade associations. Farmers' cooperative marketing associations are classified in wholesale trade. Security and commodity exchanges are classified in SIC 623 and are out of scope. Civic and social businessmen's clubs are included in Civic, social, and fraternal organizations (SIC 864).

Professional membership organizations (SIC 862)— Membership organizations of professional persons for the advancement of the interests of their profession, such as bar associations, engineering associations, and scientific membership organizations.

Civic, social, and fraternal associations (SIC 864) — Membership organizations engaged in civic, social, or fraternal activities, such as alumni associations, citizens' associations, fraternities, scout organizations, singing societies, university clubs, veterans' organizations, youth associations, consumer education and public advocacy groups (except organizations primarily engaged in research). Bars and restaurants owned and operated by organizations, for members and guests only, are also classified here. Hotels and lodging houses operated by organizations for members and their guests, including fraternity and sorority houses, are classified in Organization hotels and lodging houses, on membership basis (SIC 704). Membership sports and recreation clubs are classified in SIC 7997.

Membership organizations, n.e.c. (SIC 869) — Membership organizations, not elsewhere classified, such as athletic regulatory associations, automobile owners' associations, farm bureaus, historical clubs, and humane societies.

# Miscellaneous Services (SIC Major Group 89)

This major group includes establishments engaged in performing services, not elsewhere classified, such as those rendered by engineers, architects, surveyors, accountants, artists, lecturers, and writers, and establishments primarily engaged in noncommercial educational, scientific, and other general welfare research activities.

Engineering, architectural, and surveying services (SIC 891)—Establishments primarily performing professional services in the fields of architecture, engineering, and land

surveying. Graphic arts and related design are classified in SIC 7333; drafting services, in SIC 7399; systems engineering or design (not computer related), in SIC 7392; and computer related systems engineering or design, in SIC 7372. Establishments primarily engaged in construction contracting are classified in construction. Landscape architects are classified in agricultural services.

For large geographic areas, data are presented for the following subdivisions of this classification:

- 1. Architectural services.
- 2. Engineering services.
- 3. Surveying services.


Noncommercial educational, scientific, and research organizations (SIC 892) — Establishments primarily engaged in noncommercial research into and dissemination of information for public health, education, or general welfare, such as archaeological expeditions, educational research, medical research, and research institutes. Establishments included here operate primarily on funds from endowments, contributions, and grants. Establishments primarily engaged in physical research on a contract or fee (commercial) basis are included in Research and development laboratories (SIC 7391), and those primarily engaged in nonphysical research on a commercial basis are included in Management, consulting, and public relations services (SIC 7392).

Accounting, auditing, and bookkeeping services (SIC 893)—Establishments primarily engaged in furnishing accounting, auditing, or bookkeeping services. Such establishments may, as part of providing such service, use

data processing and tabulation techniques, although those techniques do not qualify as primary activities. Establishments primarily providing income tax preparation services for individuals without accounting, auditing, and bookkeeping services are classified in Miscellaneous personal services (SIC 7299).

Services, n.e.c. (SIC 899)—Establishments primarily providing services, not elsewhere classified, such as artists (excluding commercial and medical artists), authors, scientific consultants (working on their own account), inventors, lecturers, music arrangers, newspaper columnists, radio commentators, song writers, weather forecasters, and writers. Establishments primarily providing commercial art services are classified in Commercial photography, art, and graphics (SIC 7333); writers of advertising copy who also place advertising with the media are classified in Advertising agencies (SIC 7311); business and management consultants are classified in Management, consulting and public relations services (SIC 7392), engineering consultants in Engineering, architectural, and surveying services (SIC 891); computer consulting in Computer related services, n.e.c. (SIC 7379); and advertising consulting in Advertising agencies (SIC 7311).

There is evidence that among small employer establishments (for which kind-of-business information is obtained from administrative records), many service establishments are classified incorrectly in this industry because there is insufficient information to determine the correct kind-of-business classification. Therefore, the published data probably overstate the number of establishments and level of activity for this category.



# APPENDIX B. General Questions



U.S. DEPARTMENT OF COMMERCE BUREAU OF THE CENSUS

## 1982 CENSUS OF SERVICE INDUSTRIES

* LARREST	1		O M B APPROVAL NO 060	7.0383	EXPIRE	5 11/84
NOTICE – Response to this inquiry is required by law (title 13, U.S. Code). By the same law, you report to the Census Bureau is confidential. It may be seen only by sworn Census employees and may be used only for statistical purposes. The law also	please refer to thi	pertaining to this r s Census File Numl		fication (	EI)	
provides that copies retained in your files are				-	$\neg$	
Please BUREAU OF THE CENSUS	1 '				1	
form and Jeffersonville, Indiana 47134						
DUE DATE: FEBRUARY 15, 1983						
If you cannot file by the due date, a time extension request should be sent to the above address, please include your 11-digit Census File Number (CFN)						
<b>Note</b> — Please read the accomponying instructions before answering the questions.				_		
	Please correct erro	rs in name. address	, and ZIP code. ENTER street ar	nd number	if not si	hown.
Item 1 - EMPLOYER IDENTIFICATION NUMBER	1		GANIZATIONAL STATUS			
is the Employer Identification (EI) Number shown as that used for this establishment on its latest 1 Quarterly Federal Tax Return, Treasury Form 941	982 Employer's		ONE box which best describes thit during 1982.	s		
094 1 YES 2 NO - Enter current El N		_	Individual proprietorship o	Corporatio Other — Si		
(9 digits)			Partnership 9 🔲 (    Government — Specify	Jiner – 3/	pectry	
Item 2 - PHYSICAL LOCATION OF ESTABLISH	MENT	Item 5 - TA)				
Answer items a, b, c, and d  NOTE: P.O. boxes or rural routes are not physical	al locations.		ablishment operated on a not-for-p	rofit basi:	s?	
a.  Same as shown in mailing label. If differe	nt, indicate change.	00S 1	YES 2 T	NO - SKIA	P to iten	n 6
NUMBER AND STREET		exempt fro	part of the income of this establis m Federal income taxes under sec al Revenue Code?			
CITY TOWN VILLAGE ETC STATE	ZIP CODE	004 1	] YES 2 🔲 1	NO		
<b>b.</b> Is this establishment physically located inside	the legal boundaries	HOW TO REPORT	Value figures may be reported in dollars or rounded to thousands.	lions	Thou- sands	Dol- lars
of the city, town, village, etc.?		DOLLAR	Example: If a figure of s \$1,125,628, Preferred	10001	126	(000)
ogs 1 ☐ YES 2 ☐ NO 3 ☐ No legal bound	aries 4 🔲 Don't know	FIGURES	report either Acceptable	1	125	628
Turn of municipality where above cally legisted			LAR VOLUME	Mil.	Thou.	Dol.
c. Type of municipality where physically located  og6 1 City, village, 2 Town or township	3 Other or don't know	to part b, othe skip to item 7		010		i i
d. Name of county where physically located			IG RECEIPTS of taxable ents in 1982	i		I
Item 3 - OPERATIONAL STATUS	Number of months	b. REVENUE establishm	and EXPENSES of tax-exempt	010	1	
a. How many months during 1982 did this firm or organization actively operate this establishment?	002	-	UE in 1982	0.40	1	
b. Mark (X) the ONE box which best describes thi	s	(2) EXPEN	SES in 1982 (Including payroll)	040		
establishment at the end of 1982.	Figures only	Item 7 - PAY	ROLL AND EMPLOYMENT	Mil.	Thou.	Dol.
001 1 In operation 2 Temporarily or seasonally inactive	Month Day Year	a. Payroll in	1982, before deductions	0.30		
3 ☐ Ceased operation — Give date →	20)	(1) Total A	NNUAL payroll	031		
4 Sold or leased to another		(2) FIRST	QUARTER payroll			
operator — Give date at right ————————————————————————————————————		b. Employmen			Number	
NAME OF NEW OWNER OR OPERATOR		period incli	paid employees for the pay uding March 12, 1982. (Include nd part-time employees.)	032		
NUMBER AND STREET			OF BUSINESS OR ACTIVITY			
CITY	ZIF CODE		<b>DNE</b> box which best describes the this establishment's MAJOR porting 1982.			
		(Categories	appropriate to individual	form)		

(Items 9 through 15 (where applicable) vary by form and contain questions on data such as sources of receipts, hotel rooms, laundry equipment, exported services, theater capacity, and personnel and payroll by type.)

The following items represent the last three items (although item numbers vary) used on all forms.

Item 13 - OWNERSHIP, CONTROL, AND LOCATIONS OF OPERATION  a. Is this establishment owned or controlled by another entity?  1 YES  2 NO  EI No. (9 dig		IP CDD	E	
owned or controlled by o97 another entity? 1 YES -> 2 NO		IP CDD	E	
£1 NO. (3 01)	5,,0,1	-		
b. Does this establishment own or control any other entity or entities?  1 YES  2 NO  EI No. (9 dig	<u></u>	P C O D E		
c. How many establishments were operated under the EI Number shown in the address label (or as corrected in i at the end of 1982?  If more than one, provide the physical location address and other information indicated below for each estable.		079	Numbe	r
Continue with same format in item 14 (or attach a separate sheet) if necessary.  NAME, ADDRESS, AND ZIP CDDE	1982	Mil.	The	Dol.
NAME, ADDRESS, AND ZIF CDDE	Receipts or revenue	081	Thou.	UOI.
l KIND-DF-BUSINESS DESCRIPTION	Annual	082		
	Census use	088		
NAME, ADDRESS, AND ZIP CODE	1982	Mil.	Thou.	Dol.
	Receipts or revenue	08 1	1	
KIND-DF-QUSINESS DESCRIPTION	Annual payroll	082		
	Census use	088		
Item 14 - REMARKS - Please use this space for any explanations that may be essential in understanding your  Item 15 - CERTIFICATION - This report is substantially accurate and has been prepared in accordance with in Name of person to contact regarding this report - Print or type  Period covered by this report - FROM: Mo	nstructions.	TO:	Mo. Y	ear
Telephone Area code Number Extension Signature of authorized person		Date	ı	

## APPENDIX C.

## Kind-of-Business Titles and Reporting-Form Numbers

Listed below are service industries kind-of-business titles and their corresponding reporting-form numbers. Requests for copies of any of these forms, including the inquiries used to classify establishments by kind of business, should be directed to the Business Division, Bureau of the Census, Washington, D.C. 20233.

SIC code	Title	Reporting form CB-	SIC code	Title	Reporting form CB-
70	HOTELS, ROOMING HOUSES, CAMPS, AND OTHER LODGING PLACES		73	BUSINESS SERVICESCon.	
			7392 pt.	Management and administrative services	7306
7011 pt.	Hotels, 25 guestrooms or more	7001	7392 pt.	Public relations services	7306
7011 pt.	Hotels, less than 25 guestrooms	7001	7392 pt.	Management consulting services	7306
7011 pt.	Motels, tourist courts	7001	7392 pt.	Economic and sociological research	7306
7011 pt.	Motor hotels	7001	7392 pt.	Consulting services, n.e.c	7306
702	Rooming and boarding houses	7002	7393 pt.	Detective agencies and guard services	7308
7032	Sporting and recreational camps	7002	7393 pt.	Armored car services	7308
7033 704	Trailering parks and camp sites for transients Organization hotels and lodging houses, on	7002	7393 pt.	Burglar and fire alarm systems	7308
	membership basis	7002	7394 pt.	Equipment rental	7307
			7394 pt.	Equipment leasing, except finance leasing	7307
72	DEDCOMAT CERUTCEC		7394 pt.	Leasing and rental of heavy construction	
12	PERSONAL SERVICES			equipment without operators	7307
7211 7212	Power laundries, family and commercial Garment pressing and agents for laundries and	7 201	7394 pt.	Rental of heavy construction equipment with operators	7307
,	dry cleaners	7201			
7213	Linen supply	7201	7395	Photofinishing laboratories	7303
7214	Diaper service	7 20 1	7396	Trading stamp services (sales offices)	7308
7215 pt.	Coin-operated laundries and dry-cleaning stores	7 20 1	7397	Testing laboratories and facilities	7305
7215 pt.	Coin-operated laundry machine routes	7201	7399 pt.	Sign painting shops	7308
7 2 1 6	Dry-cleaning plants, except rug cleaning	7 20 1	7399 pt.	Interior designing	7308
7217	Carpet and upholstery cleaning	7201		Telephone answering services	7308
7218	Industrial launderers	7201	7399 pt.	Water softening services	7308
7219	Laundry and garment services, n.e.c	7201	7399 pt. 7399 pt.	Packaging and labeling services	7308 7308
722	Photographic studios, portrait	7303	7335 pc.	Miscerialieous business services, m.e.c	7300
723	Beauty shops	7203			
7 24	Barber shops	7203	75	AUTOMOTIVE REPAIR, SERVICES, AND GARAGES	
725	Shoe repair, shoe shine, and hat-cleaning shops	7203			
726	Funeral service and crematories	7 20 2		Passenger car rental, without drivers	7501
729 pt.	Reducing salons and health clubs, except resorts	7203	7512 pt.	Passenger car leasing, except finance leasing	7501
729 pt.	Tax preparation services	7203	7513 pt.	Truck rental, without drivers	7501 7501
729 pt.	Other personal services, n.e.c	7 203	7513 pt. 7519	Truck leasing, except finance leasingUtility trailer and recreational vehicle rental	7501
73	BUSINESS SERVICES		7523 7525	Parking lots	7502 7502
7311	Advertising agencies	7301			
7312	Outdoor advertising services	7301	7531	Top and body repair shops	7503
7313	Radio, TV, publishers' advertising representatives.	7301	7534	Tire retreading and repair shops	7503
7319	Advertising, n.e.c	7301	7535	Paint shops	7503
732 pt.	Adjustment and collection aconside	7302	7538 pt. 7538 pt.	General automotive repair shops, except diesel	7503 7503
732 pt.	Adjustment and collection agencies  Mercantile reporting agencies	7302	1 .	Diesel repair shops	7 503
732 pt.	Consumer credit reporting agencies		7539 pt.	Radiator repair	7503
•			7539 pt.	Glass replacement and repair	7503
7331	Direct mail advertising services	7308	7539 pt.	Brake, front end, and wheel alignment	7503
7332	Blueprinting and photocopying services	7308	7539 pt.	Exhaust system services (muffler shops)	7503
7333 pt.	Commercial photography	7303	7539 pt.	Transmission repair shops	7503
7333 pt.	Commercial art	7303	7539 pt.	Other automotive repair shops, n.e.c	7503
7333 pt.	Graphic arts and related design and commercial		7542	Car washes	7 503
7339	photography, n.e.c	7303	7549	Other automotive services	7 503
	services, n.e.c	7308	76	MICCONTANTONO DEPARE CONTANTONO	
7341	Hindox cleaning	7308	76	MISCELLANEOUS REPAIR SERVICES	
7341	Window cleaning Disinfecting and exterminating services	7308	7622	Radio and TV repair shops	7600
7349	Cleaning and maintenance services, n.e.c	7308	7623	Refrigeration and air-conditioning repair	, 550
735	News syndicates	7308		shops	7600
7361	Employment agencies	7308	76 29	Electrical and electronic repair shops, n.e.c	7600
7362 pt.	Office help supply services	7308	763	Watch, clock, and jewelry repair	7600
7362 pt.	Help supply, except office workers	7308	764	Reupholstery and furniture repair	7600
7369	Facilities management services	7308	7602	Holding rongin	7600
7372	Computer programming and other coffuses commisses	7304	7692 7694	Welding repair	7600 7600
7374 pt.	Computer programming and other software services  Data processing services, except facilities	/304	7699 pt.	Farm machinery and equipment repair shops	7600
pc.	management	7304	7699 pt.	Lawnmower, saw, knife, tool sharpening and	, , , ,
	Computer facilities management	7304		repair	7600
7374 pt.	Compacer ractifices management	70			
7374 pt. 7379 7391	Computer related services, n.e.c	7304	7699 pt. 7699 pt.	Sewer and septic tank cleaning services Other repair and related services, n.e.c	7600 7600

SIC code	Title	Reporting form CB-	SIC code	Title	Reporting form CB-
78	MOTION PICTURES		80	HEALTH SERVICES, EXCEPT HOSPITALSCon.	
7813	Motion picture production, except for TV	7801	8051	Skilled nursing care facilities	8004
78 <b>1</b> 4	Motion picture, tape production for TV	7801	8059	Nursing and personal care facilities, n.e.c	8004
7819	Services allied to motion picture production	7802	8071	Medical laboratories	8003
7823	Motion picture film exchanges	7801	8072	Dental laboratories	8003
7824	Film or tape distribution for TV	7801	808	Outpatient care facilities	8004
7829	Services allied to motion picture distribution	7802	809	Health and allied services, n.e.c	8004
7832	Motion picture theaters, except drive-in	7803			
7833	Drive-in motion picture theaters	7803	81	LEGAL SERVICES	
79	AMUSEMENT AND RECREATION SERVICES, EXCEPT MOTION PICTURES		81 pt. 81 pt.	Offices of lawyers Legal aid societies and similar legal services	8100 8100
791 pt.	Public dance halls or ballrooms	7905	000 / 0		
791 pt.	Dance schools, including children's and professionals'	7905	823, 4, 9	SELECTED EDUCATIONAL SERVICES	
7922 pt.	Producers of live theatrical productions	7901	823	Libraries and information centers	8200
7922 pt.	Producers of radio and TV shows, except tape	7901	8241	Correspondence schools	8200
7922 pt.	Artists' and entertainers' managers or		8243	Data processing schools	8200
	agents, concert bureaus, booking agents	7901	8244	Business and secretarial schools	8 200
7922 pt.	Other theatrical services	7901	8249	Vocational schools, except vocational high	0.000
7929 pt.	Dance groups and artists	7901	829	schools, n.e.c.	8200
7929 pt.	Symphony orchestras, opera companies, and	7901	029	Schools and educational services, n.e.c	8 2 0 0
7929 pt.	chamber music organizations Other music and entertainment presentations	7901	83	SOCIAL SERVICES	
7000		7000			
7932	Billiard and pool establishments	7902	832	Individual and family social services	8300
7933	Bowling alleys	7902 7902	833	Job training and vocational rehabilitation	
7941 pt. 7941 pt.	Baseball clubs	7902		services	8300
7941 pt.	Other professional sports clubs	7902	835	Child day care services	8300
7941 pt.	Managers and promoters	7902	836	Residential care	8300
7948 pt.	Auto racetrack operation	7902	839	Social services, n.e.c	8300
7948 pt.	Horse racetrack operation	7902			
7948 pt.	Dog racetrack operation	7902	84	NONCOMMERCIAL MUSEUMS, ART GALLERIES, AND	
7948 pt.	Racing stables and racing, n.e.c	7902		BOTANICAL AND ZOOLOGICAL GARDENS	
7992 7993	Public golf courses	7905	8411	Noncommercial museums and art galleries	7904
7996	Coin-operated amusement device operators Amusement parks	7905 7902	8421	Noncommercial arboreta, botanical, and	
7997	Membership sports and recreation clubs	7902		zoological gardens	7904
7999 pt.	Concession operators of amusement devices, rides	7905	86	SELECTED MEMBERSHIP ORGANIZATIONS	
7999 pt.	Carnivals and circuses	7905	30	SEESTED THE INDICOUNT ON OWN LEAT TORO	
7999 pt.	Fairs	7905	861	Business associations	8600
7999 pt.	Commercial museums, art galleries, and		862	Professional membership organizations	8600
7000	botanical and zoological gardens	7904	864	Civic, social, and fraternal associations	8600
7999 pt. 7999 pt.	Roller skating rinks	7905 7905	869	Membership organizations, n.e.c	8600
7999 pt.	Other amusement and recreation services, n.e.c	7905			
80			89	MISCELLANEOUS SERVICES	
00	HEALTH SERVICES, EXCEPT HOSPITALS		891 pt.	Architectural services	8901
801	Offices of physicians	8001	891 pt.	Engineering services	8901
802	Offices of dentists	8002		Surveying services	8901
803	Offices of osteopathic physicians	8001	892	Noncommercial educational, scientific, and	
8041	Offices of chiropractors	8001		research organizations	7305
8042	Offices of optometrists	8001	893	Accounting, auditing, and bookkeeping services	8902
8049	Offices of health practitioners, n.e.c	8001	899	Services, n.e.c	8902

# APPENDIX D. Standard Metropolitan Statistical Areas

[Titles and definitions shown for SMSA's are those established by the Office of Management and Budget, as of January 1982]

## Standard Metropolitan Statistical Areas

SMSA	and	def	ini	tion
------	-----	-----	-----	------

Sloux Falls, S. Dak. Minnehaha County, S. Dak.



## APPENDIX E.

# Percent of Receipts/Revenue Based on Administrative Records and Estimation for the State: 1982

## Table E-1. Firms Subject to Federal Income Tax

[Includes only establishments with payroll. For meaning of abbreviations and symbols, and for more information on reliability of data, see introductory text]

		Percent of r	receipts—			Percent of I	receipts-
SIC code	Kind of business or operation	From administrative records <sup>1</sup>	Estimated <sup>2</sup>	SIC code	Kind of business or operation	From administra- tive records <sup>1</sup>	Estimated <sup>2</sup>
	Total	1	1	75	Automotive repair, services, and garages	1	1
70	Hotels, motels, and other lodging places	1	1	751	Automotive rental and leasing, without drivers	1	0
7011 7011 pt. 7011 pt. 7011 pt. 7011 pt.	Hotels, motor hotels, and motels Hotels Hotels, 25 guestrooms or more Hotels, less than 25 guestrooms Motels, motor hotels, and tourist courts	1 0 0 0 2	1 1 1 4 2	752 7523 7525 753	Automobile parking	(D) (D) 0	(D) (D) 0
7011 pt. 7011 pt.	Motels, tourist courts	2 2	2 1	7538 7538 pt.	General automotive repair shops General automotive repair shops, except diesel	2	1
702, 3, 4 703 702, 4	Other lodging places	1 1 1	1 1 0	7538 pt. 7531 7534, 5, 9	Diesel repair shops Top and body repair shops  Other automotive repair shops	0 1	3 2
72	Personal services	1	1		Tire retreading and repair shops	(D)	(D)
721 7215 721 ex. 7215	Laundry, cleaning, and garment services	1 1 1	1 4 1	7539 pt. 7539 pt. 7539 pt. 7539 pt.	Auto electrical and fuel system services Radiator repair Glass replacement and repair	(D) 6 1	(D) 0
7211 7216 Other 721 7212	Power laundries, family and commercial*  Dry-cleaning plants, except rug cleaning*  Laundry and cleaning services, n.e.c.*  Garment pressing and agents fer laundries	1 1 1	2 1 1 3	7539 pt. 7539 pt. 7539 pt. 7539 pt.	Brake, front end, and wheel alignment Exhaust system services (muffler shops) Transmission repair shops Other automotive repair shops, n.e.c	0 0 3 (D)	0 0 0 (D)
7213 7217	and dry cleaners Linen supply* Carpet and upholstery cleaning	0	9	754	Automotive services, except repair	(D)	(D)
7218 7214, 9	Industrial launderers* Other laundry, garment services, including	(D)	(D)	7542 7549	Car washesOther automotive services	(D) 0	(D) 3
, , ,	diaper*	(D)	(D)	76	Miscellaneous repair services	3	2
722	Photographic studios, portrait	1	0	762 7622	Electrical and electronic repair shops	1 3	2 2
723, 4 723 724	Beauty and barber shops Beauty shops Barber shops	1 1 5	2 1 3	7623, 9 7623 7629	Other electrical and electronic repair shops Refrigeration and air-conditioning repair shops _ Electrical and electronic repair shops, n.e.c	1 2 0	2 2 2 2 2
725 726	Shoe repair, shoe shine, and hat-cleaning shops	0 2	1	764	Reupholstery and furniture repair	1	5
729	Funeral service and crematories	1	1	763, 9 763	Other repair shops and related services	3 (D)	(D) (D)
<b>7</b> 3	Advartising	1	2	769 7692	Miscellaneous repair and related services	(D) 4 8	(U) 3 1
7311 7312 7313	Advertising	0	2 4 0	7694 7699 <b>78, 79</b>	Armature rewinding shops	(D)	(D)
7319	representatives Advertising, n.e.c.	(D)	(D) (D)	76, 73	motion pictures	1	1
734	Services to dwellings and other buildings	5		781, 2	Motion picture production, distribution, and services_	0	4
7341 7342 7349	Window cleaning Disinfecting and exterminating services Cleaning and maintenance services, n.e.c	8 3 5	2 2 2 2	783 7832 7833	Motion picture theaters Motion picture theaters, except drive-in Drive-in motion picture theaters	0 0 0	0 0 0
737 7372	Computer and data processing services Computer programming and other software	0	0	792 7922	Producers, orchestras, and entertainers Theatrical producers (except motion picture) and	0	2
7374 7379	services Data processing services Computer related services, n.e.c.	0	0 0 0	7929	miscellaneous theatrical services Bands, orchestras, actors, and other entertainers and entertainment groups	(D) (D)	(D) (D)
7392	Management, consulting, and public relations	ŭ		793	Bowling alleys and billiards and pool	(0)	(0)
7394	services Equipment rental and leasing services	1 1	2	7932 7933	establishments Billiard and pool establishments Bowling alleys	3 6 3	2 3 2
Other 73 732 7331	Other business services Credit reporting, collection agencies Direct mail advertising services	1 2 0	3 1 0	79 ex. 792,	Commercial sports and other amusement and recreation services	1	0
7332 7333	Blueprinting and photocopying services	(D)	(D)	794 7941	Commercial sports Professional sports clubs, managers,	ó	ŏ
7339	Stenographic services; and reproduction services, n.e.c.	0	2	7948	promoters Racing, including track operation	0	0 0
736 7361	Personnel supply services Employment agencies	2 6	C	79 ex. 792, 3, 4	Other amusement and recreation services	1	1
7362 7369	Help supply services Facilities management services	0	0	791 7992 7993	Dance halls, studios, and schools Public golf courses Coin-operated amusement device operators	(D) (D) 0	(D) (D) 0
7391 7397 7393	Research and development laboratories Testing laboratories and facilities Detective agencies and protective services	0 (D) 3	(D)	7996 7997	Amusement parks Membership sports and recreation clubs	0 3	0 1
7395 7399 pt.	Photofinishing laboratories*Sign painting shops	0	1 0	7999 7999 pt.	Amusement and recreation services, n.e.c Concession operators of amusement devices,	1	1
7399 pt. 7399 pt. 735, 7396, 7399 pt.	Interior designing	(D) (D) 2	(D) (D) 2	7999 pt. 7999 pt.	rides Carnivals, circuses, and fairs Other commercial recreation and amusements	(D) (D)	(D) (D) 1
Ť	Instruction at and of table					,	

See lootnotes at end of table.

## Table E-1. Firms Subject to Federal Income Tax—Con.

[Includes only establishments with payroll. For meaning of abbreviations and symbols, and for more information on reliability of data, see introductory text]

		Percent of	receipts—			Percent of	recelpts-
SIC code	Kind of business or operation	From administrative records <sup>1</sup>	Estimated <sup>2</sup>	SIC code	Kind of business or operation	From administrative records <sup>1</sup>	Estimated <sup>2</sup>
80, ex. 806	Health services, except hospitals	1	1	823, 4, 9	Selected educational services	0	- 1
801 802 803	Offices of physicians Offices of osteopathic physicians	0 1 3	1 1 0	823 824 829	Libraries and information centers Correspondence schools and vocational schools Schools and educational services, n.e.c	(D) (D) 3	(D) (D) 2
8041 8042	Offices of chiropractors	1	1	891	Engineering, architectural, and surveying services	1	1
805	Nursing and personal care facilities	0	2	891 pt. 891 pt. 891 pt.	Architectural services	1 1 1	1 1
8049, 807, 8, 9 807	Other health services  Medical and dental laboratories	0	1	893	Accounting, suditing, and bookkeeping services	1	2
8071 8072	Medical laboratories	0	1 0	<b>83, 892,</b> 9	Social and other services	1	2
8049, 808, 9	Other health services, n.e.c.	3	2	83 835 832, 3, 6, 9	Social services Child day care services Other social services	1 4 0	2 4 1
81	Legal services	2	1	892, 9	Other services	0	2

Coverage symbols: 0—Less than 10 percent; 1—10 to 19 percent; 2—20 to 29 percent; 3—30 to 39 percent; 4—40 to 49 percent; 5—50 to 59 percent; 6—60 to 69 percent; 7—70 to 79 percent; 8—80 to 89 percent; 9—90 percent or more.

## Table E-2. Firms Exempt From Federal Income Tax

[Includes only establishments with payroll. For meaning of abbreviations and symbols, and for more information on reliability of data, see introductory text]

		Percent of i	revenue-			Percent of r	evenue-
SIC code	Kind of business or operation	From administrative records <sup>1</sup>	Estimated <sup>2</sup>	SIC code	Kind of business or operation	From administrative records <sup>1</sup>	Estimated <sup>2</sup>
	Total	1	1	805, 8, 9	Selected health services	0	0
7011 pt., 7032, 704	Hotels, camps, and membership lodging	0	1	805 8051 8059	Nursing and personal care facilities  Skilled nursing care facilities  Nursing and personal care facilities n.e.c.	1 1	0
7011 pt.	Hotels	0		808	Nursing and personal care facilities, n.e.c Outpatient care facilities	ĭ	Ŏ
7032 704	Sporting and recreational camps Organization hotels and lodging houses, on	(D)	(D)	809	Health and allied services, n.e.c.	١	0
	membership basis	(D)	(D)	81	Legal sid societies and similar legal services	0	0
7391, 2, 7	Research, testing, and consulting services	(D)	(D)	823, 4, 9	Selected educational services	6	1
7391	Research and development laboratories	0	0	823	Libraries and information centers		(D) (D)
7392	Management, consulting, and public relations services	(D)	(D)	824 8241, 9	Correspondence schools and vocational schools Correspondence and vocational schools, except	(D)	(D)
7397	Testing laboratories and facilities	0	, ,		vocational high schools, n.e.c.	(D)	(D)
792, 7997,	Selected amusement, recreation, and related			8243, 4	Data processing, business, and secretarial schoolsSchools and educational services, n.e.c	0	0
7999 pt., 84	services	2	0	829	Schools and educational services, n.e.c.	(D)	(D)
	B. Lawrence Land			83	Social services	1	1
792 7922	Producers, orchestras, and entertainers Theatrical producers (except motion picture) and	(D)	(D)	835	Child day care services	1	2
7000	miscellaneous theatrical services	0	0	832, 3, 6, 9	Other social services	0	1
7929	Bands, orchestras, actors, and other entertainers and entertainment groups	(D)	(D)	832 833	Individual and family social services		0
7000 -4		(=,	(=)	836	Residential care	1	0
7999 pt., 84	Museums, art galleries, and botanical and zoological gardens	0	0	839	Social services, n.e.c	"	U
7999 pt.	Commercial museums, art galleries, and botanical		0	861, 2, 4, 9	Selected membership organizations	1	1
84	and zoological gardensNoncommercial museums, art galleries, and	0	U	861	Business associations	4	0
8411	botanical and zoological gardens	0	0		Civic, social, and fraternal associations	1	1
8421	Noncommercial arboreta, botanical and	(D)	(D)	862	Other membership organizations Professional membership organizations	2	1
	zoological gardens	(D)	(D)	869	Membership organizations, n.e.c.	0	0
7997	Membership sports and recreation clubs		0	892	Noncommercial educational, scientific, and		
7999 pt.	Fairs	(D)	(D)		research organizations	(D)	(D)

Coverage symbols: 0—Less than 10 percent; 1—10 to 19 percent; 2—20 to 29 percent; 3—30 to 39 percent; 4—40 to 49 percent; 5—50 to 59 percent; 6—60 to 69 percent; 7—70 to 79 percent; 8—80 to 89 percent; 9—90 percent or more.


<sup>&</sup>lt;sup>1</sup>Includes receipts information obtained from administrative records of other Federal agencies. <sup>2</sup>Includes receipts information which was imputed based on historic company ratios or administrative records, or on industry averages.

¹Includes revenue information obtained from administrative records of other Federal agencies. ²Includes revenue information which was imputed based on historic company ratios or administrative records, or on industry averages.

# APPENDIX F. Geographic Notes


**Jackson County** was combined with Washabaugh County in January 1979 to form Jackson County.

Sloux Falls is in Lincoln and Minnehaha Counties.



## REFERENCE MATERIALS • ORDER FORMS • PUBLICATION CORRECTIONS

Please send me the items marked (	(X) below.	
Corrections (if there are any) fo	or this publication— <b>Service Industri</b>	es, South Dakota, SC82-A-42
you should complete this address shown below to r	fferent reports from the 1982 Econor form from each of the reports and re eceive publication corrections. How wing on <b>only</b> one of the forms.	eturn it to the
☐ Guide to the 1982 Economic C	ensuses and Related Statistics	
	nt—A monthly notice of all product ious month—useful primarily to persetc., in the future.	
Publication announcements and or	der forms — Mark (X) subjects in w	hich you are interested.
Retail Trade	Economic Censuses of Outlying Areas (Puerto Rico,	Governments
☐ Wholesale Trade	Guam, Virgin Islands, and Northern Mariana Islands)	☐ Foreign Trade
Service Industries	☐ Enterprise Statistics	Population
Construction Industries	Minority- and Women- Owned Businesses	Housing
☐ Manufacturing	☐ Agriculture	☐ International Statistics
☐ Mineral Industries	☐ County Business Patterns	Geography
☐ Transportation	Quarterly Financial Report	☐ Guides, Catalogs, etc.
Name		Mail completed form to
Organization		
Address/PO Box		Customer Services DUSD Bureau of the Census
City	State ZIP Code	Washington, D.C. 20233



# Choosing the RIGHT Data Products?

Make Sure! With the ...



BUREAU OF THE CENSUS CATALOG: 1984

Helps you	select	from	all the	products
-----------	--------	------	---------	----------

Every product issued since 1980

Reports Microfiche Computer tapes Maps

## Features facts about each product

Topics Areas Dates Prices

## Makes finding the right product easy

Extensive overview chapter Detailed index

## Identifies sources of assistance

1200 State Data Center organizations

200 Bureau specialists

1500 depository libraries

5 other directory lists

## Contents Product Overview

Agriculture

Business

Construction and Housing

Foreign Trade

General and Reference

Geography

Governments

Manufacturing and Mineral Industries Population

Transportation

and a special section on the

₹ 6040	Send order form to Superintendent of Document	ts, U.S. Government Printing Office, Washington, D.C. 2	20402.
--------	---	---	--------

Make check or money order payable to: SUPERINTENDENT OF DOCUMENTS

Please send me\_\_\_copy (ies) of Bureau of the Census Catalog: 1984 at \$7., S/N 003-024-05668-2.

Enclosed is \$ \_\_\_\_ 

check,

money order, or charge to my

LEASE PRINT OR TYPE

MasterCard and OR VISA accepted

Credit Card Orders Only

Total charges \$\_

Credit Card No.

**Expiration Date** Month/Year

 Fill	in	the	boxe	s be	low	1.
					1	_

Deposit	Account N	o						-	
ш	SHIP TO	(Pleas	ı, Pı	int.	or	Tys	)e)		

Company or personal name Additional address/attention line Street address

City (or Country)


## For Office Use Only

Charges Quantity Enclosed

To be mailed Subscriptions

Postage Foreign handling **MMOB** OPNA

> UPNS Discount Refund



## **PUBLICATION PROGRAM**

#### 1982 CENSUS OF SERVICE INDUSTRIES

Publications of the 1982 Census of Service Industries, containing data on service industries establishments in the United States, are described below. Publications order forms for specific reports may be obtained from any Department of Commerce district office or from Data User Services Division, Customer Services (Publications), Bureau of the Census, Washington, D.C. 20233. The first results were issued in preliminary reports. Final detailed statistics are issued in separate paper-bound reports, which subsequently are assembled and reissued in cloth-bound volumes.

## **Final Reports**

### Geographic area series - 52 reports (SC82-A-1 to -52)

A separate paperbound report is being published for establishments with payroll for each State, the District of Columbia, and the United States. Each report presents general statistics for establishments of firms subject to Federal income tax, on number of establishments, receipts, payroll, and employment, by varied service classifications, for the United States, States, the District of Columbia, SMSA's, counties, and places with 300 service establishments or more, by kind of business. Greater kind-of-business detail is shown for larger areas. In addition, for places with 2,500 inhabitants or more and for all counties, statistics are provided on number of establishments and receipts for five major kind-ofbusiness groups. For establishments of firms exempt from Federal income tax, statistics are presented on number of establishments, revenue, payroll, and employment by varied service classifications, for the United States, States, the District of Columbia, and SMSA's. Greater kind-ofbusiness detail is shown for larger areas. For each State, the District of Columbia, and the United States, 1982 data are provided on receipts/revenue and employees per establishment, and on receipts/revenue and payroll per employee. Comparative statistics showing percent changes in receipts/expenses and payroll between 1977 and 1982 also are shown.

## Industry series - 5 reports (SC82-I-1 to -5)

The first report (SC82-I-1) presents data based on size of establishment, size of company or firm (firm size is based on all establishments operated by a firm within the same kind of business or kind-of-business group for which data are presented), and legal form of organization. Establishment statistics are presented by receipts/revenue size and by employment size; statistics for firms, by receipts/revenue size (including concentration by largest firms), by employment size, and by number of establishments operated (single units and multiunits). Statistics are presented for establishments with payroll by kind of business on the number of establishments, receipts/revenue, payroll, and employment for the United States.

A report (SC82-I-2) on capital expenditures, depreciable assets, and operating expenses presents data for firms with payroll for the United States by major kinds of business. Operating expenses include annual payroll, supplemental labor costs, purchased services, etc. Receipts data also are provided.

Three other reports (SC82-I-3 to -5) contain data for hotels, motels, and other lodging places; the motion picture industry; and other miscellaneous subjects. Data are presented for the United States as a whole and, where feasible, for States and SMSA's.

#### **Final Report Volumes**

- Volume I. 1982 Census of Service Industries—Summary and Industry Statistics. Includes data previously issued in series SC82-I.
- Volume II. 1982 Census of Service Industries—Geographic Area Statistics. Includes data previously issued in series SC82-A.

#### Microfiche

Every final report in the 1982 Census of Service Industries also will be available on microfiche.

#### **Public-Use Computer Tapes**

Selected data—detailed information by geographic area—also are available on public-use computer tapes. For the selected data, these tapes will provide the same information found in the final reports. Public-use computer tapes are available for users who wish to summarize, rearrange, or process large amounts of data. These tapes, with corresponding technical documentation, are sold by Data User Services Division, Customer Services (Tapes), Bureau of the Census, Washington, D.C. 20233.

#### OTHER ECONOMIC CENSUS REPORTS

Data on retail trade, wholesale trade, construction industries, manufactures, mineral industries, transportation, enterprise statistics, minority-owned business enterprises, and women-owned businesses also are available from the 1982 Economic Censuses. A separate series of reports covers the censuses of outlying areas—Puerto Rico, Virgin Islands of the United States, Guam, and the Northern Marianas. Separate announcements describing these reports are available free of charge from Data User Services Division, Customer Services (Publications), Bureau of the Census, Washington, D.C. 20233.

Superintendent of Documents U.S. Government Printing Office Washington, D.C. 20402

3.

Official Business
Penalty for Private Use, \$300



POSTAGE AND FEES PAUS. DEPARTMENT OF COMMER COM-22

Special Fourth-Cl Rate-Bo



BURNAL OF THE CENDOR



BUREAU OF THE STATES







CB/Bureau of the Census Library
5 0673 01047594 8