



http://archive.org/details/annualreportofno1900nort\_0









# North Carolina State Library Raleigh

SECOND ANNUAL REPORT

/ OF

# THE NORTH CAROLINA CORPORATION COMMISSION

FOR THE

1

C. Vanat

1431.15

### YEAR ENDING DECEMBER 31, 1900.

RALEIGH, N. C.: Edwards & Broughton and E. M. Uzzell, State Printers. Presses of edwards & broughton. 1901.

4

North Carolina State Library

de inter



## NORTH CAROLINA CORPORATION COMMISSION.

FRANKLIN MCNEILL, CHAIRMAN. SAM L. ROGERS, D. H. ABBOTT, COMMISSIONERS.

HENRY C. BROWN, CLERK.



### LETTER OF TRANSMITTAL.

Office of the North Carolina Corporation Commission, Raleigh, N. C., January 28, 1901.

### To His Excellency, CHARLES B. AYCOCK, Governor of North Carolina.

DEAR SIR:—We submit herewith the Second Annual Report of the North Carolina Corporation Commission, comprising the annual reports of Steam Railroad Companies, Street Railway Companies, Sleeping Car Companies, Express Companies, Telegraph and Telephone Companies for the fiscal year ending June 30, 1900, the last report of State Banks of the State of the date of the 30th day of September, and Building and Loan Associations, and the statistical tables compiled therefrom.

This report was ready, and would have been sent in during the first week of January, but for the fact that we hoped to be able to report a settlement of the Railroad Tax suits, which were pending. If these suits had not been settled, it would have been necessary for us in this letter to have gone into the history of them, and to have given the facts fully in reference thereto.

#### RAILROADS.

The railroads in this State have had a most profitable year, as will appear from the examination of the annual reports of each railroad company. The gross earnings of all the railroads from operation in North Carolina were \$14,919,832, against \$12,995,725 for 1899, \$11,543,516 for 1898, and \$11,252,359 for 1897; while operating expenses were \$9,336,881, against \$8,186,500 for 1899, \$7,395,548 for 1898, and \$7,657,786 for 1897—so that the income from operation was \$5,582,950, against \$4,809,235 for 1899, \$4,147,968 for 1898, and \$3,594,573 for 1897. Out of the income from operations taxes and interest on the funded debt are to be deducted, the balance is available for dividends.

Sixty-three miles of railroad were added to the railroad mileage of North Carolina during the year. There is not a railroad in the State in the hands of a receiver.

#### CONSOLIDATIONS.

The Wilmington and Weldon Railroad Company, the Norfolk and Carolina Railroad Company, the Atlantic Coast Line Railroad Company of South Carolina, the Atlantic Coast Line Railroad Company of Virginia, and the Southeastern Railroad Company, were consolidated April 23, 1900, under laws of North Carolina, South Carolina and Virginia, and have since been operated as the Atlantic Coast Line Railroad Company. This new corporation owns 1,711.24 miles of railroad.

Much progress has been made toward consolidating the roads composing the Seaboard Air Line System, under the corporate name of the Seaboard Air Line Railroad Company. This new corporation will own 2,600 miles of railroad, and will, we are informed, be consolidated as soon as some obstacles can be removed. So that when this consolidation is perfected, of the total of 3,637 miles of railroad in this State the Southern Railway will operate 1,226 miles, the Atlantic Coast Line Railroad Company 978 miles, and the Seaboard Air Line Railroad Company 620 miles.

#### WORK OF THE COMMISSION.

Classification.—One of the most important matters called to the attention of the Commission was a petition by the railroad companies to change classification. On the 11th day of May, 1898, this Commission adopted Classification No. 25 of Southern Tariff Association, subject to certain exceptions, as the classification in North Carolina. The petition asked that railroads be allowed to change this and adopt Classification No. 27, and, later, Classification No. 28 of Southern Tariff Association. This change was opposed by merchants of Wilmington, Charlotte, Fayetteville and Goldsboro, and by furniture manufacturers and others.

Upon investigation, it was found that the effect of adopting the proposed classification would be to very materially increase freight rates, and the Commission concluded that, in view of the great prosperity of the railroads, the rates ought not to be increased, and refused to grant the petition.

One hundred and eighty complaints were heard and adjusted during the year By far the greater part of these were adjusted by the carriers as soon as their attention was called to the grievances. In cases where they were not so adjusted, the complaints were examined into by the Commission, and, in most instances, arranged satisfactory to both parties.

The Commission, either in a body or by individual members, has gone over most of the railroads in the State, and is pleased to report that, with a few exceptions, the railroads of the State are in good condition.

Assessment for Taxation.-In obedience to the law, as we construed it, we assessed Railroad, Steamboat, Express, Sleeping Car, Telegraph, Telephone and other companies for taxation in July, The railroads composing the Southern Railway Company, 1900. the Atlantic Coast Line Railroad Company and the Seaboard Air System, and the Western Union Telegraph Company Line brought suits in the Federal Courts and enjoined us from certifying our assessment as required by law. The value of these properties had increased, and was greater in 1900 than in 1899, considered from a stock and bond or earnings or any other basis; but in consideration of the fact that other property in North Carolina had also increased, and that the assessment of these properties would not be increased except every four years, and in consideration of the fact that we were still resting under injunction from the Federal Court in suits by the Southern Railway Company, the Atlantic Coast Line Railroad Company, and the Seaboard Air Line System from certifying assessments of 1899, we concluded to assess these properties at the same figures as in 1899.

The bills in the suits brought in 1900 are copies of the bills in the suits of 1899, with dates, etc., changed to suit the facts in the second suit.

A temporary injunction was granted in these suits, which was continued to the final hearings thereof.

As stated in our last report, the Federal Court, in the Railroad Tax suits, held that the statute did not confer on this Commission the power to assess railroad property for taxation. A copy of

nonachanda noor cidd silion vikiltooceet

ý

this judgment is appended to this letter. And at the time of making our last report, a petition was pending before the Federal Court by our counsel to re-hear and reverse said judgment, upon the ground that our Supreme Court, in the case of Abbott against Beddingfield, had put a different construction upon the statute creating the North Carolina Corporation Commission. Upon hearing this petition, the judgment was reversed, and it was referred to Hon. James E. Shepherd, Standing Master, to take testimony and certify the same to the Court. A copy of this judgment is also appended to this letter.

In obedience to this Order, the Master had hearings and took testimony at Wilmington, Charlotte, Greensboro, Asheville, Weldon, Edenton and Raleigh, at the instance of the complainants, and finished taking testimony on their side December the 13th, 1900. In progress of this examination, witnesses were examined from most of the counties in the State.

As soon as possible after complainants had concluded their testimony, the defendants began to develop their side of the case, and between the 18th of December and the 3d of January had hearings at Raleigh and Wilmington, and examined witnesses from eight counties, namely, Wake, Durham, Johnston, New Hanover, Pender, Bladen, Brunswick and Columbus. While the hearing was in progress in Wilmington, a conference was had between Col. W. G. Elliott, President of the Wilmington and Weldon Railroad Company, and the defendants and their counsel, at which, by our solicitation, we had the honor of your presence and mediation, and a plan of settlement was suggested, which, we are happy to say, has been carried out.

By this settlement all of the suits brought by the Southern Railway Company, the Atlantic Coast Line Railroad Company, and the Seaboard Air Line System have been dismissed at complainants' cost, and the assessments made by us in 1899 and in 1900 will be certified as required by law, and the State, county, city and town taxes have been or will be settled on that basis. As part of this settlement, it was agreed that we recommend that the assessment of the real estate of railroads, including their road-bed, etc., which is of the nature of real estate, shall be assessed only every four years, as is now the law with reference to real property. This seemed to us reasonable and just, and we now respectfully make this recommendation. By this settlement, \$44,561 will be paid into the State Treasury, \$32,084 into the school fund, about \$101,559 to the counties, cities and towns in the State—aggregating \$178,244.

The only tax suits now pending are the suits brought by the Western Union Telegraph Company. It was agreed between counsel in these cases that the evidence taken in the Railroad cases, as far as applicable, be used in these cases, and only one hearing was had at the instance of this complainant. The bill in suit of 1900 is similar to the one in suit of 1899.

We gave in our last report a full statement of the facts in the case which was pending, and there has been no development since which we deem important to mention. The action referred to in the last report, State of North Carolina, in the relation of the North Carolina Corporation Commission, against the Seaboard and Roanoke Railroad Company, Raleigh and Gaston Railroad Company, Raleigh and Augusta Air Line Railroad Company, and other roads of the Scaboard Air Line System, as under consideration of Hon. Fred. Moore, Judge presiding, Fourth Judicial District, was decided by him in favor of the Commission, and on appeal to Supreme Court was affirmed in an opinion by Hon. Robert M. Douglas, a copy of which is appended hereto. It will be remembered that the order of the Commission in question in these cases was fixing rate on fertilizer and what should be a carload. All the railroads in the State conformed to this order except those composing the Seaboard Air Line System, so that now our order, known as Circular No. 1 of the North Carolina Corporation Commission, is in operation on all the railroads in the State, except the Carolina Central Railroad Company.

As stated in our last report, Mrs. Matthews, one of the holders of the bonds of this Company, brought suit in Federal Court and enjoined us from enforcing the rate on this road, alleging that this Company was, by terms of its charter, exempt from the jurisdiction of this Commission, and that the rate fixed was unreasonable and unjust. The Federal Court held that this road was not exempt by its charter from State supervision, and the matter was referred to Eugene S. Martin, Esq., Special Master, to take testimony and report whether the rate was unreasonable and unjust. The Master heard all the evidence offered by both parties, and made his report, sustaining the order of the Commission. The complainant filed numerous exceptions to this report, and the matter has been set down for hearing at Charleston, S. C., on January the 29th, 1901, before Hon. Charles H. Simonton. We hope that the decision of this matter will not be delayed, as it is a matter of importance to all persons interested in the local freights of this road.

The investigation which was made by us in preparing this case, satisfied us that we not only did right to put this road on the same footing with other railroads in the State with reference to fertilizers, but that the differential which had been allowed it on all other freights ought to be removed also; but, of course, this could not be done until the injunction in the Matthews case had been disposed of.

#### STATE BANKS.

There were 26 new banks organized in 1900, so that there are 92 State Banks in operation in the State, as follows: 56 under charters with general banking powers, 10 Savings Banks and 26 Private Banks.

These banks have a capital of \$2,686,383.47, against a capital for 1899 of \$2,307,297.80, making an increase of \$379,085.67. They have deposits amounting to \$8,674,655.50, against \$6,511,-640.71 for 1899, an increase of \$2,163,014.79 The total resources of the State Banks, as shown by their last report, was \$14,617,-959.64. We have had the banks to make 5 reports to us during the year, and have had each of them examined by the Examiners, and we have compared the reports with each other and with the reports of the Bank Examiners, and with pleasure can report that they seem to have had a prosperous year.

#### BUILDING AND LOAN ASSOCIATIONS.

There were 32 Building and Loan Associations in operation during the year 1899, with assets amounting to \$2,040,104. The last report which we have had from the Building and Loan Associations was December the 31st, 1899. As there have been many changes since that time, it did not seem that it would serve any useful purpose to give the reports in full in this volume. They were all filed.


VIII

It is respectfully recommended that the law be changed so as to require the annual reports of these companies to be filed as of June the 30th of each year instead of December the 31st, as the law now is.

Respectfully submitted,

FRANKLIN MCNEILL, Chairman, SAM L. ROGERS, D. H. ABBOTT, Commissioners.

H. C. BROWN, Clerk.



### AN ACT TO ESTABLISH THE NORTH CAROLINA CORPORATION COMMISSION.

(As Amended.)

#### The General Assembly of North Carolina do enact:

SECTION 1. That there shall be elected by this general assem- Election of three bly three commissioners, who shall have general supervision of commissioners. railroads, steamboat, navigation and canal companies, express Duties and purand telegraph and telephone companies, building and loan asso- pose of commission ciations, banks and sleeping car companies. That the said commissioners elected by this general assembly and their successors in office shall be and they are hereby created and constituted How elected. a court of record, and shall be known as the North Carolina Corporation Commission, and as such shall have all the powers and Corporate name. jurisdiction of a court of general jurisdiction as to all subjects embraced in this act and shall have a common seal. The term of office of said commissioners shall begin immediately after their Term of office. election by this general assembly and their qualification and shall continue until the first day of January, nineteen hundred and one and until their successors are elected and qualified. At the general election for state officers in nineteen hundred there shall shall be elected at be elected three commissioners by the qualified electors of this general elections state at the time and places of voting for members of the legislature, one of whom shall be elected for the term of two years and one for the term of four years and one for the term of six years. After the first election such commissioners shall be elected by the qualified electors of this state at the time and places of voting for members of the legislature for a term of six years and shall be members of and constitute the North Carolina Corporation Commission. In case of vacancy the board of internal improve- vacancies occur ments shall appoint to such vacancy and their appointee shall ring how supplied. hold until the qualification of his successor, who shall be elected by the qualified electors of this state at the next regular election after the vacancy has taken place and the person then chosen shall hold the once for the unexpired term. The said commissioners in addition to the oath to support the constitution and Commissioners laws of the United States and the constitution and laws of the shall take oath. state of North Carolina shall take, to be administered by one of the judges of the supreme court, the following oath of office, which oath shall be signed by said commissioners and attested by said judge and recorded in the office of the clerk: "I do sol- Form of oath, emly swear (or affirm) that I am not the owner of steamboat or of any stock or bond of any railroad, navigation or canal company, express, telegraph or telephone company, or of any building and loan association, or the agent or attorney or employee of

Shall not be interested in companies under their supervision.

Control and supervision of certain corporations.

Shall investigate books and papers.

Empowered to examine officers, agents, etc.

Powers of commission. To make rates.

Proviso.

Shall consider certain facts. any such company or association: that I have no interest in any way in any such company or association, and that I will well and faithfully execute the duties of my office as a member of the North Carolina Corporation Commission to the best of my knowledge and ability, without fear, favor or malice or reward or the hope of reward. So help me, God." Said commissioners shall not jointly or severally or in any way be the holder of any stock or bond or be the agent or attorney or employee of any such company or have any interest in any way in such company and shall so continue during the term of his office, and in case any commissioner shall as distributee or legatee or in any other way have or become entitled to any stock or bonds or interest therein of any such company he shall at once dispose of the same. They shall have such general control and supervision of all railroad, steamboat, canal, express and sleeping car companies or corporations and of all other companies or corporations engaged in the carrying of freight or passengers; of all telegraph and telephone companies, of all public and private banks and all loan and trust companies or corporations, and of all building and loan associations or companies necessary to carry into effect the provisions of the act. They shall investigate the books and papers of all such companies, individuals, firms or corporations and they shall visit in person from time to time the place of business of such companies, individuals, firms or corporations to ascertain if all orders, rules and regulations of the North Carolina Corporation Commission have been complied with, and shall have full power and authority to examine all officers, agents and employees of such companies, individuals, firms or corporations, and all other persons under oath or otherwise, and to compel the production of papers and the attendance of witnesses to obtain the informa-1.on necessary for carrying into effect and otherwise enforcing the provisions of this act.

SEC. 2. That said commission is hereby empowered and directed (1) To make reasonable and just rates of freight, passenger and express tariffs for railroads, steamboats, canal and express companies or corporations, and all other transportation companies or corporations engaged in the carriage of reight, express or passengers: Provided, that in fixing any maximum rate or charge or tariff of rates or charges for any common carrier, person or corporation subject to the provisions of this act the said commission shall take into consideration if proved or may require proof of the fair value of the property of such carrier, persons or corporation used for the public in the consideration of such rate or charge or the fair value of the service rendered as in determining the fair value of the property so being used for the convenience of the public. It shall furthermore consider the original cost of the construction thereof and the amount expended in permanent improvements thereon and the present compared with the original cost of construction of all its property within the state of North Carolina: the probable earning capacity of such property under the particular rates proposed and the sum required to meet the operating expenses of such carrier, person or corporation and all other facts that will enable them to determine what are reasonable and just rates, charges and tariffs.

(2) To make reasonable and just rules as to charges by any Reasonable and company or corporation engaged in the carriage of freight or porations hand express for the necessary handling and delivery of the same at ling express or freight. all stations.

(3) To make reasonable and just rules and regulations to pre-shall prevent vent discrimination in the transportation of freight or passengers.

(4) To make reasonable and just rates of charges for the use of Just rates for railroad cars carrying freight or passengers.

(5) To make reasonable and just rules and regulations to pre- Prevent rebates, vent the giving, paying or receiving of any rebate or bonus di- etc. rectly or indirectly or the misleading or deceiving the public in any manner as to real rates charged for freight, express or passengers.

(6) To make just and reasonable through rates for the trans- Through rates for portation of freight, express or passengers.

(7) To make just and reasonable rules and regulations for the Handling of handling of freight and baggage at stations. baggage.

(8) To make just and reasonable rates of charges for the trans- Transportation by portation of packages by any express company or corporation.

(9) To make just and reasonable rules and regulations as to Companies concontracts entered into by any railroad company or corporation tracting to carry cars of other comto carry over its line or any part thereof the car or cars of any panies. other company or corporation.

(10) To make just and reasonable rates of charges for the trans- Transmission of mission of messages by any telegraph or telephone company or telegrams. corporation doing business in this state.

(11) To make just and reasonable rates of charges for the rental Telephone rentals. of telephones: Provided, this sub-section shall not apply to telephone lines hereafter constructed, nor to telephone instruments connected with the exchanges giving interstate connection until three years after the ratification of this act.

(12) To require, where the public necessity demands and it is May require estabdemonstrated that the revenue received will be sufficient to just- lishment of stations. ify it, the establishment of stations by any company or corporation engaged in the transportation of freight and passengers in this state, and to require the erection of depot accommodations commensurate with such business and revenue: Provided, the Proviso. commissioners shall not require any company or corporation to establish any station nearer to another station than five miles.

(13) To require a change of any station or the repairs, addition May require to or change of any station house by any railroad or other trans- repairs at stations, etc. portation company in order to promote the security, convenience

discrimination.

freight and passengers.

transportation

freight and

express company.

#### CORPORATION COMMISSION ACT.

and accommodation of the public and to require the raising or lowering of the track at any crossing when deemed necessary.

(14) To require the establishment of separate walling-rooms at all stations for the white and colored races.

(15) To require the construction of side tracks by any railroad company to industries already established or to be established: *Provided*, it is shown that the proportion of such revenue accruing to such side-track is sufficient within five years to pay the expenses of its construction. This shall not be construed to give the commissioners authority to require railroad companies to construct side-tracks more than five hundred feet.

(16) To perform all the duties and exercise all the powers as to banks and banking imposed or conferred upon the state treasurer by chapter one hundred and fifty-five of the public laws of eighteen hundred and ninety-one, as amended by chapter four hundred and seventy-eight, public laws of eighteen hundred and ninety-three, and all reports required to be made by said laws to the state treasurer are hereby directed to be made to the said North Carolina Corporation Commission.

(17) To appoint suitable persons to make the examinations and reports required by chapter one hundred and fifty-five, public laws of eighteen hundred and ninety-one, as amended by chapter four hundred and seventy-eight, public laws of eighteen hundred and ninety-three, who shall receive the same compensation for similar services provided for in said law, and the power of the state treasurer to appoint such persons is hereby revoked.

(18) To furnish to the state treasurer upon his application information as to the condition and solvency of any bank or banking institution of this state.

(19) To collect all fees, salaries, charges, commissions and other compensations heretofore collected by or paid to the state treasurer for the performance of the duties and the exercise of the powers imposed or conferred under sub-sections sixteen, seventeen and eighteen of this act and to turn the same into the state treasury for the benefit of the state.

(20) To perform all the duties and exercise all the powers as to building and loan associations imposed or conferred upon the auditor of the state by chapter seven, volume two, of The Code and by chapter four hundred and thirty-four, public laws of eighteen hundred and ninety-three and by chapter four hundred and forty-four, public laws of eighteen hundred and ninety-five, and to make all examinations, issue all certificates and perform all other duties imposed by law upon the auditor of the state relating to building and loan associations.

(21) To appoint suitable persons to make the examinations required by the laws referred to in the preceding section, who shall receive the same compensation provided for in said laws, and the power of the auditor of the state to make such appointments is hereby revoked.

Separate waiting rooms.

Construction of side-tracks

Proviso.

Powers over banking institutions.

Appointment of persons to make certain examinations and reports.

Information to state treasurer.

Collection of fees, etc.

Jurisdiction as to building and loan associations.

Examination, etc., of building and loan associations.

#### N. C. CORPORATION COMMISSION.

(22) To collect all fees, salaries, charges, commissions and Collection of fees. other compensations heretofore collected by the auditor of the etc. state for the performance of the duties imposed or conferred under sub-sections twenty and twenty-one of this act, and to turn the same into the state treasury for the benefit of the state, and the power of the auditor of the state to collect the same is hereby revoked.

(23) To perform all the duties and exercise all the powers im- Perform certain posed or conferred by chapter three hundred and twenty (320) of duties. the public laws of eighteen hundred and ninety-one and the acts amendatory thereto.

(24) To prescribe rules of practice and proceeding in all mat- To prescribe rules. ters before them and in all examinations necessary to be made under this act

SEC. 3. That it shall be the duty of the state treasurer to turn Treasurer shall over to the North Carolina Corporation Commission all books, and papers to papers, statements and other records in his office relating to the commission. duties imposed by this act in regard to banks and banking institutions.

SEC. 4. That it shall be the duty of the auditor of the state to Auditor, authorized turn over to the North Carolina Corporation Commission all to turn over cerbooks, papers, statements and other records in his office relating commission. to the duties imposed by this act in regard to building and loan associations.

SEC. 5. That it shall be the duty of the late board of railroad Retiring board commissioners to turn over to the North Carolina Corporation missioners author-Commission all books, papers, statements and other records in ized to turn over books and papers. their office relating to the duties imposed by this act in regard to railroads, telegraphs, telephones, steamboats and other transportation companies.

SEC. 6. That all contracts and agreements between railroad Contracts between companies doing business in this state as to rates of freight and railroads as to tariffs, examinapassenger tariffs shall be submitted to aid commission for in-tion of spection and correction, that it may be seen whether or not they are a violation of law or of the provisions of this act or of the rules and regulations of said commission; and all arrangements and agreements whatever as to the division of earnings of any kind by competing railroad companies doing business in this state shall be submitted to said commission for inspection and approval in so far as they affect rules and regulations made by said commission to secure to all persons doing business with said companies just and reasonable rates of freight and passenger tariffs; and said commission may make such rules and regulations as to such contracts and agreements as may then be Rules and reguladeemed necessary and proper, and any such agreements not ap- tions as to conproved by such commission or by virtue of which rates shall be charged exceeding the rates fixed for freight and passengers shall be deemed, held and taken to be violations of this act and shall be illegal and void.

Schedule of rates shall be taken as prima facie evidence

Proviso.

Companies may appeal from decision of commission.

Causes shall be tried as civil actions.

Cause, how entitled

SEC. 7. The schedule containing rates fixed by said commission shall in suits brought against any such company wherein is involved the charges of any such company for the transportation of any passenger or freight or cars or unjust discrimination in relation thereto be taken in all courts of this state as prima facie evidence that the rates therein fixed are just and reasonable rates of charges for the transportation of passengers and freights and cars upon the railroads; and said commission shall from time to time and as often as circumstances may require change and revise or cause to be changed and revised said schedules. When any schedule shall have been made or revised as aforesaid it shall be the duty of all such companies to post at all their respective stations in a conspicuous place a copy of said schedule for the information of the people. All such schedules aforesaid shall be received and held in all such suits as prima facie evidence the schedules of said commission, without further proof than the production of the schedules desired to be used as evidence, with a certificate of the clerk of the commission that the same is a true copy of the schedule prepared or approved by them for the railroad company or corporation therein named: Provided, that any company may appeal to the judge of the superior court in term time and thence to the supreme court from any determination of the commission fixing or refusing to change the rate of freight or fare; but that before such company shall be allowed to exercise this right of appeal it shall within ten days after notice of the rates fixed by the commission file with the commission exceptions to the particulars that it objects to and the grounds thereof, and within ten days after filing such exception the commission shall hear the same, and if they shall overrule any one of said exceptions then such corporation, if it desires to appeal to said superior court, shall within ten days thereafter give notice of appeal to said superior court, and the said commission shall thereupon transmit to the superior court of some county most convenient to all parties interested in said appeal a record of their determinations of the rates of said corporation with the exception of the company and their decisions thereon, and all the papers and evidence considered by them in making their decision. The said cause shall be placed on the civil issue docket of said court and shall have precedence of other civil actions, and shall be tried under the same rules and regulations as are prescribed for the trial of other civil causes, except that the rates fixed by the commission shall be prima facie just and fair: Provided, the appeal may by consent of the commission and the company be heard and determined in chambers before any judge of a district through or into which the railroad may extend or any judge holding court therein. The cause shall be entitled "State of North Carolina on the relation of the North Carolina Corporation Commission against such company." Either party

#### N. C. CORPORATION COMMISSION.

may appeal to the supreme court from the judgment of the superior court under the same rules and regulations as prescribed by law for appeal, except that the state of North Carolina if it shall appeal shall not be required to give an undertaking or make any deposits to secure the cost of such appeal, and such court may advance the cause on their docket so as to give the same a speedy hearing: Provided, that the rates of freight Proviso. and fare fixed by the commission shall be and remain the Rates of freight established rates and shall be so observed and regarded by shall remain such corporations until the same shall be changed, reversed or modified by the judgment of the superior court, unless the railroad company shall within fifteen days file with said commission a justified undertaking (in a sum to be fixed by said commission) conditioned to pay into the treasury of North Carolina the difference between the aggregate freights charged or received and those fixed by said commission, and to make a report of freights charged or received every three months during the pendency of such appeal, and whenever the aforesaid difference in freights equals or exceeds the penalty of such undertaking or undertakings said commission may require another to be executed and filed with them. From the time the undertaking first mentioned is filed as aforesaid the judgment appealed from shall When judgment be vacated, but a failure for ten days to file any additional undertaking required as aforesaid by said commission shall eo instanti revive such judgment. Out of the funds paid into said treasury Overpaid freight under this section shall be refunded to shippers the over-paid refunded to shippers. freight ascertained by the final determination of the appeal on the recommendation of said commission: Provided, application Proviso. therefor is made within one year from such final determination. Said undertaking shall be payable to the state of North Carolina Undertaking, to and sued on as other undertakings which are payable to said whom payable. state: And provided further, that such rates fixed by the commission when approved or confirmed by the judgment of the superior court shall be and remain the established rates and shall be so observed and regarded by such corporation until the same shall be changed, revised or modified by the final judgment of the supreme court if there shall be an appeal thereto. No judge During appeal shall grant an injunction, restraining order or other process stay shall be granted. ing or affecting during the pending of such appeal the enforcement of any such determination of the said North Carolina Corporation Commission fixing rates or fares without requiring as a condition precedent the executing and filing with said North Carolina Corporation Commission a justified undertaking in the sum of not less than twenty-five thousand dollars for all companies whose road is of less length than fifty miles and fifty thousand dollars for companies whose road is over fifty miles in length conditioned that the company will make and file with the said North Carolina Corporation Commission a sworn statement every ment.

is vacated.

Ouarterly state-

When determination of commission is affirmed.

Commission shall notify appellant another undertaking required.

Failure to file undertaking.

When sworn statements as required are not made, penalty.

Proviso.

takings, how applied.

three months during the pending of said appeal of the items of freight, with names of shippers, carried over said company's road within the preceding ninety days, showing the freights charged and those fixed by the said North Carolina Corporation Commission; and that in the event the determination of the said Corporation Commission North Carolina appealed from is affirmed in part or in whole the said company shall within thirty days pay into the treasury of North Carolina the aggregate difference between the freights collected and those fixed by the final determination of the matter appealed. Whenever the aggregate difference between the freights collected and those fixed by the North Carolina Corporation Commission shall equal or exceed the sum specified in said undertaking the said North Carolina Corporation Commission shall notify the appellant or appellants that another justified undertaking in like sum and with the same conditions as aforesaid is required to be executed and filed with the said North Carolina Corporation Commission. A failure to file with the said North Carolina Corporation Commission the sworn statement provided for in this section, or any one of them when more than one is required or asked for, or a failure to give an additional undertaking when required within fineen days from notice so to do, shall vacate and render null and void any restraining order, injunction or other process to stay the enforcement of any determination of the said North Carolina Corporation Commission as to schedules of rates, etc. When any of the conditions of such undertaking or undertakings are broken the said undertaking or undertakings may be sued on and enforced in the name of the state of North Carolina on the relation of the attorney-general by summons returnable to the superior court of any county in the state at a regular term thereof. In cases where the sworn statements herein required to be made are not made the whole penalty of the undertaking or undertakings shall be enforced and paid into the state treasury. The sums paid into the treasury under the provisions of this section shall be used to reimburse the shippers of freights for the excess of freights paid over what should have been paid, such reimbursements to be made on recommendation of the said North Carolina Corporation Provided, application therefor is made within one Commission: year after the determination of the appeal in which the under-Recovery of under- taking or undertakings were given. The recovery in each undertaking shall be applied as aforesaid to such excess of freights as is paid during the period covered by such undertaking. The solicitor of the district shall prosecute the action in his court on behalf of the state, and shall be allowed such fees, to be taxed in the bill of costs, as the court may order; and the attorneygeneral shall prosecute on appeal to the supreme court on behalf of the state and shall be allowed such fees, to be taxed in the ull of costs, as the court shall allow. Section three thousand

#### N. C. CORPORATION COMMISSION.

seven hundred and thirty-eight of The Code regulating fees shall apply as far as applicable to clerk of this commission. Each railroad corporation or other company as hereinbefore named Company required shall within thirty days after the organization of the commission rates. file with said commission a schedule of their rates of charges for freight and passenger tariffs, and the said commission is authorized and required to publish the said rates or a summary thereof in some convenient form for the information of the public and quarterly thereafter the changes made in said schedules if they deem it advisable.

SEC. 8. The commission, whenever in its judgment any corpo- Notice to be given ration has violated or neglected in any respect to comply with violating laws. the terms of the act by which it was created or with the provisions of any law of the state not provided for in this act, shall give notice thereof in writing to such corporations, and if the violation or neglect is continued after such notice shall forthwith present the facts to the attorney-general, who shall take such proceedings thereon as he may deem expedient.

SEC. 9. That said commission in making any examination for Commissioners the purpose of obtaining information pursuant to this act shall issue subpenas have power to issue subpœnas for the attendance of witnesses by in making examisuch rules as they may prescribe; and said witness shall receive for such attendance two dollars per day and five cents per mile travelled by the nearest practicable route in going to and returnirg from the place of meeting of said commission, to be ordered paid by the commission upon presentation of subpœnas sworn to by the witnesses as to the number of days served and miles travelled before the clerk of said commission, who is hereby authorized to administer oaths. In case any person shall wilfully fail Persons refusing or refuse to obey such subpœnas the commission shall have power attachments for. to issue an attachment for such witness and compel him to attend before the commission and give his testimony upon such matters as shall be lawfully required by such commission; and said commission shall have power to punish for contempt as in other cases of refusal to obey the process and order of any court. The clerk of said commission may serve any notice issued by Clerk of commis-sion may serve them and his return thereof shall be evidence of said service; and notices. it shall be the duty of the sheriffs in the state to serve any process, subpoenas and notices issued by said commissioners, and they shall be entitled therefor to the same fees as are prescribed or may be prescribed for serving summons issuing from the superior court, and they shall be liable to the same fines and penalties for failure to discharge their duties on that behalf.

SEC. 10. That an subpoenas for witnesses to appear before said Subpoenas, to commission or before any one or more of said commissioners, and notice to persons or corporations shall be issued by one of said commission and be directed to any sheriff, constable or marshal of any city or town who shall execute the same and make due

to companies

whom directed.

Persons refusing to obey summons guilty of a misdemeanar.

May provide for separate cars for races.

Unreasonable rates, shall be held extortion.

Rebates or unjust charges unlawful.

Unreasonable preferences prohibited. return thereof as directed therein under the penalties prescribed by law for a failure to execute and return the process of any court; and if any person duly summoned to appear and testify before said commission shall fail or refuse to testify without a lawful excuse or shall refuse to answer any proper question propounded to him by said commission in the discharge of duty or shall conduct himself in a rude, disrespectful or disorderly manher before said commission, or any of them deliberating in the discharge of duty, such person shall be deemed guilty of a misdemeanor and upon conviction thereof shall be fined not less than fifty nor more than one thousand dollars.

SEC. 11. That said commission shall have power, whenever they deem it expedient and practicable, to require any railroad corporation operating a railroad or part of a railroad in this state to provide separate and equal accommodations for the white and colored races on the passenger trains, and also at the passenger station or waiting rooms in this state, and for failure to comply with the orders of said commission made under this section such company shall be subject to a penalty of one hundred dollars for each day it so fails to perform the orders of said commission.

SEC. 12. That from and after the passage of this act if any railroad doing business in this state, or any such company organized under the laws of any other state and doing business in this state, shall charge, collect, demand or receive more than a fair and reasonable rate of toll or compensation for the transportation of passengers or freight of any description or for the use and transportation of any railroad car upon its track or any of the branches thereof or upon any railroad in this state which has the right, license or permission to use, operate or control the same, [it] shall be deemed guilty of extortion, and upon conviction thereof shall be fined not less than five hundred nor more than five thousand dollars.

SEC. 13. That if any common carrier subject to the provisions of this act shall directly or indirectly by any special rate, rebate, drawback or other device, charge, demand, collect or receivefrom any person or persons a greater or less compensation for any service rendered or to be rendered in the transportation of passen. gers or property subject to the provisions of this act than it charges, demands or collects or receives from any other person or persons for doing for him or them a like and contemporaneous service in the transportation of a like kind of traffic under substantially similar circumstances and conditions, such common carrier shall be deemed guilty of unjust discrimination, which is hereby prohibited and declared to be unlawful. That it shall beunlawful for any common carrier subject to the provisions of this act to make or give any undue or unreasonable preference or advantage to any particular person, company, firm, corporation or locality, or any particular description of traffic in any respect.

whatsoever, or to subject any particular person, company, firm, corporation or locality or any particular description of traffic to any undue or unreasonable prejudice or disadvantage in any respect whatsoever, and any person, persons, company or corporation violating the provisions of this section shall be upon conviction thereof fined not less than one thousand nor more than five tuousand dollars for each and every offense.

SEC. 14. That it shall be unlawful for any common carrier suo- Greater propor ject to the provisions of this act to charge or receive any greater tionate charges compensation in the aggregate for the transportation of passen-unlawful. gers or of like kind of property under substantially similar circumstances and conditions for a shorter than for a longer distance over the same line in the same direction, the shorter being included within the longer distance; but this shall not be construed as authorizing any common carrier within the terms of this act to charge and receive as great compensation for a shorter as for a longer distance: Provided, however, that upon application to the commission appointed under the provisions of this act such common carrier may in special cases, after investigation by the commission, be authorized to charge less for longer than for shorter distances for the transportation of passengers or property; and the commission may from time to time prescribe the extent to which such designated common carrier may be relieved from the operation of this section of this act: Provided, that Provise. nothing in this act contained shall be taken as in any manner abridging or controlling the rates of freight charged by any railroad in this state for conveying freight which comes from or goes beyond the boundaries of the state and on which freight less than local rates on any railroad carrying the same are charged Freight going by such railroads, but said railroad company shall possess the this state. same power and right to charge such rates for carrying such freight as they possessed before the passage of this act: Provided Proviso. further, however, that upon the complaint of any person or persons, corporation or corporations to said commission of any un-Discrimination in just discrimination in carrying freight which comes from or goes be investigated. beyond the boundaries of the state by any railroad company, whether organized under the laws of this state or organized under the laws of another state and doing business in this state. the said commission shall investigate said complaint, and if the same be sustained it shall be the duty of said commission to bring said complaint before the interstate commission for redress in accordance with the provisions of the act of congress establishing said interstate commerce commission; they shall receive upon application the services of the attorney-general of Attorney-general the state and he shall represent them before the interstate com- commission. merce commission: Provided further, that the North Carolina Proviso Corporation Commission conjointly with such companies shall powered to make have authority to make special rates for the purpose of develop- special rates for certain industries.

for short distances

beyond limits of

freight rates shall

shall represent

#### CORPORATION COMMISSION ACT.

Excursion rates.

Violation of rules prescribed by commission unlawful.

Penalty.

Actions for recovery of penalties, where brought.

Compensation of prosecuting attorney.

Persons wronged or injured have right of action.

Proviso. When suit shall be brought. Proviso. ing all manufacturing, mining, milling and internal improvements in the state: *Provided further*, that nothing in this act shall proh...it railroad or steamboat companies from making special passenger rates with excursion or other parties, also rates on such freights as are necessary for the comfort of such parties, subject to the approval of the commission.

SEC. 15. That if any railroad company doing business in this state by its agents or employees shall be guilty of a violation of the rules and regulations provided and prescribed by said commission, and if after due notice of such violation given to the principal officers energof, if residing in the state, and if not to the manager or superintendent or secretary or treasurer if residing in the state, and in not then to any local agent thereof, ample and full recompense for the wrong or injury done thereby to any person or corporation as may be directed by said commission shall not be made within thirty days from the time of such notice, such company shall incur a penalty for each offense of five hundred donars. An action for the recovery of any penalty under this act shall be in the county in which said penalty has been incurred, and shall be instituted in the name of the state of North Carolina on the relation of the North Carolina Corporation Commission against the company incurring such penalty, or whenever such action is upon the complaint of any injured person or corporation it shall be instituted in the name of the state of North Carolina on the relation of the North Carolina Corporation Commission upon the complaint of such injured person or corporation against the company incurring such penalty. Such action shall be instituted and prosecuted by the attorney-general or the solicitor of the judicial district in which such penalty has been incurred, and the judge before [whom] the same is tried snall determine the amount of compensation to be allowed the attorney-general or such solicitor prosecuting said action for his services, and such compensation so determined shall be taxed as part of the cost. The procedure in such actions, the right of appeals and the rules regulating appeals shall be the same as are now provided by law in other civil actions.

SEC. 16. That if any railroad company doing business in this state shall, in violation of any rule or regulation provided by the commission aforesaid, inflict any wrong or injury on any person such person shall have a right of action and recovery for such wrong or injury in the county where the same was done or where the plaintiff resides, in any court having jurisdiction thereof, and the damages to be recovered shall be the same as [in] an action between individuals except that in case of willful violation of law such railroad companies shall be liable to exemplary damages: *Provided*, that all suits under this act shall be brought within twelve months after the commission of the alleged wrong or injury: *Provided further*, that if an individual is killed the time during which there is no administration shall not be counted: Provided, letters of administration are taken out within one year from the killing.

SEC. 17. That all railroad companies in this state shall on de- Duplicate freight mand issue duplicate treight receipts to shippers in which shall receipts be stated the class or classes of freight shipped, the freight charges over the road giving the receipt, and so far as practicable shall state the freight charges over the roads that carry such freight. When the consignee presents the railroad receipt to the agent of the railroad that delivers such freight such agent shall deliver the articles shipped upon payment of the rate charged for the class of freight mentioned in the receipt. If any railroad company shall violate the provisions of this statute not other-violation of pro wise provided for such railroad company shall incur a penalty of statute unlawful. one hundred dollars for each violation, to be recovered by the Penalty. party injured.

SEC. 18. That every officer, agent or employee of any railroad Officers refusing company, express or telegraph company who shall wilfully neg- or neglecting to make report. lect or refuse to make and furnish any report required by the commission for the purpose of this act, or who shall wilfully or unlawfully hinder, delay or obstruct said commission in the discharge of the duties hereby imposed upon them, shall torfeit and pay five hundred dollars for each offense, to be recovered in an action in the name of the state. A delay of ten days to make and furnish such report shall raise the presumption that the same was willful.

SEC. 19. A railroad corporation which has established and main- Stations estabtained for a year a passenger station or ireight depot at a point year shall not be upon its road shall not abandon such station or depot nor sub-abandoned. stantially diminish the accommodation furnished by the stopping of trains except by consent of a majority of the commission.

SEC. 20. A railroad corporation may relocate passenger or Relocation of depots freight depots with the approval in writing of the commission.

SEC. 21. All common carriers subject to the provisions of this Discrimination of act shall according to their powers afford all reasonable, proper rates with conand equal facilities for the interchange of traffic between their prohibited. respective lines and for the forwarding and delivering of passengers and freights to and from their several lines and those connecting therewith and shall not discriminate in their rates and charges against such connecting lines and connecting lines shall be required to make as close connection as practicable for the convenience of the traveling public. And said common carriers shall obey all rules and regulations made by said commission relating to trackage. Any violation of the provisions of this section shall be punished by a fine of not less than five hundred dollars or exceeding five thousand dollars for each and every offense.

May handle property free for United States or state or municipalities or for other purposes.

SEC. 22. That nothing in this act shall prevent the carriage, storage or handling of property free or at reduced rates for the United States, state or municipal governments or for charitable or educational purposes or for any corporation or association incorporated for the preservation and adornment of any historic spot, or to the employees or officers of such company or association while travelling in the performance of their duties, provided they shall not travel further than ten miles one way on any one trip free of charge, or to or from fairs or exhibitions for exhibition thereat, or the free carriage of destitute and homeless persons transported by charitable societies and the necessary agents employed in such transportation, or the free transportation of persons travelling in the interest of orphan asylums or homes for the aged and infirm or any department thereof, or officers of the geological survey while attending to the duties of this office, or ex-Confederate soldiers attending annual reunion, or the issuance of mileage, excursion or commutation passenger tickets; nothing in this act shall be construed to prohibit any common carrier from giving reduced rates to ministers of religion or to municipal governments for the transportation of indigent persons or to inmates of national homes or state homes for disabled volunteer soldiers and of soldiers' and sailors' orphan homes, including those about to enter and those returning home after discharge under arrangements with the boards of managers of said homes: nothing in this act shall be construed to prevent railroads from giving free carriage to their own officers and employees and members of their families, or to prevent the principal officers of any railroad company or companies from exchanging passes or tickets with other railroad companies for their officers or employees; and nothing in this act contained shall in any way abridge or alter the remedies now existing at common law or by statute, but the provisions of this act are in addition to such remedies: Provided. that the commission shall have power to suspend any or all the provisions of this section after thirty cays' notice to any company. The commissioners and their clerks shall be transported free of charge over all railroads and railroad trains in this state when travelling on omcial business.

SEC. 23. That any railroad or other company or corporation which violates any of the provisions of this act or refuses to conform to or obey any rule, order or regulation of North Carolina Corporation Commission shall, in addition to the other penalties prescribed in this act, forfeit and pay the sum of five hundred dollars for each offense, to be recovered in an action to be instituted in the superior court of Wake County in the name of the state of North Carolina on the relation of the North Carolina Corporation Commission, and each day such company or corporation continues to violate any provision of this act or continues to refuse to obey or perform any rule, order or regulation pre-

Free carriage to officers, etc., permitted.

Proviso.

Commissioners and clerks may be transported free

Additional penalties for violation of regulations of Corporation Commission.

#### N. C. CORPORATION COMMISSION.

scribed by said North Carolina Corporation Commission shall be a separate offense.

SEC. 24. The commission may investigate the causes of any ac- Investigation of cident on a railroad resulting in the loss of life, and of any acci accidents. dent not so resulting which they may deem to require investigation.

SEC. 25. Whenever any company or corporation embraced in Controversy bethis act has a controversy or controversies with another such submitted to company or corporation or person or persons, and all the parties commission. to such controversy agree in writing to submit such controversy to the commission aforesaid as arbitrators, said commission shall act as such, and after due notice to all parties interested shall proceed to hear the same, and their award shall be final. Said award in cases where land or an interest in land is concerned shall immediately be certified to the clerk of the superior court of the county in which said land is situated and shall by such clerk be docketed in the judgment docket for said county, and from such docketing shall be a judgment of the superior court for such county. Before such arbitrators parties may appear in person or by attorney.

SEC. 26. That in all cases under the provisions of this act the Rules of evidence. rules of evidence shall be the same as in civil actions, except as provided by this act. All fines recovered under the provisions of this act shall be paid into the state treasury to be used for Fines, how applied. such purposes as the general assembly may provide. The remedies hereby given the persons injured shall be regarded as cumulative to the remedies now given or may be given by law against railroad corporations, and this act shall not be construed as repealing any statute giving such remedies.

SEC. 27. That it shall be the duty of the commission herein Commission shall provided for to make to the governor annual reports of the trans- make annual reports to general actions of their office and to recommend from time to time such assembly. legislation as it may deem advisable under the provisions of this act, and the governor shall have one thousand copies of such report printed for distribution.

SEC. 28. That the fiscal year to which all reports shall be made Fiscal year to which may be required of any railroad or transportation com- which reports made, pany by the commission under this act shall be the thirtieth of June as now fixed by law by the interestate commission of the United States: Provided, that from all decisions or determinations arising under the operation or enforcement of this act the party or corporation affected thereby shall be entitled to appeal therefrom as provided in section seven of this act and when no exception is made to the facts as found by the commission then the appeal shall be taken direct to the supreme court.

SEC. 29. That any two of said North Carolina Corporation Outrum. Commission shall constitute a quorum for the transaction of business, and the chairman of said commission is hereby author-

tween companies

. Sciand

ized and empowered to perform the duties and exercise the powers conferred by this act as to banking and building and loan associations: *Provided*, nothing herein contained shall prevent the other members of said commission from acting with said chairman in all of said matters.

SEC. 30. That said North Carolina Corporation Commission shall use and occupy the offices and rooms lately occupied by the board of railroad commissioners in the city of Raleigh, and they shall keep their office open for the transaction of business at all times, and it shall be the duty of the chairman of said commission and each of said commissioners to remain in said office at least fifteen days in each month, unless said commissioners are detained from said office on official business connected with the duties of the office.

SEC. 31. That the salary of the chairman of the said commission and of the other two members of the commission shall be two thousand dollars per annum, payable monthly by the public treasurer on the warrant of the auditor, and they may elect and appoint a clerk, who shall be an expert accountant, experienced in railroad statistics and transportation rates, whose salary shall be one thousand five hundred dollars, which shall be paid monthly on the warrant of the auditor out on any funds not otherwise appropriated. The office of said commission shall be kept in Raleigh, and they shall be furnished with an office, necessary furniture and stationery, postage, lights, fire and servant, which shall be paid for by the public treasurer on the warrant of the auditor. Any one of said commissioners shall have power to administer an oath of affirmation in any and all matters relating to their official duties. The general assembly shall designate the chairman of said commission, and in the event of the vacancy or the absence of the chairman the commissioners shall fill the vacancy pro tem.

SEC. 32. That all the expenses of the commission except as hereinbefore provided, including all necessary expenses for transportation incurred by the commissioners or by their employees under their orders in making any investigation, or upon official business, or for any other purposes necessary for carrying out the provisions of this act, shall be allowed, and the auditor shall issue his warrant upon presentation of itemized vouchers therefor approved by the chairman of the commission: Provided, that the expenses allowed under this section shall not exceed three thousand six hundred dollars annually: And provided further, whenever by reason of extraordinary efficiency or fitness that may be required to discharge the duties of the office of the clerk properly, efficiently and satisfactorily to the commissioners, and the amount provided for in section thirty-one of this act should be inadequate to obtain this service, the commissioners may allow and pay to the clerk of said commission out of the remainder of said furd an

Officers of commission.

Salary of chairman and commis sioners.

Office, where kept.

Fxpenses of com mission.

....

# North Carolina State Library Raleigh

#### N. C. CORPORATION COMMISSION.

extra allowance above his regular salary in such manner as in their judgment they may deem expedient: *Provided*, that the amount expended under this act shall not exceed three hundred dollars.

SEC. 33. That all license fees and seal tax paid into the office of License fees and the North Carolina Corporation Commission shall be turned into <sup>seal tax.</sup> the state treasury; also [any] and all moneys received from fines and penalties.

SEC. 34. That said North Carolina Corporation Commission Record of receipts shall keep a record showing in detail all receipts and disbursements.

SEC. 35. That this act shall be in force from and after the fifth day of April, eighteen hundred and ninety-nine.

Ratified the 6th day of March, A. D., 1899.

# INDEX CORPORATION COMMISSION ACT.

	Sec.	I
Accidents-Commissioners may investigate.	24	
Advantage or preference, undue or unrea-		
sonable, forbidden	13	
Advancement of cases on docket	7	
Action-limitation as to time of bringing	16	
Agreements and contracts to be submitted	1211	
to the Commission	6	
not approved by Commission a violation,	6	
Appeal-right of given		
notice of	7	
undertaking on	7	
to Supreme Court	28	
heard in chambers by consent	7	
to have precedence and how tried		
Arbitration-of controversies by Commis-	7	
sion	25	
Attorney-General-to prosecute for recovery		
of undertaking on appeal to the Su-		
preme Court	7	
fees of, for services	7-15	
Commission to present facts of violation	2.000	
of Act to	8	
to represent Commission before Inter-		
state Commission I	4, 15	
Auditor of State-relieved from supervision		
of building and loan associations	2	
turn over book to Corporation Commis-		
sion	4	
Award-of arbitration by Commission to be		
docketed and have force of judgment	25	
Baggage, proper handling of	2	
Banks-supervision of Commission	1,2	
chairman may act for Commission	29	
Books and papers-Commissioners may ex-	29	
amineI	0. 10	
Building and Loan Associations, supervision	9,10	
of	1,2	
Auditor relieved from	1,2	
Canal companies, supervision of		
Cars, separate for the races	1,2	
Chambers—appeal heard in by consent	11	
Chairman of Corporation Commission—Gen-	7	
eral Assembly to designate	31	
Clerk-Commission may appoint	31	
salary of	31	
qualifications of	31	
fees allowed	7	
certificate of schedules	7	
to serve notices	9	
Commission a Court of Record	7	
Commissioners-elected by General Assem-		
bly	I	
General Assembly to designate Chair-	-	
man	31	
term of office	I	
vacancies, how filled	1-31	

SPALONE !!

mandit

318 SC.

Commissioners-continued.	Sec.
oath of office of	I
who eligible to election	I
Commissioners-salary of	31*
term of office	I
oath of	I
free transportation	22
shall remain in office fifteen days in	
month	30
authorized to administer oaths	31
may employ clerk	31
may administer oaths	31
may subpœna witness	9
may examine books and papersI,	9, 10
expenses of, how paid	32
to make annual report	27
to make rates of freight and passenger	
tariffs	7
to prevent giving rebates	2-15
to investigate interstate rates	14
to transmit record on appeal	7
contracts between railroads to be sub-	-
mitted to	6
division of earnings to be submitted to	6
to make rules and regulations as to con-	
tracts	6
to notify corporations of violation of Act	8
to notify in writing, for repairs, etc., of	
stations	2
separate apartments for white and ne-	
groes	11
may suspend section 25 of this Act	22
to make rates for express and telegraph	
companies	1,2
may investigate railroad accidents	24
may arbitrate causes and make awards	25
to publish rates of railroads	7
to investigate books and papers	9, 10
empowered to examine officers under	
oath	
Common Carriers-to afford facilities for in-	
terchange of traffic	21
charging for transportation a greater	
compensation from one person than	
another	13
Common law remedy not abridged	22
Connecting lines to make close connection	21
Contempt	9
Contract between railroads to be submitted	
to Commissioners	2,6
rules and regulations as to contracts be-	
between railroads	6
Contro ersies, must be submitted	25
Court of Record-Commission made a	I
Cumulative remedies	26

#### Sec.

and the state of t	
Delivery of freight-railroad companies to	17
Depots-erection, etc., separate waiting	
Depots-erection, etc., separate waiting rooms for the races	2
not to be abandoned	19
relocated, when	20
Discrimination—penalty for unjust	
Discrimination—penalty for unjust	13
	2, 21
Distances-unlawful to charge more for a	
shorter than a longer	14
special cases on application to the Com-	
mission	14
Division of earnings to be submitted	6
Duplicate of freight receipts to be given	17
Duplicate freight receipts-what contain	17
Evidence-rules of, to be observed	26
Extortion-by railroad	12
Express Companies-rates for, to be made	
by Commission	1-2
Exceptions-to be filed on appeal	7
Excursion rates	7
Expenses-of Commission, how paid	32
other expenses	32
Exemplary Damages-suits to be brought	
within	7
Fines-payable into State Treasury 13, 15,	
	6, 33
sheriffs fined for failure to serve process_	9
Fiscal year	28
Freight-rates	13
interstate rates	14
duplicate receipts for	17
delivery of	17
Commission to make tariff	2-7
unlawful to charge more for a shorter	
than a longer distance	14
Freight Receipts-duplicate to be given	17
Free or reduced rales-to	22
Free carriage to own officers	22
General Assembly to elect Commissioners	I
to designate Chairman	31
members of, ineligible	I
Governor-Commission to make report to	27
Ineligible as Commissioners-who	-/
Injunction-no Judge to grant, unless	7
how vacated	7
Interchange of traffic to afford facilities for.	21
Interstate Commerce Commission - com-	
plaints brought to attention of	14
Interstate transportation of freight	14
Injury action by person injured	16
Interchange of passes	22
Judgment-vacated on filing undertaking on	
appeal revival of	7
revival of	7
Limitations-as to time of bringing ac-	'
tions	16
Long and short haul	14
Manufacturing-special rates for develop-	
ing	14
Mileage tickets	22
Notice-how served	9, 10
	29 10

Notice of appeal	7
Oath—of Commissioners Commissioners may administer	1
to examine officers under	31 1
Office-term of	I
to be in Raleigh	31
Officers-rallroads carrying own officers free	, i
over road	22
Parties-may appear before Commission by	
attorney	25
Passenger tariff-Commissioners to make	5-7
Passes and free transportation to officers and	
employees	21
railroads may interchange Penalty - action for recovery of	21
for extortion by railroad	15 12
for unjust discrimination	13
for giving undue preference	13
for violation of rules	15
for failure to deliver freight	17
for failure of officers of railroads to make	
reports	18
for failure to obey order to repair, change	
or build stations	2
for failure to comply with order for sep-	
arate apartments for whites and ne-	
groes for failure to obey order for close connec-	II
tion	21
for failure to obey rules relating to track-	
age	21
for failure to appear before Commission	
when summoned	10
Precedence-appeal from Commission to	
Court to have	7
Preference or advantage, undue or unrea	
sonable, forbidden Prima facie evidence in	13
Process—served by sheriffs	7
Qualifications for Commissioners	9
Quorum	29
"Railroad companies"-to file schedule of	
rates with Board of Railroad Commis-	
sioners	7
charging unreasonable rates guilty of	
extortion	12
failing to make recompense	15
to give duplicate freight receipts to make annual reports	17
guilty of unjust discrimination	27 13
unlawful for, to give undue preference	13
to post schedules at stations	7
not to abandon stations	19
Railroad Commission a Court of Record	7
Rates-freight and passenger tariff	2
interstate freight	14
special for developing resources	14
Rates-special, excursion schedule of all rates to be filed with Rail-	14
road Commissioners	-
	7

reduced for certain persons\_\_\_\_\_

Sec.

### INDEX TO LAWS CREATING THE COMMISSION.

	Sec.
Rates-continued.	
Commission to make rates for trans-	
portation of freight and passengers	7
reduced or free for State or United	
States	22
Commission to make	7
Commission to publish	7
schedule to be published	7
to remain until reversed on appeal	7
Rebate- to prevent giving.	2-13
Reasonable rates-schedule prima facie	7
Receipts-railroads to give duplicate, for	
freight	17
Reduced rates to certain persons	22
Record-Commission to transmit, on appeal	7
Recompense-failure to make	15
Reimbursement of shippers	7
Refunding to shippersoverpaid freight to	
be refunded	7
Reports-failure to make, penalty	18
Commissioners to make annual	27
one thousand copies to be printed	27
railroad companies to make annually	22
fiscal year	28
Remedies cumulative	26
no statute repealedI	
Returns-for assessment and taxation to be	5,
made	2
Rules-Commission to make, as to contracts	
between railroad companies	6
action by person injured by railroad	
violating	16
of evidence	26
of practice	10
of trackage	21
penalties against company for viola-	
ting	15
Rooms of	30
Salaries-of Commissioners	31
of Clerk	31
Schedules-Commissioners to change and	5.
revise	7
railroads to post at stations	7
of rates to be published	7
prima facie evidence, etc	7
change of	7
Seal Tax	
Separate cars-Commission may require	33
	9,10
fees of, for services	
fined for failure to serve process	9
Side tracks—construction	9 22
Shippers-to be refunded overpaid freight.	
reimbursed by State Treasurer	7
	7
Sleeping-car companies	1, 2
Solicitor-to prosecute fo. recovery of under-	-
taking	7
to prosecute	15

1		Sec
	Solicitor-continued.	
ł	fees of, for services	15
1	Special rates for development of manufac-	
ł	turing, etc	14
	State-property of, may be carried free or at reduced rates	
	Stations-repairs and changes of	22
	not to be abandoned without consent	IC
	relocated by consent	20
	separate apartments for white and ne	
	groes	11
	Statute-giving remedy against railroad not	
	repealed	26
	remedy by, not abridged	22
	appeal direct to Steamboat Companies	28
	steamboats	14
	Subpœna-how served	0 10
	misdemeanor not to appear when sum-	9, 10
	moned, etc	IO
	Supreme Court-appeal to	28
	Suspension from office by Governor	I
	Tariffs-Commission to make rates	7, 13
	what to consider in making	2
	Term of office of Commissioners	I
	Telegraph companies-rates for, to be made	
	by Commission	I, 2
	Telephone companies	1,2
	Tickets-mileage	22
	railroads may interchange	22
	Title of cause Trackage—rules regarding, to be observed	7
	Treasurer. State, relieved from supervision	21
	of banks	2
	shall turn over books	3
	Undertaking-on appeal	7
	Attorney-General to prosecute, when	7
	suit to recover	7
	condition of, in injunction proceedings.	7
	when additional required	7
	action on	7
	application of recovery of	7
	Undue preference—unlawful United States—property of, may be carried	13
	free or at reduced rates	22
	Unjust discrimination carrier charging	
	greater or less compensation to one	
	person than another	13
	Vacancies-how filled	1,31
	Valuation-method of, for railroad property.	20
	Violation of Ac -Commission to give notice	
	to corporation, etc	8
	Witnesses- 'ommission may subpœna 1,	
	fees of, and how paid	9
	failure to attend when subpœnaed punishment for contempt	9
	panismient for contempt	9

## Acts Relating to Commission.

#### CHAPTER 384, LAWS 1899.

#### An act to promote the comfort of travelers on railroad trains and for other purposes.

#### The General Assembly of North Carolina do enact:

SECTION 1. That all railroad companies and steamboat companies engaged as common carriers in the transportation of passengers for hire in the state of North Carolina other than street railways shall provide separate but equal accommodations for the white and colored races on all passenger trains and steamboats carrying passengers. Such accommodations may be furnished by railroad companies either by separate passenger cars or by compartments in passenger cars, which shall be provided by the railroads under the supervision and direction of the Board of Railroad Commissioners or the officers succeeding to their powers: *Provided*, that this shall not apply to relief trains in cases of accident, to Pullman or sleeping-cars or through express trains that do not stop at all stations and are not used ordinarily for traveling from station to station, to negro servants in attendance on their employers, to officers or guards transporting prisoners, nor to prisoners so transported.

SEC. 2. The Railroad Commissioners of this state, or the officers succeeding to their powers, are hereby authorized to exempt from the provisions of this act branch lines and narrow-guage railways, if in their judgment the enforcement of this act be unnecessary to secure the comfort of passengers by reason of the light volume of passenger traffic or the small number of colored passenger travelers on such narrow-guage or branch lines.

SEC. 2. That when any coach or compartment of a car for either race shall be completely filled at a station where no extra coach or car can be had and the increased number of passengers could not be foreseen, the conductor in charge of such train is hereby authorized to assign and set apart a portion of a car or compartment assigned for passengers of cne race to passengers of the other race.

SEC. 4. That all railroad companies shall furnish first and second-class passenger accommodations.

SEC. 5. That any railroad company failing to comply in good faith with the provisions of this act shall be liable to a penalty of \$100.00 per day, to be recovered in an action brought against such company by any passenger on any train or boat of any railroad or steamboat company which is required by this act to furnish separate accommodations to the races, who has been furnished accommodations on such railroad train or steamboat in only a car or compartment with a person of a different race in violation of the provisions of this act.

SEC. 6. This act shall be in force from and after its ratification. Ratified the 4th day of March, A. D., 1899.

#### An act to amend chapter forty-nine of The Code.

#### The General Assembly of North Carolina do enact:

SECTION 1. That the Board of Railroad Commissioners of North Carolina are hereby empowered, whenever it shall appear wise and proper so to do, to authorize, allow and permit any railroad company operating in this state to run one or more fast mail trains over its road which shall only stop at such stations on the line of the road as may be designated by the company: *Provided*, that in addition to such fast mail train said railroad shall run at least one passenger train in each direction over its road on every day except Sunday, which shall stop at every station on the road at which passengers may wish to be taken up or put off: *Provided*, nothing in this act shall be construed to authorize any company, persons or corporations to run any trains over the Petersburg Railroad between Weldon and the state line after the expiration of the extension of the charter granted to that company by this state in one thousand eight hundred and ninety-one, unless and until the charter of said Petersburg Railroad shall be renewed by this general assembly: Provided further, that nothing in this act shall be construed as preventing the running of local passenger trains on Sunday.

SEC. 2. That this act shall be in force from and after its ratification. Ratified the 9th day of February, A. D., 1893.

#### An act in regard to the delivery of freight.

#### The General Assembly of North Carolina do enact:

SECTION 1. That whenever any goods, articles of freight of any kind shall be received by any common carrier in this state to be delivered to any consignee in this state, and a portion of the same shall not have been received at the place of destination, it shall not be lawful for the carrier to demand any part of the charges for freight or transportation due for such portion of the shipment as shall not have reached the place of destination. The carrier shall be required to deliver to the consignee such portion of the consignment as shall have been received upon the payment or tender of the freight charges due upon such portion. But nothing in this act shall be construed as interfering with or depriving a consignor, or other person having authority, to his rights of stoppage *in transitu*.

SEC. 2. The Railroad Commissioners shall enforce the enforcement of the provisions of this act by appropriate regulations, and this act shall be in force from and after its ratification.

Ratified the 6th day of March, A. D., 1893.

# An act to amend section one thousand nine hundred and fifty-nine of The Code, requiring railroad companies to render annual reports to the governor of operations for the year.

#### The General Assembly of North Carolina do enact:

SECTION 1. That section one thousand nine hundred and fifty-nine of The Code be and the same is hereby amended by adding the following at the end of said section: "*Provided*, that if the report herein mentioned shall be made to the Board of Railroad Commissioners instead of the governor, it shall be deemed a sufficient compliance with the requirements of this section."

SEC. 2. That this act shall be in force from and after its ratification.

Ratified the 14th day of February, A. D., 1893.

#### CHAPTER 155, LAWS 1891, AS AMENDED BY CHAPTER 478, LAWS 1893.

#### An act to require banks, banking institutions and bankers within the state of North Carolina to make stated reports to the state treasurer.

#### The General Assembly of North Carolina do enact:

SECTION 1. That all joint companies now organized, or that may hereafter be organized under the laws of this state for the purpose of conducting a banking business, whether savings or general, and all private banks and bankers that solicit or receive deposits, shall be required to make to the state treasurer statements of their financial condition at such times identically as the national banks organized under the laws of the United States are required to make their statement to the comptroller of the currency, and also to publish such statements in condensed form, as published by said national banks, in some newspaper printed in the city or town where such banking business may be carried on, and if none there, then in a newspaper published in a town nearest thereto. Said statement shall be made in accordance with the form to be prescribed by the state treasurer and shall be certified under oath by the president or cashier of the bank and attested by at least three of the directors of the bank. And in the case of private banks and bankers as herein set forth, shall be certified under oath by the president, manager or individual conducting said private bank, or the owner, manager or individual banker aforesaid. It shall be the duty of the state treasurer to call upon the banks, banking institution and bankers aforesaid for the statement hereinbefore mentioned, and at the times prescribed, and to have prepared such blank forms as may be necessary to carry out the provisions of this act. Whenever calls for statements are made by the state treasurer he shall forward to each bank, banking institution and banker in the state two blank statements, one copy of which, after being properly filled out and certified to by the bank, banking institution or banker to which it is sent, shall be returned to the state treasurer within ten days next succeeding the date of such call, and the other copy, filled up in like manner, shall be filed in the office of said bank, banking institution or banker as aforesaid; and it shall be the duty of the state treasurer to appoint some one to make special examination in person into the condition, affairs and business of such banks, banking institutions and bankers as aforesaid, and in doing so to examine any of the officers, managers, individuals or agents thereof ,and inspect all books and papers; who shall make a full and detailed report of the condition of said bank, banking institution or banker to the state treasurer, "And if upon such report it shall appear that the condition of any bank, banking institution or banker is precarious, or in any way unsatisfactory, it shall be the duty of the said treasurer to give notice to such bank, banking institution or banker to correct any errors or irregularities, and make good any deficiencies or losses shown in such reports or otherwise, within thirty, sixty or ninety days, in his discretion, and at the end of such period the said treasurer shall order a special examination to be conducted, paid for and reported in like manner as regular examinations;" and if upon said report it shall appear to the state treasurer that any bank, banking institution or banker is insolvent or in imminent danger of insolvency, or is guilty of fraud, fraudulent practices or concealments, then said treasurer shall institute proceedings in the superior court of Wake County for the purpose of winding up and settling the affairs of the said bank, banking institution or banker and for the appointment of a receiver thereof according to law; such examinations to be made annually, at times unknown to any person except the state treasurer and the said examiner, and such examiner shall receive compensation for such examination as follows: for examining banks or banking institutions, savings or general, having a capital stock of twenty-five thousand dollars or less, fifteen dollars; those having a capital stock of more than twenty-five thousand dollars and not over fifty thousand dollars, twenty-five dollars; and those having a capital stock of over fifty thousand dollars, thirty dollars. Such banking institutions and private bankers as aforesaid having no capital or stock shall pay ten dollrs, and the said fees or compensation to the examiner shall be paid by the said banks, banking institutions or bankers whose condition, affairs and business is so examined, to the state treasurer within thirty days after such examination, to be by him paid to the examiners, which fee or compensation shall be kept in a separate account by the state treasurer and not as a part of the general account. All expenses incurred in making such examinations and reports shall be borne by the bank, banking institution or banker so examined and paid directly to said examiner.

SEC. 2. Any bank, banking institution or bank[er] failing to comply with the provisions of this act for a period longer than ten days, after being called upon by the state treasurer for a statement, shall be subject to a fine of two hundred and fifty dollars, to be recovered by motion in the superior court of Wake County, and should failure to render such statement continue for thirty days next succeeding said call from the state treasurer, then the said bank, banking institution or banker so in default shall be subject to a fine of one thousand dollars additional, collectible in like manner: and the state treasurer shall give notice of such default in a newspaper published and located as prescribed in the preceding section of this act; and it shall be the duty of the state treasurer to institute proceedings for the recovery of said fines in the said superior court of Wake County upon any failure to render said statement. And the officer of any bank or banking institution, or the owner, manager or individual banker aforesaid who knowingly makes a false statement of the condition of his bank shall be deemed guilty of felony, and upon conviction shall be fined not less than one hundred dollars and imprisoned in the penitentiary not less than one nor more than five years.

SEC. 3. That chapter one hundred and seventy-five of the laws of eighteen hundred and eighty-seven, and chapter four hundred and fifty-three of the laws of eighteen hundred and eighty-nine, and all other laws in conflict with this act are hereby repealed.

SEC. 4. This act shall be in force from and after its ratification. Ratified the 25th day of February, A. D., 1891.

The North Carolina Corporation Commission is empowered and directed to perform all the duties and exercise all the powers as to banks and banking imposed or conferred upon the state treasurer by the foregoing acts and the power of the treasurer to perform such duties is revoked. (See act hereinbefore mentioned, An act to establish the North Carolina Corporation Commission, section 2, sub-sections 16 and 17.)

For act regulating incorporation of savings banks, see chapter 412, Laws 1887, and amended by chapter 221, Laws 1891.

#### CHAPTER 298, LAWS OF 1897.

# An act to regulate the liability of stockholders in banks chartered by the state and to forbid the lending of more than ten per cent of the capital of such bank to one person or corporation.

#### The General Assembly of North Carolina do enact:

SECTION 1. The stockholders of every bank or banking association now operating by virtue of any charter or law of North Carolina or that may hereafter operate by virtue of any charter or law of North Carolina shall be held individually responsible equally and ratably and not one for another for all contracts, debts and agreements of such association to the extent of the amounts of their stock therein at the par value thereof in addition to the amount invested in such share.

SEC. 2. That any such exemption from such liability contained in any bank charter heretofore granted by the General Assembly of North Carolina is hereby repealed.

SEC. 3. The total liabilities to any bank or banking association now operating by virtue of any charter or law of North Carolina or that may hereafter operate by virtue of any charter or law of North Carolina of any person or of any company, corporation or firm for money borrowed, including in the liabilities of a company or firm the liabilities of the several members thereof, shall at no time exceed one-tenth part of the amount of the capital stock of such bank or banking association actually paid in. But the discount of bills of exchange drawn in good faith against actually existing values and the discount of commercial or business paper actually owned by the person negotiating the same shall not be considered as money borrowed: *Provided*, this section shall not apply to banks with a paid up capital of one hundred thousand dollars or less.

SEC. 4. This act shall be in force from and after its ratification.

Ratified the 6th day of March, A. D., 1897.

# Chap. VII, Vol. II of The Code as Amended, Relating to Building and Loan Associations.

# Sec. 2294. Associations authorized; deposit with clerk of superior court copy of articles and pay tax. 1869-'70, c. 129, s. 1.

It shall be lawful for any individuals or persons in any city or county in this state, under any name by them to be assumed, to associate for the purpose of organizing and establishing homestead and building associations, and being so associated shall, on complying with this chapter, be a body politic and corporate, and as such shall be capable in law to hold and dispose of property, both real and personal, may have and use a common seal, may choose a presiding and other officers, may enact by-laws for the regulation of the affairs of such corporation, and compel the due observance of the same by fines and penalties, may sue and be sued, plead and be impleaded, answer and be answered in any court in this state, and do all acts necessary for the well ordering and good government of the affairs of such corporation, and shall exercise all and singular the powers incident to bodies politic or corporate: Provided, that before any such corporation shall be entitled to the privileges of this chapter, they shall lodge with the clerk of the superior court of the county where such corporation is designed to act, a copy of the articles of association of such corporation, signed by at least seven members and certified by the secretary thereof, to be recorded in the office of such clerk, and shall pay a tax of twenty-five dollars to said clerk, which tax shall be paid over by the clerk to the treasurer of the county, to the use of the school fund of the county.

Smith v. B. & L. Asso., 73—372; Buie v. B. & L. Asso., 74—117; Mills v. B. & L. Asso., 75—292; Hanner v. B. & L. Asso., 78—188; Overby v. B. & L. Asso., 81—56; Haskins v. B. & L. Asso., 84—838.

#### Sec. 2295. Alterations in articles to be certified and recorded. 1869-'70, c. 129. s. 2.

Any addition, alteration or amendment of, the articles of association of any such corporation shall be signed, certified and recorded as is provided in the preceding section of this chapter.

#### Sec. 2296. Number of shares, etc. 1869-'70, c. 129, s. 3.

Any corporation created under and by virtue of this chapter, shall have power to declare in their articles of association the number of shares of which the capital stock of such corporation shall consist, the par value of the same, to limit the number which each stockholder may be allowed to hold, to prescribe the entrance fee to be paid by each stockholder at the time of subscribing, to regulate the instalments to be paid on each share, and the times at which the same shall be paid and payable.

#### Sec. 2297 May compel payment of dues. 1869- 70, c. 129, s. 4.

Any such corporation shall have power to issue to each member of such corporation a certificate of the shares of stock held by him, and to enforce the payment of all instalments and other dues due to said corporation from the members or stockholders by such fines and forfeitures as the corporation may, from time to time, provide in the by-laws or articles of association of such corporation.

#### Sec. 2298. New members to pay sum sufficient to put them on same footing with original members; may make additional class or classes. 1869-'70, c. 129, s. 5. 1874-'5, c. 78.

Any person applying for membership or stock in any such corporation after the end of a month from the date of its incorporation, may be required to pay, on subscribing, such sums or assessments as may from time to time be fixed, and assessed in manner as may be provided by said corporation, in order to place such new member or stockholder on like footing with the original members and others holding stock at the time of such application: *Provided*, that any association that has been or may be organized under this chapter shall be authorized and empowered to establish one or more additional class or classes of shares, under such rules, regulations and restrictions for issuing, paying and redeeming the same as to them shall appear expedient and proper, not inconsistent with this chapter, or laws of the state.

#### Sec. 2299. May make advances to members. 1869-70, c. 129, s. 6 1881, c. 365.

It shall be lawful for any such corporation at any time in advance of the time at which such corporation shall cease to exist, according to the plan contained in the articles of association thereof, to advance to any member thereof for such premium as may be agreed upon, the sum which he would be entitled to receive upon the dissolution thereof, for any number of shares therein held by him, or to purchase from any member the share or shares of stock held by him at such price or sum as, according to the articles of association, such member may agree to receive, and on payment of said sum of money, to receive from such member security as is hereinafter mentioned for the payment by such members to said corporation of the unpaid instalments, to be paid on the share or shares of stock so sold or redeemed, together with interest at the rate of six per cent per annum, on the sum of money so paid or advanced to such member at such times, and under and subject to such fines and penalties for non-payment thereof as may be prescribed by the articles of association of such corporation.

#### Sec. 2300. Loans secured by mortgage ; proviso. 1869-'70, c. 129, s. 70. 1870-'1, c. 156.

The payment of the amount loaned and of the unpaid instalments on the share or shares so purchased or reedemed, with interest upon the sum of money paid therefor as aforesaid, at the rate heretofore mentioned, and all fines and penalties incurred in respect thereof by any such member, shall be secured to such corporation by way of mortgage on real or leasehold property, or by hypothecation of stock of such corporation held by such member as may be provided in the articles of association of any such corporation: *Provided*, in case of hypothecation of stock, no greater sum of money shall at any time be drawn out by any member than shall have already been paid in by him on all his shares at the time of such hypothecation.

SEC. 2300 (a). That every non-resident building and loan association doing business in this state shall appoint a general agent or attorney, who shall be a citizen and resident of this state, and file a certificate of such appointment with the auditor of the state, and copies of such certificates of appointment, certified by the said auditor, shall be received as sufficient evidence of such appointment before any court in this state; and such certificate shall contain a stipulation agreeing that so long as there may be any liability on the part of the applicant under any contract entered into in pursuance of any law of this state, process may be served in the absence of the principal upon such general agent or attorney: *Provided*, that service may be made upon the auditor of the state, and it shall be his duty in such case to transmit at once a copy of the process to the home office of the association.

SEC. 2300 (b). Every association doing business under this chapter shall file in the office of the auditor of the state, on or before the first day of March in each year, in such form as he shall prescribe, a statement of the business standing and financial condition of the applicant on the preceding 31st day of December, signed and sworn to by said principal, or by the chief managing agent, attorney or officer thereof, before the auditor of state, or before a commissioner of affidavits of North Carolina, or before some notary public.

SEC. 2300 (c). Every association doing business under this act shall file in the office of the auditor of state a copy of the charter, articles of association, or other statement, showing the mode in which the applicant proposes to do business.

SEC. 2300 (d). It shall be the duty of the auditor of state to receive and thoroughly examine each annual statement required by this act, and, if made in compliance with the requirements of this act, to publish an abstract of the same in one of the newspapers of the state, to be selected by the general agent or attorney making such statement, and at the expense of his principal. The auditor of state shall be entitled to a fee of \$5, to be paid by the association filing such statement.

SEC. 2300 (e). That if the auditor of state shall become satisfied at any time that any statements made by any association licensed under this act shall be untrue, or in case a general agent shall fail or refuse to obey the provisions of this act, the auditor of state shall notify the state treasurer of such default, and the state treasurer shall thereupon have power to revoke and cancel such license.

SEC. 2300 (f). It shall be the duty of any person having in his possession or control any books, accounts or papers of any association licensed under this act to exhibit the same to the auditor of state on demand, and on refusing so to do, or knowingly or wilfully making any false statement in regard to the same, such person shall be deemed guilty of a misdemeanor, and upon conviction thereof shall be fined or imprisoned, or both, at the discretion of the court.

SEC. 2300 (g). Every general agent or attorney who shall fail or refuse to perform any duty required of him by this act shall forfeit and pay to the auditor of state \$50 for every such refusal, to be recovered before any justice of the peace at the suit of the said auditor.

SEC. 2300 (h). Any person who shall solicit or transact any business for or

concerning any association not duly licensed as in this act provided shall be guilty of a misdemeanor, and upon conviction thereof shall be fined or imprisoned, or both, in the discretion of the court.

SEC. 2. That no building and loan association shall be required to pay any tax or license except such as are specified in the "Act to Raise Revenue," passed at this session of the general assembly.

SEC. 2300 (i). That every building and loan association doing business in this state shall be authorized to issue as many classes or series and kinds of stock including instalment and paid-up stock as may be provided for in its charter or by-laws.

SEC. 2300 (j). That any member of such association who shall borrow from it shall have the right at any time to pay off and discharge his loan by paying the amount received by him including the cost and expenses of making the loan if the same shall have been deducted therefrom with interest at the rate of six per cent per annum on the whole sum received by him to the date of settlement and all premiums, fines and dues then remaining unpaid. Upon such settlement he shall be credited with only the withdrawal value as fixed by the charter or by-laws of such association of his shares of stock which have not been transferred or assigned to the association by way of or in lieu of premium on the loan. That in case of default by a stockholder who has borrowed from the association and a foreclosure of his mortgage, the amount of his indebtedness to such association shall be ascertained in the manner provided by this act.

SEC. 2300 (k). That in the settlement provided for in the foregoing sections no account shall be taken of the premiums paid by the borrowing member but the same shall be deemed the consideration of his being allowed to anticipate the ultimate or par value of his stock by his present use and possession thereof in preference to the other stockholders.

SEC. 2300 (1). That every such association shall nave power to charge its shareholders upon the loans to them premiums thereon to be in gross or by instalments or on its stock or by requiring them to carry additional shares of stock as may be provided in its charter and by-laws.

SEC. 2300 (m). That nothing herein contained shall prevent the associations from contracting with its borrowing members for the restoration or reinstatement of their stock upon such terms as may be agreed upon.

SEC. 2300 (n). That any contract made by any foreign association with any citizen of this state shall be deemed and considered a North Carolina contract and shall be [so] constructed [construed] by all the courts of this state according to the laws thereof.

SEC. 2300 (o). Every such association may borrow money for the purpose of making loans and advances to its members.

SEC. 2300 (p). That all laws and clauses of laws in conflict with this act are hereby repealed only so far as they are in conflict therewith.

SEC. 2300 (q). If at any time the state auditor shall have good reason to think that the standing and responsibility of any building and loan association or company doing this business in this state of a doubtful character it shall be his duty to examine and investigate everything relating to the business of such company, and to that end he is nereby authorized to appoint a suitable and competent person to make such investigation who shall file with the auditor a full report of his finding in such case.

1

SEC. 2300 (r). The expenses and cost of examination provided for in the preceding section shall be defrayed by the company or association subjected to investigation, and each company or association doing business in this state shall stipulate in writing to be filed with the state auditor that it will pay all reasonable cost and expenses of such examination when it shall become necessary.

SEC. 2300 (s). It shall be unlawful for any person to solicit business or act as agent for any building and loan association or company in this state without having procured from the state auditor a certificate that such association or company for which he offers to act is duly licensed by the state to do business for the current year in which such person solicits business or offers to act as agent. The state auditor shall be entitled to a fee of fifty cents for issuing each such certificate to be paid by the company for which the same is issued. Any person violating this section shall be guilty of a misdemeanor.

Note.—The power conferred on the auditor of the state in the foregoing acts is revoked, and all of such powers are conferred on the North Carolina Corporation Commission by chapter 164, Laws of 1899.

and the state of the

the set of the

# Act Constituting the North Carolina Corporation Commission a Board of Appraisers.

#### CHAPTER 15, LAWS 1899.

SECTION 42. The commissioners elected from time to time under the authority of "An act to establish the North Carolina Corporation Commission," shall constitute a board of appraisers and assessors for railroad, telegraph, canal and steamboat companies.

SEC. 43. The president, secretary, superintendent or other principal accounting officer within this state of every telegraph and railroad company, whether incorporated by any law of this state or not, shall return to the said commissioners for assessment and taxation, verified by the oath or affirmation of the officer making the return, all the following-described property, belonging to such corporation on the first day of June of each year within this state, viz: the number of miles of such telegraph and railroad lines in each county in this state, and the total number of miles in the state, including the road-bed, rightof-way and superstructures thereon, main and side tracks, depot buildings and depot grounds, section and tool-houses, rolling stock and personal property necessary for the construction, repairs or successful operation of such telegraph and railroad lines, including also Pullman or sleeping cars owned by them or operated over their lines: Provided, however, that all machine and repair shops, general office buildings, store-houses, and also all real and personal property, outside of said right-of-way and depot grounds as aforesaid, of and belonging to any such railroad and telegraph companies, shall be listed for purposes of taxation by the principal officers or agents of such companies with the listtakers of the county where said real or personal property may be situated, in the manner provided by law for the listing and valuation of real and personal property. It shall be the duty of the list-takers, if required so to do by the said commissioners, to certify and send to the commissioners on or before the third Monday in June in each year a statement giving the description of the property mentioned in the foregoing proviso, and showing the assessed valuation thereof; the list-taker shall also, on or before the same day, send to the auditor of the state a like certificate of the assessed valuation and character of said property. The list-takers and assessors shall also certify to the commissioners the local rate of taxation for county purposes as soon as the same shall be determined, and such other information obtained in the course of the performance of the duties of their office as the said commissioners shall require of them, and the mayor of each city or town shall cause to be sent to the said commissioners the local rate of taxation for municipal purposes.

SEC. 44. The movable property belonging to a railroad company shall be denominated, for the purpose of taxation, "rolling stock." Every person, company or corporation owning, constructing or operating a railroad in this state shall, in the month of June, annually, return a list or schedule to the commissioners, which will contain a correct, detailed inventory of all the rolling stock belonging to such company, and which shall distinctly set forth the number of locomotives of all classes, passenger cars of all classes, sleeping and dining cars, express cars, horse cars, cattle cars, coal cars, platform cars, wrecking cars, pay cars, hand cars and all other kind of cars and the value thereof; and a statement or schedule as follows:

(1) The amount of capital stock authorized and the number of shares intowhich such capital is divided.

(2) The amount of capital stock paid up.

(3) The market value, or if no market value, then the actual value of the shares of stock.

(4) The length of line operated in each county and total in the state.

(5) The total assessed value of all the tangible property in this state.

(6) And all the information heretofore required to be annually reported by section nineteen hundred and fifty-nine of The Code. Such schedules shall be made in conformity to such instructions and forms as may be prescribed by the commissioners, and with reference to amounts and values on the first. day of June of the year for which the return is made.

SEC. 45. The said commissioners shall first determine the value of each railroad, rolling stock, and all other property, as in the case of private property, and the aggregate value thus determined shall be apportioned in the same proportion that the length of such road in each county bears to the entire length thereof; and the commissioners shall certify to the chairman of county commissioners and the mayor of each city or incorporated town the amount apportioned to his county, city or town, and the commissioners shall make and forward a like certificate, together with all the reports of the various railroad officers, or copies thereof, and other papers and evidence which formed the basis of valuation, to the auditor of the state. All taxes due the state from any railroad company, except the tax imposed for school purposes, shall be paid by the treasurer of each company directly to the state treasurer within thirty days after the first. day of July of each year, and upon failure to pay the state treasurer as aforesaid he shall institute an action to enforce the same in the county of Wake or any county in which such railroad is located. The board of county commissioners of each county throughout which said railroad passes shall assess against the same only the tax imposed by the state for school purposes and those imposed for county purposes.

SEC. 46. When any railroad has part of its road in this state and part thereof in any other state, the commissioners shall ascertain the value of railroad track, rolling stock and shares of capital stock of such company, and divide it in the proportion the length of such road in this state bears to the whole length of such road, and determine the value of such railroad track, rolling stock and shares of capital stock in this state accordingly.

SEC. 47. Any railroad company claiming exemption from taxation under this act by reason of any contract with the state shall, together with, and in addition to, the return required by the last section, make a further return specifying the act or acts of the general assembly by which such contract is claimed to have been created, and also specifying what portion of the property of said railroad company is claimed to be exempted from taxation under this act, and the particulars as to character, location and value of property, if any, admitted to be liable under this act. Such returns shall be in no manner conclusive as to any of the facts therein stated, but said commissioners shall investigate and determine whether any, and if any, what portion of the property of such company is beyond the power of the state to tax under this act. The residue of said property, after deduction of that which is exempt, shall be taxed pursuant to the provisions of this act. After the first Monday in July the commissioners shall give a hearing to all companies interested touching the valuation and assessment of their property. The commissioners may, if they see fit, require all arguments and communications to be presented in writing.

SEC. 48. If the property of any railroad company be leased or operated by any other corporation, foreign or domestic, the property of the lessor or company whose property is operated shall be subject to taxation in the manner hereinbefore directed; and if the lessee or operating company, being a foreign corporation, be the owner or possessor of any property in this state other than that which it derives from the lessor or company whose property is operated, it shall be assessed in respect of such property in like manner as any domestic railroad company.

SEC. 49. The commissioners shall have power to summon and examine witnesses, and require that books and papers shall be presented to them for the purpose of obtaining such information as may be necessary to aid in determining the valuation of any railroad property. Any president, secretary, receiver or accounting officer, servant or agent of any railroad or steamboat company having any portion of its property or roadway in this state, who shall refuse to attend before the commissioners when required to do so, or refuse to submit to the inspection of said commissioners any books or papers of such railroad company in his possession, custody or control, or shall refuse to answer such questions as may be put to him by said commissioners or order touching the business or property, moneys and credits, and the value thereof or said railroad company, shall be guilty of a misdemeanor, and on conviction thereof before any court of competent jurisdiction shall be confined in the jail of the county not exceeding thirty days, and be fined in any sum not exceeding five hundred dollars and costs; and any president, secretary, receiver, accounting officer, servant or agent aforesaid so refusing as aforesaid shall be deemed guilty of contempt of such commissioners, and may be confined by order of said commissioners in the jail of the proper county until he shall comply with such order and pay the cost of his imprisonment.

SEC. 50. The value of the shares of the capital stock of any canal company, the property of all canal and steamboat companies in this state, shall be assessed for taxation as above provided for railroads. In case any officer fails to return the property as provided in this section, the commissioners shall ascertain the length of such property in this state and shall assess the same in proportion to length at the highest rate at which property of that kind is assessed by them.

#### RULES OF PRACTICE

#### IN

# CASES AND PROCEEDINGS

#### BEFORE THE COURT OF THE NORTH CAROLINA CORPORATION COMMISSION.

#### PUBLIC SESSIONS.

1. The general sessions of the court for the hearing of contested cases will be held at its office in the agricultural building, Raleigh, N. C., on the first Wednesday of each month at 11 o'clock a. m. When special sessions are held at other places such regulations as may be necessary will be made by the court.

#### PARTIES

2. Where a complaint concerns anything done or omitted to be done by only a single carrier no other need be made a party, but if it relates to joint tariffs, or matters in which two or more carriers doing business under a common control, management or arrangement for a continuous carriage or shipment are interested, all the carriers constituting such line must be made parties. A complaint may embrace several carriers, or lines of carriers, operated separately, in the same proceeding, when the subject-matter of the complaint involves substantially the same alleged violation of the law by the several carriers or lines. Persons or carriers not parties may apply, in any pending case or proceeding, for leave to intervene and to be heard upon the questions involved.

#### **GENERAL RULES.**

#### PROCEEDINGS BEFORE THE COURT.

3. All petitions and complaints made before the court for redress of alleged grievances, must plainly and distinctly set forth the grounds of complaint; the items being numbered and objections all set forth in writing. In like manner all defences must be distinctly set forth in writing, and the items numbered as above stated. These specifications, whether of complaint or defence, may be accompanied, if the parties desire, by an explanation or argument, or by any suggestion as to the proper remedy or policy, and may be verified by the affidavit of the party complaining or petitioning, taken before any person authorized to administer oaths in North Carolina, and when the complaint or petition is verified, then the answer thereto shall be verified, and the verification shall conform to the rules prescribed in The Code of North Carolina for the verification of pleadings. The parties may also be heard in person or by attorney, or by written argument, upon such written statement being first filed.

#### RULES OF PRACTICE.

4. If a carrier complained against shall deem the complaint insufficient to show a breach of legal duty, it may, instead of filing an answer, serve on the complainant notice for a hearing of the case on the complaint; and in case of the service of such notice, the facts stated in the complaint will be taken as admitted. A copy of the notice must at the same time be filed with the court. The filing of an answer will not be deemed an admission of the sufficiency of the complaint, but a motion to dismiss for insufficiency may be made at the hearing.

#### SERVICE OF PAPERS.

5. Copies of notices or other papers must be served upon the opposite parties to the proceeding, personally or by mail, and when any party shall have appeared by attorney, the service upon the attorney shall be deemed proper service upon the party. If party so notified shall fail to answer within ten days after such notice, then the court in its discretion may grant the relief demanded.

#### AMENDMENTS.

6. Upon application by any petitioner or party, amendments may be allowed by the court, in its discretion, to any petition, answer, or other pleading in any proceeding before the commission.

#### ADJOURNMENT AND EXTENSION OF TIME.

7. Adjournment and extension of time may be granted upon the application of parties in the discretion of the court.

#### STIPULATIONS.

8. Parties to cases and proceedings before the court may, by stipulation, duly signed by them and filed with the secretary, agree upon the facts, or any portion of the facts, they deem to be involved in the controversy, which agreed statement shall be regarded and used as evidence. It is desirable that the facts be thus agreed upon whenever practicable.

#### HEARINGS.

9. Upon issue being joined by the service of answer, the court will assign a time and place for hearing the same which will be at its office in Raleigh, N. C., at its regular session, unless otherwise ordered. Witnesses will be examined orally before the court, unless testimony be taken or facts agreed upon as otherwise provided in these rules. The petitioner or complainant must in all cases prove the existence of the facts alleged to constitute a violation of the act, unless the carrier complained of shall admit the same, or shall fail to answer the complaint. Facts alleged in the answer must also be proved by the carrier, unless admitted by the petitioner. In cases of failure to answer, the court will take such proof of the charge as may be deemed reasonable and proper, and make such order thereon as the circumstances of the case appear to require.

#### WITNESSES AND DEPOSITIONS.

10. Subpœnas requiring the attendance of witnesses will be issued by any member of the court in all cases and proceedings before it, and witnesses will

be required to obey the subpœnas served upon them requiring their attendance or the production of any books, papers, tariffs, contracts, agreements or documents relating to any matter under investigation or pending before the court. When a subpœna is desired for the production of books, papers or other documentary evidence, special application must be made to the court therefor, specifying the documentary evidence desired. When a cause is at issue on petition and answer, each party may proceed at once to take depositions of witnesses in the manner provided by section 1357 of The Code of North Carolina, and transmit them to the secretary of the commission without making any application to or obtaining any authority from the court for that purpose.

#### PROPOSED FINDINGS OF FACT.

11. Upon the final submission of a case to the court either party may submit proposed findings of fact for the consideration of the court, which findings must embrace only the material facts of the case supposed to be established by the testimony.

#### REPORTS.

12. Each railroad company doing business within the state of North Carolina shall file in the office of the court quarterly reports showing in detail statement of freight and passenger earnings, operating expenses, etc., on such forms as may be prescribed from time to time by the court.

#### STANDARD FREIGHT AND PASSENGER TARIFFS.

#### STANDARD PASSENGER TARIFF.

				First Class.	Second Class.
Twelve years and older,	-	-	i-mi	3¼c. per mile.	2 <sup>§</sup> c per mile.
Over 5 and under 12 years of age,	-	-	-	One-half first-cla	iss fare.

#### RULES GOVERNING THE TRANSPORTATION OF PASSENGERS.

1. Each passenger shall be entitled to baggage not exceeding one hundred and fifty pounds.

2. No more than the schedule of passenger rates shall be charged where the ticket office at any station shall not have been open for a reasonable time before the departure from a station of the train upon which the passenger intends to be transported.

3. At junction points, where the incoming trains arrive so near the leaving time of the out-going train that it is not practicable for a passenger to procure a ticket, no more than the schedule of passenger rates shall be charged.

4. Railroad companies are authorized to collect the exact mileage for passenger fares if they shall make the necessary change to enable them to do so; but if not, no more than the nearest amount ending in 5 or 0 shall be charged.

5. No railroad company shall be allowed to charge more than ten cents for full or half-rate between regular stations when the fare would be less than that amount: *Provided*, where the distance is not greater than two miles or under the maximum charge for first-class tickets shall be ten cents, and five cents for second-class tickets. 6. No more than the standard passenger tariff shall be charged passengers from flag stations or other stations where tickets are not kept on sale.

7. When, in consequence of the uncertain time of arrival or departure of a delayed train, it is impracticable for tickets to be purchased, no more than the regular standard passenger rate shall be charged.

8. Passengers unprovided with tickets, when opportunity has been afforded them by the railroad companies to procure the same, may be required by the railroads to pay to the conductor twenty-five cents excess of the fare upon receiving from the conductor a drawback ticket for twenty-five cents, which shall be cashed upon presentation at any ticket office of the company within twenty days after date.

9. The commission will consider applications for an advance or reduction in the standard tariff for the transportation of passengers, but no change of rates shall be of effect or put in force until ratified by the commission: *Provided*, that this rule shall not be construed as placing any restriction on the privilege of railroad companies to make special rates on excursion trains, or to issue what are called "commutation or mileage tickets:" *Provided*, no unjust discrimination is practiced.

10. Tickets on sale at any office in a city must be kept on sale at the depot ticket-office of the same railroad at the same prices.

11. That all connecting railroads which are under the management and control by lease, ownership or otherwise, of one and the same company, or at connection with a different company, shall be required to make close connection whenever practicable.

12. Railroad companies in computing passenger rates between stations where fractions of a mile are to be considered, will calculate for the nearest even number of miles. Example: For a distance of 10.49 miles or under, charge for ten miles; for 10.50 miles or over, charge for eleven miles, and so on.

13. It shall be the duty of each railroad company to bulletin at every telegraph station along its line, and other stations if possible, ten minutes in advance of the schedule time of arrival of its trains, whether such train is on time and if behind its schedule time to state, as near as can be approximated, the time of its arrival. The bulletin board shall be placed in a conspicuous place at the ticket-office, and all notices thereon of arrival and departure of trains shall be erased immediately after the departure of trains.

14. On all mixed trains, carrying passengers, where two coaches are attached, first and second-class tickets must be sold.

Where only one coach is attached, only second-class rates shall be charged, unless the coach has separate apartments, then first and second-class rates may be charged.

15. That all common carriers subject to the supervision of the railroad commission shall provide such means or appliances as may be necessary to secure the careful handling of and to prevent injury to any parcel of baggage to which a check may be affixed, as provided in section 1970 of The Code.

That at all minor stations, where no proper appliances are supplied, and no regular depot hand is employed, the train hands shall be required to assist the baggage-master, and lift with care all baggage from the car-doors.

16. All railroad companies, in addition to the usual bell-cord, shall place a

safety-cord in each coach of the regular passenger trains, running through the entire length of the same.

17. It shall be the duty of the Pullman Car Company, at all stations, on the stopping of trains, to have the doors of their cars open for the reception of passengers and require the porter to have a step ready for the convenience of passengers desiring to enter.

#### RULES GOVERNING THE TRANSPORTATION OF FREIGHT

1. All connecting railroads, which are under the management and control, by lease, ownership or otherwise, of one and the same company, shall, for purposes of transportation, in applying this tariff, be considered as constituting but one and the same road, and the rates shall be computed as upon parts of one and the same road, unless otherwise specified.

#### DISTANCES.

2. Since a separate rate can not be conveniently given for every possible distance, the law authorizes the commission "to ascertain what shall be the limits of longer and shorter distances." Five (5) miles has, accordingly, been fixed as the limit for a change of freight rates for all distances less than one hundred miles; and ten (10) miles for all distances over one hundred miles. The commissioners reserve the right, however, to correct the charge in extreme cases which work hardship, although the same may not violate the letter of our rules.

3. For all distances over five (5) miles and under one hundred (100) miles, the following rule will apply: When the mileage does not end in 0 or 5 the nearest mileage so ending shall govern the rate. Illustration: For a distance of twenty-seven miles charge for twenty-five miles, for a distance of twenty-eight miles charge for thirty miles.

4. When freight is transported any distance greater than one hundred miles, if the mileage does not end in 0, then next ten (10) miles group above shall govern the rate. Illustration: For one hundred and twenty-one miles charge for one hundred and thirty.

5. For distance under twenty miles or over two hundred and fifty miles, a reduction of rates may be made without making a change at all stations short of two hundred and fifty miles: *Provided*, *however*, that when any railroad shall make a reduction of rates for distances over two hundred and fifty miles, the same shall apply to similar distances on all the roads controlled by the same company, and in no case shall more be charged for a less than a greater distance.

#### REGULATIONS CONCERNING FREIGHT RATES.

6. The freight rates prescribed by the commission are maximum rates, which shall not be transcended by the railroads. They may carry, however, at less than the prescribed rates: *Provided*, that if they carry for less for one person, they shall for the like service carry for the same lessened rate for all persons except as mentioned hereafter; and if they adopt less freight rates from one station, they shall make a reduction of the same per cent at all stations along the line of the road so as to make no unjust discrimination as against any person or locality. But when there are between any two points in this state two or

#### RULES OF PRACTICE.

more competing roads not under the same management or in the same system, then the longer line or lines, in order to give said points the benefit of competition, may reduce the rates between said two points below the standard tariff, without making a corresponding reduction at all stations along the lines of said roads: *Provided*, said reduction shall not make the rates less than the standard tariff rates for the shortest line between said points: *Provided further*, that before taking effect, the proposed change of rates shall be submitted to and approved by the commission.

7. The rates charged for freight service by regular passenger trains may be one and a half times that for first-class freight by ordinary freight trains.

8. No railroad company shall, by reason of any contract with any express, or other company, decline or refuse to act as a common carrier, to transport any article proper for transportation by the train for which it is offered.

9. Railroad companies may collect twenty-five (25) cents as a minimum charge on a single shipment, however small.

10. No railroad company doing business in this state shall permit a blockade of any class of freights on account of any arrangement existing between it and other railroad companies as to the transportation of freight according to percentage or otherwise.

11. There shall be no secret reduction of rates, nor shall any bonus be given, or any rebate paid to any person, but the rates shall be uniform to all, and public.

12. The rates specified for ores, sand, clay, rough stone, common brick, bone, lumber, shingles, laths, staves, empty barrels, wood, straw, shucks, hay, fodder, corn in ear, tan-bark, turpentine, rosin, tar, household goods, are maximum rates, but the roads are left free to reduce them at discretion, and all such rates are exempt from the operation of Rule 6. All complaints as to such rates will, on presentation, be duly considered.

13. When railroad companies are required to load or unload car-load shipments of classes L, M, N, O and P, or to load car-load shipments of naval stores, the actual cost of such service shall be paid by shippers.

14. EXTRA HANDLING—The charge for handling extra heavy articles, may be as follows, viz:

Under 2,000 pounds, no charge for extra handling.

For 2,000 lbs and under 3,000 lbs,	\$3 for extra handling.
For 3,000 fbs and under 4,000 fbs,	5 for extra handling.
For 4,000 lbs and under 5,000 lbs,	7 for extra handling.
For 5,000 lbs and under 6,000 lbs,	8 for extra handling.
For 6,000 lbs, and under 7,000 lbs,	10 for extra handling.
For 7,000 and over in proportion.	

15. FERTILIZERS.—This term embraces the following and like articles, when intended to be used as fertilizers: Ammonia sulphate, bone black, bones ground or dissolved, castor pomace, or fish scrap guanos, alto vella, fish, Navassa, Navassa lump, Peruvian soluble Pacific, nitrate cake, plaster of paris, potash— German salts of, muriate of, sulphate of—salt cake, lump and ground phosphate, soda—nitrate of and sulphate of—tank stuff, etc.

16. Vehicles designed for transportation at carrier's risk must be properly

protected by the shipper with sufficient covering or packing from all liabilities to injure from fire, weather, chafing, or other injury.

17. In no case shall the amount collected on L. C. L. shipments exceed the charge per carload for the same class of goods.

18. Railroad companies are not required to receive cotton or other merchandise and warehouse the same unless the articles offered are in good shipping condition, well prepared by the shipper with proper packing and intelligent, plain marking, and accompanied with orders for immediate shipping.

19. CARLOAD RATES apply to a shipment of a carload or more made by one shipper, at one time, to one and the same point of delivery, to the same con signee.

#### ESTIMATED WEIGHTS.

20. Lumber, coal, lime, brick, stone, and all articles for which estimated weights are given in classification (except live stock, ale and beer, and empty ale and leer packages, L. C. L.), will be taken at actual weight when the weight can be ascertained, but when the weight can not be ascertained, will be charged at the following estimated weights. This is not to interfere, however, with the duty of receiving agent to weigh, if possible, and correct to actual weight:

TO BE USED WHEN ACTUAL WEIGHTS CAN NOT BE ASCERTAINED.

Per 1,000 ft.	1	Per Car.
White pine and poplar, thor-	Shingles. green per 1.000	350 lbs.
oughly seasoned 3.000 lbs.	Shingles, dry per 1,000	300 lbs.
White pine and poplar, green 4.000 lbs.	Laths, green per 1,000	530 lbs.
Yellow pine, black walnut,	Laths, dry	450 lbs.
ash, seasoned 4,000 lbs.	Tan bark, green per cord	2.600 lbs.
Yellow pine, black walnut,	Tan bark, dry per cord	2.000 lbs.
ash, green 4.500 lbs.	Fence posts and rails	
Oak, hickory, elm, seasoned. 4.500 lbs.	and telegraph poles per cord	2,500 lbs.
Oak. hickory, elm, green 6,000 lbs.	Clay per cubic yard	3,000 lbs.
All other kinds lumber, sea-	Sandper cubic yard	3,000 lbs.
soned 4,000 lbs.	Gravelper cubic yard	3,200 lbs.
Allother kinds lumber, green 6,000 lbs.	Stone, undressed . per cubic ft.	160 lbs.
Hoop-poles, staves and head- Per Car.	Lime per bushel	80 lbs.
ing, dry, car loaded to depth	Coal per bushel	80 lbs.
of 50 inches	Coke per bushel	40 lbs.
Hoop-poles, staves and head-	Portland cementper barrel	400 lbs.
ing, green, car loaded to	Other cementsper barrel	300 lbs.
depth of 43 inches 24,000 lbs.	A STATE OF A STATE OF A STATE OF A	

21. In cases in which the classification of any article is lowered by a percentage, railroad companies which are allowed an increase on the standard tariff shall apply the increase allowed to the reduced classification; but in cases in which the classification of any article is raised by percentage, railroad companies which are allowed an increase on the standard tariff shall not apply said increase to the already increased classification, but only to the standard tariff.

22. When any article is too bulky to put in a box-car, it shall be subject to special contract.

23. A ton of all articles is 2,000 pounds. A carload is 20,000 pounds, unless otherwise specified. For loads above 20,000 pounds, pro rate at carload rates charged. A carload of green wood is eight cords. A carload of dry wood is nine cords. A carload of lumber (and all articles embraced in lumber) is 24,000 pounds. A carload of any article enumerated in Class P, except wood and lumber and articles included in lumber, is 25,000 pounds—shippers to load and unload: *Provided*, that when a car is loaded over its marked capacity by the shipper, the railroad companies are left free to charge for the excess a rate that will effectually stop a practice fraught with so much danger to life and property.

24. The regulations of the railroads as to demurrage or detention of cars are matters of police, with which the commission will only interfere upon complaint of abuse.

25. All roads under the same or different management shall make just and reasonable rates for switching and exchange of business at connecting points. Rates now in force are continued. Any proposed change must first be submitted to the commission. Any charge now in force and shown to work a hardship will be corrected.

26. All depots situated in incorporated towns and cities in this state must be kept open each day (Sundays excepted) for the receiving and delivery of freight as follows: From April 1 to September 30, between the hours of 7 a. m. and 6 p. m. From October 1 to March 31, 7.30 a. m. and 5 o'clock p. m., with an intermission in each case of one hour, from 12 o'clock m. to 1 o'clock p. m.

27. Railroad companies whose lines do not exceed ten miles in length may charge from any point on their road the rates prescribed for ten miles.

28. On all shipments of freights not governed by Rule 1, originating and terminating in this state, which shall pass over the whole or portions of two or more roads, not under the same control, the maximum rates charged on such shipments shall not be greater than the sum of the local rates on such freights, less ten (10) per cent, for the distance hauled over each road. The total rate thus ascertained on such freights, from the point of shipment to the point of destination, shall be divided in such proportions between the roads over which such freights pass, so as to give to each road interested in the shipment its local rate, less ten (10) per cent, for the distance such shipment is hauled. Nothing in this rule shall be construed to prevent the total of any joint rate made under this rule from being divided in such proportions between the roads interested in the same as they may agree upon, but a failure to so agree between the roads interested shall in no way affect the total joint rate to be charged and collected on, or work delay in the transportation of such freights, or be a subject of appeal to the commission by the roads at interest.

29. When railroad rates are affected by water competition, the railroads may reduce their rates between points so affected without being required to reduce intermediate rates: *Provided*, *however*, that if complaint is made that such competition rates unjustly discriminate against other places or persons, the commissioners will investigate and rule in each case.

30. Whenever any goods, or articles of freight of any kind, shall be received by any common carrier in this state, to be delivered to any consignee in this state, and a portion of same shall not have been received at the place of destination, the carrier shall not demand any part of the charges for freight or transportation due for such portion of the shipment as shall not have reached the place of destination. And in case of loss, damage or overcharge of such freight, if the consignee present his bill of lading and the original invoice to the agent of the company at place of destination of such goods, within thirty days after notice of the loss, damage or overcharge, and said company fails or neglects to deliver to the consignee the goods lost or damaged, in good order, or refund any overcharge for thirty days after such notice, then such company shall be liable for the value of such goods lost or damaged or overcharged. The carrier shall be required to deliver to the consignee such portion of the consignment as shall have been received, upon the payment or tender of freight charges due upon such portion, as provided by chapter 495, Laws 1893.

31. No common carrier shall, for any cause, subject any article of freight to unreasonable delay in receiving, delivering or forwarding the same to its destination.

32. When a shipment is offered at a point where there are two routes over connecting lines to destination, it shall be the duty of the railroad company making shipment to forward same by the shortest route, unless the rate charged over the longer route does not exceed that of the shorter; or unless otherwise ordered by the shipper.

33. A charge of no more than two dollars per car will be allowed for switching or transferring a car from any point on any road to any connecting road or warehouse within a space of one mile from starting point, over one and not more than two miles, three dollars; over two miles and not over three miles, four dollars, without regard to weight or contents.

34. When in the transfer of a car between said points it is necessary to pass over the line of any intermediate road or roads, the maximum charge of two, three or four dollars, as the case may be, shall be equitably divided between the roads at interest.

35. When a charge is made for the transfer of loaded cars between said points, no additional charge shall be made for the delivery or return of the empty cars.

36. All specials less than our standard rates heretofore granted by carriers within the jurisdiction of the commission, and which do not conflict with the law preventing unjust discrimination, until further orders, will be enforced.

#### POSTING TARIFFS.

37. Each railroad company doing business within the state of North Carolina shall post, and keep posted, at each of its respective stations, in a conspicuous place, a copy of the schedules of freight and passenger rates prescribed for said road by the commission, together with a copy of the commissioner's classification, and a table of distances between stations, giving name of each station. And when any change in said schedule of rates or classification is made, either by the commission or by any railroad company, a copy of said change shall be immediately furnished the office of the commissioners, and shall also be posted in the same manner as the above.

38. The rates prescribed by the commission shall (except in cases specified) apply in either direction.

#### EXPLANATORY NOTES.

In the "Commissioners' Standard Freight Tariff," under the class opposite to the distance, if it ends in 0 (and if not then opposite the next greater distance), will be found the rate required.

Example: To find the rate for 247 miles on a box of clothing, weighing 100 pounds, opposite the word clothing, in the classification, is seen its class, 1; in the freight tariff under Class 1, opposite the next greater distance, 260 miles, is seen the rate 65 cents; in the column "miles," 5 signifies five miles or under; 20, twenty miles or over 15, and so on.

#### **EXPLANATION OF CHARACTERS.**

stands for first-class.
 stands for second-class.
 stands for third-class.
 stands for fourth-class.
 stands for fifth-class.
 stands for sixth-class.
 stands for 1½ times first-class.
 bl stands for double first-class.
 stands for three times first-class.

4T1 stands for four times first-class.

- A, B, C, D, E, F, H, and K, stand for classes A, B, C, D, E, F, H, and K, respectively.
- S stands for special.
- L.C.L. stands for less than car-load.
- C.L. stands for car-load
- N.O.S. stands for not otherwise specified.

Articles not enumerated will be classed with similar or analagous articles.

#### **RULES FOR COMPUTING FRACTIONS.**

When any rate in any class in the Standard Tariff is raised or lowered by a per cent, the following rules must be observed:

FIRST.—If the rate thus raised or lowered is in either of classes C, D, F, J or K, the fraction of a half cent must be retained, as the following examples will indicate:

Ex. 1.—Standard rate	6.5 1.6
Total	
From which deduct fraction, leaving desired rate of 8 cents.	0.1
Ex. 2.—Standard rate	9.5 1.9
Total	11.4
Substituting 5 for the fraction, the desired rate is 11.5 cents.	
Ex. 3.—Standard rate	8. 1.6
Total	9.6
Ex. 4.—Standard rate	5.5
25 per cent added	1.3
Total	6.8

SECOND.—If the rate thus raised or lowered be in any other class than those already mentioned, omit fraction of less than half a cent and estimate half a cent or more as one cent, thus:

Ex. 1.—Standard rate 1'	7
20 per cent added 3	3.4
Total	6
Deducting the fraction, the desired rate is 20 cents.	
Ex. 2.—Standard rate 18	8
20 per cent added 3	3.6
Total	1.6

Estimating the fraction as a unit, the desired rate is 22 cents.

THIRD.—In making reductions, observe the same manner of placing figures before deducting the percentage.

Narrow-guage railroads, in fixing rates on all freights where a rate per carload is given, will count 15,000 pounds for a carload, and estimate their charge *pro rata* with rate allowed on standard guage.

#### RULES GOVERNING ERECTION AND LOCATION OF DEPOTS.

FIRST.—From and after Wednesday, the 26th day of April, 1899, no change of freight or passenger depots or flag stations from their present location, nor the suspension of the sale of tickets, or the receiving or forwarding of freights from stations now in use for such purposes, will be permitted without the consent of this commission publisned in accordance with law.

SECOND.—Application for the location of depots and the construction of depot building must be filed in the North Carolina Corporation Commission office, with all information needed for a full and proper understanding of all interests to be affected thereby.

#### RULES AND REGULATIONS GOVERNING THE TRANSPORTATION OF LIVE STOCK.

The weights given below are *estimated* and not actual, and are used simply to get the rating on live stock. To illustrate: One horse, mule or horned animal is estimated at the same rate as 2,000 pounds of any kind of second-class freight at carrier's risk and fourth-class at owner's risk. Therefore, the freight charges for fifty miles on one horse, mule or horned animal is the same as on 2,000 pounds of second-class freight, and would be, according to the standard tariff, carrier's risk, 28 cents per 100 pounds, or \$5.60, and at owner's risk, 20 cents per 100 pounds, or \$4.00.

cents per 100 pounds, or \$4.00.		
Each.		Each
One horse, mule or horned ani-	Calves and sheep, in lots of -	
mal	or more	150 lbs.
Two horses, mules or horned	Lambs	100 lbs.
animals 3,500 lbs.	Lambs, in lots of five or more	75 lbs.
Each additional horse, mule or	Hogs for market	350 lbs.
horned animal 1,000 lbs.	Pigs and stock hogs	125 lbs.
Stallions, jacks and bulls 3,000 lbs.	Pigs, hogs, sheep, etc., boxed,	
Yearling cattle 1.000 lbs.	actual weight	

175 lbs.

Calves and sheep.....

44

The rates on live stock as given in this tariff are based on the following maximum valuations:

Horses and mules not over	\$120.00 each.
Horned cattle not over	50.00 each.
Stallions, jacks and bulls not over	150.00 each
Fat hogs and fat calves not over	15.00 each.
Lambs, stock hogs, stock calves, not over	5.00 each.

Race horses, stallions, jacks, bulls and other high-priced animals when shippers are not willing to have the same transported at above valuations, will be taken only at the following rates on valuation given:

Value from \$150.00 to \$400.00 add to regular rate 30 per cent.

Value from \$400.00 to \$600.00 add to regular rate 40 per cent.

Value from \$600.00 to \$800.00 add to regular rate 60 per cent.

Value from \$800.00 to \$1,000.00 add to regular rate 100 per cent.

Over \$1,000 subject to special rate by contract.

Live stock will be taken at the released or owner's risk rate only when contract is executed by shipper and station agent.

Mixed shipment of cattle, hogs, lambs, etc., will be taken in carloads at carload rates for cattle, but carrier will be released from damage to animals caused by their own acts, or to each other, and from escape, if not haltered, suffocation, exhaustion from heat or cold.

Sucking calves accompanying cows will be charged for at rate for single calves.

Sucking colts accompanying mares will be charged for at double the rate for single calves.

The word "calves" used in these rules and regulations applies only to calves under nine months old; and the words "yearling cattle" to cattle over nine months and under eighteen months old.

Pigs, hogs, calves, etc., boxed, crated, or in portable pens, taken at actual weight, carrier's risk, first-class; owner's risk, second-class.

In no case shall the charge for less than a carload of live stock exceed the charge for a carload.

Shippers will be expected to feed, water and care for their stock at their own expense. When food is furnished by carrier, a charge will be made for the same and collected from consignee.

One, two or three cars of live stock will entitle the owner or his agent to be carried free to point of destination of consignment, on the train with the stock to care for the same. Four to seven cars inclusive, belonging to one owner, two men in charge; and eight cars or more belonging to one owner, three men in charge, which number is the maximum number of attendants that will be carried free for one shipment.

Return transportation not given to owners, agents or attendants.

#### N. C. CORPORATION COMMISSION.

DIS- TANCE.	PER 100 POUNDS.										PER BBL			PER TON.		PER CAR LOAD.			
Miles	I	2	3	4	5	6	A	в	с	D	Ę	F	н	ĸ	L,	м	N	0	Р
5	cts. 12	cts IO	cts 8	cts 6	cts. 6	cts. 5	cts 5	cts 5	cts 5	cts. 4	cts. 6	cts 10	cts. 6	cts 4	<b>\$0.6</b> 0	\$0.85	\$9.00	\$8.00	\$5.00
10	18	13	II	9	8	7	6	6	6	5	8	12	9	5	. 70	• 95	10.00	9.00	6.50
15	21	16	14	11	9	7½	$6\frac{1}{2}$	7	7	6	9	14	11	51/2	• 75	1.00	11.00	10.00	7.50
20	24	18	16	13	10	8	7	8	8	7	10	16	12	6	. 80	1.05	12.00	10.00	8.50
25	27	20	18	14	12	9	8	9	9	8	12	18	14	61/2	. 90	1.15	14.00	11.00	9.50
30	30	24	20	16	13	10	8	10	IO	8	13	20	16	7	I. 00	1.25	16,00	12.00	10.50
35	33	26	22	18	14	II	9	11	10	9	,14	20	18	71/2	1.10	1.35	18.00	14.00	11.50
40	33	26	22	18	14	II	9	II	101/2	9	14	21	18	8	1.20	1.35	18.00	14.00	12.00
45	36	28	24	20	15	12	10	12	101/2	9	15	21	20	8	1.20	1.45	20,00	16.00	12.00
50	36	28	24	20	15	12	10	12	11	9	15	22	20	8	1 20	1 45	20 00	16 00	1200
55	39	30	26	21	16	12	11	13	II	10	16	22	21	8	1.30	1.55	22,00	17.00	13.00
60	39	30	26	21	16	13	11	13	111/2	10	16	23	21	9	1.30	1.55	22.00	17.00	13.00
65	42	32	28	21	17	14	12	14	111/2	10	17	23	21	9	1.30	1.60	24.00	17.00	13.00
70	42	32	28	21	17	14	12	14	12	10	17	24	21	9	1.30	1.60	26.00	17.00	14.00
75	44	34	30	22	18	15	13	15	12	10	18	24	22	91/2	1.40	1.65	26.00	18.00	14.00
80	44	34	30	22	18	15	13	15	13	II	18	26	22	91/2	1.40	1.65	26.00	18.00	14.00
85	46	36	31	22	19	15	13	16	13	11	19	26	22	91/2	1.40	1.70	28.00	18.00	15.00
90	46	36	31	22	19	15	13	16	131/2	II	19	27	22	91/2	1.40	1.70	28.00	18.00	15.00
95	48	38	32	24	20	16	14	16	131/2	11	20	27	24	10	1.50	1.75	29.00	19.00	15.00
100	48	38	32	24	20	16	14	17	14	12	20	28	24	10	1 50	175	29 00	19 00	1600
110	50	40	33	25	20	16	14	17	14	12	20	28	25	10	1.55	1.80	30.00	19.00	16.00
120	52	42	34	25	21	17	15	18	15	13	21	30	25	101/2	1.60	1.85	31.00	20.00	17.00
130	54	44	35	26	21	17	15	18	16	13	21	32	26	101/2	1.65	1.90	32.00	20.00	18.00
140	56	46	36	26	22	18	16	19	16	14	22	32	26	101/2	1.70	1.95	33.00	21.00	18.00
150	58	48	37	27	22	18	161/2	19	17	14	22	34	27	11	1 75	200	34 00	21 00	1900
160	59	49	39	29	24	19	161/2	20	17	15	24	34	29	II	1.80	2.05	34.00	24.00	19.00
170	60	50	41	31	26	20	17	20	18	15	26	36	31	12	1.85	2.10	35.00	25.00	20,00
180	61	51	42	32	28	21	17	21	18	151/2	28	36	32	12	1.90	2.10	35.00	26 00	20,00
190	62	52	43	33	29	22	171/2	21	19	151/2	29	38	33	12	1.90	2.15		27.00	21.00
200	63	53	44	34	30	23	171/2	22	19	16	30	38	34	13	1 95	2 20		28 00	2100
210	63	53	44	34	30	23	171/2	22	20	16	30	40	34	13	1.95	2,20	38.00	28,00	22,00
220	64	54	45	35	31	24	18	23	20	17	31	40	35	13	2.00	2.25	39.00	29.00	22,00
230	64	54	45	35	31	24	18	23	21	17	31	42	35	14	2.00	2.25	39.00	29.00	23.00
240	65	55	45	35	32	25	19	24	21	18	32	42	36	14	2.05	2, 30	40.00	30.00	23.00
250	65	55	45	36	32	25	19	24	22	18	32	44	36	14	205	230	40 00	30 00	
260	65	55	46	36	32	25	20	25	23	19	33	45	37	15	2. 10	2.35		31.00	24.00
270	66	56	46	36	33	26	20	25	23	19	33	45	37	15	2, 10	2.35	41.00	31.00	24.00

#### STANDARD FREIGHT TARIFF-CLASSES.

#### STANDARD PASSENGER TARIFF.

#### STANDARD TELEGRAPHIC RATES.

Ten body words or under......Two cents. Twenty-five cents. Over ten body words......Two cents for each additional word.

#### JOINT TELEGRAPHIC RATES.

Whenever a message is sent over two or more telegraph lines owned, controlled and operated by separate and distinct corporations or individuals, the joint rate shall not exceed forty cents for such message of ten body words or less, exclusive of date, address and signature, between any two points within the limits of this State, nor more than three cents for each additional word.

#### FERTILIZER RATES.

C. L. TEN (10) TONS MINIMUM.

PER TON 2,000 POUNDS.

	Per Ton.		Per Ton.
5 miles and under	\$0.60	140 miles and over 130	\$2.30
10 miles and over 5	. 80	150 miles and over 140	2.40
15 miles and over 10	1.00	160 miles and over 150	2, 50
20 miles and over 15	1.10	170 miles and over 160	2.55
30 miles and over 20	1.20	180 miles and over 170	2,60
40 miles and over 30	I. 30 ·	190 miles and over 180	2.65
50 miles and over 40	1.40	200 miles and over 190	2.70
60 miles and over 50	1.50	210 miles and over 200	2.75
70 miles and over 60	1.60	220 miles and over 210	2.80
80 miles and over 70	1.70	230 miles and over 220	2.85
90 miles and over 80	1.80	240 miles and over 230	. 2.90
100 miles and over 90	1.90	250 miles and over 240	2.95
110 miles and over 100	2.00	260 miles and over 250	3.00
120 miles and over 110	2. 10	270 miles and over 260	3. 05
130 miles and over 120	2,20		

On less than car-load shipments, rates may be made twenty per cent higher than above. The joint rates on two or more roads, not under the same management or control, shall be made on the basis of the sum of the locals of each road, less twenty per cent.

Applicable to all railroads in the State.

	C. L.	L. C. L., Packed.		C.L.	L.C.L., Packed.
5 miles	Per Ton. \$0.60	Per Ton. \$0.75	100 miles	Per Ton. \$1.25	Per Ton. \$1.56½
10 miles	. 70	.871/2	110 miles	1.30	1.621/2
15 miles	.80	1,00	120 miles	1.30	1.621/2
20 miles	. 80	1.00	130 miles	1.35	1.683/4
25 miles	.90	1.121/2	140 miles	i.35	1.6834
30 miles	. 90	1. 121/2	150 miles	1.40	1.75
35 miles	•95	1.183/4	160 miles	1.40	1.75
40 miles	• 95	1.183/4	170 miles	1.45	1.811/4
45 miles	1.00	1.25	180 miles	1.45	1.811/4
50 miles	1.00	1.25	190 miles	1.50	1.871/2
55 miles	1.05	1.311/4	200 miles	1.50	1.871/2
60 miles	1.10	1.311/4	210 miles	1.55	1.9334
65 miles	1.10	1.37 1/2	220 miles	1.55	1.9334
70 miles	• 1.15	1.371/2	230 miles	1.60	2,00
75 miles	1.15	1.433/4	240 miles	1.60	2.00
80 miles	1.15	1.433/4	250 miles	1.65	2.061/4
85 miles	1.20	1.50	260 miles	1.65	2.061/4
90 miles	I. 20	1.50	270 miles	1.70	2. 121/2
95 miles	· I 25	1.561/4	and the second second	The Name of	

#### RATES OF FREIGHT ON COTTON SEED AND COTTON SEED HULLS.

PER TON 2,000 POUNDS.

Applicable to all railroads.

The roads comprising the Seaboard Air Line System, to-wit: The Seaboard and Roanoke Railroad Company, the Raleigh and Gaston Railroad Company, the Durham and Northern Kailroad Company. Raleigh and Augusta Air Line Railroad Company, Carolina Central Railroad Company, Pittsboro Railroad Company, Palmetto Railroad Company, Louisburg Railroad Company, Roanoke and Tar River Railroad Company, in applying the above tariff and all other tariffs, shall conform to Rule 1 of the Rules Governing the Transportation of Freight as follows:

"All connecting railroads, which are under the management and control, by lease, ownership or otherwise, of one and the same company, shall, for purposes of transportation, in applying this tariff, be considered as constituting but one and the same road, and the rates shall be computed as upon parts of one and the same road." That is upon a continuous mileage basis.

The roads comprising the Atlantic Coast Line System, to-wit: The Wilmington and Weldon Railroad Company and its branches, Petersburg Railroad Company, Wilmington, Columbia and Augusta Railroad Company, Norfolk and Carolina Railroad Company, and the Cheraw and Darlington Railroad Company, shall likewise conform to Rule 1 in applying the above tariff and all other tariffs.

The various roads and branches of roads comprising the Southern Railway System in North Carolina, shall, in applying this tariff and all other tariffs, conform to said Rule 1 of the Rules Governing the Transportation of Freight.

#### FREIGHT RATE ON FIREWOOD.

#### IN CAR-LOADS RELEASED, LOADED AND UNLOADED BY SHIPPER, TEN CORDS MINIMUM.

Miles.	Per Cord.	Miles.	Per Cord.
I to IO	\$0.50	30 to 40	• 70
10 to 15	• 55	40 to 50	.80
15 to 30	.60		

Applicable to all railroads in the State.

#### FREIGHT RATE ON MOLASSES.

#### IN BARRELS OR HOGSHEADS.

Miles.	Per 100 Pounds.	Miles.	Per 100 Pounds.
5	\$0.04	 100	\$0. T4
10	.05	110	. 15
15	.051/2	I 20	. 16
20	. 06	130	. 17
25	.06½	140	. 18
30	.07	150	. 18
35	. 07½	160	. 19
40	.08	170	. 19
45	.08½	180	. 20
50	.09	190	. 20
55	.09	200	.20
60	. 10	210	. 21
65	. 10	220	.21
70	.11	230	.21
75	.11	240	. 22
80	.12	250	. 22
85	.12	260	. 22
90	.13	270	. 22

Applicable to all roads other than those heretofore allowed percentage above Commissioners' Standard Tariff. The roads heretofore allowed percentage above Standard Tariff shall, in applying this tariff, be allowed same percentage.

49

# Relation of Railroad Companies to Freight and Passenger Tariffs.

The railroad companies doing business in the State of North Carolina will be allowed to apply the Standard Freight and Passenger Tariffs for the transportation of freight and passengers in accordance with the following table:

#### ATLANTIC COAST LINE RAILROAD COMPANY.

Wilmington and Weldon—Main Line, Wilson and Fayetteville Branch, Scotland Neck Branch, Tarboro Branch, the Norfolk and Carolina Branch, Wilmington, Columbia and Augusta Branch and the Petersburg Branch will apply Passenger Standard Tariff.

Albemarle and Raleigh Branch, Nashville Branch, Washington Branch, Atlantic and Yadkin Branch, Wilmington and New Bern Branch, Cheraw and Darlington Branch, Midland Branch and the Southeastern Branch will apply passenger tariff as follows:

First class, 3½ cents per mile. Second class, 3 cents per mile.

#### CLINTON BRANCH.

Warsaw to Elliott, first class, 25 cents; second class, 20 cents. Varsaw to Clinton, first class, 40 cents; second class, 35 cents.

	-
~	
-	00
-	=
•	11
0	0
-	÷.
2	65
-	0
-	-
0	-
	E
0	ā
-	17
•	4
0	-
ATLANTIC COAST LINE RAILROAD COMPANY,	(Includes all branches and divisions in North Carolina.)
-	
_	01
_	-
-	.0
-	
-	
	2
4.1	
-	.0
z	d
-	đ
_	2
-	5
-	
0	-
-	0
-	=
0	65
2	5
-	1
63	-
-	-
-	~
-	50
Z	e
-	0
4	3
-	7
-	ä
-	-
4	0

FREIGHT TARIFF AS FOLLOWS :

MILEAGE.				PER	INUH 1	PER HUNDRED POUNDS	OUND	vi				Per Bbl.	Per 100 Pounds.	ds.	Per Ton 2000 Pounds	Ton	Per ( 20,000 ]	Per Car of 20,000 Pounds	
	н	2	3	4	S	9	¥	g	υ	Q	¥	íL,	H	K	г	M	Z	0	A
	12	IO	8	9	9	s	S	2	S	4	9	IO	9	4	\$0.60	\$0.85	\$9.00	\$8.00	\$5.00
	18	13	11	6	80	2	9	9	9	S	80	12	6	5	.70	.95	IO. 00	9.00	6.50
	21	91	14	II	6	6	80	œ	7	9	6	14	II	51/2	. 75	I. 00	IO. 00	10,00	7.50
	24	18	91	13	II	6	œ	6	80	7	н	16	13	9	.80	1. 05	12.00	10,00	8.50
	27	20	18	15	13	IO	6	IO	6	8	13.	18	15	61/2	.90	1.15	14.00	11.00	9.50
	30	24	20	81	14	II	6	II	IO	80	14	20	18	7	I.00	I. 25	16.00	12.00	10.50
	33	26	22	20	15	12	IO	12	I0	6	15	20	20	7 1/2	I. IO	1.35	18.00	14,00	11.50
	33	26	22	20	15	12	IO	12	101/2	6	15	21	20	80	I.10	1.35	18.00	14.00	12.00
	36	28	24	22	17	13	II	13	101/2	6	17	21	22	80	1.20	1,45	20.00	16.00	12.00
	36	28	24	22	17	13	II	13	II	6	17	22	22	œ	I. 20	I.45	20.00	16.00	12,00
	39	30	26	23	18	14	12	14	11 1/2	IO	18	22	23	8	1.30	1.55	20.00	17.00	13.00
	39	30	26	23	18	14	12	14	$11\frac{1}{2}$	01	18	23	23	6	1.30	1.55	22.00	17.00	13.00
	42	32	28	23	61	15	13	15	11 1/2	10	19	23	23	6	I. 30	1. 60	24.00	17.00	13.00
	42	32	28	23	61	IS	13	15	12	IO	19	24	23	6	1.30	I. 60	24.00	17.00	14.00
	44	34	30	24	20	17	13	15	12	IO	20	24	24	91/2	1.40	1.65	24.00	18.00	14.00
	44	34	30	24	20	17	13	15	13	II	20	26	24	9½	I.40	1.65	24.00	18.00	14.00
	45	36	31	24	21	17	131/2	151/2	13	11	21	26	24	91/2	I.40	1.70	24.00	18.00	15.00
	46	30	31	24	21	17	131/2	151/2	131/2		21	27	24	91⁄2	I.40	1.70	25.00	18.00	15.00
	47	38	32	26	22	18	131/2	151/2	14	11 1/2	22	28	26	IO	I. 50	1.75	25.00	19.00	16.00
	50	40	33	27	22	18	14	16	14	12	22	28	27	IO	1.55	I. 80	25.00	19.00	16.00

#### RELATION OF RAILROAD COMPANIES TO TARIFFS

51

_	
-0	
-	
=	
=	
-	
_	
•	
Continu	
-	
RATES	
1.1	
-	
-	
-	
-	
<u> </u>	
LL_	
_	
-	
~	
-	
1	
-	
TARIFF	
-	
T.	
5	
-	
ш.	
REIGHT	
<u> </u>	
1	
-	

MILEAGE.				PER	INUH	PER HUNDRED POUNDS.	POUNT	s.				Per Bbl.	Per 100 Pounds	100 1ds.	Per Ton 2000 Pounds	Per Ton oo Pounds	Per (20,000	Per Car of 20,000 Pounds.	*
1	н	7	3	4	ŝ	9	A	g	U	Q	1 H	H	H	M	ц	M	Z	0	P
	50	42	34	27	23	61	14	16	15	12	23	30	27	101/2	\$1.60	\$1.85	\$25.00	\$20.00	\$16.75
	52	44	35	28	23	19	15	17	16	13	23	32	28	IO <sup>1</sup> /2	1, 60	1.90	25.00	20.00	17.00
	52	46	36	28	24	191/2	15	17	91	13	24	32	28	IO 1/2	1.60	1.95	25.05	21.00	17.00
	54	47	37	29	24	20	151/2	18	17	14	24	34	29	11	1.65	2.00	25.10	21.00	17.05
	54	47	39	29	25	20	151/2	18	17	14	25	34	29	II	1.65	2.05	25.10	22,00	17.00
	55	48	40	30	26	2014	16	61	18	15	26	36	30	12	1.65	2.10	25.15	22.50	17.10
	55	48	40	30	26	201/4	16	61	18	15	26	36	30	12	1.65	2. 10	15.15	22.50	17.10
	56	49	40 ½	301/2	27	201/2	161/4	1914	181	15½	27	38	301/2	12	1.65	2.15	25.20	23.00	17.15
	56	49	401/2	301/2	27	20 1/2	1614	19¼	181/4	151/2	27	38	301/2	123/4	1.70	2. 18	25.20	23.00	17.15
	57	50	41	31	28	203/4	161/2	1912	181/2	16	28	39	31	13	1.70	2,20	25.25	23.50	17.20
	58	51	42	32	29	21	17	20	19	17	29.	40	32	14	1.75	2.25	25.30	24.00	17.25
	59	52	43	33	30	33	18	21	20	18	30	41	33	15	1.80	2.30	25.40	24.50	17.30
	60	53	44	34	31	23	61	22	21	19	31	42	34	16	1.85	2.35	25.50	25.00	17.40
	61	54	45	35	32	24	20	23	22	20	32	43	35	17	1.90	2.40	26.00	25.50	17.50

52

Tobacco, Leaf. in	-0	7	8	6	13	13	14	15	17	- 17	17	18	18	61	61	61	61	20	20	30	
	Spirits Turpentine.	S	5	1%	6	6	6	IO	Iol4	121/2	121/2	13	13	1314	14	15	15	15	151/2	151/3	12-2/
NAVAL STORES, PER 100 POUNDS.	Cı ude Turpentine	432	41/2	S	5¼	514	514	51/2	9	80	80	814	81/2	81/8	81/2	83/4	834	834	6	6	110
NAVAL STO	Rosin, Tar and Pitch.	4 1/2	432	S	514	514	5%	51/2	9	8	80	814	81/2	81/3	81/2	83/4	83/4	83/4	6	6	/10
Molasses, in	Hogsheads or Barrels, O. R. L., Per 100 Pounds.	4	5	9	2	2	ŝ	80	6	6	OI	IO	II	II	12	12	13	13	14	41	
Firewood C.	L., Io Cords Minimum, Per Cord.	\$0.50	.50	• 55	•55	.60	.60	.70	.70	.80	.80	1.00	1.00	1.10	1.10	I. 20	I.20	1.30	1.30	I.40	
Fertilizers, C. L. 20.000	Pounds Mini- mum, Per Ton 2,000 Pounds.	\$0.60	. 80	I. 00	I. 10	I. 20	I. 20	1.30	1.30	I.40	1.40	1.50	1.50	1.60	1.60	1.70	1.70	1.80	1.80	1.90	00 0
	Pounds Mini- mum, Per Ton, 2 000 Pounds.	L C. L \$0.75	.87 <u>F</u>	I.00	1,00	1.121/2	1. 12 1/2	1.183/4	1.1834	1.25	1. 25	1.31%	1.3114	1.371/2	1.371/2	1.4334	1.4334	1.50	1.50	1.5614	1 6all
	Cotton Seed and Cotton Seed Hulls.	C. L. \$0.60	.70	.80	.80	06*	.90	-95	.95	1.00	I.00	1.05	I. IO	I, IO	1.15	1.15	1.15	I. 20	I. 20	I. 25	06 1
	Cotton, in Bales, Per 100 Pounds.	6	6	п	13	14	15	16	17	18	61	20	21	22	22	23	23	24	24	25	ye
Brick Com.	The founds.	\$5.00	6.50	7.50	8.50	9.50	10.00	10.60	10.60	11. 25	11. 25	11.85	11.85	12.50	12.50	13.10	13.10	13.75	13.75	14.35	11 00
	MILES.		I0	15	20	25	30	35	40	45	50	55	60	65	02	75	80	85	06	001	

COMMODITY RATES.

53

RELATION OF RAILROAD COMPANIES TO TARIFFS.

-
-0
<b>d</b>
-
-
·
_
-
à an
-
0
-
Continued
-
100
n
•••
111
-
lane .
<b>-</b>
RATES-
-
00
<u></u>
~
-
-
-
-
$\frown$
_
-
MMODITY
-
2
-
-
Since 1
00
-
c >

Tobacco, Leaf. in	Hogsheads or Tierces, Per 100 Pounds.	21	22	22	23%	231/2	24	24	24 1/2	24 1/2	25	25	251/2	25
	Spirits Turpentine.	17	61	61	20	20	21	/ 21	22	22	22 1/2	- 23	23 1/2	24
NAVAL STORES, PER 100 POUNDS.	Crude Turpentine.	9%2	5/6	IO	101	1014	101/2	101/2	II	II	711	11 1/2	12	121/2
No. 6	Rosin, Tar and Pitch.	9½6	3 <u>4</u> 6	IO	7/0I	101	101/2	101/2	II	ш	111/4	7/11	12	121/2
Molasses, in Horeheade	or Barrels, 0.R.L., Per 100 Pounds	18	IO	20	20	20	20	20	20	20	21	21	22	22
Firewood, C.	L., Io Cords Minimum, Per Cord.	150	155	155	160	IÓO	165	165	0/1	170	175	175	180	180
Fertilizers, C. L. 20 000	Pounds Mini- mum, Per Ton, 2,000 Pounds,	210	220	230	240	250	255	260	592	270	275	280	285	290
C. L. 20,000 Pounds Mini-	mum, Per Ton, 2,000 Pounds.	L. C. L. 1621/2	168¾	16834	175	175	181 1/4	181%	1871/2	1871	19334	193¾	200	200
Catton Seed		C. L. 130	135	135	140	140	145	145	150	150	155	155	Iéo	160
Cotton. in	Bales, Per Ioo Pounds.	26	28	28	. 29	29	32	32	34	34	35	35	36	36
Brick, Com-	mon, Per C. L. 25,000 Pounds.	\$15.00	15.60	15.60	16.25	16. 25	16.85	16.85	17.25	17.25	17.25	17.50	17.50	17.50
	MILES	120	130	140	I50	160	170	I80	o61	200	220	240	260	280

54

### Southern Railway Company.

Atlanta and Charlotte Air-Line, Charlotte, Columbia and Augusta, North Carolina Railroad, Piedmont Railroad, Western North Carolina Railroad (Salisbury to Old Fort), Western North Carolina Railroad (Asheville to Paint Rock).

Tariff as follows :

PASSENGER—Commissioners' Standard Tariff. FREIGHT—Commissioners' Standard Tariff.

#### OLD FORT TO ASHEVILLE.

FREIGHT-May add 10 per cent to Commissioners' Standard Tariff.

#### WESTERN NORTH CAROLINA RAILROAD (Murphy Division).

PASSENGER—First-class, 3½ cents per mile. Second-class, 3 cents per mile. FREIGHT—May add 25 cents to Commissioners' Standard Tariff.

#### ATLANTIC, TENNESSEE AND OHIO RAILROAD.

PASSENGER—Commissioners' Standard Tariff. FREIGHT—May add 10 per cent to Commissioners' Standard Tariff.

#### ASHEVILLE AND SPARTANBURG RAILROAD.

PASSENGER—Commissioners' Standard Tariff. FREIGHT—May add 25 per cent to Standard Tariff.

#### HIGH POINT, RANDLEMAN, ASHEBORO AND SOUTHERN.

PASSENGER—Commissioners' Standard Tariff. FREIGHT—May add 10 per cent to Commissioners' Standard Tariff.

-
-
RAILR0AD.
0
-
<u> </u>
-
•
-
WESTERN
-
Lubra I
6.1
-
10
0)
1.1
2
-
-
AND
-
-
-
ы.
_
-
_
=
-
10
ш
STATESVILLE
-
-
-
-
in
0,

PASSENGER-First-class, 3½ cents per mile.

Second-class, 3 cents per mile.

FREIGHT-Tariff as follows:

AD, DS.	đ	\$6.00	7.50	0.00	10,00
PER CAR LOAD, 20,000 POUNDS.	0	\$7.00	9.00	10,00	12.00
PER 20,0	Z	\$8.00	10.00	11,00	12.00
PER TON 2,000 LBS	W	\$0. 90	.85 I.00	5½ .95 1.10	6 1.00 1.20
PER 2,000	ų	\$0.75	. 85	• 95	I.00
INDS.	М	cts. 5	s	51/2	
PER 100 POUNDS.	ſ	cts.	10	II	12
PER I	Ħ	cts. 8	12	14	16
PER BBL.	щ	cts Io	14	16	18
	¥	cts 6	OI	12	13
	Q	cts.	9	7	80
	υ	cts 5	00	6	IO
•	B	cts. 5	6	IO	I
NDS.	A	cts.	9	7	80
DO POU	9	cts.	6	11	12
PER 100 POUNDS.	s	cts.	10	12	13
	4	cts.	12	14	16
	3	cts	15	17	19
	6	cts 12	17	19	21
	I	cts.	18	21	23
	DISTANCES.	Five miles	Ten miles.	Fifteen miles	Twenty miles

# STATE UNIVERSITY RAILROAD.

PASSENGER—First-class, 3½ cents per mile. Second-class, 3 cents per mile.

FREIGHT-Tariff as follows:

Á ú	р.	\$6.00	2.00
PER CAR LOAD, 20,000 POUNDS.	0	\$8.00	00.6
PER 20,00	z	\$9.00	4 <sup>1</sup> / <sub>2</sub> 70 90 10.00
TON LBS.	T, M	cts. 85	8
PER TON 2,000 LBS.	H	cts 60	70
INDS.	M	cts 4	41/2
104 001		cts.	80
PER 100 POUNDS.	H	cts. 6	6
PER BBL.	Ĩ4	cts, 10         cts         cts, 6         cts, 5         cts, 5         cts, 5         cts, 5         cts, 6         cts, 7         cts, 4         cts, 6         cts, 7         cts, 4	13
	H	cts. 6	2
	Q	cts. 4	S
	υ	cts. 5	7
	8	cts. 5	9
NDS.	A	cts. 5	9
DO4 00	9	cts. 5	2
PER 100 POUNDS.	S	cts. 6	2
	4	cts. 6	6
	3	cts 8	13 11 9
	N	cts. 10	13
	I	cts.	17
	ULS LANCE.	Five miles or under	Ten miles or under

## 56

N. C. CORPORATION COMMISSION.

### NORTHWESTERN NORTH CAROLINA RAILROAD.

GREENSBORO TO WINSTON.

Commissioners' Standard Tariff.

### WINSTON TO WILKESBORO.

PASSENGER—First-class, 3½ cents per mile. Second-class, 3 cents per mile. FREIGHT—May add 25 per cent to Commissioners' Standard Tariff.

### NORTH CAROLINA MIDLAND RAILROAD.

PASSENGER—First-class, 3½ cents per mile. Second-class, 3 cents per mile. FREIGHT—May add 25 per cent to Commissioners' Standard Tariff.

### **OXFORD AND CLARKSVILLE RAILROAD COMPANY.**

PASSENGER—First-class, 3½ cents per mile. Second-class, 3 cents per mile. FREIGHT—May add 20 per cent to Commissioners' Standard Tariff.

### **OXFORD AND HENDERSON RAILROAD COMPANY.**

PASSENGER—Standard Tariff. FREIGHT—May add 20 per cent to Commissioners' Standard Tariff.

### YADKIN RAILROAD.

PASSENGER—First-class, 3½ cents per mile. Second-class, 3 cents per mile. FREIGHT—May add 25 cents to Commissioners' Standard Tariff.

× *
RAILWAY.
-
•
-
<u>s</u>
-
_
-
-
ч.
_
-
-
-
~
-
-
_
YADKIN
-
>
-
-
-
~
-
AND
-
=
-
_
-
~
-
<
TLANTIC
_
-

PASSENGER-First-class, 3% cents per mile. Second-class, 3 cents per mile. FREIGHT-Tariff as follows:

11.50 8.50 9.50 \$5.00 6.50 7.50 10.50 I2.00 I2.00 3.00 13.00 13.00 14.00 14.00 14.00 5.00 I5.00 15.00 12.00 А \$8.00 10.00 16.00 16.00 18.00 18.00 18.00 20.00 21.00 20.00 21.00 21,00 Per Car Load II.00 12,00 14.00 8 12.00 20.00 20.00 0 18. 15.00 20.00 23.00 23.00 25.00 25.00 29.00 29.00 30.00 16.00 18.00 18.00 27.00 27.00 \$9.00 11.00 12.00 13.00 20.00 z \$0.85 .95 I.00 1.05 1.15 I. 25 1.35 I.35 I.45 I.45 1.55 1.55 1.60 1.60 I. 65 1.65 1.70 1.70 1.75 Per ton 2,000 Pounds × 1.50 75 I. 10 1.30 1.30 I. 30 I. 30 1.40 ŝ .70 8 6 1.00 1.10 1.20 I. 20 1.40 1.40 I.40 L1 ġ 512 61/2 101/2 101/2 101% 9 ŝ α 00 6 0 6 6 2 g 20 ទ M Per 100 Pounds œ σ 2 H 12 2 13 ŝ S 9 9 17 81 8 6 61 20 11 H ø 91 51 12 4 15 81 20 30 22 22 54 25 25 50 8 27 27 27 e 9 20 20 22 26 28 38 29 29 32 32 32 32 33 Per Bbl. 14 8 22 36 ы 9 δ 12 H 11 £ 3 16 16 8 18 30 20 21 21 22 22 23 23 24 121/2 121/2 12 3 4 ø ~ 00 00 6 2 2 II 1 1 H 12 12 12 A 2 9 16 9 υ ŝ 00 6 12 12 15 15 3 5 -51 13 14 14 12 ŝ 0 2 15 2 2 5 91 16 9 m  $\alpha$ 11 12 12 13 13 14 4 Per 100 Pounds. ŝ n 00 6 2 2 2 II 11 12 12 13 13 13 13 14 14 14 A 16 ŝ 10 ~  $\alpha$ 6 2 11 12 12 13 13 14 14 5 15 12 15 16 16 12 13 23 24 ŝ 9 6 Η 4 9 16 18 18 20 20 21 21 22 22 23 4 9 2 7 5 19 18 20 20 22 22 24 24 25 25 26 26 27 27 27 32 32 33 35 3 9 61 22 22 38 30 30 33 8 12 17 21 25 25 28 40 N 18 30 22 26 26 3 29 32 32 34 34 30 36 38 38 2 14 24 30 36 30 39 39 42 42 44 47 47 3 н 12 18 21 24 27 33 33 44 Distances (Miles.) 50 and under---85 and under .--35 and under ... 60 and under--Io and under-45 and under-65 and under 70 and under. 5 and under. 15 and under. 20 and under. 25 and under. 30 and under. 40 and under. 55 and under 75 and under. 80 and under 90 and under. 95 and under

Distance (Miles).			× ,		H	er IG	Per 100 Pounds.	ıds.				Per Bbl	-	Per 100 Pounds.		Per ton 2,000 Pounds.	1 2,000 1ds.	Per Car Load 2,000 Pounds.	r Load ounds.	ſ
	I	7	ю	4	ŝ	9	¥	U	υ	Q	۲.	Þ	H	<b>h</b> .	Ж	Ľ	М	N	0	Ч
100 and under	50	40	35	27	24	16	14	16	16	13	24	33	27	20	IO <sup>1</sup> /2	\$1.50	\$1.75	\$30.00	\$21.00	\$16.00
IIo and under	52	42	36	28	24	17	15	17	17	13	24	33	28	21	II	1.55	1.80	30.00	22.00	16.00
120 and under	54	44	37	23	25	18	15	18	18	14	25	34	29	22	II	1.60	1.85	31.00	22.00	17.00
I30 and under	56	46	38	29	25	18	15	18	18	14	25	34	29	23	111/2	1.65	1.90	32.00	23.00	18.00
140 and under	58	47	38	30	26	61	16	19	61	14	26	.35	30	23	12	1.70	1.95	33.00	24.00	18.00
Iso and under	59	48	39	30	26	61	161/2	19	61	15	26	37	30	231/2	12	1.75	2.05	34.00	24.00	co.61
160 and under	59	49	39	31	27	20	17	30	19	15	27	39	31	231/2	121/2	1.85	2.10	34.00	25.00	19.00
170 and under	60	50	41	31	27	20	17	21	20	16	27	40	31	24	121/2	1.85	2.10	35.00	25.00	20.00
180 and under	19	51	42	32	28	21	17	22	21	17	28	42	32	24	13	1.90	2. 10	35.00	26.00	20,00
190 and under	62	52	43	33	29	22	171/2	22	21	17	29	43	33	241/2	131/2	1.90	2. 15	37.00	27.00	21.00
200 and under	63	53	44	34	30	23	171/2	23	22	171/2	30	44	34	24 1/2	14	1.95	2.20	38.00	28.00	21.00
210 and under	63	53	44	34	30	93	171/2	23	22	171/2	30	44	34	241/2	14	1.95	2.20	38.00	28.00	22,00
220 and under	64	54	45	35	31	24	18	231/2	221/2	18	31	45	35	25	14 1/2	2.00	2. 25	39.00	29.00	22,00
230 and under	64	54	45	35	31	24	18	2372	221/2	18	31	45	35	25	141⁄2	2.00	2.25	39.00	29.00	23.00
240 and under	99	56	46	37	33	25	18	24	23	18	33	46	37	25	15	2.05	2.30	40.00	30.00	23.00
250 and under	99	56	46	37	33	25	18	24	23	18	33	46	37	25	15	2.05	2.30	40.00	30.00	23.00
260 and under	68	58	48	38	34	36	61	25	24	19	34	47	38	36	16	2, 10	2.35	41.00	31.00	24.00
270 and under	68	58	48	38	34	26	61	25	24	19	34	47	38	26	16	2. 10	2.35	41.00	31. 00	25.00
									-					-					-	

# ATLANTIC AND YAUKIN RAILWAY-Continued.

5)

### Seaboard Air-Line System.

### SEABOARD AND ROANOKE RAILROAD COMPANY.

PASSENGER— FREIGHT— Commissioners' Standard Tariff.

### RALEIGH AND GASTON RAILROAD COMPANY.

PASSENGER— FREIGHT— Commissioners' Standard Tariff.

### DURHAM AND NORTHERN RAILWAY COMPANY.

PASSENGER—Commissioners' Standard Tariff. FREIGHT—May add 20 per cent to Commissioners' Standard Tariff.

### RALEIGH AND AUGUSTA AIR-LINE RAILROAD COMPANY.

PASSENGER—Commissioners' Standard Tariff. FREIGHT—May add 15 per cent to Commissioners' Standard Tariff.

### CAROLINA CENTRAL RAILROAD COMPANY.

PASSENGER—First-class, 3½ cents per mile. Second-class, 3 cents per mile. FREIGHT—May add 30 per cent to Commissioners' Standard Tariff.

### ROANOKE AND TAR RIVER RAILROAD.

PASSENGER-Commissioners' Standard Tariff.

- FREIGHT—To Classes 1, 2, 3, 4, 5 and 6, may add 20 per cent to Commissioners Standard Tariff.
  - To Classes A, B, C, D, E, F, H, K, L, M, N and O, may add 10 per cent to Commissioners' Standard Tariff.

To Class B apply Commissioners' Standard Tariff.

LOUISBURG RAILROAD COMPANY.

PASSENGER—First-class, 4 cents per mile. Second-class, 3 cents per mile. FREIGHT—Tariff as follows:

DISTANCES.			+	*	PER 1	PER 100 POUNDS.	JN DS.					PER BBL.	PER	PER 100 POUNDS.	PER TON 2,000 LBS.	TON LBS.	PER	PER CAR-LOAD.	AD.
	I	8	Э	4	ŝ	9	6 A	ß	B C D	G	ы	£L.	Н	К	ï	W	N	0	¢.
Seven miles and under		cts I0	cts 8	cts 6	cts. 6	cts. 5	cts cts cts cts cts. cts. cts. cts. cts.	cts. 5	cts 5	cts. 4	cts. 6	cts. cts. cts. 10 6 4	cts. 6	cts. 4	6	85	60 85 <b>\$</b> 9.00	\$8.00	\$5.00
Twelve miles and under seven 17 13 11 9	17	13	=	6	2	2	9	9	9	S	2	12	6	41/2	70	96	4½ 70 90 IO.00	9.00	6.50

# GEORGIA, CAROLINA AND NORTHERN RAILWAY COMPANY.

PASSENGER-Commissioners' Standard Tariff.

FREIGHT-Tariff as follows:

DISTANCES.					PER I	PER 100 POUNDS.	INDS.					PER BBL.	ΑĂ	PER 100 POUNDS.		<b>PER</b> 2,000	PER TON 2,000 LBS.	PER CAR-LOAD, 20,000 POUNDS.	AR-LO	è.	PER 100 LBS.
	1	3	2 3	4	5	9	¥	æ	υ	D	ы	îL,	H	Ъ	К	1	W	5 6 A B C D E F H J K L M N O F	0	А	ы
Twelve and under	cts. 16	cts. 14	cts.         cts. <th< th=""><th>cts. Io</th><th>cts 9</th><th>cts. 8</th><th>cts. 8</th><th>cts. 8</th><th>cts. 8</th><th>cts.</th><th>cts. 9</th><th>cts. 16</th><th>cts. 10</th><th>cts. 9</th><th>cts 6</th><th>\$0.50</th><th>\$1.00</th><th>s 6 \$0.50 \$1.00 \$10.00 \$9.00 \$7.00</th><th>\$9.00</th><th>00.78</th><th>cts.</th></th<>	cts. Io	cts 9	cts. 8	cts. 8	cts. 8	cts. 8	cts.	cts. 9	cts. 16	cts. 10	cts. 9	cts 6	\$0.50	\$1.00	s 6 \$0.50 \$1.00 \$10.00 \$9.00 \$7.00	\$9.00	00.78	cts.
Twenty and over twelve-         22         22         19         17         13         12         10         12         9	33	23	19	17	13	12	IO	12	6	00	13	18	17	13 18 17 10 8	30	.60	1. 15	8 .60 I.I5 IJ.00 II.00 8.00	00.11	8.00	80

0
A
0
8
IL
A
B
1 4
0
1
BO
õ
S
S
S
PITTSI

PASSENGER-First-class, 4 cents per mile. Second-class, 34 cents per mile. FREIGHT-Tariff as follows:

DISTANCES.					PER I	PER 100 POUNDS.	INDS.					PER BBL.	PER	PER PER 100 FER TON BBL. POUNDS. 2,000 LBS.	FER 7 2,000	ON LBS.	PER CAR-LOAD.	-LOAD.
	1	2	3	4	S	9	A	в	υ	D	E	th.	H	M	L L	M	0 N	<u>A</u>
Seven mi es and uader	cts. 14	cts. 12	cts. 9	cts 7	cts.	cts. 6	cts 6	cts 6	cts 6	cts. 4½	cts.	cts. 11 <sup>1</sup> / <sub>2</sub>	cts 7	cts 4½	cts. 70	cts. 80	cts. cts. cts. cts. cts. cts. cts. cts.	0 \$5.7
Twelve miles and over seven	17	13	17 13 11 9	6	2	2	9	9	2	S	6	13	6	41/2	70	6	41/2 70 90 10.00 10.00 7.00	0 7.0

### PALMETTO RAILROAD.

PASSENGER—First-class, 3<sup>‡</sup> cents per mile. Second-class, 3 cents per mile. Frenchtr—Tariff as follows:

PER 100 LBS.	R	cts. 3	7	776	80
Á Ý	đ	\$4.00	7.00	7.50	8.00
CAR-LOAD, 20 000 LBS.	0	3 25 .40 \$5.00 \$4.00 \$4.00	7 50 .80 8.00 7.00	55 .90 9.60 8.00	81/2 60 1. 20 10. 50 10. 00
CA 20	z	\$5.00	8.00	9.60	10.50
PER TON	K L M	5 .40	0.80	5 .90	0 1.20
DS	K	cts. 3 2	7 5	8 5	81/2 6
PER 100 POUNDS.			IO	14	16
. 100		cts. cts. cts. 9 6 5	11	15	
	H	cts			17
PER BBL	· 12.	cts. 9	16	20	33
	H	cts. 5	6	II	14
	D	cts 4	7	80	6
	υ	cts 5	6	II	13
	B	cts 4	80	10	:
INDS.	A	cts. 4	80	CI	IO
PER 100 POUNDS.	9	cts. 4	80	0I.	11
PER I	5	cts. 5	6	II	13
	4	cts 6	11	15	41
	3	cts. cts	13	17	61
	0	cts. cts. 10 8	15	18	22
	-	cts. 10	17	20	25
DISTANCES.		Three miles and under	Ten miles and over three miles	Sixteen miles and over ten miles	Twenty miles and over sixteen miles

2

### N. C. CORPORATION COMMISSION.

H.

	Spirits	rrel.	IO	15	15	15	20	1	cen.	10	35	30	85	65	50	35	25	15	0
				-			21/2	•	Aberdeen.		45	35	95	75	60	45	30	30	15
	L,um Per	100 lbs	3	8	7	7				0	25	30	75	50	40	25	15	01	
	Rosin Per	roo Ibs.	19	21/3	2 1/2	21/2	3½	1	Leavitt.	I	35	25	85	60	50	30	20	15	
	Guano		45	70	75	75	80			2	20	15	65	45	30	20	01		
	Gu Gu	T Js:	00	IO	. 12	12	12		Junction.		30	20	75	55	40	25	15		
	Cotton in Bales	Per Icolbs.								3	40	25	55	35	25	IO			
	20,000	д	\$5.00	6.00	7.00	7.00	8.00		fontro		50	30	65	45	30	15			
ABERDEEN AND ROCKFISH RAILROAD—Freight Tariff.	Car Load, 20,000	0	\$6.00	2.00	8.00	8.00	9.00		Timberland. Montrose.	5	50	30	45	25	15	1	-		
ight.	Car I	z	\$7.00	8.00	0.00	00.6	10.00		lberla		60	40	55	30	20		+		
-Fre	Per Ton	Z	60	70	80	8	95		Tim	I									
0AD-	нн —	K L	9	51% 60	70	80	85		Raeford.	5	65	50	30	15					
ILR	Per 100.	-	9 4	11 5	12 6	13 7	8 8	ariff	Rae	I	75	60	40	20					
RA	Per	н	1		12 1	13 1	14	Gr T		5	85	70	20	1	-		1		+
FISH	Per Bbl.	íц	6	IO	12	13	14	Passenger Tariff.	Dunderroch.		95	80	25	+			+		
ROCK		田	9	6	IO	:	12	Pas	Dun		0.	~							
NDF		Q	ŝ	ŝ	9	9	2		Townsend.	7	\$1.00	85							
N N		U	9	9	6½	4	∞		SIIM	-	\$1.15	95				1	1		
DEE	ds.	B	S	6½	~	~	8				-					1			
SER	Per 100 Pounds.	6 A	S I	9	1	2 7	∞		Britton.	10	10	-	1				_		
A	100	5 6	6 5	7 6	8 7	8 7½	6 6		Brit	-	15								
	Per	4	2	6	01				Dn.	3		1	1			Ì		Ì	
		3	00	IO	I II	12 11	14 12		Endon.	I					1	1			
		1	6	1 11	I2 I	13 I	IS I			2		+	1					+	+
		н	10	12 1	13 1	14 1	16 I	15			+					+	1	+	-
			-	1	-	-	-		Aberdean		15	12	31	24	20	14	- 01	9	4
	From Aberdeen To	1	Leavitt	Junction	Montrose	Endon	Raeford		moti səliM							Timberland		Junction	Leavitt
1	<b>'S</b>	PIIM	4	9	IO	12	61				En	Bri	ToT	Dui	Rat	Tin	Mo	Jun	Lea

### N. C. CORPORATION COMMISSION.

urpentine in , per 100 lbs.	T stirlq8 elstred	cts. 3	334	S	614	7	71/2	8	81%	81%	81%
er 100 pounds, aminimum.	1,000,12 24,000 II	cts. $1_{1/2}^{1}$	8	21/2	3	314	373	4	4 1/2	41/2	472
spunod ooi 1	9q nizoA	cts. 2	21/2	31/2	4	S	S	7	7	7	7
bales.	Cotton in	cts 6	00	01	12	13	14	16	91	16	16
AD, DS.	Ч	\$5.00	6.00	7.20	8.40	00.6	9.50	11.00	12.00	12.00	12.00
PER CAR-LOAD, 20,000 PEUNDS.	0	\$7.00	8.00	00.00	10,00	11.00	11.00	13.00	15.00	I5• 00	15.00
P.B.R. 20,0	z	\$8.00	00.6	IO. 00	11.00	12.00	13.00	15.00	15.00	15.00	15.00
PER TON.	M	\$0.85	.90	•95	I.00	1. 10	I. 25	I. 25	1.25	1.25	1.25
IA DI	1	\$0.70	.75	.80	.90	1.00	1.00	I. 10	I. IO	I. 15	I. 15
Q vi	M	cts.	51/2	¢	61/2	7	7	00	00	00	80
PER 100 POUNDS.	5	cts.	II	12	13	14	15	16	16	91	91
H d	H	cts	II	12	14	15	91	18	18	18	18
PER BBL	Ĩ4	cts. IO	12	15	17	18	18	20	20	20	20
1 C	<b>H</b>	cts 6	6	10	12	13	13	14	15	15	15
R. S. E. R.	a	cts.	9	7	80	80	6	IO	10	IO	01
	U	cts 6	7	80	6	10	10	II	11	II	II
	В	cts.	7	œ	6	10	II	12	12	12	12
	A	cts 5	61/2	7	00	00	6	IO	IO	IO	IO
	0	cts.	7	00	6	10	II	12	12	12	12
	w.	cts 6	90	6	II	13	14	14	15	15	15
10 A	4	cts.	IO	12	13	15	16	17	18	18	19
	ŝ	cts.	12	14	15	16	17	18	20	20	21
	0	cts.	13	15	17	18	19	20	21	21	22
	-	cts. 10	14	16	18	20	22	20	24	24	24
CLASS.		5 miles and under	13 miles and over 5	20 miles and over 13	25 miles and over 20	30 miles and over 25	35 miles and over 30	40 miles and over 35	45 miles and over 40	50 miles and over 45	60 miles and over 50

FREIGHT TARIFF ABERDEEN AND ASHBORO RAILROAD.

ATLANTIC AND NORTH CAROLINA RAILROAD.

PASSENGER-Commissioners' Standard Tariff.

FREIGHT-As follows:

]		1				-					-	-		-	-		and the second se		and the second s		
	DISTANCES.				PER	100	PER 100 POUNDS	IDS.				PER BBL.		PER 100 POUNDS	8 O	PER TON 2,000 POUNDS	TON DUNDS.	PEF 20, (	PER CAR-LOAD 20, 000 POUNDS.	DS.	PER 100 LBS.
-5		-	3	3	4	5 6	A	<b>A</b>	C	Q	<u>ы</u>	14	H	7	K	ц	M	z	0	Ъ	×
	5 miles and under	cts. 15	cts 12	cts. c	cts c	cts ct 6	cts. cts 5 5	s cts 5 5	s cts 6	s cts.	. cts 6	cts. 12	cts. 8	cts.	cts. 412	\$0.60	\$0.65	\$12.00	\$9.00	\$6.00	cts. 5
	to miles and over 5	18	14	12	01	80	7	7 7	1	ŝ	80	14	IO	9	S	.65	.65	13.00	10,00	6.00	5
	15 miles and over 10	21	17	15	12 1	10	80	8	80	9	IO	IS	12	∞	51/2	.70	. 75	14.00	11.00	6.00	9
	20 miles and over 15	24	20	17	14 1	- II	6	11 6	6	9	I	16	14	IO	9	. 75	.80	15.00	12.00	6.00	81/2
	25 miles and over 20	27	22	18	15 1	12 1	0I 0I	0 13	0 IO	9	12	18	15	15	9	.90	•95	16.00	12.00	7.00	6
	30 miles and over 25	30	24	30	1 4	13 1	12 11	1 14	I	61/2	13	19	17	15	61/3	-95	I. 00	17.00	13.00	7.00	IO
	35 miles and over 30	30	25	20	18 1	IS I	15 15	5 15	91 9	61/2	2 15	25	18	15	61/2	1.00	1.05	17.00	13.00	7.00	11
	40 miles and over 35	30	25	20	1 8:	IS I	15 15	5 15	91 9	7	15	25	18	15	7	1.05	1.10	17.00	14.00	2.00	11
	45 miles and over 40	32	27	22	20	1 41	I5 I5	5 15	11	4	9I	26	20	11	7	1. 05	1.15	17.50	14. no	8.00	12
	50 miles and over 45	34	29	54	21 1	1 61	15 15	5 15	18	7	19	27	21	18	7	1.10	I. 20	18.00	14.00	8.00	12
	55 miles and over 50	36	30	25	22 2	20 1	I5 I5	5 15	61 6	~	20	28	22	18	7	I. 10	I. 20	18.50	14.00	8.00	12
	60 miles and over 55	38	32	26	23 2	20 I	15 1 15	5 15	61	2	20	29	23	20	71/2	0I I	1.20	20.00	15.00	8.00	12
	65 miles and over 60	39	33	27	24 2	21 1	16 16	5 I6	20	80	21	30	24	20	80	1. 15	I. 25	20.50	I5.00	00.0	13
	70 miles and over 65	40	34	38	25 2	21 I	17 17	L1 1	21	6	21	31	25	20	6	1.15	1.25	21.00	15.50	00.00	13
	75 miles and over 70	42	35	29	26 2	22 I	19 18	91 S	22	10	22	32	26	20	10	1.15	1.25	21.50	15.50	00.00	13
	80 miles and over 75	43	36	30	27 2	23 2	20 19	20	23	Ξ	23	33	27	20	II	I. 20	1.30	22.00	16.00	00.0	13
	85 miles and over 80	45	38	31	28	24 2	21 20	0 21	24	12	24	34	28	21	12	I.20	I. 30	23.00	16 50	10.00	13
	90 miles and over 85	46	39	32	29 2	25 2	22 20	0 22	25	13	25	35	29	21	13	I. 20	1,30	24.00	17.00	10.00	14
	95 miles and over 90	47	40	33	30 2	26 2	23 20	23	26	14	26	36	30	21	14	I. 20	1.30	24.00	17.50	10.00	14
			1				A IN					and		-							and the second division of the second divisio

### RELATION OF RAILROAD COMPANIES TO TARIFFS

### N. C CORPORATION COMMISSION.

### PASSENGER TARIFF ABERDEEN

	Distance from Aberdeen.	Asto	sh- ro.	Ul	ah.		es- lls.	Cob	les.	Hul	lda.	Segro		Asb	ury.	Stee	eds.	Etł	ıer.
Class.		ıst	2d	ıst	2d	ıst	2d	ıst	2d	ıst	2d	ıst	2d	ıst	2d	ıst	2d	ıst	2d
Ashboro	56	cts.	cts.	cts. 15	cts. 10	cts. 20	cts. 15	cts. 30	cts. 25	cts. 35	cts. 30	cts. 40	cts. 35	cts. 50	cts. 45	cts. 55	cts. 50	cts. 65	cts. 60
Ulah	51					10	10	15	10	30	25	35	30	45	40	40	35	50	45
Presnalls	50							10	10	20	15	25	20	40	35	35	30	45	40
Cobles	48									10	10	15	10	25	20	30	25	35	30
Hulda	46											10	10	15	10	20	15	30	25
Seagroves	43													IO	10	15	10	20	15
Asbury	40											2				10	10	15	10
Steeds	38																	10	.10
Ether	35																		
Star	33																		
Troy	38																		
Filo	30																		
Candor	25																		
Inland	22																·		
Eagle Springs	20																		
Old Store	18																		
West End	13																		
Pinehurst	6																		
Aberdeen	0										1								

### AND ASHBORO RAILROAD.

St	ar.	Tro	y.	Fi	.10	Can	dor.	Inla	nd	Ea	gle ngs.	Old S	Store.	West	End.	Pinel	hurst	Aber	deen.
ıst	2d	ıst	2d	ıst	2d	ıst	2d	ıst	2d	ıst	2d	Ist	2d	ıst	2d	ıst	2d	ıst	2d
cts. 70	cts. 65	\$1.10	cts. 95	cts. 80	cts. 70	cts. 95	cts. 85	\$1.00	cts. 90	\$1.10	\$1.00	\$1.15	\$1.00	\$1.30	\$1.15	\$1.50	\$1.35	\$1.70	\$1.55
55	50	• 95	85	65	60	80	75	.90	85	•95	.85	1.00	.90	1.15	1.00	1.35	1,20	1.55	1.40
50	45	.90	80	60	55	75	70	.85	80	.90	.85	•95	.90	1.10	1.00	I. 30	1.20	1.50	1.35
40	35	.80	70	50	45	65	60	•75	70	.80	• 75	. 90	.85	1.05	• 95	1.25	1.15	1.45	1.35.
35	30	•75	65	45	40	60	55	.70	65	•75	• 70	.85	.80	• 95	.85	I. 20	1.10	1.35	1.25
30	25	.70	60	40	35	55	50	.60	55	• 70	. 65	• • 95	.70	• 90	.80	1.10	1.00	1.25	1.15
20	15	.60	50	30	25	50	45	• 55	50	.60	• 5 5	.65	.60	.80	• 70	1.00	• 90	I. 20	I. IO
5	IO	. 50	45	25	20	45	40	. 50	45	· 55	. 50	.60	. 55	• 75	.65	• 95	.85	1.15	1.05
10	10	50	40	20	25	30	25	• 40	35	•45	• 40	. 50	•45	.65	.60	.85	•75	1.05	• 95
		.40	35	15	10	25	20	- 35	30	.40	• 35	• 45	.40	.60	• 55	. 80	• 70	1.00	.90
				30	25	45	40	· 55	50	. 60	. 50	.65	.60	.80	. 70	1.00	. 90	I, 20	1 05
						20	15	. 25	20	• 35	. 30	• 35	. 30	• 50	• 45	• 75	.65	.90	.80
								. 15	10	. 20	. 15	. 25	.20	.40	. 30	• 55	• 50	• 75	.65
										. 15	.10	. 20	. 15	. 25	. 20	• 45	.40	.65	• 55
												. 10	. 10	. 20	. 15	.40	• 35	. 60	.50
														.15	. 10	• 35	. 30	. 50	• 45
																. 25	. 20	• 45	• 35
																		. 20	. 15
				1		-													

### N. C. CORPORATION COMMISSION.

SOUTH CAROLINA AND GEORGIA RAILROAD.

PASSENGER—First-class, 34 cents per mile. Second-class, 3 cents per mile. FREIGHT—Tariff as follows:

POUNDS.	2	cts.	9	7	90	6	IO		12	13	14	15
COAD	Ь	\$7.00	7.50	8.00	8.50	00.6	9.50	10.00	10.50	11.00	11.50	12.00
PER CAR-LOAD 20,000 POUNDS.	0	\$8.00	8.50	9.35	11.00	12.00	13.00	13.50	14.00	14.00	15.00	16, 00
PER 20, 00	z	\$9.00	10.00	11.00	12.00	14.00	14.50	15.00	17.00	19.00	23.00	25.00
PER TON 2,000 POUNDS.	W	\$0.80	.90	1.05	1.30	1.30	1.50	1.75	1.75	1.90	2.00	2.10
PER TON 2,000 POUNDS.	1	4 <sup>1/2</sup> \$0.70	.75	. 90	1.10	1.20	1.30	1.35	1.35	1.40	1.45	1.50
INDS.	М	cts 412	S	51/2	9	71/2	81/2	6	6	IO	11	:
PER 100 POUNDS.	ſ	cts.	IO	12	14	15	16	17	61	22	25	27
PER 1	Н	cts 8	IO	12	14	15	17	18	61	22	25	27
PER BBL.	Ľ.	cts. 12	14	14	91	18	61	24	24	25	27	28
	ы	cts. 6	80	IO	11	12	13	14	15	17	61	21
	Q	cts. 5	9	7	.00	00	6	IO	IO	11	12	13
	υ	cts. 6	7	00	6	IO	11	12	13	14	15	151/2
	в	cts 5	7	6		13	14	15	16	17	ų	19
NDS.	¥	cts. 5	7	80	6	IO	11	12	13	14	15	16
PER 100 POUNDS.	9	cts. 5	7	80	80	IO	12	13	14	15	16	17
PER IC	5	cts 6	90	IO	11	12	13	14	15	17	19	21
	4	cts. 8	10	12	14	15	17	18	19	22	25	27
	3	cts. 10	12	IS	17	18	20	21	23	26	56	33
	2	cts. 12	14	17	20	22	24	26	28	32	36	39
	I	cts 15	18	21	24	27	30	33	36	38	42	46
DISTANCES,		For 5 miles or less	For 10 miles or over 5 miles	For 15 miles or over 10 miles	For 20 miles or over 15 miles	For 25 miles or over 20 miles	For 30 miles or over 25 miles	For 35 miles or over 30 miles	For 40 miles or over 35 miles	For 50 miles or over 40 miles	For 60 miles or over 50 miles-	For 70 miles or over 60 miles

Cotton (without percentage) 6th Class.

TRANSYLVANIA RAILROAD COMPANY. PASSENGER-First-class, 34 cents per mile. Second-class, 3 cents per mile.

FREIGHT-AS follows:

	STATIONS.	ance and illes.				I	PER 100 POUNDS.	o POUI	NDS.		1			PER BBL.	PE	PER 100 POUNDS.	GNUOA		C. L. P.	C. L. PER 100 LBS. C. L. 20 PER CENT HIGHER.		C. L. PER TON.
$\left\{ \begin{array}{c ccccccccccccccccccccccccccccccccccc$		Dista M	I	5	6	4	S	9	A	B	υ	Q	Ш	Ц	Н	K	L	M	z	0	4	a
$\left  \begin{array}{cccccccccccccccccccccccccccccccccccc$			cts.	cts.	cts.	cts.	cts.	cts.	cts.	cts.	cts.	cts.	cts.	cts.	cts.	cts.	cts.	cts.	cts.	cts.	cts.	cts.
$\left  \begin{array}{cccccccccccccccccccccccccccccccccccc$	rse Shoe}	S	IO	80	9	S	S	4	4	4	4	4	S	10	S	4	3	ŝ	312	2 1/2	21/2	40
$ \begin{array}{ c c c c c c c c c c c c c c c c c c c$	nnon	10	16	12	IO	∞	7	9	ŝ	ŝ	ŝ	ŝ	~	12	∞	S	31/2	334	412	314	3¼	45
$ \begin{array}{c ccccccccccccccccccccccccccccccccccc$	intyre	15	21	16	14	II	6	2	9	4	7	Q	6	14	II	512	334	434	51/2	ŝ	334	50
$\left\{\begin{array}{cccccccccccccccccccccccccccccccccccc$	vidson River	20	24	18	16	13	10	00	2	8	80	2	IO	16	12	9	4	514	9	ŝ	414	55
d	:vard}	25	27	20	18	14	12	6	00	6	6	00	12	18	14	9	472	53/4	7	51/2	43/4	60
	erryfield	30	30	24	30	16	13	IO	×0 .	10	IO	oo.	13	30	р	7	Ś	6¼	00	Q	514	65

TRANSYLVANIA RAILROAD COMPANY-Freight Tariff.

L. Class A. Vegetables in standard crates (dimensions 18 x 22 x 32 inches), and barrels not larger than flour barrels, Eastbound, Class S; otherwise Class 3 unreleased, Class 5 released.

### N. C. CORPORATION COMMISSION.

71

CLASS S-TO HENDERSONVILLE-

From	Per Crate or Barrel.	Per Car-Load.
Toxaway	\$0.12 <sup>1</sup> /2	\$12.00
Calvert	. 12	11.50
Cherryfield	. 11	11.CO
Selica	. 101/2	10.50
Brevard	. 10	10.00
Davidson River	. 09	9.00
'Penrose	.08	8.00
Blantyre	.07	7.00
Etowah	. 06	6.00
Horse Shoe	• 05	5.00

No single shipment less than 16 cents. Shipments to Horse Shoe at 5 mile rate.

1			3	1.60	1.85	1.95	2.05	2.15	2.20	2.25	30
1	PER TON.	H	\$1.20	I.		1.0	2.		3.		2.30
	PER IOO LBS.	R	cts.	80	6	10	II	111/2	12	121/2	13
	OAD NDS.	Р	\$4.00	5.25	6.00	6.75	7.50	7.88	8. 25	8.63	9.00
	PER CAR-LOAD 15, 000 POUNDS.	0	\$6.50	6.75	8. 25	9.00	9.75	10.50	11.25	12.00	12.75
	PER 15, 00	z	\$7.00	7.50	9.75	11.25	13.75	14.25	15.75	17.25	18.75
	ron.	M	\$0.90	I.00	1.15	1.30	I.45	1.60	1.70	I. 80	1.90
	PER TON.	ц	\$0.38	.50	.60	.70	.80	.90	10½ 1.00 1.70	1.05	11 14 1.10 1.90 18.75 12.75
-		M	cts. 5	9	∞	6	91⁄2	IO	$10\frac{1}{2}$	11	1114
	PER 100 POUNDS.	ſ	cts. 5	6	IO	15	20	23	24	25	26
	4 2	H	cts.	IO	17	24	27	29	30	31	32
	PER BBL	斑	cts. 12	16	18	20	22	24	26	28	30
		щ	cts. 8	6	13	17	61	21	22	23	24
		Q	cts. 6	7	∞	6	IO	II	12	13	131/2
		c	cts.	8	6	IO	11	12	13	14	15
		В	cts.	×	12	91	18	61	191/2	20	201/2
-	NDS.	A	cts. 7	00	IO	12	13	14	141/2	15	151/2
-	PER 100 POUNDS.	9	cts 7	%	12	16	18	19	20	$20^{1/2}$	21
	PER I	S	cts. 8	6	13	17	19	II	22	23	24
		4	cts 9	OI	17	24	27	29	30	31	32
		3	cts. 19	12	19	26	29	32	33	34	35
		8	cts. 11	14	22	30	33	36	39	42	45
		F	cts. 12	16	25	33	37	41	44	47	50
	DISTANCES.		6 miles and under	12 miles and over 6	20 miles and over 12	30 miies and over 20	40 miles and over 30	50 miles and over 40	60 miles and over 50	70 miles and over 60	80 miles and over 70

## CAROLINA AND NORTHWESTERN.

PASSENGER-First-class, 31/2 cents per mile. Second-class, 3 cents per mile.

FREIGHT-Tariff as follows:

2.35 2.38

131/2 14

> 10.50 I4.25

> 2.10 20.25

1134 1.20

11 1/2 1.15 2.00 19.50 13.50 10.25

27 28

33 34

203/4 21 16<u>1</u> 91  $21\frac{1}{2}$ 22

25 26

33 34

36 37

46 4

53 55

90 miles and over 80--roo miles and over 90---

I4 ½ 14 71 91

### CARTHAGE ROAD.

PASSENGER—Special tariff see file. FREIGHT—Tariff as follows:

•по	Cott	cts	9	80	
· u	Rosi	cts	2	3	
ıts pentine.	riq2 1uT	cts.	31/2	N	1
OAD, NDS.	A		\$5.00	7.00	
PER CAR-LOAD, 20,000 POUNDS.	0		\$5.00	7.00	
PER 20,0	z		50 \$5.00 \$5.00 \$5.00	70 7.00 7.00 7.00	
PER TON 2,000 POUNDS.	M	cts.	50		
PER 2,0 POUI	L	cts.	50	ę0	
JNDS.	K	cts.	8	Ω	
PER 100 POUNDS.	J	cts.	7	IO	
	H	cts.	7	IO	
PER BBL.	ţı,	cts	01	14	
	ш	cts.	9	7	
	Q	cts	S	4	
	C D	cts.	S		2
ai	g	cts.	S	-	
QND	A	cts.	S	~	
FER IOO FOUNDS.	9	cts.	ŝ	1	
R IO	ŝ	cts	9	œ	
PE	4	cts.	1	I	
	3	cts.	8	12	
	10	cts.	6	13	
	I	ets ets. ets. ets. ets. ets. ets. ets. e	10	15	
STATIONS.		Kellw	Carthage	Hannon	,

# FREIGHT TARIFF DURHAM AND CHARLOTTE RAILROAD COMPANY.

Cotton in bales	pounds	cts. 6	8	IO	12
DS.	ц	\$5.00	6, 00	7.20	8.40
PER CAR-LOAD 20,000 POUNDS.	0	\$8.00	10.00	11.00	12,00
PEI 20,	z	\$9.00	11.00	12.00	13.00
PER TON 2.000 POUNDS.	X	ts. 65 \$0.90	75 I.00	1.05	21 18 16 13 10 9 10 10 8 13 19 16 11 6 <sup>1</sup> / <sub>2</sub> 85 1.10
PER 2.	ц	cts. 65	75	80	85
00 · S	K	cts. 5	9	9	61/2
PER 100 POUNDS.	7	cts. 8	6	OI	II
PO	H	cts. 9	13	15	16
PER BBL	14	cts cts. cts. 12 9 8	I5 I3	8 I2 . I7 I5 I0	61
	¥	cts 8	IO	12	13
	6 A B C D E	cts 5	7	80	8
1	U	cts 6	8	6	IO
vi	B	cts. 6	8	6	10
GND	A	cts. 6	7	8	6
0 00		cts 6	8	6	01
PER 100 POUNDS.	S	cts 8	IO	I5 I2	13
PE	4	cts.ctsctsctsctsctsctsctsctsctscts1512108866658	I4 I2	15	16
	ŝ	cts Io	14	17	18
	N	cts 12	91	61	21
	н	cts. 15	20	23	26
DISTANCES.		5 miles and under	10 miles and over 5 miles	15 miles and over 10 miles	20 miles and over 15 miles

-
-
2
0
RAILROAD.
=
-
-
<u> </u>
ш
-
-
0
<u> </u>
<
<b>CHARLOTTE</b>
-
3
0
AND
z
1
-
-
2
-
DURHAM
-
00
=
-
0

PASSENGER-Special tariff-file.

### EGYPT RAILWAY.

PASSENGER-First-class, 4 cents per mile. Second-class, 3 cents per mile.

STANDARD FREIGHT TARIFF FOR TEN (10) MILES DISTANCE.

Ч	\$6.50
0	\$9.00
Z	cts. 95 \$10.00
M	cts. 95
L,	cts. 70
K	cts. 5
H	cts. 9
н	cts. 12
ы	cts. 8
D	cts. 5
υ	cts. 6
B	cts. 6
A B C D	cts. cts. cts. cts. 6 6 6 5
9	cts.
ŝ	cts. cts. 9 8
4	cts. 9
3	cts. cts. 13 11
8	cts. 13
I	cts. 18

# ATLANTA, KNOXVILLE AND NORTHERN RAILROAD

PASSENGER-3 cents per mile.

FREIGHT-Tariff as follows:

PER 100 LBS.	R	cts.	80	6	6	10
~	A	\$5.00	6.25	7.50	8.75	I0. 00
PER CAR.	0		9.60	10.80	12.00	
IJ	z	\$6.25	8. 10			11. 25
PER TON	L M	44 \$. 65 \$6. 25 \$6. 60	62 I.00 8. IO	88 I. 05 9.35	75 I. IO IO.00	79 1. 15 11. 25 13. 20
	K	cts. 5 4	9	9	1	80
GUNDO	ſ	cts. 10	12	15	91	17
PER IOO POUNDS.	H	cts. 10	12	15	17	20
PEJ	U	cts. 3	4	41/2	9	7
PER BBL.	ц	cts. 9	II	II	13	15
	ы	cts. 5	9	2	8	6
	D	cts. 4	ic	51/2	9	2
	C	cts. 4½	$5^{1/2}_{2}$	$6^{1}_{2}$	61/2	71/2
	B	cts. 5	90	6	IO	11
INDS.	A	cts. 6	6	10	н	12
PER 100 POUNDS.	9	cts 7	10	II	12	14
PER I	5	cts. 9	II	13	15	16
	4	cts. 10	12	15	17	20
	3	cts. 12	14	18	20	22
	8	cts. 14	41	20	22	25
	I	cts. 15	20	23	25	28
DISTANCES-MILES.		5	I0	15	20	25

### RELATION OF RAILROAD COMPANIES TO TARIFFS.

### NORFOLK AND SOUTHERN.

PASSENGER—Commissioners' Standard Tariff. FREIGHT—Tariff as follows:

Class.		miles and under.	Over 5 miles and under 15.	15 miles and under 20.	20 miles and under 30.	30 miles and under 50.	50 miles and under 70.	70 miles and under 80.	80 miles and under 90.
First Class	per 100 lbs	\$0.20	\$0.25	\$0.30	\$0.32	\$0.35	<b>\$0.3</b> 8	\$0.40	\$0.50
Second Class	do	. 15	. 20	.25	. 27	. 30	• 33	• 35	.40
Third Class	do	. 13	. 15	. 20	. 22	. 25	. 28	. 30	.35
Fourth Class	do	. 12	. 13	. 18	. 20	.22	. 24	.25	• 30
Fifth Class	do	. 10	. 12	. 16	. 17	. 18	. 20	.21	. 25
Sixth Class	do	.08	. 10	. 13	. 14	. 15	. 16	. 17	. 20
Class A	do	. 08	. 10	. 13	. 14	. 15	. 16	. 17	. 20
Class B	do	. 08	.10	. 13	. 14	. 15	. 16	. 17	. 20
Class C	do	. 08	.10	. 13	. 14	. 15	. 16	. 17	. 20
Class D	do	. 06	.08	.09	. 10	. 11	. 12	. 13	. 15
Class E	do	.08	. 10	.13	.14	. 15	. 16	. 17	. 20
Class F	per barrel	. 10	. 15	. 17	. 20	. 20	.22	. 25	. 25
Class H	per ioo lbs	.07	.08	. 09	. 10	.11	. 12	• '3	.15
Class K	do	. • • • • 5	. 07	.07	,08	. 08	. 09	. 10	. 11

### TARIFF CALDWELL AND NORTHERN RAILROAD COMPANY.

	Amount.
PASSENGER TARIFF.	
Lenoir to Caldwell Mills	\$0.05
Lenoir to Martin's	. 10
Lenoir to Olivet	. 20
Lenoir to Coffey's	. 25
Lenoir to Collettsville	. 30
FREIGHT RATES.	
Lumber-Collettsville to Lenoirper car	6.00
Olivet to Lenoirdo	5.00
Other freightsper 100 lbs	, 10

.

NORTHAMPTON AND HERTFORD RAILROAD.

PASSENGER TARIFF-Special-see file.

FREIGHT TARIFF.

DISTANCES.					PER	PER 100 POUNDS.	JNDS.					PER BAR- REL.	PER I	PER BAR- REL, REL,	PER	TON.	PER	CAR-L	OAD.
	I	N	3	4	S	9	A	В	υ	2 3 4 5 6 A B C D F F H K L M N 0 P	凶	ц	H	K	Ļ	М	z	0	P
Seven miles and under \$0.14 \$0.12 \$0.07 \$0.07 \$0.07 \$0.07 \$0.06 \$0.06 \$0.05 \$0.04½ \$0.07 \$0.07 \$0.07 \$0.07 \$0.07 \$0.05 \$0.07 \$0.58 \$0.08 \$0.00	0.14	0. 12	30. 10	\$0.07	\$0.07	\$0.07	\$0.06	\$0.06	<b>\$0.</b> U5	\$0.041/2	\$0.07	\$0. IO	\$0.07	\$0.031/2	\$0.65	\$0.70	\$7.00	\$8.00	\$5.00
Twelve miles and under • 16 • 14 • 13 • 11 • 09 • 08 • 07 • 07 • 06 • 05½ • 09 • 11 • 10 • 04½ • 75 • 50 9.00 9.00 6.50	. 16	. 14	.13	. 11	60.	.08	L0.	10.	90.	• 05 <sup>1</sup> / <sub>2</sub>	60.	11.	.10	. 04 1/2	.75	• 50	9.00	00.6	6.50

# CAROLINA NORTHERN RAILROAD.

FREIGHT TARIFF PASSENGER TARIFF Commissioners' Standard Tariff.

NORFOLK AND WESTERN RAILROAD-Lynchburg and Durham Division.

PASSENGER-First-class, 3½ cents per mile.

Second-class, 3 cents per mile.

May charge 10 cents as a minimum rate for second-class tickets.

FREIGHT-Tariff as follows:

### N. C. CORPORATION COMMISSION.

IN ANY QUAN- TITY.	f Tobacco, ized), Hogs- ids of Tierces,	Lea TPe Lea	\$0. IO	. 12	. 12	. 14	• 14	. 14	• 15	• 16	. 16	.17
00 LBS. LBS.	C.M. Lumber, Bark, Box Material,	Р	\$0.031/2	. 03¼	.04	.041/2	.041/2	· 04 14	50.	• c6	90.	20.
ENTS PER 100 LB C. L. 20,000 LBS.	Cement, Plaster, Salt.	0	\$0.05	.05	• 05	90.	40.	40.	20.	.08	.08	60.
CENTS PER 100 LBS. C. L. 20, 000 LBS.	Household Goods, Live Stock.	Z	\$0.06	.06	.08	60.	60.	6.	.10	11.	.12	1.
	PER TON 2,000 POUNDS.	M	\$0.60	.80	.80	1.10	1.10	I. 10	I. 20	1.30	1.30	I.40
	PER 2,0 POUI	T	\$0.50	.75	.75	1.00	1.00	I. 00	1.10	1.15	1.20	1.25
	FER 100 POUNDS.	K	\$0.05	· 05	• •5	90.	.06	90.	10.	.08	.08	60.
	100 PC	J	\$0.10	.12	. 12	. 14	. 14	.14	.15	. 16	.16	.17
	PER	H	\$0.05	90.	.08		н.	н.	.12	• 13	• 14	. 15
	PER BBL.	Ц	\$0.06	.08	. 12	.12	. 14	. 16	.18	.20	.20	.22
<u> </u>		E	\$0.04	.05	90.	20.	.08	60.	.11	. 12	.12	.13
		D	£0.03	•04	· 05	.06	90.	90.	20.	.08	60.	. 10
	DS.	C	\$0.03	• 04	90.	,06	20.	.08	60.	.10	• 10	п.
	CLASSES IN CENTS, PER 100 FOUNDS.		\$0.04	.05	90.	20.	20.	.08	. 10	н.	н.	.12
in the	NTS, PER 100 POUN		\$0.03	• 04	.05	. 06	90.	90.	.08	60.	60.	.10
	CENTS, PER 100 PC		<b>₿0. 03</b>	•04	• 05	.06	.07	.08	60.	. 10	. 10	н.
	IN CBNTS, PER I		\$0.04	• 05	90.	20.	.08	60.		.12	.12	. 13
	ASSES	4	\$0.04	.06	.08	60.	60.	. 10	.12	.13	. 14	• 15
	CL/	3	\$0.06	60.	.12	. 13	• 14	.16	. 18	. 20	. 22	. 24
		8	\$0.07	н.	. 15	. 17	. 18	.20	.23	. 26	. 28	•30
		I	\$0.09	• 13	.18	.20	.21	. 23	.28	• 30	• 33	.36
	DISTANCES-MILES.		5 and under	10 and over 5	15 and over 10	20 and over 15	25 and over 20	30 and over 25	35 and over 30	40 and over 35	45 and over 40	50 and over 45

PER 100 LBS.	Leaf To- bacco (prized), Hogs- heads or	l'ierces.	\$0.05	90.	.08	60.	. 10	. 11	.12	. 13	. 15	.16
PKR 100 LBS.	1	-	cts 3	3.2	3.2	4	4.4	4.9	5%	5.7	6.3	6.8
PKR I LBS.		¥	cts. 214	21/2	21/3	3.3	3.5	3.9	4.1	4.5	ŝ	5.5
oAD,	1 :	4	\$6.00	7.00	8.00	00.00	IO. 00	10,00	11.00	12.00	14.00	15.00
PER CAR-LOAD, 20,000 LBS		>	\$7.00	8.00	10.00	11.00	12.00	12.00	14.00	16.00	18.00	I.55 23.00 18.00 15.00
PER	:	4	\$9.00	10,00	11.00	I. 00 12.00	13.00	15.00	I. 25 16.00	1.35 18.00 16.00	I.45 20.00	23.00
PRR TON, 2,000 LBS	;	W	<b>\$0.</b> 80	.85	.95	I. 00	1.05	1.15	I. 25	1.35		
PER TON 2,000 LBS			312 \$0.60	.65	۶.	.75	.80	.90	I. 00	I. IO	I. 20	1.30
IOO VDS.	4	4	31/2	4	S	51/2	9	9	7	8	6	6
PER 100 PUUNDS.	Þ	=	cts. 4	S	12	14	15	16	81	20	22	24
PER BBL	1		cts. 8	IO	14	16	18	20	20	22	26	28
	1	1	cts.	S	6	11	12	13	14	16	18	20
	-		cts.	S	9	7	8	8	6	IO	II	I
	C	,	cts.	s	~	80	6	10	II	12	13	14
s s	a	-	cts.	S	~	80	6	10	II	12	13	14
DUNE	4		cts. 4	5	9	7	×	6	01	10	II	12
D4 0	4		cts. 4	S	7	00	6	10	II	12	13	14
PER 100 POUNDS	v		cts. 4	S	6	II.	12	13	14	16	18	20
PE		•	cts. 4	S	12	14	15	91	18	20	22	24
	~		ets. 4	S	14	16	17	19	21	22	25	28
	~	1		x	2	<u>ە</u>	20	22	24	26	56	32
	-	1	ct <sup>e</sup> . cts. 8	6	18	21	24	27	30	33	36	39
DISTANCES			For 5 miles and under	For 7 miles and over 5	For 10 miles and over 7	For 15 miles and over 10	For 20 miles and over 15	For 25 miles and over 20	For 32 miles and over 25	For 40 miles and over 32	For 50 miles and over 40	For 60 miles and over 50

ROANOKE AND SOUTHERN DIVISION.

PASSENGER—First-class, 3½ cents per mile. Second-class, 3 cents per mile. FREIGHT—Tariff as follows:

FASSENGER—Special. FREIGHT—Tariff as follows:	T as	al.	low			31.			- Contraction										1		- Aller		
STATIONS.				PE	PER 100 POUNDS.	0 PO	UND	, si	in hal		<u> </u>	PEK BBL	PER	PER 100 POUNDS.		PER TON.	20.0	CAR-LOAD. 20,000 POUNDS.	NDS.	Cotton.	Cotton, Guano, in bales, per ton,		Rosin, Lumber, per 100
	I	N	(1)	4	S	9	A	B	5 6 A B C D E F H J K L M	Q	ы	Ľ.	H	J R	1	W .	z	0	A	per 100	car-load		pounds.
Roseland	cts.	cts.	(ts. 8	cts.	cts.	cts.	s cts.	sts. c	6.1	5 Cl	6. cl	9 ct	7 ct	9 ct	s. cts	s, cts	$\begin{array}{c ccccccccccccccccccccccccccccccccccc$	\$6.00	\$5.00	cts. 8	cts. 55	cts 2 <sup>1</sup> 2	cts. 2
Flynn	. 12	Ξ	10	6	1	9	9	9	9	S	8	10	III		5 60	70	8 10 11 11 6 60 70 8.00 7.00 6.00	2.00	6.00	IO	70	21/2	214
Craigownie 15 13 12 11	. 15	13	12	11	9 8	8	1	1	1	9		13 1	I	н	5 75	6 50	7 7 7 7 6 11 13 11 11 6 75 90 9.00 8.00 7.00	8.00	2.00	II	80	3	21/2

## MOORE COUNTY RAILROAD.

### SUFFOLK AND CAROLINA RAILWAY.

PASSENGER—Special tariff on file. FREIGHT—Tariff as follows :

			<b>der</b> 100	POUNDS	s.	
DISTANCES.	I	2	3	4	5	6
Ten miles and under	\$0.16	\$0.14	\$0.12	80.10	<b>\$0.0</b> 8	\$0.06
Twenty miles and over ten	. 20	. 18	. 14	. 11	.09	. 07
Thirty miles and over twenty	. 24	. 20	. 16	. 12	. 10	. 08

### WARRENTON RAILROAD.

PASSENGER, Special.

### WILMINGTON SEACOAST RAILROAD.

PASSENGER, FREIGHT, } Special. Clams—6 cents per 100 pounds (loaded by carriers). 5½ cents per 100 pounds (loaded by shippers). Carriers' option as to loading.

A REAL PROPERTY OF A REAL PROPER	and a support of the second second																	
DISTA	DISTANCES.						PER IO	PER 100 POUNDS.	DS.				PER BBL.	Id Dd	PER 100 POUNDS.		PER TON, 2,000 LBS.	ON,
			I	2	3	4	S	9	A	вс	Q	щ	Ľ4	Ħ	J	M	1	M
7 miles and under			cts. 14	cts. 12	cts. 9	cts.	cts.	cts. ct 6	cts. c 6	cts. cts. 6 6	. cts.	cts.	cts. 11%	cts.	cts.	cts. c	cts.	\$0.90
12 miles and over 7 miles			I8	13	II	6	80	7	632	61/2 7	5	6	13	6	80	S	75	.95
17 miles and over 12 miles			21	91	14	II	6	17/2	7	71/8 7	71/2 6	IO	15	II	6	51/2	80	1.00
22 miles and over 17 miles			27	20	18	14	12	6	00	9 9	7	12	18	14	IO	9	6	1.15
	PER CAR- CLASSIF	PER CAR-LOAD WEIGHT AS PER CLASSIFICATION OR EXCEP-	IT AS PER EXCEP-		Brick			COTTO	ON SEE	COTTON SEED AND COTTON SEED HULLS		FERTILIZERS.	IZERS.					1
	E	TION SHEET.		Car	Car-Load,		Cotton in	PER T	ON 2'	PER TON 2,000 LBS.	Car-	Car-Load.			Firewood, Car-Load		Minimum Charge	H er
DISTANCES.	N	0	A	Der V?	Minimum per 190 lbs.		roo lbs.	Car-Load 20 000 lbs. Minimum.		Less Than Car Load, Packed.		30,000 lbs. Minimum Per ton, 2,000 lbs.	Less Than Car-Load, per 100 lbs		ro Cords. Minimum per Cord.		for Single Ship- ments.	ຍ ຍຸ
7 miles and under	\$10.00	\$9.00	\$7.00		\$0.02		\$0. 11	\$0.	\$0.60	\$0.75		\$0.60	\$0.05	05	\$0.50	00	**	\$0.15
12 miles and over 7 miles	11.00	10,00	7.50	0	.02.5		н.		.70	.90		I. 00		90.	•?	.50		• 15
17 miles and over 12 miles	12.00	10.50	8.50	0	· 03		. 15		-80	I. 00		1.15		10.		-55		. 15
22 miles and over 17 miles	14.00	11.00	10.00	0	• 03.5		. 16		<u>.</u>	. 1.10	0	1.27	•	· 07%	v.	.60		. 15
									-					-		-		

# RALEIGH AND CAPE FEAR RAILROAD.

80

### N. C. CORPORATION COMMISSION.

PER 100 POUNDS.
B C D B
$\begin{array}{c} \text{cts. cts. cts. cts. cts. cts. } \\ 6 & 6 & 4\frac{1}{2} & 7 & 7 \end{array}$
61/2 7 5 9
7½ 6 IO
9 7 12
BE USED IN CONNECTION WITH LOCAL FREIGHT TARIFF.
A pex. Holly Springs.
0
- 12 6
- 15 9
20 14
10 0 2 0

CAPE FEAR AND NORTHERN RAILWAY COMPANY.

Local Freight Tariff.

### RELATION OF RAILROAD COMPANIES TO TARIFFS.

6
Tariff.
-
-
_
100
-
-
-
<b>m</b>
-
4
10.0
1
<b>RAILWAY</b> —Freight
-
_
>
>
-
-
_
-
-
-
LLC.
_
-
-
-
-
-
-
~
CAROLINA
-
-
15
-
(mage)
cn l
EAST
•
ш
-

			-	PER 100 POUNDS.	00 PC	<b>DND</b>	s.			<u>н</u> д	PER BBL.	PER 100 POUNDS.		C. L. 20,000 LBS. MIN.	,000	PER (	PER CAR LOAD 20,000 POUNDS.	AD ADS.	Brick per	Wood C. L.	Wood C.L. Cotton	•	Fertil- izer C. L.	Leaf Tobac- coin Hhde
													2	2, 000 Lbs.	c,bs.					Min.	per Lbs.			
		3	4	5	9	¥	B	U	D	凶	н	Н	К	ц	M	z	0	Р		Cord.		per ton 2,000 Lbs.		per 100 Lbs.
<u> </u>	s. ct	s cts.	s. cts.				cts		cts.		cts	cts.	cts.							cts	ots			ote
Henrietta 14 12	4			1 1	9	9	9	9		1	7.			\$0.70 \$	\$0.95	\$10.00	\$9.00	\$6.00	\$5.00	50	9	\$0.70	\$0.70	9
Daviston 19	19 I4	4 12	10	6	80	7	2	7	9	6	13	IO	9	.80	1.05	11.00	9.50	6.50	6.50	50	9	.80	.80	9
Pinetops 21	1 I6	5 14		I	6	6	6	00	1	IO	15	12	7 1	1.00	1.15	12.00	10.00	7.50	7.50	55	6	1.00	1.00	6
Macclesfield 24	4 I8	8 I6	5 13	3 12	IO	6	6	6	80	12	17	14	8	1.15	1.25	13. 10	11.00	8.50	8.50	60	12	1.15	1.15	п
															- 1									
Tarboro )							-		1															
Daviston }	14 12	2 10		7 7	9	9	9	9	S	7	12	2	S	.70	-95	IO. 00	9.00	6.00	4.00	50	9	.70	.70	9
Pinetops J																		-						
Macclesfield 19	9 14	4 12	2 10	6	80	7	1	1	9	6	13	IO	9	.80	1.05	11.00	9.50	6.50	6.50	50	9	.80	.80	9
1		-									*													
Henrietta }	14 12	2 10		7 7	9	9	9	9	w.		12	7	S	.70	-95	10.00	9.00	6.00	4.00	50	Q	.70	.70	9
Tarboro 19 I9	9 14	4 12	2 10	6	∞	~	1~	7	9	6	13	10	v		1. 05	11.00	9.50	6.50	6.50	50	9	.80	.80	9
								·													1			
Macclesfield.																								
Daviston }	14 12	2 I0		7 7	9	9	9	9	ŝ	7	12	7	S	.70	• 95	10.00	00.6	6.00	4.00	50	9	.70	.70	9
Henrietta J	-																							
Tarboro 21   16	II	5 14	11	1 10	6	0	0	80	7	IO	15	12	7 1.00		1.15	12.00 IO.00	10° 00	7.50	7.50	55	6	I.00	I.00	6

82

### N. C. CORPORATION COMMISSION.

	.70 .70 6	.80 .80 6	I.00 I.00 9	I. IS I. IS II
	9	9	6	12
-	50	50	55	60
-	5.00	6.50	7.50	8.50
	6.00	6.50	7.50	8.50
	9.00	9.50	IO. 00	11.00
	IO.00 9.00 6.00 5.00	I. 05 II. 00 9.50 6.50 6.50	7 I.00 I.15 I2.00 I0.00 7.50	13.00 11.00 8.50 8.50
	.95	1.05	I. 15	8 I. I5 I. 25
,	.70	-80	1.00	I. I5
	S	9		00
	2	01	15 12	14
	12	I2 I0 7 8 7 7 7 6 9 I3		41
	IO 7 7 6 6 6 6 5 7	6	IO	12
_	2	9	7	00
	9	7	8	6
	9	7	6	6
	9	2	6	6
	9	80	6	10
	2	7	6	10
	2	OI	I4         II         9         9         9         9         8         7	16         13         10         10         9         9         9         8
		12	14	16
	12			
	14	19	21	24
Macclesfield to	Pinetops 14 12	Daviston 19 14	Henrietta 21 16	Tarboro 24 18

### N. C. CORPORATION COMMISSION.

wedleqqis	S 2d Class	50	45	40	35	35	30	25	30	15	10	8
modogaja	d 1st Class.	3	60	50	45	40	35	30	25	15	IO	8
.noix98	Sed Class.	45	40	35	30	30	25	20	15	OI	8	IO
uotaog	Sast Class	55	55	40	35	35	25	20	20	IO	8	OI
Springs	A 2d Class.	40	35	30	25	20	15	15	IO	8	IO	15
Wolliw	R 1st Class.	45	45	35	30	25	20	15	10	8	IO	15
.nitenA	Szd Class.	35	30	20	20	15	2	01	8	01	15	20
	asefO ist Class.	t · 4	35	25	20	20	10	10	8	10	20	25
Banks.	R 2d Class.	30	25	20	15	15	IO	8	01	15	20	25
-1	S 1st Class.	35	30	20	15	15	IO	8	10	15	20	30
McCuller.	Saf Class.	25	20	15	IO	IO	8	IO	10	15	25	30
	Right States.	30	25	15	10	IO	8	IO	IO	20	25	35
Норру.	2d Class.	3 8	15	IO	10	8	10	10	15	20	30	35
-11-11	S 1st Class.	25.	20	10	10	9	10	15	20	25	35	40
Муан.	2d Class.	15	IO	10	8	10	10	15	30	25	30	35
	Read States,	20	15	10	8	IO	10	15	20	30	35	45
Barnes	S 2d Class.	01	IO	8	10	10	15	20	20	30	35	40
50 mm 64	SeelD fer S	15	IO	8	IO	IO	15	20	25	35	40	50
.eloeviye	7 2d Class.	? î	8	10	IO	15	20	25	30	35	40	-45
01000100	Ref Class.	01	8	10	15	20	25	30	35	45	55	60
Caraleigh.	S 2d Class.	8	10	IO	15	20	25	30	35	40	45	50
dnieloroù	S 1st Class.	8	IO	15	20	25	30	35	40	45	55	9
Каlеіgh.	S 2d Class	10	15	20	25	25	30	35	40	45	55	60
deieted	.eselO fer S	10	15	20	25	30	35	40	45	55	65	20
BETWEEN	Raiteirth	Caraleigh	SylvaolaSylvaola	Barnes	Myatt	Hobby	McCuller	Banks	Austin	Willow Springs	Sexton	SippahawSippahaw

RALEIGH AND CAPE FEAR RAILWAY COMPANY-Local Passenger Tariff.

### Tariff, Classification and Rate Tables for Southern Express Company.

MILE	AGE.	F	EXPRESS RATES PE	R 100 POUNDS.	1
Over Miles.	And Not Over Miles.	Merchandise.	Class B.	Class C.	Class D.
I	25	\$0.30	<b>\$</b> 0.30	\$0, 30	\$0. 30
25	70	.50	• 45	• 45	. 40
70	149	• 75	.65	.60	• 50
149	159	.80	•75	. 70	. 6
159	170	. 90	• 75	. 70	.6
170 .	190	1.00	. 80	.75	.6
190	209	1.10	I. 00	.90	7
209	238	1.25	I. 00	.90	.7
238	266	1.40	1.25	1.15	• 9
266	285	1.50	1.25	1.15	•9
285	333	1.75	1.50	1.25	. 1.0
333	380	2.00	1.50	1.25	I. I
380	427	2, 25	τ. 75	1.50	I. 2
427		2, 50	2,00	1.75	1.4

### Local Rates-Mileage Scale.

Packages not exceeding five pounds in weight, or \$5 in value, between any two points in North Carolina on above-named system of railroads will be carried for 25 cents.

### EXPRESS JOINT TARIFF.

On all shipments originating and terminating in this State which shall pass over the whole or portions of two or more roads not under the same control, the maximum rates charged shall not be greater than the sum of the local rates on such freight, less 10 (10) per cent for the distance hauled over each road.

### EXPRESS RATE ON ICE.

				When the Distance is—	The Rate on Ice Will be-
From	I	to	50 miles_		Twenty-five cents per 100 lbs.
From	51	to	100 miles.		Thirty cents per 100 lbs.
From	101	to	150 miles_		Forty cents per 100 lbs.
From	151	to	200 miles.		Forty-five cents per 100 lbs.
From	201	to	250 miles.		Fifty cents per 100 lbs.

GRADUATED RATES FOR PACKAGES WEIGHING LESS THAN ONE HUNDRED POUNDS.

(When the rate between any two points is not given below, use the next higher rate for making price See Rule 2.)

2     .30     2     .30     2       3     .45     3     .45     3       4     .50     4     .55     5     .65       5     .55     5     .65     5
• • • • • • • • • • • • • • • • • • •
4 0
5 .50
7 .45
-
t

When the rate per 100 pounds is \$2.00 or more, charge pound rates for 50 pounds or over ; but the charge on a package less than 50 pounds in weight must I. 70 I. 75 1.75 1.75 1.50 85 8 95 100 I.50 I.50 I.50 82 8 001 33 1.25 I.25 1.25 I. 25 85 8 100 35 I.00 1.00 I.00 I.00 6 100 8 95 .75 .75 .75 .75 00 82 8 95 3 3 8 ŝ. 100 85 8 95 .50 20 20 .50 100 85 8 95 40 .40 40 .40 100 85 8 95 Over 80 lb, not over --- | Over go Ib, not over ---Over 85 lb, not over ----Over 95 lb, not over ---

not be greater than the charge for 50 pounds. If less than \$2.00 per 100 pounds charge graduated rates.

# GRADUATED RATES FOR PACKAGES WEIGHING LESS THAN ONE HUNDRED POUNDS.—Continued.

	0	\$	50	99.	80	8	20	8	8	8	8	8	8	0	8	8
S	\$20.00	\$0.40				I. 00	I.50	2,00	3.00	4.00	5.00	6, 00	2.00	8.00	00 .6	IO, 00
		н	13	3	4	S	2	0I	15	30	25	30	35	40	45	20
BB	\$18.00	\$0.35	•45	.60	•75	•95	I.40	I. 80	2.75	3.60	4.50	5.40	6.30	7.20	8. IO	<b>00 °</b> 6
	\$	н	2	3	4	S	7	01	15	30	25	30	35	40	45	50
AA	\$17.00	\$0.35	•45	•55	•75	• 90	1.25	1.75	2.60	3.40	4.25	5.10	5.95	6.80	7.65	8.50
	\$	н	2	3	4	ŝ	7	01	15	8	25	30	35	40	45	20
Z	\$16.00	\$0.35	.40	• 50	.65	.85	I. 15	1.65	2.50	3.20	4.00	4.80	5.60	6.40	7.20	8.00
		н	2	3	4	5	7	10	15	20	25	30	35	40	45	50
Y	\$15.00	\$0.35	.40	.50	.65	.85	I. 15	1.65	2.35	3.00	3.75	4.50	5.25	6.00	6.75	50 7.50
		н	3	3	4	S	7	01	15	20	25	30	35	40	45	
x	\$14.00	\$0.30	• 35	•45	.60	.80	I. IO	I.50	2.15	2.85	3.50	4.20	4.90	5.60	6.30	7.00
		н	1	3	4	S	1	01	15	30	25	30	35	40	45	50
м	\$13.00	\$0.30	• 35	.45	. 60	. 80	I. 00	1.50	2.15	2.75	3.50	4.00	4.75	5.25	5.85	6.50
		H	~	3	4	5	1	01	15	30	25	30	35	40	45	50
Δ	\$12.00	\$0.25	2 .30	3 .45	4 .60	5 .75	7 I.00	0 I.50	2.15	2.75	3.50	4.00	4.75	5.25	5.75	6.00
	0			-			-	01	0 15	20	5 25	30	35	40	45	50
D	\$11.00	t \$0.25	2 .30	3 .45	4 .60	5 . 75	7 I.00	0 I.50	2,00	0 2.50	5 3.25	3.75	5 4.25	0 4.75	5.25	0 5.50
	0				.60			01 0	0 15	0 20	0 25	5 30	5 35	5 40	5 45	0 50
H	\$10.00	I \$0.25	2 .30	3 .45	4 .6	5 .75	4 1.00	IO I.50	15 2.00	0 2.50	3.00	3.25	5 3.75	0 4.25	5 4.75	5.00
		5		45	99	-				0 20	0 25	0 30	0 35	0 40	0 45	0 50
s	\$9.00	\$0.25	2 .30	3 .4	4 .6	5 .75	7 I.00	0 I.35	5 1.75	0 2.00	5 2.50	3.00	3.50	0 4.00	5 4.50	0 4.50
		25	-		60			5 10	0 I5	0 20	5 25	5 30	5 35	0 40	0 45	0 50
R	\$8.00	I \$0.2	2 .30	3 .45	4 .6	5 .75	7 I.00	IO 1.25	15 1.60	20 2.00	25 2,25	30 2.75	35 3.25	40 3.50	45 4.00	50 4.00
		25	30	45	9	• 75						50 3				
8	\$7.00	\$0.2					1.00	0 I.20	I.50	0 I.75	2.00	3.	5 2.75	3.25	3.50	3.50
		H IC	0	5 3	4	5	0 7	2 10	5 15	5 20	5 25	0 30	0 35	5 40	0 45	0 50
đ	\$6.00	1 \$0.25	2 .30	3 .45	. 60	5 . 75	2 .90	1.15	5 I.35	0 I.65	5 I. <sup>8</sup> 5	0 2.10	5 2.50	2.75	3.00	3.00
		H IS		5 3	4			0 10	5 15	0 20	0 25	5 30	0 35	5 40	0 45	0 50
0	\$5.00	I \$0.25	2 .30	3 • 45	4 .60	5 .70	7 .95	IO I.IO	15 1.15	20 I.30	5 I.50	30 I.75	5 2.00	40 2.25	5 2.50	50 2.50
									1	1	25	30	35	4	45	- 21
		er -	er	2 lb, not over	3 lb, not over	4 lb, not over	5 lb, not over	7 lb, not over	er	er	er	er_	er	er	er	er
A	2	OV6	t ov	t ov	t ov	t ov	t ov	t ov	tov	tov	t ov	t ov	t ov	t ov	t ov	t ov
Class Base		not	011,100	,по	, no	, по	, 110	, 110	, 110	.no	, 110	,110	, 110	, 110	, no	, no
	Clar Clar	iges	I Ib	2 Ib	3 Ib	4 Ib	5 Ib	7 Ib	IO Ib	15 Ib	20 Ib	25 Ib	30 Ib	35 Ib	to Ib	45 Ib
		Packages not over	Over I Ib, not over	Over	Over	Over	Over	Over	Over Io Ib, not over	Over 15 lb.not over	Over 20 lb, not over.	Over 25 lb, not over.	Over 30 th, not over	Over 35 lb, not over.	Over 40 lb, not over.	Over 45 lb, not over-
		Pa	ó	ó	0	ó	ó	ó	ó	õ	ó	ó	ó	ó	ó	.Ó

### **EXPRESS CLASSIFICATION.**

SECTION "A."—Advertising Matter, consisting of Printed, Engraved or Photographed Advertisements, on paper or cardboard (not under glass), and Almanacs, Signs and Cards, without glass, in frames or racks, may be charged for at the merchandise rate per 100 pounds for actual weight,

\*SECTION "B."-The following matter may be charged for at the merchandise rate per 100 pounds for actual weight, charges to be prepaid or guaranteed:

Auxiliary Newspapers, Patent Insides and other appliances used in place thereof, including' reading-matter plates, minimum 25c ents.

Packages of Clothing shipped to or by laundries, minimum 30 cents.

Catalogues and Prices Current, with prices extended, to and from dealers and their traveling salesmen, value limited to \$10, minimum 30 cents.

### †SECTION "D."—Rates on Printed Matter and Seeds and Bulbs, prepaid, for Manufacturers, Publishers and Dealers.

The following articles may be carried at 10 cents for each  $1\frac{1}{2}$  pounds or less, and for single packages exceeding  $1\frac{1}{2}$  pounds one cent for each additional two ounces or fraction thereof, unless the graduated rate is less. If the through rate exceeds \$8 50 per 100 pounds, no package weighing over four pounds, except single books, will be carried at these rates:

Almanacs.	Engravings.	Periodicals.
Blanks, printed (bound or in	Envelopes (address printed).	Photographs (not framed).
sheets).	Hand bills.	Plants,
Blotters and Blotting Pads.	Heliotype Work.	Posters.
Books, printed (bound or un	Insurance Policies (blank).	Prospectuses.
bound).	Labels.	Proof sheets.
Bulbs *.	Lithograph Views of Cities (mount-	Publications.
Calendars.	ed on cloth, with rollers).	Roots.
Cards, printed.	Lithographs.	Scions.
Catalogues.	Magazines.	Seeds †.
Circulars.	Maps	Sheet music.
Chromos.	Pamphlets.	Show Cards (nnmounted).
Chromo-Lithographs.	Paper for cash Registers (printed	Stereoscopic Views.
Cuttings.	on rolls or sheets).	

Any of the above-mentioned articles which represent advertising may be taken under Section A when it gives a lower rate.

The following-named articles are not included, and, whether enclosed with the above-named matter, or separately. will subject the shipment to merchandise tariff: Blank-books, Blank Cards, Cardboards, Blank Envelopes, Flexible or Paper Patterns, Letter Paper, Ornamental Paper, and Samples of Merchandise, including grain, cloth, medicine and sample cards.

Printed matter rates apply solely to articles enumerated, and only when shipped by manufacturers, publishers or dealers. The value of each package must be limited to ten dollars, be prepaid, and have the nature of the contents written, stamped or printed thereon, and be so packed that the description may be readily verified by examination.

‡SECTION "E,"-Packages of Merchandise (not including jewelry), Grocers' Samples, and Electrotype and Stereotype Plates for advertising cuts, value not exceeding ten dollars, may be forwarded at a rate of 1 cent per ounce; no charges less than 15 cents per package, charges prepaid.

\* When graduated or other rates quoted are less than these, they should be applied. When shipments are ordered returned, these rates apply.

† Packages of Bulbs or Seeds exceeding 40 ounces in weight, 4 cents per package less than rate of <sup>1</sup>/<sub>2</sub> cent per onnce, unless regular graduate is less.

<sup>‡</sup>When graduated or other rates quoted are less than these, they should be applied. When shipments are ordered returned, these rates apply.

### EXCEPTION SHEET.

### AGRICULTURAL IMPLEMENTS.

Classification Card quotes two classes of Agricultural Implements. Bulky implements will be subject to double merchandise rates. Others will be charged merchandise rates.

### The following are bulky :

Cleaners, Cotton-seed. Cradles, Grain, set up. Cultivators, set up. Distributors, Guano, set up. Distributors, Guano, set up. Drills, Grain, set up Dusters, Bran, set up. Evaporators, Fruit. Evaporators, Sugar. Fans, Wheat, Horsepowers, Railroad or Endless Chain. Hullers, Cotton-seed and Clover. Incubators, K. D., packed. Manure Spreaders, set up. Mills, Fan. Mills, Sugar, with trains. Mowing and Reaping Machines, Binders and Harvesters, whether combined or separate, set up. Planters, Corn and Cotton, set up. Plows, Gang and Sulky. Presses, Hay and Cotton, set up. Purifiers, Middlings. Rakes, Horse, set up. Wheelbarrows, Railroad, common carriers' convenience.

Such of these articles as can be carried by Express will be taken at double merchandise rates. Others will be carried at merchandise rates.

### CLASSIFICATION OF PERISHABLES, ETC., CARRIED AT LESS THAN MERCHANDISE RATES.

For the purpose of promoting local traffic between points on the lines of this company, and developing the production of the commodities herein quoted at the same, Agents are authorized to use rates to be found by using the following scale :

This scale or these rates are not authorized to be used on any business transferred to other express companies, nor on any business received from them.

Rates on this class of business to and from points reached by other express companies are known as "Through Rates," and will be furnished upon application to the General Auditor when necessary. Following classification is made :

### CLASS A .- To consist of merchandise.

CLASS B.-to consist of the following :

Asparagus,	Celery,
Dressed Poultry.	Coarse Furs,
Berries,	Eggs,
Butter.	Fish,
Cherries,	Game.

### CLASS C .- To consist of the following :

Beans,Peaches,Green Hides,Peas,Ice Cream,Plums,

Honey (in the comb), Trees and Shrubs (for planting), Oysters (except in shell).

Strained Honey, Turtles (in barrels), Lettuce (gross weight).

Ale,	Cantaloupes (in crates or barrels),
Apples,	Cucumbers,
Bananas,	Egg Plant,
Beer,	Grapes,
Beets,	Greens,
Cheese,	Green Corn,
Crackers,	Lemons,
Chestnuts,	Mineral and Spring Waters,
Cabbage,	Oranges,
Carrots,	Oysters (in shell),
Cocoanuts,	Okra,
Cider,	Pineapples.
Compressed Yeast,	Pomegranates,
FRESH MEATS See M	ileage Scale

,

CLASS D. - To consist of the following :

Potatoes, Pears, Parsnips, Pop, Radishes. Salt and Dry Fish, Sausage, Squashes (in crates), Sugar Cane, Soda Water, Tomatoes, Turnips.

When the Rate on		E AS FOLL HER CLASS		When the Rate on	CHARGE		
Merchandise is	Class B.	Class C.	Class D.	Merchandise is	Class B.	Class C.	Class D
<b>\$0.</b> 40	\$0.40	<b>\$0.</b> 40	\$0,40	\$3. 25	\$2.25	\$2.00	\$1.75
. 50	•45	•45	•40	3. 50	2.50	2. 25	2.00
. 60	• 50	. 50	.40	3.75	2,50	2.25	2.00
• 75	.65	.60	. 50	4.00	2.75	2.50	2. 25
.90	•75	.70	.60	4. 25	3.00	2.75	2.50
I.00	.80	.75	.60	4.50	3.00	2.75	2.50
I. 25	1.00	.90	. 70	4.75	3.00	2.75	2.50
1.50	1.25	1.15	.90	5.00	3.25	3.00	2.75
I. 75	1.50	1.25	1.00	5.25	3.25	3.00	2.75
2.00	1.50	1.25	1.15	5. 50	3.50	3.25	3.00
2. 25	1.75	1.50	1.25	5.75	3.75	3.50	3.25
2.50	2.00	1.75	1.40	6.00	4.00	3.75	3.50
2.75	2.00	1.75	1.50	6.50	4.00	3.75	3.50
3.00	2.25	2,00	1.75	The second second		and the second second	

The following Scale of Charges will apply as hereinbefore instructed :

Fresh fish requiring ice for preservation in transit may be carried between all points at net weight, with 25 per cent added when ice is used.

RATES ON FISH FROM MOREHEAD CITY AND NEW BERN.

(Rate per 100-pound box. Half boxes charge graduate rates).

0J	Rate	Υ.o	Rate	U,L	Rate.	<sup>T</sup> o	Rate	τ,	Rate
Aberdeen	\$1.80	Currie	\$1.50	Hobgood	\$1.25	Mount Holly	\$1.85	Saluda	\$2.00
Addie	2.10	2.10 Dabney	1.50	Hoffman	I.80	I. 80 Mount Olive	1.15	Sanford	1.65
Advance	I. 90	I. 90 Dallas	1.75	Hominy	2.00	Mount Tabor	I.50	Scotland Neck	I. I5
Ahoskie	I. 25	Dalton	I. 80	Hope Mills	1.55	Murphy	2.10	Seaboard	1.25
Albemarle	1.65	Davidson College	1.65	Hot Springs	1.90	Nantahala	2. 10	Selma	.70
Alexander	1.90	Dillsboro	2.10	House	1. 25	Nashville	I. I5	Shandon	1.70
Almond	2,10	Donnoha	1.65	Hub	I. 60	I. 60 Neals	1.25	Shelby	2, 00
Andrews	2.10	2. to Dudley	I. I5	Huntersville	1.65	1.65 Neuse	I.60	Shepherds	1.75
Apex	1.65	Dunn	I. 25	Iredell	1.75	Newells	1.65	Siler City	1.75
Ararat	I. 80	Durham	I.35	Iron	1.90	I.go New Hill	1.65	Siloam	I. 65
Arden	2.00	Earls	2.00	2.00 Ivanhoe	1.50	I. 50 New London	1.65	Sloan	1.75
Ashboro	1.60	1.60 Elkin	1.65	1.65 Jamestown	I.50	I. 50 Newton	1.65	Smithfield	1.25
Asheville	I.85	Ellenboro	2.00	Jamesville	1. 15	Norwood	1.65	Sophia	1.60
Atkinson	1.50	Elm City	1.15	Jerome	I. 15	Odessa	I.50	Southern Pines	I. 80
Aulander	1.25	Elmwood	1.65	Jonesboro	1.75	Old Fort	1.85	Spout Spring	1.75
Autryville	1.50	Elon College	1.50	Julian	1.75	Ore Hill	1.75	Spring Hope	1.15
Ayden	I. I5	Elrod	I.35	Kelford	I. 25	Osborne	I.80	Staley	1.75
Barnard	1.90	Enfield	1.15	Kenly	1. 15	Osgood	1.65	Stanley Creek	1.90
Battleboro	1.15	Everett	I. I5	Kernersville	I.55	Oxford	I.45	Statesville	1.65
Belew's Creek	1.80	Fair Bluff	1.35	Kerr	I.50	Palmyra	I. 25	Stedman	I. 50
Belmont	г. 65	I. 65    Faisons	I.15	1. 15    Keyser	I. 80	I.80   Parkersburg	I.50	I. So   Stems	1.45

### RELATION OF RAILROAD COMPANIES TO TARIFFS.

73
-
-
=
-
<b>BERN</b> —Continue
-
0
4.
<b>U</b>
1
1 A 1
~
<u>~</u>
ш.
-
NEW
-
LLI
_
2
_
0
and a
~
-
AND
~
CITY
67
-
0
-
-
_
-
MOREHEAD
-
1.1
-
~
-
0
=
2
-
-
-
0
_
66
FROM
Sec.
-
-
10
3
-
4
<b>UN FISH</b>
1.0
~
-
0
-
S
-
RATES
4
-
E C

To	Rate.	To	Rate.	To	Rate.	To	Rate.	To	Rate.
Benson	\$1.25	Payetteville	\$1.30	Kings	\$1.80	Parkton	\$1.35	Stokesdale	\$1.80
Bessemer City	1.65	Flat Rock	2.00	Kings Mountain	1.65	Parmele	1.25	Stoneville	1.85
Bethania	1.65	Fletcher	2.00	Kinston	.70	Pates	1.75	Stovalls	I.45
Bethel	1.15	Forest City	2.00	Kittrell	1.60	1.60 Patterson Springs	2.00	Summerfield	1.80
Biltmore	1.85	Forestville	I.60	LaGrange	.70	Paw Creek	1.85	Swannanoa	1.85
Black Creek	1.10	Four Oaks	I. 25	Lake Waccamaw	I. 35	Peachland	I.80	Swann's	1.75
Black Mountain	1.85	Franklinsville	1.85	Lattimore	2.00	Pelham	1.60	Sylva	2.10
Bladenboro	I.50	Franklinton	1.60	Laurel Hill	1.80	1.80 Pembroke	1.35	Tarboro	1. 15
Bogue	1.35	Fremont	I. IO	Laurinburg	I. 80	Pikeville	I. IO	Taylorsville	1.75
Bostic	2.00	Garland	I.50	Lemon Springs	I.80	Pilot Mountain	1.80	Thermal City	2.00
Bridgewater	1.70	Garner	1.15	Lenoir	I. 65	Pine Bluff	I.80	Thomasville	1.60
Brinkley	1.35	Gary's	1.25	Lewiston	I.80	Pine Hall.	1.85	Tillery	1.25
Brown's Summit	1.60	Gaston	1.60	Lexington	1.60	Pine Level	I. IO	Tomahawk	1.50
Bryson City	2, 10	Gastonia	1.65	Liberty	1.75	Pineville	I.65	Trinity	1.60
Buies	1.35	Gates	I. 25	L'ilesville	I.80	Pinnacle	1.80	Troutman	1.75
Bullock's	I.45	Germanton	1.80	Lincolnton	2.00	Pittsboro	1.65	Tryon	1.90
Burgaw	1.15	Gibson	I.80	Linwood	1.60	Pleasant Ridge	1.65	Tunis	1. 25
Burlington	I.45	Gibsonville	I.50	Littleton	1.60	Plotts	1.65	Turkey	1.15
Bushnell	2. 10	Glen Alpine	1.70	Louisburg	1.60	Plymouth	1.15	Union Mills	2,00
Caroleen	2,00	Glenwood	2.00	Lowell	1.65	Polkton	1.80	University	1.40
Cameron	I.80	Godwin	I.30	Lucama	I. 15	Porters	I.65	Vaughan	. 1.60
Canton	2,00	Gold Hill	1.65	Lumber Bridge	1.70	Price	I.'85	Waco	2.00
Cary	I. 25	Goldsboro	.70	Lumberton	1.75	Princeton	I. 10	Wade	1.30
Carthage	I. 75	Goldston	I.75	1.75    Lyons	I.45	I.45 Raleigh	I. 15	I. I5    Wadesboro	1.60

### 92

### N. C. CORPORATION COMMISSION.

torest 1.60	I.85	1.15	I.80	1.60	I. I5	I. 25	I.85	2,00	1.15	1.15	I. 15	I.35	2.10	1.65	1.15	I. I5	1.10	I. 15	I.60	I.60	2, 00				
Wake (Wake Forest .(P. O.)	Walkertown	Wallace	Walnut Cove	Warren Plains.	Warsaw	Washington	Waxhaw	Waynesville	Weldon,	Wharton	Whitakers	Whiteville	Whittier	Wilkesboro	Williamston	Wilmington	Wilson	Wilson's Mills_	Winston-Salem	Youngsville	Zirconia				
I. 80	1.60	1.70	1.60	1.35	1.65	1.75	1.75	1.60	1.65	1.15	1.65	1.80	1.65	1.15	1.15	1.65	1.50	1.15	1.65	1.35	1.65	1.60	I.65	2.00	1.60
1.60 Ramseur	Randleman	Red Springs	Reidsville	Rennert	Richfield	Richmond	Rich Square	Ridgeway	Roaring River	Robersonville	Rockford	Rockingham	Rockwell	Rocky Mount	Rocky Point	Ronda	Roseboro	Rose Hill	Rougemont	Rowland	Roxboro	Ruffin	Rural Hall	Rutherfordton	I. 80 Salisbury
1.60	1.60	1.85	1.15	1.65	1.75	1.80	1.25	1.70	1.90	I.80	I. 80	1.70	I.45	I. 60	I. 85	1.75	1.60	I. 50	1.65	I 80	1.75	1.65	I.35	1.60	I. 80
Macfarland	Масоп	Madison	Magnolia	Maiden	Manchester	Manly	Margarettsville	Marion	Marshall	Marshville	Matthews	Maxton	Mebane	Middleburg	Millboro	Milton	Mocksville	Montague	Moncure	Monroe	Mooresville	Morganton	Morrisville	Morven	I. 40 Mount Airy
1. 25	1.45	1.65	I.40	1.15	1.60	1.15	1.65	1.55	1.75	I. 25	I. IS	I. 80	1.65	I. 65	1.70	I.45	1.65	I.50	2.00	1.60	2,10	1.65	I. 75	I. 55	I.40
Goose Nest	Graham	Granite Falls	Greensboro	Greenville	Greystone	Grifton	Grover	Guilford College	Gulf	Gumberry	Halifax	Hamlet	Hardins	Harrisburg	Hasty	Haw River	Helena	Henderson	Hendersonville	Hester	Hewitt	Hickory	Hiddenite	High Point	Hillsboro
1.15	1.65	I. 85	1. 25	I.40	1.65	2.00	1.65	1.65	I. 50	1.15	1.60	1.65	1.75	1.15	2.00	1.65	1.15	1.65	1.65	I. 50	I. 60	1.65	I.50	2.00	I. 75
Castle Hayne	Catawba	Cedar Falls	Chadbourn	Chapel Hill,	Charlotte	Cherryville	China Grove	Claremont	Clarkton	Clayton	Clemmonsville	Cleveland	Climax	Clinton	Clyde	Concord	Coneto	Connelly's Springs	Conover	Councils	Creedmore	Croft	Cronly	Crouse	Cumnock

## RELATION OF RAILROAD COMPANIES TO TARIFFS.

93

FISH RATE FROM WASHINGTON, N. C.

(Rate per 100-pound box. Half boxes charged graduated rates.)

To	Rate.	To	Rate.	To	Rate.	To	Rate.	To	Rate.
Aberdeen	<b>\$1.</b> 50	Currie	\$1.25	Hobgood	\$0.50	Mount Holly	\$1.75	Sanford	\$1.25
Addie	2, 10	Dabney	I. 25	Hoffman	1.50	Mount Olive	I. 00	Scotland Neck	:65
Advance	I. 50	I. 50 Dallas	1.75	Hominy	2.00	Mount Tabor	I.40	Seaboard	o6 ·
Ahoskie	.50	.50 Dalton	1.75	Hope Mills	1.00	Murphy	2.10	Selma	o6 ·
Albemarle	I. 65	1.65 Davidson College	1.65	1.65 Hot Springs	1.90	I. 90 Nantahala	2.10	Shandon	1.25
Alexander'	1.90	Dillsboro	2. 10	House	.50	Nashville	.70	Shelby	2.00
Almond	2.10	2. I0 Donnoha	1.65	Hub	1.40	1.40 Neals	.50	Shepherds	1.75
Andrews'	2, 10	2. I0 Dudley	I. 00	1.00 Huntersville	1.65	1.65 Neuse	I.00	Siler City	1.50
Apex	1.25	1.25 Dunn	I.00	I. 00 Iredell	1.75	I. 75 Newells	I.50	Siloam	1.65
Ararat	1.75	1.75 Durham	1.25	Iron	1.75	1.75 New Hill	1.25	Sloan	1.75
Arden	.50	Earls	2.00	Ivanhoe	1. 25	I. 25 New London	1.65	Smithfield	o6·
Ashboro	I.50	I. 50 Elkin	1.65	Jamestown	1.50	I. 50 Newton	1.65	Sophia	1.50
Ash ~rille	1.85	1.85 Ellenboro	2.00	Jamesville	.50	.50 Norwood	1.65	Southern Pines	I.50
Atkinson	1.25	Elm City	.70	Jerome	.90	Odessa	I. 25	Spout Spring	1. 25
Aulander	.50	Elmwood	1.60	Jonesboro	1.25	1. 25 01d Fort	1.85	Springhope	.75
Autryville	1. 25	Elon College	1.50	Julian	1.50	Ore Hill	I. 50	Staley	1.50
Ayden	2.00	Elrod	I. IO	Kelford	1.00	J. 00 Osborn	1.50	Stanly Creek	1.75
Barnard	1.90	I. 90 Enfield	.75	Kenly	.90	Osgood	1.25	Statesville	1.60
Battleboro	.70	Everett	.50	Kernersville	I.50	Oxford	I. 25	Stedman	1.25
Belew's Creek	1.75	1.75   Fair Bluff	1.25	Kerr	1.25	Palmyra	• 50	Stems	1: 25
Belmont	I.65	1.65    Faisons	1.00	1.00    Keyser	1.50	I. 50    Parkersburg	1. 25	1. 25    Stokesdale	1.75

## 94

## N. C. CORPORATION COMMISSION.

Benson	1.00	I. 00   Fayetteville	I.00	I. 00    Kings	1.75	1.75    Parkton	I. IO	Stoneville	1.50
Bessemer City	I.50	Flat Rock	2.00	Kings Mountain	I.50	Pates	I.50	Stovall	1.25
Bethania	I.65	Fletcher	2.00	Kinston	.60	Patterson Springs	2.00	Summerfield	1.75
Bethel	.50	Forest City	2.00	Kittrell	I.00	Paw Creek	1.75	Swannanoa	1.86
Biltmore	I.85	Forestville	I.00	LaGrange	I, 00	Peachland	1.75	Swann's	1.25
Black Creek	. 75	Four Oaks	I. 00	Lake Waccamaw	1.25	Pelham	1.60	Sylva	2.10
Black Mountain	1.85	Franklinsville	1.65	L'attimore	2.00	Pembroke	1.50	Tarboro	.50
Bladenboro	1.60	Franklinton	I.00	Laurel Hill	I. 50	Pikeville	.75	Taylorsville	1.75
Bogue	1.25	Fremont	.75	Laurinburg	I. 50	Pilot Mountain	1.75	Thermal City	2.00
Bostic	2,00	Garland	1.25	Lemon Springs	I. 50	Pine Bluff	1.50	Thomasville	1.50
Bridgewater	I.70	Garner	I.00	I,enoir	1.65	Pine Hall	1.50	Tillery	.65
Brinkley	1.10	Gary's	.90	Lewiston	1.25	Pine Level	o6.	Tomahawk	1. 25
Brown's Summit	1.60	Gaston	I.00	Lexington	I. 50	Pineville	1.65	Trinity	1.50
Bryson City	2,10	Gastonia	1.65	Liberty	1.50	Pinnacle	1.75	Troutman	1.75
Buies	I. IO	Gates	.65	L'ilesville	1.60	Pittsboro	I.50	Tryon	1.90
Bullock	1.25	Germanton	1.75	L'incolnton	1.75	Pleasant Ridge	1.65	Tunis	.50
Burgaw	I. IO	Gibson	1.50	L,inwood	1.60	Plotts	1.65	Turkey	I.00
Burlington	1.45	Gibsonville	I.50	Littleton	I.00	Plymouth	.50	Union Mills	2.00
Bushnell	2. 10	Glen Alpine	1.70	Louisburg	I.50	Polkton .	1.75	University	1.50
Caroleen	2.00	Glenwood	2.00	Lowell	I. 65	Porters	1.65	Vaughan	1.00
Cameron	I.50	Godwin	I. 00	Lucama	06.	Price	1.50	Waco	2.00
Canton	I.00	Gold Hill.	I. 65	Lumber Bridge	1.25	Princeton	.90	Wade	I, 00
Cary	I.00	Goldsboro	.75	L,umberton	1.60	Raleigh	I.00	Wadesboro	1.60
Carthage	1.75	Goldston	I.50	Lyons	I. 25	Ramseur	1.65	Wake (Wake Forest P.O.)	I.00
Castle Hayne	I. IO	Goose Nest	.50	Macfarland	1.00	Randleman	1.50	Walkertown	1.50
Catawba	1.65	Graham	I.45	Macon	I.00	Red Springs	I. 25	Wallace	1.10
Cedar Falls	1.65	1.65 Granite Falls	1.65	1.65 Madison	1.50	I. 50 Reidsville	1.60	I.60 Walnut Cove	1.75

## RELATION OF RAILROAD COMPANIES TO TARIFFS.

95

FISH RATES FROM WASHINGTON, N. C-Continued.

\$1.00 I.00 1.75 2.00 .75 .70 .50 I. IO I. 00 2.00 . 25 2. IO 1.65 . 75 I. I5 I. 50 Rate Winston-Salem Warren Plains. Wilson's Mills\_ Waynesville\_\_\_\_ Williamston\_ Wilmington Waxhaw ..... Wilkesboro\_ <sup>2</sup> Youngsville Whitakers Whiteville Wilson .... Whittier ... Weldon \_ Warsaw Zirconia. 1.65 I.50 \$1. IO I.65 I.50 1.25 I,00 . 50 1.65 I. 65 .60 I. IO I. 65 I. 25 I. IO 1.65 I. IO Rate. 1.65 1.60 I. 65 2.00 1.60 2.00 Roaring River-Rutherfordton Robersonville **Rocky Mount** Rockingham. Rich Square-<sup>o</sup>L **Rocky Point** Rougemont Rural Hall -Ridgeway --Richmond-Richfield ... Rockwell\_\_ Rockford-Rose Hill. Rennert ... Roseboro. Rowland. Salisbury. Roxboro Ruffin ... Saluda-Ronda. \$1.00 Rate. 1.65 I.25 I.50 .90 I.70 1.90 1.75 1.75 1.50 1.15 I.00 1.65 I.50 1.50 1.25 1.25 I. 75 1.75 1.65 I. 25 1.60 I. 75 Margarettsville Manchester ---Lo Middleburg Mooresville Mount Airy Morganton. Morrisville. Marshville Mocksville Magnolia Matthews Montague Marshall. Millboro ... Morven ... Maiden ... Milton ----Moncure. Mon10e ... Manly .... Marion\_ Maxton Mebane \$1.60 I.50 Rate. .50 I.00 .70 I.50 I.50 00. 6. 1.50 1.65 1.50 I.50 1.45 1.65 1.00 I.00 I. 25 2. 10 1.65 1.75 I.50 1.25 Guilford College --Hendersonville To Greensboro. Harrisburg-Henderson -Greenville-High Point Greystone\_ Haw River Gumberry. Hiddenite. Hillsboro. Grifton --Grover --Hickory -Hardins. Halifax Hamlet\_ Helena -Hasty --Gulf ----Hewitt Hester 1.60 2.00 I.50 I.00 1.60 \$1. 25 I.50 Rate. 1.40 I.10 2.00 I. 65 I.65 1.15 1.60 I.50 2.00 I.65 .50 1.65 1.65 I.60 I. 25 I. 65 Connelly's Springs .... Clemmonsville To Cherryville ... China Grove Chadbourn. Chapel Hill. Charlotte .--Claremont. Creedmoor Clarkton --Cleveland Cumnock\_ Clayton -. Conetoe -Councils\_ Concord. Conover. Cronly -Climax \_ Crouse -Clinton. Clyde\_\_\_\_ Croft ...

#### N C. CORPORATION COMMISSION.

96

# Express Freight Classification.

#### RULES.

I. Graduated Rates apply to matter weighing less than 100 pounds when the rate is ur der \$2 00 (I) per 100 pounds and to matter weighing less (1) per too pounds and to matter weighing less than 50 pounds when the rate is \$2 oo (1) or more per 100 pounds EXAMPLE:—Between points where the rate per 100 pounds is \$1, 75 (H) a box weighing 73 pounds must be charged for at the graduated rate under \$1, 75 (H), which makes the proper charge on "over 70 to 75 pounds" \$150Packages exceeding 7 pounds. carried by more than one company, graduated for each company unless otherwise instructed

unless otherwise instructed

2. When the rate between any two points is not given in the graduated rates, use the next higher rate for making price, but do not charge more than for 100 pounds at the actual rate EXAM-PLE:—The correct charge for 75 pounds at 80 cents per 100 pounds would be 80 cents, and not \$1.00 according to the graduate on 75 pounds at \$1.00 if the rate exceeds \$20 oo (CC) per 100 pounds, charge pound rates, but never less than the \$20.00 (CC) graduated rate for same weight.

3. When the rate per 100 pounds is \$2 00 (I) or more, charge pound rates for 50 pounds or over; but the charge for less than 50 pounds in weight must not be greater than the charge for 50 pounds. If less than \$2.00 (I) per 100 pounds, charge graduated rates.

Two or more packages weighing each 20 pounds or over forwarded by one shipper at the same time to one consignee, may be charged for on the

time to one consignee, may be charged for on the aggregate weight as above. Packages weighing less than 20 pounds each, shipped as in the foregoing section, may be aggregated, provided they are estimated and charged for as weighing 20 pounds each. Actual weight only must be entered on the way-bill.

If articles of different classes are aggregated, the charge must be made at the rate applying to the highest class.

To properly carry out the above provisions in regard to aggregating the weights and charges on two or more packages sent by one shipper to one consignee, receiving clerks and wagon men are hereby instructed that in all cases when two or more articles are shipped at the same time to one address, to mark distinctly on each and every article the number receipted for and the hour of

All matter must be charged for at actual gross weight at the time of shipment, unless otherwise specially provided for. Estimated weights on shipments usually made with ice are only to be applied when ice is used. When no ice is used gross weights must be charged.

4. EXTRA RATE CHARGES.—On matter subject to extra rate, as one and one-half or double rate, find graduated rate according to tariff, and then add one-half, or double it, as required. EXAM-PLE:—If a package weighs 25 pounds rated at double rate, and the rate to destination is \$.oo (E) per 100 pounds, the charge for 20 to 25 pounds is 50 cents, double this-\$1.00 is the proper amount.

5. VALUATION CHARGES .- When the value of any merchandise shipment (C. O. D. or other-wise) exceeds \$50.00, the following additional charge must be made on value : (Charge for value whether insured or not).

When merchandise rate is \$1.00 or less per 100 pounds, 5 cents for each \$100 value or fraction thereof.

When merchandise rate exceeds \$1.00 and not more than \$3 00 per 100 pounds, 10 cents for each \$100 value or fraction thereof.

When merchandise rate exceeds \$3.00 and not more than \$8 00 per 100 pounds, 15 cents for each \$100 value or fraction thereof.

When merchandise rate exceeds \$8.00 per 10° pounds, 20 cents for each \$100 value or fraction thereof.

These rates must not be applied to shipments of money or bonds, being intended to apply only to packages or shipments of merchandise, jewelry and valuable papers.

The charges for valuation above given are to be made on the through rate whether carried by one or more companies, and in the latter case are one or more companies, and in the latter case are to be divided between the companies carrying on the same basis as said companies divide the transportation charges, except as noted below. 7. C. O. D. MATTER.—The letters "C. O. D." and amount to be collected must be plainly marked upon each article, with which a bill is

sent to be collected on delivery, and a similar en-try made upon the way-bill. If shipper requires collection of charges for return of money, the C. O. D envelope and package must be plainly marked "C. O. D. \$.... and return charges" and so way-billed.

Allow examination of C. O. D. matter only upon written authority of shipper endorsed by agent at shipping point. When such authority is endorsed on the transfer envelope, it shall also be accepted. Such endorsement not to be made until shippers sign an agreement releasing the company from all loss incident to such examination.

All orders to deliver C. O. D goods without col-lecting C O. D. must have the approval of the

lecting C O. D. must have the approval of the agent of the company at the shipping point. When C. O. D matter is, by order of shipper, through the agent at point of shipment, delivered without collecting, return the C. O. D. bill and envelope way-bill free. If C O. D matter is refused, or can not be de-livered, the shipper must be immediately notified, and if not disposed of within thirty days after such notice, it may be returned subject to charges of the shipper the subject to charges the subject to charges the subject be the wave both ways.

C. O. D. matter, and paid C. O. D.'s returned to shipper, must take same route and pass through the hands of same company or companies as when originally forwarded. C. O. D'S AND COLLECTIONS BETWEEN THE

C. O. D'S AND COLLECTIONS DELYNER THE UNITED STATES AND OTHER COUNTRIES.—Ship-pers desiring currency or coin different from that current where collection is to be made, must write their instructions plainly on the C. O. D. bill or collection.

8. Give a receipt of the prescribed form for all b. Give a feeting of the presentine for an information are an atter received without regard to the distance to be carried. Always ask shippers to declare the value, and when given insert it in the receipt mark it on the package and enter amount on the way-bill. If shippers refuse to state value, write or stamp on the receipt "Value asked and not

 $^{-7}$ 1given." When received at owner's risk, write or stamp on face of receipt "At owner's risk."

Receive stove and other fragile castings, firebrick and emery wheels at owner's risk only,

of the stand emery where s at owner's risk only, 9. Require prepayment or guarantee of charges for, and so way-bill, old valises, hand-bags, bundles of blankets see is, cuttings, shrubbery, plants, samples, medicines, and for all matter evidently not worth charges.

When matter is way-billed or transferred guaranteed, the guarantee covers the charges of all companies carrying to original point of destination, and is limited to 60 days. Therefore, agents receiving matter way billed "Guaranteed " must report to billing office within 60 days of date of way-bill any failure to collect charges on same.

10. Gunpowler, dynamite, kerosene, benzine, naphtha, gasoline, matches and all other explosive or dangerous inflammable oils, acids or materials must not be received for transportation, Men, women or children must not be received

for transportation

I. Fausy pullty, pet stock or dogs that have paid double merchandise rates to fairs and exhibitions, may be returned free if accompanied by a certificate from the secretary that they are being returned to the original owner.

## CLASSIFICATION.

EXPLANATIONS:--Special rules under each heading apply to all articles enumerated thereunder, Mase, stands for Single Merchandise Rate;  $\frac{1}{2}$  Mase for One half Merchandise Rate;  $\frac{1}{2}$  Mase for One and One-Half Merchandise Rate; D Mase for Double Merchandise rate;  $\frac{1}{2}$  Mase for Three Times Merchandise Rate, etc.; Special Rates or Scales of Special Rates In the absence of Special Rates on Special Rate matter use Single Merchandise Rates; 0. R for Owner's Risk; 0. R. B. for Owner's Risk of Breakage; K. D for Knocked Down: Minimum for Minimum charge on a single shipment - i. e, no single charge less than the one specified

All articles not enumerated below, or not analogous to those enumerated, are to be charged for at Merchandise Rates.

Α	RATE.	the second s	RATE.
Acids, dangerous, refuse, see Rule 10.		they cannot be loaded in cars they	
Advertising Matter, see Section A.		are to be placed on deck. When they	
Agricultural Implements, bulky	D. Mdse.	exceed 38 feet in length hey must	
Plows, ordinary stirring and break-		be accepted only by special agree-	
ing	Mdse.	ment, and when destined to offices	
Ale, see Scale of Rates.		of other companies must not be ac-	
Animals, see Section A and Section D.		cepted without their permission.	
Abimals. Receive them only at O. R		Metallic Folding Boats, securely pack.	D 111
of injury, death or escape, taking a		ed Row Boats and Canoes including pad-	D. Mdse.
release as provided for Live Stock		dles and equipment, minimum \$2.00	+ + Mdaa
Feed and utensils must be provi-		Shells and all Racing Crafts, includ-	4 t Mdse.
ded by shippers. They must be		ing Outriggers, minimum \$4 00	8 t Mdse,
boxed or caged. Enter the number		Boats (except metallic folding boats),	o t muser
of animals in each box or cage on		when securely and completely box-	
way-bill. Charges must be pre paid or guaranteed. See Rule 11_		ed, so that freight of all descriptions	
Alligators, live	Mdse.	and weight can be loaded on top	3 t Mdse.
Cats	muse.	Books, printed bound or unbound, see	
Deer		Section D.	
Dogs, in boxes at actual weight, or		Book Cases, same as Furniture.	
securely chained, at 100 lbs. each.		Bread, pound rates, minimum 25 cts.	Mdse,
Ferrets		Buggies, see Vehicles.	
Guinea Pigs		Bulbs, see Section D.	Malan
Opossums		Burial Cases Burros, see Live Stock	Mdse.
Pet Animals		Butter, see General Specials.	
Pabhita			
Rabbits )	D 171	· · · · · · · · · · · · · · · · · · ·	
Antlers	D. Mdse.	C	N
	D. Mdse.	C	N
AntlersB	D. Mdse.		•
Antlers	D. Mdse.	C Calendars, see Section D.	
AntlersB Beef Fat, see General Specials. Deer, see Scale of Rates. Beer Tonic, see Scale of Rates.		C Calendars, see Section D. Calves, see Live Stock. Calves, dressed, see General Specials Cameras—Photograph, securely boxed	Mdse.
AntlersB Beef Fat, see General Specials. Deer, see Scale of Rates. Beer Tonic, see Scale of Rates. Bees, in stands, O. R		C Calendars, see Section D. Calves, see Live Stock. Calves, dressed, see General Specials Cameras—Photograph, securely boxed Cameras—Photograph, in light carry	
AntlersB Beef Fat, see General Specials. Deer, see Scale of Rates. Beer Tonic, see Scale of Rates. Bees, in stands, O. R Benzine, refuse, see Rule 10.		C Calendars, see Section D. Calves, see Live Stock. Calves, dressed. see General Specials Cameras—Photograph, securely boxed Cameras—Photograph, in light carry ing cases.	Mdse. D. Mdse.
AntlersB Beef Fat, see General Specials. Deer, see Scale of Rates. Beer, in stands, O. R. Benzine, refuse, see Rule 10. Bicycles Ordinary, see Vehicles.		C Calendars, see Section D. Calves, see Live Stock. Calves, dressed see General Specials Cameras—Photograph, securely boxed Cameras—Photograph, in light carry ing cases. Canoes, see Boats.	
AntlersB Beef Fat, see General Specials. Deer, see Scale of Rates. Bees, in stands, O. R Benzine, refuse, see Rule 10. Bicycles Ordinary, see Vehicles. Bicycles Raitroad, taken apart, see		C Calendars, see Section D. Calves, see Live Stock. Calves, dressed. see General Specials Cameras—Photograph, securely boxed Cameras—Photograph, in light carry ing cases	
AntlersB Beef Fat, see General Specials. Deer, see Scale of Rates. Beer Tonic, see Scale of Rates. Benzine, refuse, see Rule 10. Bicycles Ordinary, see Vehicles. Bicycles-Railroad, taken apart, see Vehicles.		C Calendars, see Section D. Calves, see Live Stock. Calves, dressed. see General Specials Cameras—Photograph, securely boxed Cameras—Photograph, in light carry ing cases. Canoes, see Boats. Cards, printed, see Section D. Carriages see Vehicles.	
AntlersB Beef Fat, see General Specials. Deer, see Scale of Rates. Bees, in stands, O. R Benzine, refuse, see Rule 10. Bicycles Ordinary, see Vehicles. Bicycles—Railroad, taken apart, see Vehicles.— Bicycles—Safety, K. D and crated see		C Calendars, see Section D. Calves, see Live Stock. Calves, dressed. see General Specials Cameras—Photograph, securely boxed Cameras—Photograph, in light carry ing cases	
AntlersB Beef Fat, see General Specials. Deer, see Scale of Rates. Beer Tonic, see Scale of Rates. Benzine, refuse, see Rule 10. Bicycles Ordinary, see Vehicles. Bicycles-Railroad, taken apart, see Vehicles. Bicycles-Safety, K. D and crated see Vehicles.		C Calendars, see Section D. Calves, see Live Stock. Calves, dressed. see General Specials Cameras—Photograph, securely boxed Cameras—Photograph, in light carry ing cases. Canoes, see Boats. Cards, printed, see Section D. Carriages see Vehicles. Castings Fragile. receive only at O. R. B. see Rule 8.	
AntlersB Reef Fat, see General Specials. Deer, see Scale of Rates. Bees, in stands, O. R Benzine, refuse, see Rule 10. Bicycles Ordinary, see Vehicles. Bicycles—Dailroad, taken apart, see Vehicles. Bicycles—Safety, K. D and crated see Vehicles. Bicycle Wheels, see Vehicles.		C Calendars, see Section D. Calves, see Live Stock. Calves, dressed. see General Specials Cameras—Photograph, securely boxed Cameras—Photograph, in light carry ing cases	
AntlersB Reef Fat, see General Specials. Deer, see Scale of Rates. Bees, in stands, O. R Berz, in stands, O. R Bicycles Ordinary, see Vehicles. Bicycles—Caliroad, taken apart, see Vehicles. Bicycles—Safety, K. D and crated see Vehicles. Bicycle Wheels, see Vehicles. Bicycle Wheels, see Vehicles.		C Calendars, see Section D. Calves, see Live Stock. Calves, dressed, see General Specials Cameras—Photograph, securely boxed Cameras—Photograph, in light carry ing cases	
Antlers		C Calendars, see Section D. Calves, see Live Stock. Calves, dressed. see General Specials Cameras—Photograph, securely boxed Cameras—Photograph, in light carry ing cases Cards, printed. see Section D. Carriages see Vehicles. Castings Fragile. receive only at O. R. B, see Rule 8. Catalogues, see section D Catalogues, see section D Catalogues and Prices Current with prices extended to or from dealers and their traveling salesmen Value	
Antlers		C Calendars, see Section D. Calves, see Live Stock. Calves, dressed. see General Specials Cameras—Photograph, in light carry ing cases. Cards, printed, see Section D. Carriages see Vehicles. Castings Fragile. receive only at O. K. B. see Rule 8. Catalogues, see Section D Catalogues, see Section D Catalogues and Prices Current with prices extended to or from dealers and their traveling salesmen Value limited to \$10 oo, see Section B.	
Antlers		C Calendars, see Section D. Calves, see Live Stock. Calves, sterested. see General Specials Cameras—Photograph, securely boxed Cameras—Photograph, in light carry ing cases. Candes, see Boats. Cards, printed, see Section D. Carriages see Vehicles. Castings Fragile. receive only at O. K. B, see Rule 8. Catalogues, see Section D Catalogues, and Prices Current with prices extended to or from dealers and their traveling salesmen Value limited to \$100, see Section B. Cats.	
Antlers	1½ Mdse.	C Calendars, see Section D. Calves, see Live Stock. Calves, dressed. see General Specials Cameras—Photograph, securely boxed Cameras—Photograph, in light carry ing cases. Cards, printed, see Section D. Carriages see Vehicles. Castings Fragile. receive only at O. R. B., see Rule 8. Catalogues, see Section D Catalogues, see Section D Catalogues, see Section D Catalogues and Prices Current with prices extended to or from dealers and their traveling salesmen Value limited to \$10 00, see Section B. Cale, see Animals Celery, see General Specials.	
Antlers		C Calendars, see Section D. Calves, see Live Stock. Calves, dressed. see General Specials Cameras—Photograph, securely boxed Cameras—Photograph, in light carry ing cases. Canoes, see Boats. Cards, printed, see Section D. Carriages see Vehicles. Castings Fragile. receive only at O. K. B. see Rule 8. Catalogues, see section D Catalogues, see section D. Catalogues, see Section D. Catalogues and Prices Current with prices extended to or from dealers and their traveling salesmen Value limited to \$10 oo, see Section B. Cats, see Animals Celery, see General Specials. Chairs, see Furniture.	
Antlers	1½ Mdse.	C Calendars, see Section D. Calves, see Live Stock. Calves, dressed. see General Specials Cameras—Photograph, securely boxed Cameras—Photograph, in light carry ing cases. Canoes, see Boats. Cards, printed, see Section D. Carriages see Vehicles. Castings Fragile. receive only at O. K. B. see Rule 8. Catalogues, see section D Catalogues, see section D. Catalogues, see Section D. Catalogues and Prices Current with prices extended to or from dealers and their traveling salesmen Value limited to \$10 oo, see Section B. Cats, see Animals Celery, see General Specials. Chairs, see Furniture.	
Antlers	1½ Mdse.	C Calendars, see Section D. Calves, see Live Stock. Calves, dressed. see General Specials Cameras—Photograph, in light carry ing cases	
Antlers	1½ Mdse.	C Calendars, see Section D. Calves, see Live Stock. Calves, dressed. see General Specials Cameras—Photograph, securely boxed Cameras—Photograph, in light carry ing cases. Cards, printed. see Section D. Carriages see Vehicles. Castings Fragile. receive only at O. R. B, see Rule 8. Catalogues, see Section D Catalogues, and Prices Current with prices extended to or from dealers and their traveling salesmen Value limited to \$10 oo, see Section B. Cats, see Animals Celery, see General Specials. Chestnuts, J see General Specials. Children, refuse. See Rule 10.	
Antlers	1½ Mdse.	C Calendars, see Section D. Calves, see Live Stock. Calves, dressed. see General Specials Cameras—Photograph, in light carry ing cases	
Antlers	1½ Mdse.	C Calendars, see Section D. Calves, see Live Stock. Calves, dressed. see General Specials Cameras—Photograph, securely boxed Cameras—Photograph, in light carry ing cases	

RATE.

Mdse.

Mdse.

Mdse.

D. Mdse.

Cider, see Scale of Rates.

Cigar B xes, empty \_\_\_\_\_

Circulars, see Section B.

Clams, in shells, see General Specials. Clothing, packages of, to or from Laundries; see Section B

Colts, see Live Stock.

Corn, cooked, sample cans of, see Section B

Corpses double the lowest first-class passenger fare, but never 'ess than  $\$_{5,00}$  for any distance, except that those of children under tz years of age may be carried at single adult passenger fare, but never less than  $\$_2$  so. When carried by two or more companies the charges shall be prorated on the basis of the local merchandise rates, provided that the charge for each company shall not be less than  $\$_{3,00}$  for an adult or  $\$_2$  oo for a child under iz years. Charges must be prepaid or guaranteed. Corpses must be placed in such coffins or cases as will prevent the escape of offensive odors A certificate of physician or health officer stating cause of death and that it was not from infectious or contagious disease, must be attached to the way bill and duplicate pasted on top of case

Cows, see Llve Stock. Crabs, see General Specials, Crabs, deviled or cooked\_\_\_\_\_\_ Crayon Portraits, see Pictures, Cuttings, see Section D.

D

Deer, see Animals. Desks—School, see Furniture. Desks—Office, same as Furniture. Dogs, see Animals.

Doll Carriages and Doll Chairs, of small value Dressed Poultry, see General Specials,

Dress Forms \_\_\_\_\_\_ Dynamite, refuse, see Rule 10.

E

Eggs, see General Specials. Emery Wheels, see Rule 8 ... Mdse. Empties, O. R, returned by the com pany that carried them when full. Unless otherwise provided for, they must be called for and delivered by owners, and charges must be prepaid. Empties not enumerated are to be charged for in accordance with size and weight of analogous empties When carried by two or more companies between common points, charges to be divided equally, delivering company to have the odd cent. Empties that have not been shipped full by express, charge merchandise rates Free. Bags and Sacks for news companies. Beer Empties\_ Free. Berry-Stands or Crates ..... 10c. Each. 5c. Each. Bread Baskets or Boxes\_\_\_\_\_ Butter Tubs (and all butter empties except refrigerators) ..... 5c. Each. Butter Refrigerators\_\_\_\_\_ 15c. Each, Cans, in boxes or kegs, and oil cans in jackets. Cans, for Alcohol, Fish, Oils and Var-10c. Each. nishes. They may deliver to reguular patrons 15c. Each. Clothing Baskets for clothing houses and merchant tailors\_\_\_\_\_ 25c. Each.

Coops	IOC.	Each
Crates and Kennels, pet animal or		
dog. minimum 50 cents	1/2	Mdse
Demijohns, in boxes or kegs	10C.	Each
Egg Cases	5C.	Each
Fruit Empties	100	Each
Gas Cylinders, minimum 15 cents		Mdse
Homing Pigeon Baskets, minimum 50	10	
cents each for each company carry		
		Mdse
ing Ice Cream Freezers, minimum 15c	1/2	Mdse
lars		Each
Jars Jugs, in boxes or kegs		Each
Kumyss Boxes		Each
Liquor Kegs		Each
Meat Boxes may be returned, subject		
to charges on delivery, by agree-		
ment with owners	250.	Each
Mi k Cans	-3-1	Free.
Mineral Water Cases		Free
Oyster Empties		Free
Oyster Empties, new, sent to be filled		
and returned by express-Tubs or		
Pails	50	Each.
Pails Other New Oyster Empties	100	Each.
Pony Refrigerators, for fruit	250	Each
Soda Fountains minimum 15c	1/	Mdse
Soda Water Cases	12	Free.
Engravings, see Pictures, also Sec. D.		Tice.
Envelopes, address printed, see Sec. D.		
Explosives, refuse,		
F		
Feathers, closely compressed and baled		Mdse.
Feathers not closely compressed and		

baled Feathers, not closely compressed and	Mdse.
baled	D. Mdse.
Ferrets, see Animals.	
Firearms, O. R.	
Guns or Rifles, trussed or boxed, or	
taken apart and packed in sole	
leather or canvas cases	Mdse.
When not so packed Pistols or Revolvers securely packed	3 t Mdse.
Pistols or Revolvers securely packed	Mdse.
Fire Brick, see Rule 8 Fish Fresh, smoked or dried, see	Mdse.
General Specials.	
Fish-Live. When carried by more	
than one company, rates on "Pack-	
ages each 7 lbs. or less," do not ap-	
ply	Mdse.
Fruit, see General Specials.	
Furniture O. R. B.	
Boxed or crated	Mdse ·
Not boxed or crated	D. Mdse
Burlapped except chairs, from man-	
ufacturers only	Mdse.
Chairs, boxed or crated	Mdse.
Chairs, not boxed or crated and not	
otherwise specified Chairs, Barber, burlapped, boxed or	D Mdse.
chairs, barber, buriapped, boxed or	Mdse.
crated Chairs, Dentists', boxed or crated,	muse.
not exceeding \$75 in value	Mdse.
Chairs, Dentists', boxed or crated,	
exceeding \$75 in value Chairs, Iron Frame or Folding	D. Mdse.
Chairs, Iron Frame or Folding	
Opera Letter File Cases, boxed or crated	Md-e
Letter File Cases, boxed or crated	Mdse.
Piano Stools, not boxed or crated Piano Stools, not boxed or crated	D. Mdse.
School Desks	D. Mdse.
School Desks Furs-Coarse, including undressed	muse.
skins, see General Specials.	
Furs-Dressed	Mdse.

C

Game, see General Specials, Gasoline, refuse, see Rule 10 ---

### N. C. CORPORATION COMMISSION.

Goat

F

т

RATE.

General Specials, at pound rates, and )	RATE.
unless otherwise provided for, at gross weight; no charge less than 35 cents, unless graduate under	
gross weight: no charge less than	
as cents unless graduate under	
35 cents, unless graduate under General Specials, or Merchandise Rate is less. Two or more pack-	
General Specials, of Merchandise	
Rate is less. I wo or more pack-	
ages from the same shipper at the	
ages from the same shipper at the same time to the same consignee may be aggregated and charged	
may be aggregated and charged for as one prepayment of charges	
for as one prepayment of charges	
from or to parties found guilty of understating the contents or net weight of packages carried at es-	
understating the contents or not	
understating the contents of net	
weight of packages carried at es-	
timated weights.	
Beef Fat	
Butter * Calves, dressed Celery Cheese Chestnuts	
Calves, dressed	
Celery	
Celery Cheese	
Cheese	
Chestnuts	
Clams, in shells Crabs, live. Crab Meat, raw (not including dev- iled or cooked crabs)	
Crabs, live	
Crab Meat, raw (not including dev-	
iled or cooked crabs)	
Fags	
Eggs Fish*, fresh, smoked or dried	
Fish*, iresh, shloked of diled	
Funt, risk, sincked of understed Furs, coarse, including undressed skins of any kind Game*, between December 1 and March 31, no allowance for ice will be made	
Furs, coarse, including undressed	
skins of any kind	
Game*, between December 1 and	
March at no allowance for ice l	
Match 31, no anowance for ice will be made Hides, green Lard Nost* freeh or oursed	
will be made	
Hides, green	
Lard	
Lobsters* Meat*, fresh or cured Oleo Butter Oleo Oil	<ul> <li>Special.</li> </ul>
Meat * fresh or cured	
Oleo Butter	
Oleo Oil	
Oysters in bulk, 10 lbs., per gallon. except when sold by count, 100	
except when sold by count, 100	
and 100 culis at 4 lbs Oysters, in shell	
Oysters, in shell	
Ovsters canned	
Deulters & drossed between Decem	
rounity", diessed between Decem-	
ber ist and March 31st no allow-	
ance for ice will be made	
Poultry *, dressed between Decem- ber rst and March 31st no allow- ance for ice will be made Rabbits, dead	
ber 1st and March 31st no allow- ance for ice will be made Rabbits, dead Sausage *, fresh or cured	
Sausage *, fresh or cured	
Sausage *, fresh or cured	
Sausage*, fresh or cured	
Sausage *, fresh or cured Shrubs †, for setting, when boxed or baled and strawed; prepaid or guaranteed	
Sausage *, fresh or cured Shrubs i, for setting, when boxed or baled and strawed; prepaid or guaranteed Skins, undressed	
Sausage *, fresh or cured Shrubs i, for setting, when boxed or baled and strawed; prepaid or guaranteed Skins, undressed	
Sausage *, fresh or cured Shrubs i, for setting, when boxed or baled and strawed; prepaid or guaranteed Skins, undressed	
Sausage*, fresh or cured	
Sausage *, fresh or cured Shrubs †, for setting, when boxed or baled and strawed; prepaid or guaranteed Skins, undressed Teres †, for setting, when boxed or baled and strawed; prepaid or guaranteed	
Sausage *, fresh or cured Shrubs †, for setting, when boxed or baled and strawed; prepaid or guaranteed Skins, undressed Teres †, for setting, when boxed or baled and strawed; prepaid or guaranteed	
Sausage *, fresh or cured Shrubs †, for setting, when boxed or baled and strawed; prepaid or guaranteed Skins, undressed Terrapin Trees †, for setting, when boxed or baled and strawed; prepaid or guaranteed Turtles, live	
Sausage *, fresh or cured Shrubs †, for setting, when boxed or baled and strawed; prepaid or guaranteed Skins, undressed Terrapin Trees †, for setting, when boxed or baled and strawed; prepaid or guaranteed Turtles, live	
Sausage *, fresh or cured Shrubs †, for setting, when boxed or baled and strawed; prepaid or guaranteed Skins, undressed Terrapin Trees †, for setting, when boxed or baled and strawed; prepaid or guaranteed Turtles, live	
Sausage *, fresh or cured Shrubs †, for setting, when boxed or baled and strawed; prepaid or guaranteed Skins, undressed Terrapin Trees †, for setting, when boxed or baled and strawed; prepaid or guaranteed Turtles, live	
Sausage *, fresh or cured Shrubs †, for setting, when boxed or baled and strawed; prepaid or guaranteed Skins, undressed Terrapin Trees †, for setting, when boxed or baled and strawed; prepaid or guaranteed Turtles, live	
Sausage*, fresh or cured Shrubs f, for setting, when boxed or baled and strawed; prepaid or guaranteed Skins, undressed Terest, for setting, when boxed or baled and strawed; prepaid or guaranteed Turtles, live Vegetables When ice is used for preservation, add 25 per ceut to net weight, un- less actual gross weight is less at time of chinment *	
Sausage*, fresh or cured Shrubs f, for setting, when boxed or baled and strawed; prepaid or guaranteed Skins, undressed Terest, for setting, when boxed or baled and strawed; prepaid or guaranteed Turtles, live Vegetables When ice is used for preservation, add 25 per ceut to net weight, un- less actual gross weight is less at time of chinment *	
Sausage*, fresh or cured Shrubs f, for setting, when boxed or baled and strawed; prepaid or guaranteed Skins, undressed Terest, for setting, when boxed or baled and strawed; prepaid or guaranteed Turtles, live Vegetables When ice is used for preservation, add 25 per ceut to net weight, un- less actual gross weight is less at time of chinment *	
Sausage*, fresh or cured Shrubs f, for setting, when boxed or baled and strawed; prepaid or guaranteed Skins, undressed Terest, for setting, when boxed or baled and strawed; prepaid or guaranteed Turtles, live Vegetables When ice is used for preservation, add 25 per ceut to net weight, un- less actual gross weight is less at time of chinment *	
Sausage*, fresh or cured Shusage*, fresh or cured Shusage*, for setting, when boxed or guaranteed Terrapin Treest, for setting, when boxed or baled and strawed; prepaid or guaranteed Turtles, live When ice is used for preservation, add 25 per ceut to net weight, un- less actual gross weight is less at time of shipment * Shrubs and Treest, for setting.when boxed, or baled and strawed, pre- paid or guaranteed, between points where no General Special	
Sausage*, fresh or cured Shusage*, fresh or cured Shusage*, for setting, when boxed or guaranteed Terrapin Treest, for setting, when boxed or baled and strawed; prepaid or guaranteed Turtles, live When ice is used for preservation, add 25 per ceut to net weight, un- less actual gross weight is less at time of shipment * Shrubs and Treest, for setting.when boxed, or baled and strawed, pre- paid or guaranteed, between points where no General Special	
Sausage*, fresh or cured Shrubs f, for setting, when boxed or baled and strawed; prepaid or guaranteed Terrapin Treest, for setting, when boxed or baled and strawed; prepaid or guaranteed Vegetables Vegetables When ice is used for preservation, add 25 per ceut to net weight, un- less actual gross weight is less at time of shipment * Shrubs and Treest, for setting, when boxed, or baled and strawed, pre- paid or guaranteed, between points where no General Special is in force, may be t ken at 20 per	
Sausage *, fresh or cured	
Sausage *, fresh or cured	
Sausage*, fresh or cured	
Sausage*, fresh or cured	
Sausage*, fresh or cured	
Sausage*, fresh or cured	
Sausage *, fresh or cured	
Sausage *, fresh or cured	. D. Mdse,
Sausage *, fresh or cured	D. Mdse.
Sausage *, fresh or cured	D. Mdse. D. Mdse. D. Mdse.
Sausage*, fresh or cured	D. Mdse. D. Mdse. D. Mdse.
Sausage*, fresh or cured	D. Mdse. D. Mdse. D. Mdse. D. Mdse.
Sausage*, fresh or cured	D. Mdse, D. Mdse, D. Mdse, D. Mdse Mdse
Sausage*, fresh or cured	D. Mdse, D. Mdse, D. Mdse, D. Mdse

Goats, see Live Stock.	
Guinea Pigs, see Animals.	
Guns, see Firearms.	
Gunpowder, refuse, see Rule 10.	
н	
Hand Bags-old see Rule o	

RATE.

Hand Bags-old, see Rule 9.	
Hand Bills, see Section D.	
Heliotype Work, see Section D.	
Hides-Green, see General Specials.	
Hobby Horses	D. Mdse.
Hogs, see Live Stock	Di mabe.
Honey, O. R., refuse unless properly	
packed	Mdse
Horses, see Live Stock.	made.
Inflammables, refuse, see Rule 10. Instruments, O. R	
Instruments, O. K	

inflammables, refuse, see Rule 10.		
instruments, O. R		
Musical Instruments, encased in		
wooden boxes in addition to their		
own cases		Mdse.
Musical Instruments, not so boxed,		
not otherwise specified	31	Mdse.
Pianos, boxed, minimum \$5.00 for		
each company carrying		Mdse.
Pianos, not boxed, minimum \$5.00	0.1	autor.
for each company carrying	11/ 1	Mdse.
Organs boxed		Mdse.
Organs, not boxed, for music dealers		Mdse.
Organs, not boxed, for other than	-	arusc.
music dealers	.1/	Mdse.
Surveyors' Instruments, except Tri-	1 72 .	muse.
pods, must be refused unless boxed		
Surveyors' Instruments, euclosed in		
single box or case		Mdse.
Surveyors' Instruments, strapped so	311	muse.
that they can not move in their		
own box or case, and covered with		
one or more additional boxes with		
broper posting between		
proper packing between	1211	Mdse.
Chronometers, must be refused un- less boxed		
	311	Mdse.
Thermometers, must be refused un-		
less boxed or securely packed.	11- 11	
Value not exceeding \$5 00 each		Mdse.
Value exceeding \$5 00 each		Mdse.
Tripods	1	Mdse.
nsurance Policies, blank, see Sec. D.		

J

Jewelry, sealed or unsealed, gradu-ated rates \_\_\_\_\_

ĸ

Kerosene, refuse, see Rule 10.

Labels, see Section D Lard, see General Specials. Laundries, packages of clothing, ship-ped to or by, see Section B. Letter File Cases, see Furniture. Lithographed Views of Cities, mount-ed on cloth, with rollers, see Sec. D. Lithographic Stones, O. R., must be boxed or crated Liduids, in glass, demijohns or earth-enware, O. R. Refuse when en closed in paper or paper boxes or otherwise improperly packed Lithographs, see Fictures, also Sec. D. Live Stock. Receive only at O. R of death, injury or escape must be required to sign a contract on the form furnished by the com-pany, releasing the express as well Lard, see General Specials. pany, releasing the express as welt as all transportation companies, whose lines may be used, from any and all liability for loss or damage.

D. Mdse.

Mdse.

Mdse.

#### EXPRESS FREIGHT CLASSIFICATION.

	RATE.
Live Stock-Continued.	10.00
Feed and utensils must be provided	
by shippers. Charges must be pre-	
paid or guaranteed. Horses must	
not be taken unless authorized by	
superintendents.	
	Mdse.
Burros, crated Burros, not crated, not exceeding 500	
pounds in weight and \$100 in value,	
minimum \$5 for each company car-	
rving	11/2 Mdse.
Calves, crated	Mdse.
Colts, see Ponies.	
Cows, not crated, estimate single ani-	
mat at 1,000 pounds	D. Mdse.
Contra 1	Mdse.
Hogs (Clated	mase.
Horses, estimate single animal at	
1,000 pounds, minimum \$25 for each	
company carrying in absence of an	
agreement to divide the through	
rate	3 t Mdse.
rate Horses, car-loads of ten horses, esti-	
mated at 10,000 pounds, and 1,000	
pounds more for each additional	
horse	Mdse.
Ponies or Colts, not exceeding 500	
pounds in weight and \$100 in value,	
minimum \$10 for each company car-	
rying in absence of an agreement	
to divide the through rate-	
When not crated	$1\frac{1}{2}$ Mdse.
When crated	Mdse.
A Pony, Colt or Horse weighing over	
500 pounds net, will be classified	
same as a horse.	a shares
Sheep, crated	Mdse.
Lobsters, see General Specials.	
M	
Magazines, see Section D.	
Maps, see Section D.	
Marble and Slate, manufactured, must	
be boxed or crated, O, R	Mdse.
Matches, refuse, see Rule 10.	
Mattresses	Mdse.
Meat, sample cans of, from packing	
houses, see Section B.	
Meat-Fresh or Cured, see General	
Specials	
Men, refuse, see Rule 10.	

Mineral Water. Mirrors, see Glass.

#### N

Naphtha, refuse, see Rule 10. Negatives, see Photographic Dry Plates. Newspapers, charge according to local agreements.

Newspapers, auxiliary, see Section B.

#### 0

Oars, crated	Mdse
Oars not crated	D. Mdse
Oleo Butter, See General Specials.	
Oleo Oil,	
Oils, explosive or inflammable, refuse,	
see Rule 10.	
Opera Chairs, see Furniture.	
Opossums, see Animals.	
Organs, see Instruments.	
Oysters, see General Specials.	
Oyster Posters and Oyster Signs, not	
exceeding 20 pounds in weight, from	
oyster dealers	Free.

#### Ρ

Paintings, see Pictures. Pamphlets, see Section D. Paper for Cash Registers, see Section D. Patent Insides, see Section D.

			RATE
Peanut Roasters			Mdse.
Periodicals, see Sec			
Photographs not fra	med see Section D.		
Photographic Dry			
tives, O. R. B			Mdse
Pianos, see Instrum	ients.		
Piano Stools, see Fi			
Pictures, O. R., mus	arked 'Pictures,"		
toll Pointings	" etc. Shippers		
must invariably	declare value, and		
it must be enter	ed on the receipt.		
Chromos	When the de-)		
Crayon Portraits	clared value of		
Engravings	the shipment		Mdse.
Lithographs	is \$50 or less.		
Machine or Sten-	<u>}</u>		
cil Paintings	When the de-)		
Oil Paintings	Clared value of	n	Mdse.
Pictures	the snipment	<i>D</i> .	muse.
Water Colors Pigeons-Live, in co	J exceeds \$50 J		
Pigeons-Live, in c	pops for market or		
shooting tourn			
injury, death or			
Coops and conten	ts must not weigh		Main
over 150 pounds PigeonsLive, shi	ned by Homing		Mdse,
Pigeon Clubs	R of injury death		
or escape in hear	R of injury, death vy flat-topped bas-		
kets with sufficie	nt food and water		
	at lood and water		Mdse.
Pistols, see Firearm			and doct
Plants-Live, boxed			
they can be loaded	with other freight		
without damage	; prepaid or guar-		
anteed			Mdse.
Plants, when not se	boxed or crated ;		
prepaid or guaran	iteed	D.	Mdse.
Plants, also see Sec			
Plows, see Agricult			
Ponies, see Live Sto	DCK.		
Pop, see Scale of R			
Posters, see Section Poultry dressed, see	Ceneral Specials		
Poultry-Live, O. R			
or escape. Food	and utensils must		
	ippers. Coops and		
contents must n	ot weigh over 150		
pounds.	0 0 -		
Poultry, for marke	t		Mdse.
Poultry, for marke Poultry, other tha	n for market; re-		
leased same as L	ive Stock ; charges		
must be prepaid o	of fowls in each		
ter the number	of towls in each		
coop on the way-l	on See Rule II.	D.	Mdse.
Prices Current, see			
Produce, see Genera			
Prospectuses, see Se Proof Sheets, see S	ection D		
Publications, see Se	ction D		
a associations, see of	curon D.		
	0		

#### Y

Quail-Live, in coops for market or shooting tournaments, O. R. of death, injury or escape. Coops and contents must not weigh over 150 pounds \_\_\_\_\_

#### R

Rabbits-Dead, see General Specials. Rabbits-Live, see Animals. Reading Matter Plates, see Section B. Revolvers, see Firearms. Rifles, see Firearms. Roots, see Section D.

#### S

Sausage-Fresh or Cured, see General Specials. School Desks, see Furniture. Scions, see Section D. Seeds, see Section D.

101

Mdse.

### N C. CORPORATION COMMISSION.

	RATE.	1
Sewing Machines, racked or boxed	Mdse.	Vehi
Sewing Machines, not racked or		Bic
boxed, O R	11/2 Mdse.	1 1
Sheep, see Live Stock.	-//8	t
Sheet Music, see Section D.		r
Show Cards, unmounted, see Section D		d
Show Cases, see Glass.		Bu
Sh'ubs, see General Specials.		Bu
Signs, see Glass, also see Section A.		c
Skins-Dressed	Mdse	Ch
Skins-Undressed, see General Spe-		Ca
cials.		Ca
Slate, see Marble.		C
Sleighs, see Vehicles.		Ca
Soap, samples of, given away for ad-		8
vertising purposes, see Section B.		Cu
Soda Founts "charged"	Mdse.	0
Soda Water, see Scale of Rates.	made.	Ste
Spring Water, see Scale of Rates.		Sle
Statuary, O. R, must be boxed or		Sle
crated	D. Mdse.	0
Stereoscopic Views, see Section D.		Su
Sulkies, see Vehicles		Su
Surveyors' Instruments, see Instru-		C
ments.		Tr
Т		Tri
Termania Timo and Conseral Cassiala		c
Terrapin-Live, see General Specials. Thermometers see Instruments.		Ve
		Ve
Tricycles, see Vehicles		
Tripods, see Instruments.		
Trees, see General Specials.		Wate
Turtles-Live, see General Specials.	Mdse	Won
Typewriting Machines, securely boxed	Muse	won
Typewriting Machines, when in their		
cases only, or not securely boxed,	D Mdaa	6. 1979
0. R	D. Mdse.	Yeas
V		im
Valises, see Rule 9.		uat
Vegetables, see General Specials.		of
Vehicles-		age
Bicycles, ordinary	D. Mdse.	be
Bicycles, railroad, taken apart	Mdse.	par
Bicycles, safety, K. D and boxed or		eac
crated	Mdse.	uat

	RATE.
Vehicles -	
Bicycle Wheels, same as the machine	
to which they belong except that	
the small wheel of the "Ordina-	
ry" May be taken at merchan-	
dise rate when boxed or crated.	
Buggies, K D and boxed or crated_	11/2 Mdse.
Buggies not K. D. and boxed or	
crated	3t Mdse.
Children's Carriages	D Mdse.
Carriages, K. D. and boxed or crated	11/2 Mdse.
Carriages, not K D and boxed and	
crated	3t Mdse.
Carriage or Buggy Poles, with sin-	
gle-trees securely attached	Mdse.
Cutters, with Thills detached boxed	
or crated	11/2 Mdse.
Sleighs, K D and boxed or crated	11/2 Mdse.
Sleighs, not K D nor boxed or crated	3 t Mdse.
Sleighs, with Thills detached, boxed	
or crated	11/2 Mdse.
Sulkies, K. D and boxed or crated	11/2 Mdse.
Sulkies, not K D and boxed or	
crated	3 t Mdse.
Tricycles, K, D. and boxed or crated	Mdse.
Tricycles, not K D. and boxed or	D 343.
crated	D Mdse.
craved Velocipedes Velocipedes—Children's	D Mdse.
velocipedes-Children's	Mdse.
w	

Watches, see Jewelry. Women, refuse, see Rule 10.

Y

Yeast, Compressed, pound rates, minimum charge, 35 cents. unless graduate is less. Cases containing 50 bs. of Yeast may be rated at 66 bs Packages weighing 1½ lbs. or less may be taken over the lines of one company for 15 cents and ½ cent for each additional ounce, unless graduate or pound rate minimum is less

Special.

# DECISIONS

### AND

# ADJUSTMENT OF COMPLAINTS

## STATE OF NORTH CAROLINA ON THE RELATION OF THE NORTH CAR-OLINA CORPORATION COMMISSION.

vs.

#### SEABOARD AIR LINE.

On September 5, the Commission issued Circular No. 9, and amended by Circular No. 10, promulgating rates of freight on cotton seed and cotton-seed hulls, applicable to all railroads, as follows:

RATES OF FREIGHT ON COTTON SEED AND COTTON-SEED HULLS.

On and after the 15th day of September, 1899, the maximum freight rates on cotton seed and cotton-seed hulls on all railroads in this State will be as follows:

Miles.	C. L.	L. C. L., Packed.	Miles.	C. L.	L. C. L, Packed.
· 5	Per Ton. \$0,60	Per Ton. \$0.75	100	Per Ton. \$1.25	Per Ton. \$1.56¼
10	• 70	.871/2	110	1.30	1.621/2
15 <b></b> _	.80	1.00	120	1.30	1.621/2
20	.80	1.00	130	1.35	1.683/4
25	.90	1.121/2	140	1.35	1.683/4
30	.90	1. 121/2	150	1.40	1.75
35	• 95	1.183/4	160	1.40	1.75
<b>4</b> 0	. •95	1.183/4	170	1.45	1.814
<b>4</b> 5	I. 00	1.25	180	1.45	1.811/4
50	1.00	1.25	190	1.50	1.871/2
55	1.05	1.311/4	200	1.50	1.871/2
60	1.10	1.311/4	210	1.55	1.9334
65	1.10	1.37½	220	1.55	1.9334
70	1.15	I. 37½	230	1.60	2.00
75	1.15	1.433/4	240	1.60	2,00
80	1.15	1.433/4	250	1.65	2.061/4
85	1.20	1.50	260	1.65	2,061/4
90	I. 20	I 50	270	1.70	2. 12/2
95	1.25	1. 561/4			

The roads comprising the Seaboard Air Line System, to-wit: The Seaboard and Roanoke Railroad Company, The Raleigh and Gaston Railroad Company, The Durham and Northern Railroad Company, Raleigh and Augusta Air-Line Railroad Company, Carolina Central Railroad Company, Pittsboro Railroad Company, Palmetto Railroad Company, Louisburg Railroad Company, Roanoke and Tar River Railroad Company, in applying the above tariff and all other tariffs shall conform to Rule 1 of the Rules Governing the Transportation of Freight, as follows:

"All connecting railroads which are under the management and control by lease, ownership or otherwise, of one and the same company, shall for purposes of transportation, in applying this tariff, be considered as constituting but one and the same road, and the rates shall be computed as upon parts of one and the same road."

That is, upon a continuous mileage basis.

The roads comprising the Atlantic Coast Line System, to-wit: The Wilmington and Weldon Railroad Company and its branches, Petersburg Railroad Company, Wilmington, Columbia and Augusta Railroad Company, Norfolk and Carolina Railroad Company and the Cheraw and Darlington Railroad Company, shall likewise conform to Rule I in applying the above tariff and all other tariffs.

The various roads and branches of roads comprising the Southern Railway system in North Carolina shall, in applying this tariff and all other tariffs, conform to said Rule I of the Rules Governing the Transportation of Freight.

To this order the Seaboard Air Line filed exceptions, contending that the roads comprising the Seaboard Air Line are not under the management of one and the same company, but are separate and distinct companies, under different charters, and simply associated together for certain purposes, each preserving its own organization.

The Commission overruled the exceptions and defendants appealed to Superior Court. Case pending.

### C. P. AYCOCK

vs.

#### NORFOLK & SOUTHERN RAILROAD COMPANY.

Complaint of overcharge-overcharge refunded by defendant, and case closed.

#### THE WILSON LUMBER COMPANY

#### vs.

#### THE CAROLINA AND NORTH WESTERN RAILWAY COMPANY.

Complaint in this case alleged as follows:

"We have contracts with men to furnish them a certain lot of lumber each week. We are away behind on these contracts, and they are threatening to

.

make us pay damages. The railroad people fail to furnish us cars for the shipment of this lumber, and we are suffering great loss and inconvenience thereby."

Complainant filed a number of letters from customers who had contracted for lumber, complaining of loss and damage on account of the failure of complainants to furnish the lumber contracted for.

Answer was filed through G. W. F. Harper, President of defendant company, admitting frequent failures to promptly handle the lumber offered for shipment, but that such failure was due to deficient equipment and the lack of funds to buy same.

The case was set for hearing on January 3, 1900. On day of hearing a communication was received from plaintiff withdrawing complaint for the present, because of the change of management or ownership of the Carolina and Northwestern Railroad, and a promise of sufficient cars in the future for the handling of all business offered.

Permission to withdraw granted. Case closed.

#### WM. L. LATTA

#### vs.

#### ATLANTIC COAST LINE RAILROAD COMPANY.

Claim for damages on account of lost freight. Claim paid by defendant. Case closed.

NORFOLK AND WESTERN RAILROAD COMPANY.

To

#### THE COMMISSION.

Application was filed by petitioner requesting authority to abolish the agency at Price Station, and make same a flag and prepay station.

Petitioners were requested to post a notice at the station to the effect that application would be made to the Commission to close the agency, etc., and at the end of thirty days to file with the Commission a certified copy of notice so posted.

At a session of the Commission March 1, 1900, this case was called for hearing, and it appearing that a counter petition had been signed by the citizens of Price protesting against the abandonment of the agency, the Commission, after careful investigation and consideration, was of the opinion that the revenue derived from business done at Price Station justified the continuance of an agency, and it was ordered that the application be denied.

#### CITIZENS OF CHERRYVILLE

#### vs.

#### CAROLINA CENTRAL RAILROAD COMPANY.

The petitioners in this case asked the Comimssion to require the defendant company to erect a suitable passenger building at Cherryville, a station on the line of defendant's road.

Petition was answered through V. E. McBee, General Superintendent of defendant company's road, expressing a willingness to comply with the request of petitioners.

At a session of the Commission April 14, 1900, it appearing that passenger accommodations satisfactory to petitioners had been furnished, and no further action being necessary, case was closed.

#### WM. E. WORTH

#### vs.

#### SOUTHERN EXPRESS COMPANY.

Complaint of excessive express freight rate on ice. New schedule of rates put in effect as follows: From 1 to 50 miles, 25 cents per 100 fbs. From 51 to 100 miles, 30 cents per 100 fbs. From 101 to 150 miles, 40 cents per 100 fbs. From 151 to 200 miles, 45 cents per 100 fbs. From 201 to 250 miles, 50 cents per 100 fbs.

FAILURE TO OBSERVE RULE REGARDING THE BULLETING OF ARRIVAL OF TRAINS.

Complaint having been made to the Commission that Rule 13 of the rules governing the transportation of passengers, was not being observed by the agents of the various railroad companies, under date of April 18, 1900, an order was issued to the officers of the companies calling attention to the rule, with the request that new instructions be given for a strict compliance with the order.

Rule 13 reads as follows:

"It shall be the duty of each railroad company to bulletin at every telegraph station along its line, and other stations if possible, ten minutes in advance of the schedule time of arrival of its trains, whether such train is on time, and if behind its schedule time to state, as near as can be approximated, the time of its arrival. The bulletin board shall be placed in a conspicuous place at the ticket-office, and all notices thereon of arrival and departure of trains shall be erased immediately after the departure of trains."

#### CITIZENS OF WHITTIER

#### vs.

#### SOUTHERN RAILWAY COMPANY.

This was a petition from the citizens of Whittier, asking that defendant be required to build a new depot at said station, or make such additions and repairs to the old one as would make it respectable, and furnish such conveniences as would meet the demands of the public.

Petitioners alleged that the business done at the place was such as to justify the company in the expense that would be necessary to erect a new building. Petitioners alleged further that the present building was a small rough one. with one very small waiting room, in which all races had to congregate while waiting for trains.

A. B. Andrews, First Vice-President of the Company, in answering the complaint, advised the Commission that the relief asked for by the petitioners would be granted, and that instructions had been given for the remodeling of the station according to the standard stations—that is, with freight room, 20 x 30 feet; office room, 8 x 22 feet; and two waiting rooms, each 10 x 12 feet.

It appearing that this would be satisfactory to the petitioners, and no further relief being demanded, the case was closed.

#### CITIZENS OF BUSHNELL

#### vs.

#### SOUTHERN RAILWAY COMPANY.

Petitioners alleged insufficient depot and side-track accommodations at Bushnell, a station on line of defendant's road.

Complaint was considered by the Commission.

Defendant agreed to give the relief asked, and an order was issued to that effect.

#### CITIZENS OF CANTON

#### vs.

#### SOUTHERN RAILWAY COMPANY.

The citizens of Canton filed a petition before the Commission, asking that defendant be required to furnish Canton station with a larger and better depot. The petition alleged that Canton was a heavy shipping point, being the outlet to the railroad for the entire upper Pigeon Valley, stretching to a distance of fifteen miles south of Canton, and embracing one of the best agricultural, lumber, fruit-growing and stock-raising sections of North Carolina. That there were five stores at Canton, which do a large volume of business, the owners of which alleging that the accommodations for shipping are entirely inadequate, in that the present depot is entirely too small for the amount of business done at said station; the freight rooms are too small, and the waiting rooms for passengers are insufficient, inconvenient and inadequate.

The complaint was served, and answer thereto filed by A. B. Andrews, First Vice-President of defendant company, stating that the company was willing to grant the relief asked for by the petitioners, and that a new station building had been ordered to be erected, the dimensions being as iollows: Two waiting rooms, each ten by fourteen feet; an office room eight by twenty feet, with bay window, and wareroom twenty by twenty-eight feet.

At a session of the Commission, April 27, 1900, the case was called for hearing, and it appearing that the defendant had given the relief asked for by petitioners, and that no further action was required, the case was closed.

#### CITIZENS OF CANTON, WAYNESVILLE, AND OTHERS,

#### vs.

### WESTERN UNION TELEGRAPH COMPANY AND SOUTHERN RAILWAY COMPANY.

During the month of May complaints were filed by petitioners and others along the line of the Southern Railway, alleging that the business community was suffering great inconvenience and damage on account of the failure of defendants to receive, forward and deliver telegraphic messages promptly, and the forwarding and delivery of shipments of freight to and from various points on the line of Western North Carolina Railroad. These complaints were served on defendants, and answers were received, alleging that many of the employees had quit work without notice to defendants, but that the places were being filled as rapidly as possible with other employees, and that they were doing everything possible to have the proper service given to their patrons.

At a session of the Commission May 24, 1900, it appearing that the cause of complaint had been remedied, and the relief asked for granted, no further action being required, the case was closed.

## ATLANTIC COAST LINE To THE COMMISSION.

This was an application on the part of the Atlantic Coast Line Railroad Company to be allowed to abandon Stewart's, a flag station on the Bennettsville branch of said railroad, and to open a station at Cameron's, one-half mile distant.

#### COMPLAINTS AND DECISIONS

At a session of the Commission, May 24, it appearing that petitioner had posted a notice for thirty days that application would be made to the Commission for the abandonment of this station, and it further appearing that no objections had been made to the abandonment, ad that no one would be seriously inconvenienced by same, and that the community would be better served by the new station being opened, application was granted.

## MOUNT AIRY FURNITURE COMPANY

#### vs.

#### SOUTHERN RAILWAY COMPANY.

This complaint was filed by the Mount Airy Furniture Company, manufacturers of furniture at Mount Airy, N. C., alleging that they were and had been caused great inconvenience and suffered considerable loss on account of the failure of defendant company to furnish furniture cars for the shipping of carloads of furniture.

This complaint was served on defendant company with request that the relief asked be granted.

At a session of the Commission, September 5, a letter was read from the complainants, stating that defendant was furnishing a sufficient number of cars for the moving of their furniture, and that no further redress was asked.

#### CITIZENS OF HILLSBORO

vs.

#### SOUTHERN EXPRESS COMPANY.

This was a petition from the citizens of Hillsboro, asking that he defendant be required to establish an express office in a more convenient part of the town, as the present express office was at the railroad station, about one mile distant from the town, thus causing a great inconvenience to patrons of the Express Company.

Defendant answered petition, expressing a willingness to grant the relief asked.

At a session of the Commission, September 5, it appearing that the relief asked for had been granted, the case was closed.

### N. C. CORPORATION COMMISSION.

#### CITIZENS OF MACKEY'S FERRY

vs.

#### NORFOLK AND SOUTHERN RAILROAD COMPANY.

This was an application for depot accommodation's at Mackey's Ferry, a station on the line of the Norfolk and Southern Railroad.

Defendant answered that no complaint had been made to any official of the road for any greater facilities for the handling of freight or for the convenience of passengers at Mackey's Ferry by any one, and that the business received at the place was not sufficient to justify more room or conveniences than now provided.

Upon further investigation defendant agreed to erect a suitable station building. An order was issued to that effect, and the case closed.

## ATLANTIC COAST LINE To

#### THE COMMISSION.

This was a petition asking permission to move the flag station from Bowdens, to a point one-half mile north thereof, at which point it was acsired to establish a regular agency, with telegraph facilities, etc.

It appearing to the Commission that the community would be best subserved by the change, it was ordered that the petition be granted.

#### EDWARDS & BROUGHTON

vs.

#### SEABOARD AIR LINE ET. AL.

This was a complaint alleging an undue increase in the freight rate on printing paper for books and newspapers from 28 cents per 100 pounds to 67 cents per 100 pounds, from Baltimore to Raleigh. The increased rate being caused by the change in classification of paper, printing in rolls or bundles, 8ct. from 6th class to class 2—complainants asked that the old classification be restored.

Answering the complaint, defendants say that the new classification provides on printing paper in crates or boxes, 2d class. Printing paper in rolls or bundles C. L. class A, same L. C. L. 6th class. Paper in bundles partially protected by boards or strips, to be charged at the rating applying on paper in crates—alleging that the change in classification had been made because it was found that high grade book paper, and in some cases stationery, was being shipped (not by complainant), in so-called bundles protected by boards or strips, and falsely classified as "Printing paper in bundles." Alleging that said classification was uniform throughout the entire Southern States.

At a session of the Commission on January 3, 1900, this cause came on for hearing, when testimony of witnesses was taken.

Argument of counsel heard.

After due consideration the Commission decided that the subject-matter of complainants as far as inter-State shipments was concerned was not within the jurisdiction of this Commission, but was of the opinion that the change desired in classification was unreasonable, and it was therefore ordered that the classification on paper be amended to read as follows:

Writing paper and book paper for blank books, whether in boxes, crates or bundles, with or without wooden frames, 2d class.

Printing paper for books, pamphlets or newspapers, and blotting paper, whether in rolls or bundles, with or without wooden frames, C. L., A. Same, L. C. L., 6th.

#### ATLANTIC COAST LINE

### THE COMMISSION.

Application filed asking permission to move the flag station from Yolande, N. C., to a point about one mile north thereof to Roseland, on the Chadbourn branch of Atlantic Coast Line. A petition was also filed by the citizens of Roseland and Yolande asking that the request be granted.

At a session of the Commission May 24, 1900, it appearing that there was no objection to the request of petitioner, consent was granted.

#### DOUGLASS

vs.

### ATLANTIC AND NORTH CAROLINA RAILROAD COMPANY.

Claim for damage to the amount of \$51.50 for loss of baggage.

Complaint served on defendant and answer filed stating that claim had been paid, and satisfaction given to complainant.

Closed.

To

### N. C CORPORATION COMMISSION.

#### COMMISSIONERS OF IREDELL COUNTY

vs.

#### SOUTHERN RAILWAY COMPANY.

Complaint of the condition of railroad crossing on the public road which crosses the Mocksville and Mooresville branch.

This matter was taken up with defendant company, and answer filed, stating the crossings had been put in good condition. Closed.

#### CITIZENS OF EURE

vs.

#### ATLANTIC COAST LINE RAILROAD COMPANY.

The citizens of Eure filed a petition asking that defendant company be required to erect at Eure, a freight warehouse and passenger waiting rooms.

Petitioners alleged that the business furnished would amply justify the expense of better facilities and conveniences, both for freight and passengers.

Complaint was served and answer filed through G. M. Serpell, General Superintendent, alleging that the business from Eure was less than \$200 per month. and not sufficient to justify the expense of a new station building. That the company had made arrangements with one of the merchants of Eure to furnish a warehouse and office accommodations.

The Commission after careful consideration and investigation was of the opinion that the business done at Eure would justify defendant in granting the relief asked for by petitioners, and it was so ordered.

#### MANCHESTER DEPOT.

It appearing to the Commission that the station accommodations for passengers at Manchester on the Atlantic and Yadkin division of the Atlantic Coast Line Railroad were inadequate, a communication was addressed to the General Manager of this company requesting that better facilities be given, to which a reply was given that a new station building would be erected without delay.

### VIRGINIA B. MATTHEWS

### THE CORFORATION COMMISSION, CAROLINA CENTRAL RAILROAD et al.

#### Supreme Court.

DOUGLAS, J. This is a proceeding originated before the Corporation Commission in the exercise of its statutory duty to regulate freight rates. It was appealed by the defendants to the Superior Court, and thence to this Court. On the 27th day of April, 1899, the plaintiff commission issued an order providing that "on and after the 15th day of May, 1899, the maximum freight rates on fertilizers on all roads in this State will be as follows [specifying the rates per ton for different distances]: On less than car-load sigments, rates may be made 20 per cent higher than above." This order is headed, "C. L., Ten (10) Tons, Minimum." This, we presume, means that the minimum car load shall be taken as 10 tons, and this seems the bone of contention. The defendants filed the following exceptions before the commission, all of which were overruled: "The said railroad companies except to the order of the North Carolina Corporation Commission, circular No. 1: First. Because the said reduction in the minimum car-load weight is directly antagonistic to the effort being made generally to reduce expenses through the furnishing of equipment of larger capacity, and involves an increase in the cost of transportation. Second. Because the said rates are not in themselves reasonable or just, but the same are unreasonably low, would fail to yield a just and reasonable revenue for the service, and these defendants would thereby be deprived of the equal protection of the laws, contrary to the Constitution of the United States, Art. 14, sec. 1, and without due process of law would be deprived of their property, contrary to the Constitution of the United States, Art. 14, sec. 1. Third. Because the figures established for the tons, minimum, were unreasonably low, even when applied or car-loads of fifteen tons minimum, were protested against before the North Carolina Railroad Commission, and only accepted by the carriers after the fifteen tons minimum in basis was made a part of the tariff, and then in sc far as the carriers composing the Seaboard Air Line System are concerned, with the understanding that they would be given a trial for the session of 1898-'99 only. Fourth. Because circular No. 1 makes no exceptions in favor of weaker lines, whose earnings are at a low rate per mile, which lines are unable to exist at the low rate thus sought to be instituted. Fifth. Because such rates unjustly reduce the revenues of lines formerly allowed a percentage of rate above the stronger or standard lines, thus resulting in an unfair reduction, greater in the case of one line than another." At the hearing on appeal before the Superior Court, the defendants abandoned all contentions that the rate was unreasonable. This practically disposes of all exceptions but the first.

It is true that the defendants in the Superior Court introduced, among other evidence, the original charters of the Raleigh and Gaston Railroad Company and the Seaboard and Roanoke Railroad Company, and contended that the provisions of those charters, passed prior to the adoption of the Constitution of 1868, exempted those roads from the operation of any order of the Corporation Commission reducing passenger or freight rates below the maximum charges allowed in said acts. Whatever merit there may be in this contention is not now properly before us, as it was not included in the defendants' exception to the

#### N. C. CORPORATION COMMISSION.


order of the commission. Being a personal exemption, depending upon a private statute, it does not come within the judicial cognizance of the Court, and must be specifically pleaded in bar. Not having been so pleaded, it must be deemed waived, at least, as far as the present case is concerned. What might have been the effect of such a plea is not before us, but its efficiency may well be questioned, in view of chapter 68, of the Private Laws of 1899. Cheraw and S. R. Co. v. Commissioners of Anson, 88 N. C., 519, 522; Keokuk and W. R. Co. v. Missouri, 152 U. S., 301, 317, 14 Sup. Ct., 592, 33 L. Ed., 450.

The contentions of the defendants were ably presented, but do not seem to us to touch the real point at issue. They are best recited in the words of the defendants' brier, as follows: "The defendants contend that the said commission possesses no powers in regard to regulating freight charges except such as are conferred on it by this act, and that a diligent search of Lis act does not disclose a section or clause conferring such power, and that the circular prescribing that the minimum car-load should be ten tons is ultra vires—an arbitrary and unwarranted invasion of the rights of the defendants to conduct and manage their own manner of conducting their business; such right being secured to them by this charter contract with the State. If the commission has the power to order what number of tons shall be a minimum car-load, then it has the same power to order what number of tons shall be a maximum car-load. It is conceded that the commission, except as to the R. and G. R. R. Co., and S. and R. R. R. Co., under the acts creating it, has the right to order what rates the defendants shall have for fertilizers in car-load lots, provided their rates be reasonable. This is a very different power from the one attempted to be asserted in this case. One allows the railroads to build and equip their roads in a manner that they deem likely to prove both useful and profitable. The other, if conceded, is the power to destroy. If the commission has the power to order that ten tons shall be a minimum car-load, then it has the power to order that one tone shall be. The concession that the commission has the power to order the building of a suitable depot at a certain station is a different power from ordering what dimension such depot shall be. As well concede that the commission denote the weight of rail to be used; whether it shall be iron or steel; whether the locomotive shall be swift or slow, and how swift and how slow; whether the trains shall be heavy or light, and how heavy and how lightin a word, that the Corporation Commission is the sole judge of both what is useful or profitable in the operations of railroads in North Carolina." This contention seems based upon an entire misunderstanding of the action of the commission. It assumes that, when the commission ordered that 10 tons should constitute a minimum car-load, it intended to regulate the actual amount that should be carried in any one car at any one time. Nothing could have been much further from its intention. Its order evidently had no relation to the carriage of the reight itself, but simply to the rate of compensation to be charged therefor. Translated into plain English, it means that the published rates are based upon individual shipments of 10 tons, or over, and that when less than 10 tons are shipped the carrier may charge 20 per cent more than the standard rates. The term "minimum car-load" is clearly a misnomer, perhaps derived from former conditions that have ceased to bear any relation to each other. It is common knowledge that an actual car-load (that is, a car filled with one shipment), can be more cheaply and conveniently transported than

### 1126

one containing several shipments consigned to different persons, and perhaps at different stations. There is less handling, and less risk of mistake or loss. We presume that originally an actual car-load fixed the car-load rate, but when cars became larger, and their capacity greater than the average wholesale shipment, it was deemed just and proper to fix upon an arbitrary car-load as the standard of rates, in order to prevent what would otherwise amount to a large average increase. The term "car-load rates," having acquired a settled meaning by long and general use, was probably retained purely as a matter of convenience. Whatever may have been its origin, its meaning now is purely arbitrary, and well calculated to mislead, as it seems to have done in the present case; and yet the term seems to be universally used by railroad men, as well as by different railroad commissions.

As, therefore, the commission has simply said, in effect, that the specified rates shall apply to all shipments of 10 tons, or over, without any attempt whatsoever to regulate the actual mode of transportation, the only remaining question is as to the power of the commission to fix rates. That such rates are reasonable is admitted by the defendants. That, being reasonable, they were within the authority of the commission, aside from any alleged exemptions by charter, can not be questioned in view of the provisions of the statutes and our recent decisions. Laws 1891, c. 320; Laws 1897, c. 206; Laws 1899, c. 164; Atlantic Exp. Co. v. Wilmington and W. R. Co., 111 N. C., 463, 16 S. E., 393; Leavell v. Telegraph Co., 116 N. C., 211, 220, 21 S. E. 391; Caldwell v. Wilson, 121 N. C., 425, 472, 28 S. E. 554; Abbott v. Beddingfield, 125 N. C., 250, 34 S. E., 412; In re Railroad Com'r Cases, 116 U. S., 307, 6 Sup. Ct., 334, 349, 349, 388, 391, 1191, 29 L. Ed., 636; Reagan v. Trust Co., 154 U. S., 362, 394, 14 Sup. Ct., 1047, 38 L. Ed., 1014. The judgment of the Court below is affirmed. Affirmed.



#### COMPLAINTS AND DECISIONS.

#### CITIZENS OF LINCOLNTON

#### vs.

### WESTERN UNION TELEGRAPH COMPANY.

This was a petition from the citizens, complaining of the inconvenience, expense and annoyance caused by the location of the express and telegraph offices at Lincolnton, and asking that the defendants be required to locate same at a convenient place in the town, and alleging further as follows:

"1. Both said offices are now maintained at and in connection with the Seaboard Air Line Railway office, one-half mile from the business portion of the town; the said railway office does at this point an extensive freight and passenger business, and the maintenance of the said express and telegraph offices in connection with and in same office produces considerable confusion and delays, which are unavoidable in a busy office in which the help is hardworked.

"2. Under the rules of the telegraph company the said office declines to receive messages for transmission over the telephone lines from the business portion of the town, except in those cases in which the messages are sent collect, thereby requiring parties to incur expense in sending the messages to the office; and delays in sending and receiving messages.

"3. By reason of the location of said express office, considerable delays result in notifying patrons when packages are there for them, and considerable and unnecessary expense to parties in sending for such packages, and in sending packages to said office for transmission.

"4. That, as petitioners are reliably informed and believe the receipts of both the said Express Company and the said Telegraph Company at this point are amply sufficient to warrant them in maintaining a separate office, and that in the business part of the town; in addition to the business of the town proper, the said Express and Telegraph Companies do the work for seven cotton mills, in and immediately around said town, besides various other business concerns."

This petition and complaint was served on defendants, with request for answer.

Answering for defendant, the Western Union Telegraph Company, J. B. Tree, General Superintendent, replied:

"It is a mistake to suppose that the telegraph business at Lincolnton will justify the telegraph company in building a line from the depot to the business center of the town and to establish an independent office as requested in the petition. The telegraph receipts at the place are only \$46 per month; our expenses in maintaining the once at Lincolnton will not be less than \$50 per month.

"With the view of accommodating the people of small communities, we have established telegraph offices at the various depots throughout the country where the railroad operators can sandwich in their commercial messages with their train order business. This arrangement is perfectly satisfactory to a large majority of the people in the United States, as it gives them a telegraphic communication with all of the offices in the system.

"It is a matter of regret, of course, to the Telegraph Company that the town

1-----8

of Lincolnton happens to be located so far from the little depot. We have done the best we could with but a single exception, and I would be willing to recommend to the financial committee of the Telegraph Company the employment of a messenger at the depot for purpose of delivery."

W. J. Croswell, Superintendent of the Southern Express Company, replied that his company had given the matter careful consideration, and sent a representative to Lincolnton to ascertain as far as possible the sentiment of the business portion of the community in regard to the removal of the express office, and found that the sentiment was about equally divided, and that earnest protests had been made to him against the removal. Letters from several of the manufacturing enterprises were filed, stating that the removal of the express office would be an inconvenience to a majority of the business men.

The case was set for hearing at a session of the Commission to be held Wednesday, September 5, 1900, On the above date the case was called, D. W. Robinson appearing for petitioners, and R. C. Strong for defendant, The Western Union Telegraph Company.

Attorney for petitioners stated that in as far as the Southern Express Company was concerned, matters were satisfactorily adjusted, and that an agreement between counsel in regard to complaint against Western Union that an order be entered as follows:

"It is ordered and adjudged that the Western Union Telegraph Company receive from responsible parties telegraphic messages by telephone at the town of Lincolnton from within the corporate limits thereof, and provide messenger service to send for such messages in case the same be desired to be sent to said office otherwise than by telephone, to a reasonable extent."

No further action being demanded, case was closed.

#### PASSENGER STATION ACCOMMODATIONS AT RED SPRINGS.

It appearing that the accommodations for passengers at Red Springs, a station on the line of the Atlantic Coast Line Railroad, were not sufficient, at a session May 8, 1900, the Commission notified the General Manager of the above named road, that better accommodations should be given.

To this communication reply was received that an order had been given for necessary repairs to present building, which would give ample accommodations. Closed

# SEABOARD AIR LINE To

#### THE COMMISSION.

The act creating the Corporation Commission provides, "that the Commission conjointly with such companies shall have authority to make special rates for the purpose of developing all manufacturing, mining, milling and internal improvements in the State.

### COMPLAINTS AND DECISIONS.

"That nothing in the act shall prevent the carriage, storage or handling of property free or at reduced rates for the United States or municipal governments or for charitable or educational purposes."

The Seaboard Air Line made application for the transportation of freight in conformity with above provisions of the act, for the following purposes, which were authorized by the Commission, to-wit:

On building material for the Royall Cotton Mills, Wake, N. C.

On building material for Sanford Cotton Mills.

On building for Patterson Textile Company, silk mill, at Roanoke Rapids.

On building material for chair factory at Franklinton.

On lumber for Belmont Methodist Church, Charlotte, N. C.

On lumber for Acme Manufacturing Company, Cronley.

On machinery from Charlotte to Raleigh for the Agricultural and Mechanical College.

On fire engine Warrenton to Salisbury.

On lumber for Barnhardt Manufacturing Company, Charlotte, for erection of a plant for manufacturing cotton batting.

On boiler from Raleigh to Pages for locomotive on Hoffman and Troy Railroad.

On building material for Roanoke Mills for additional buildings.

On building material for Presbyterian Church at Monroe.

On building material for Harriett Cotton Mills at Henderson.

On lumber for Baptist Church at Sanford.

On automobile, Lincolnton to Charlotte for 20th May celebration.

On building material for Methodist Church at Monroe.

On brick for the Dickson Cotton Mill, Laurinburg.

On building material for Golden Belt Cotton Mill, Durham.

On building material for Melrose Cotton Mill, Raleigh.

On box missionary goods, Rockingham to Oxford Orphan Asylum.

On building material for railroad eating house at Ridgeway junction.

Lumber for Acme Manufacturing Company at Cronly.

Box of missionary goods from Rockingham to Oxford Orphan Asylum.

Building material for harness factory at Henderson.

Building material for Lumberton Cotton Mills.

Building material for Pee Dee Manufacturing Company, Rockingham.

Granted to Atlantic Coast Line as follows:

Reduced freight rate on building material for knitting mill at Greenville. On building material for oil mill at Rocky Mount.

Building material for factory at Goldsboro.

Building material for cotton mill at Smithfield.

#### MISS MAUDE DAVIS

vs.

### ATLANTIC AND NORTH CAROLINA RAILROAD COMPANY.

Complaint and claim for damage on account of lost shipment of freight. Claim paid and satisfactorily adjusted with complainant.

#### WILSON OIL COMPANY.

vs.

### NORTH CAROLINA CAR SERVICE ASSOCIATION.

This was a complaint against defendant for "demurrage" charge, alleging that said complainant company is engaged in the manufacture of cotton-seed oil. That for the purpose of shipping this oil it is necessary to use certain freight cars called tank cars. That whenever the said Wilson Oil Company desires to use such cars, they order same from the American Cotton Oil Company at their chief office. That complainant sold to the American Cotton Oil Company a tank of cotton-seed oil. The said American Cotton Oil Company sent to Wilson one of their tank cars to receive the same. This car was placed on the siding from the main line of the Wilmington and Weldon Railroad track to the Wilson Oil Company's mill, a track being on land owned by the Wilson Oil Company. When the car was loaded a bill of lading was asked for the same, and a demurrage charge, at the rate of \$1.00 per day for each day the car was on the track of the Oil Company, more than 48 hours, was demanded.

Complainants allege also that said cars are the property of the said American Oil Company, and that the railroad company nor Car Service Association had any interest in said cars other than as they were in the possession of the said railroad company.

This being the case, complainants deny the right of the Car Service Association or the Wilmington and Weldon Railroad Company to make any charge for detention of cars.

This complaint was served on defendant, and answer thereto was filed through P. R. Albright, Manager of defendant company, claiming that all classes of equipment were subject to charges, and that fact that tank cars do not belong to the railroad company, in no way relieves such private cars of the application of car service rules. That the transportation lines are special bailees and practically owners of tank cars while the same are in their possession and are responsible for the safety of cars until returned to owners. The charge is made for use of both cars and tracks; to prolong detention entails additional risk and expense in handling.

This case was set and called for hearing at a session of the Commission on November 14, 1900, and it appearing that defendant had adjusted the matter satisfactorily with the complainant, and no further relief being asked, leave to withdraw complaint was granted.

## Assessment of Railroad Property.

The Atlantic Coast Line Railroad Company, the Southern Railway Company and the Seaboard Air Line system of roads filed bills of complaints against the North Carolina Corporation Commission for the purpose of enjoining the enforcement and collection of taxes upon an alleged illegal increase in the valuation for assessment of their properties for the year 1900. The bill, order and answer in the case of Atlantic Coast Line are as follows:

## IN THE CIRCUIT COURT OF THE UNITED STATES — EASTERN DISTRICT OF NORTH CAROLINA — IN EQUITY.

## BILL.

### THE ATLANTIC COAST LINE RAILROAD COMPANY,

vs.

## THE NORTH CAROLINA CORPORATION COMMISSION, FRANKLIN MC-NEILL. CHAIRMAN, S. L. ROGERS AND D. H. ABBOTT. MEMBERS, AND HENRY C. BROWN, CLERK, WILLIAM H. WORTH, TREASURER, AND HAL. W. AYER, PUBLIC AUDITOR.

### To the Honorable the Judges of the Circuit Court of the United States of the Eastern District of North Carolina:

The Atlantic Coast Line Railroad Company, a corporation created by and existing under the laws of the State of Virginia and also a corporation of the State of North Carolina, brings this its bill of complaint against the North Carolina Corporation Commission, and against Franklin McNeil, Chairman, S. L. Rogers and D. H. Abbott, constituting and comprising the said North Carolina Corporation Commission, and Henry C. Brown, Clerk thereof, William H. Worth, Treasurer, and Hal. W. Ayer, Auditor of the State of North Carolina,

And thereupon your orator complains and alleges:

1. That your orator is a corporation duly created and existing under and by virtue of the laws of Virginia and of North Carolina, and that your orator is a citizen and resident of the State of North Carolina and of the Eastern District thereof, and is the owner of the lines of railroad formerly known as the Petersburg Railroad (and afterwards as the Atlantic Coast Line of Virginia); the Norfolk and Carolina Railroad and the Wilmington and Weldon Railroad.

2. That the defendants, Franklin McNeil, S. L. Rogers and D. H. Abbott constitute the North Carolina Corporation Commission, the said Franklin McNeil being Chairman thereof, and Henry C. Brown, is Clerk thereof, and their office and official place of business is in the city of Raleigh, in the said State of North Carolina, and in the Eastern District thereof. That the defendants, Franklin McNeil, D. H. Abbott, H. C. Brown, W. H. Worth and Hal. W. Ayer, are citizens and residents of the said Eastern District of North Carolina and the defendant, S. L. Rogers, is a citizen and resident of the State of North Carolina.

3. That the amount involved in this suit is over two thousand dollars, exclusive of interest and costs and this suit is one arising under the Constitution of the United States.

4. That on or about the 5th day of March, 1891, the General Assembly of the State of North Carolina passed an act entitled, "An Act to provide for the General Supervision of Railroads, Steamboat or Canal Companies, Express and Telegraph Companies doing business in the State of North Carolina," and being chapter 320 of the laws of North Carolina for the session of 1891. That thereafter the said act was amended or supplemented by acts of said General Assembly of North Carolina, ratified on the following dates: April 1, 1891, February 9, 1893, March 6, 1893, and February 14, 1893; to which said acts and amendments your orator begs leave to refer and by reference include herein with the same force and effect as though the same was here set forth at length.

5. That on the 8th day of March, 1899, the said General Assembly passed an act entitled, "An Act to Raise Revenue," and by the 60th and 61st sections thereof it is provided:

"SEC. 60. That for the purpose of raising revenue and equalizing taxation, the Railroad Commission or any body succeeding to their powers, are hereby required and directed, as soon as practicable, and in time for the levy of 1899, to revise the assessments for taxation of the entire railroad property of the State, and in doing so they should take into consideration the nature of the franchise and gross earnings and the net income of each road."

"SEC. 61. That said assessors shall so increase the assessments, where such increase is justified, as will make each part and parcel of railroad property bear its fair proportion of the burden of taxation."

6. That by Article 5, section 3 of the Constitution of North Carolina, it is provided: "Laws shall be passed taxing by a uniform rule all moneys, credits, investments in bonds, stocks, joint stock companies or otherwise, and also all real and personal property according to its true value in money. The General Assembly may also tax trades, professions, franchises, and incomes, provided that no income shall be taxed when the property from which the income is derived is taxed." And by Article 7, section 9, of said Constitution, it is also provided: "All taxes levied by any county, city, town or township shall be uniform and *ad valorem* upon all property in the same, except property exempted by this Constitution."

7. That the defendants composing the North Carolina Corporation Commission, the successor of the North Carolina Railroad Commission, have assessed the value of the property of your orator in said State, as follows:

#### COMPLAINTS AND DECISIONS

NAME OF ROAD.		Valuation per Mile.
Petersburg	7.18	\$25,000
Atlantic and Yadkin	158.01	8, 250
Cheraw & Darlington	14.32	4,000
Norfolk & Carolina	66.11	20,000
Southeastern	21.38	2,000
Wilmington, Columbia & Augusta	63.38	10, 500
Wilmington, Chadbourn & Conway	25.00	3,000
Wilmington & Weldon, Main Line	161.40	25,000
Wilmington & Fayetteville		25,000
Albemarle & Raleigh		5,000
Tarboro Branch	14.38	- 20,000
Scotland N. ck Branch		7,500
Midland Branch	21.50	3, 000
Nashville Branch		3,500
Clinton Branch	13.43	3,500
Washing'on Branch	25.39	5,000
Wilmington, Newbern & Norfolk		5,000
Wilmins ton Dummy Line	I.÷5	5,000
Wilmington and Brunswick County Junction		5,000

This is the assessment of the right-of-way, roadbed and track, etc., and amounts to \$12,534,942.50. The other property of complainant, consisting of depots, section houses, water tanks, lots, etc., and rolling stock and equipment, is assessed in addition thereto at \$1,295,606, and this valuation of such other property is not disputed.

8. That all the property in the State, other than railroad property, with few exceptions, is assessed by local assessment boards in each township, with a power of equalization and revision lodged in the Board of County Commissioners of the respective counties. And there has grown up before these local County Boards an almost immemorial and well recognized custom to assess for taxation all property, other than railroad property, at less than its actual value, and, as your orator is informed and believes, said value for taxes is fixed at from 50 to 75 per cent of its actual value. The said property is systematically and designedly assessed at such under values by said local and county Boards, and such method generally prevails throughout the State.

9. That the property of your orator has been assessed by the defendants at its full value, and as your orator is informed and believes, it was designedly so assessed by them, and the universal custom as to other property, taken in connection with defendants' action as to the property of your orator, is a wrongful discrimination against it, and deprives it of its property without due process of law, and denies to it the equal protection of the laws, which is guaranteed to it by the Fourteenth Amendment to the Constitution of the United States, the protection of which it expressly claims.

10. And your orator further alleges that the method of appraisement prescribed by law for the valuation of railroad property is different from that prescribed for the valuation of other property, including other corporations. That while, under the laws of this State, lands and improvements thereon are assessed for taxes every fourth year, the property of railroad companies, consisting largely of land and improvements thereon, is assessed for taxation annually, in this respect being treated as personal property, but that for the purposes of lien and collection of taxes the acts of the General Assembly treat the property of railroad corporations as real estate, and further by section 60 of the Revenue Law, above quoted, it is provided that the assessors in valuing railroad property shall take into consideration the value of the franchise, the gross earnings and the net income of each road; while in the appraisement of the value of other corporations there is no direction to the appraisers to consider the franchises, gross earnings, or income, nor is there any direction to the assessors in placing a valuation on the property of individuals to consider the earning capacity of the property.

And your orator further alleges, on information and belief, that the difference in method was intended to cause railroad property to be assessed at its full value, when it was notorious that other property, including that of other corporations, is habitually and intentionally assessed at from 50 to 75 per cent of its value, and so make the property of railroad companies bear more than its fair proportion of the burden of taxation; and whether so intended or not, the honest application of the prescribed method by the defendants Franklin McNeil, S. L. Rogers and D. H. Abbott, constituting the Corporation Commission, does, in fact, result in taxing railroad property partially, unfairly and unjustly, in violation of Article 5, section 3, of the Constitution of North Carolina, and of the Fourteenth Amendment to the Constitution of the United States, and to the great injury of your orator.

11. That there has been a persistent and steady increase in the assessment of your orator's property at each annual assessment for the past several years, while the assessment of all other than railroad property has remained practically the same. In 1898 your orator's property was assessed at \$9,588,653.05, which your orator believed and still believes was too high, when considered in connection with the valuation of other property in the State, and wrongfully discriminated against your orator, but it has no desire to embarrass the administration of the State Government, and is willing to pay into Court for the use of the State and of each county, city and town, the amount of taxes assessed against it for the year 1898.

The assessment of 1899 on the same property, was \$12,594,517.50, the same as the present assessment, less a small deduction for certain track at Wilmington, now taken up. Said assessment was restrained by this Honorable Court in suits brought by the Wilmington & Weldon Railroad Co., the Atlantic Coast Line Railroad Co., of Virginia, and the Norfolk & Carolina Railroad Co., and the said suits and the injunction orders still pending are still in force ,and notwithstanding the same, the defendant Board has made the same assessment for 1900.

14. That by section 45, of the said Machinery Act, chapter 15, of the Laws of 1599, it is provided: "The said Commissioners shall first determine the value of each railroad, rolling stock and other property, as in the case of private

#### COMPLAINTS AND DECISIONS.

property, and the aggregate value thus determined shall be apportioned in the same proportion that the length of such road in each county bears to the entire length thereof; and the Commissioners shall certify to the Chairman of the County Commissioners and the Mayor of each city and incorporated town the amount apportioned to his county, city or town, and the Commissioners shall make and forward a like certificate, together with all the reports of the various railroad officers or copies thereof, and other papers and evidence which formed the basis of the valuation, to the Auditor of the State. All taxes due the State from any railroad company, except the tax imposed for school purposes, shall be paid by the treasurer of each company directly to the State Treasurer, within thirty days after the first day of July of each year, and upon failure to pay the State Treasurer as aforesaid, he shall institute an action to enforce the same in the county of Wake or any county in which said railroad is located. The Board of County Commissioners of each county through which said railroad passes shall assess against the same only the tax imposed by the State for school purposes and those imposed for county purposes."

15. That by virtue of said provision, the defendants, unless restrained by this Honorable Court, will at once certify their valuations of the property of your orator to the Auditor of the State, and will also certify to the Chairman of the Board of County Commissioners of each county, and to the Mayor of each city or incorporated town through which the road of your orator runs, the proportionate part of the valuation of your orator's property assigned to them, and your orator will then be expected and required to pay the taxes thereon within the time allowed by law. The road of your orator runs through twenty to thirty counties and fifty to sixty incorporated towns and cities, and unless this action of said defendants is restrained by the Court the plaintiff will be put to a multiplicity of actions and harrassing litigation. Moreover, the taxes levied in each county, city and town, will be liens upon your orator's property as soon as listed, and will cast a cloud upon the title thereto.

16. Upon information and belief, your orator alleges that the valuation of railroad property in North Carolina is out of all proportion to the valuation of other property in the State. The valuation of the railroad property is now practically the same as the valuation of all the town lots in cities, towns and villages, to-wit: about \$44,000,000. In 1898 all property in the State other than railroad property was assessed at about \$229,000,000, while railroad property was then assessed at \$33,000,000, and now at \$44,000,000. The farming lands of the State, 28,000,000 acres, were, as it is informed and believes, assessed at \$110,000,000, with a yielding capacity of from \$50,000,000 to \$60,000,000.

17. That the defendant W. H. Worth is the public Treasurer of the State of North Carolina, and the defendant Hal. W. Ayer is the public Auditor thereof.

Wherefore, your orator prays that the defendant, the North Carolina Corporation Commission and Franklin McNeil, S. L. Rogers and D. H. Abbott, members thereof, and Henry C. Brown, Clerk of the same, and William H. Worth, Treasurer, and Hal. W. Ayer, Auditor, be made parties defendant to this bill, and that subpœna thereon may issue in due course, and that each of said defendants be required to answer this bill according to the usual practice of this Honorable Court, but without oath, an answer under oath being hereby expressly waived; that on the hearing the unjust discrimination against your orator be declared and restrained; that the said Corporation Commission be restrained and enjoined from valuing the property of your orator in excess of the valuation of 1898, that the said W. H. Worth, Treasurer, and Hal. W. Ayer, Auditor, be enjoined and restrained from collecting taxes from your orator on the basis of the present assessment, and from taking any steps in the premises till the further order of the Court; that in the meantime the said Corporation Commission and Franklin McNeill, S. L. Rogers and D. H. Abbott, and H. C. Brown, be enjoined and restrained from certifying the said assessment to the Auditor of the State and to the Board of Commissioners of the several counties, and to the Mayor or other authorities of the several cities and towns through which orator's road runs, and from taking any further steps in the matter of said assessment or of the taxation of your orator's property until the further order of the Court; that the said Auditor and Treasurer be enjoined and restrained from collecting any taxes on the basis of said assessment and from certifying the same to any Board of Commissioners, Mayor or any other officer of any county, city or town, and from instituting any suit or suits for the collection of any taxes or of any penalty or penalties on account of the non-paymet of any taxes arising on account of said assessment till the further order of the Court. and for such other and further relief as may be just and the nature of the case demands, and for costs.

(Signed) THE ATLANTIC COAST LINE RAILROAD CO.

By R. O. BURTON, GEORGE ROUNTREE, Solicitors.

#### NORTH CAROLINA-New Hanover County.

W. G. Elliott, being duly sworn, says, that he is an officer of the plaintiff corporation, to-wit: its President; that he has read the foregoing bill, and knows the contents thereof, and that the matters therein stated as of his own knowledge are true, and those stated on information and belief he believes to be true.

(Signed) W. G. ELLIOTT.

Subscribed and sworn to before me, this July 14, 1900.

ROBERT D. CRONLY, Notary Public. N. J. RIDDICK, Clerk.

(Seal.) A true copy, Teste: (Seal.)

#### COMPLAINTS AND DECISIONS.

# IN THE CIRCUIT COURT OF THE UNITED STATES— FOR THE EASTERN DISTRICT OF NORTH CARO-LINA—IN EQUITY.

#### ORDER.

#### THE ATLANTIC COAST LINE COMPANY

vs.

## THE NORTH CAROLINA CORPORATION COMMISSION, FRANKLIN MC-NEILL, CHAIRMAN, SAM'L L. ROGERS, AND D. H. ABBOTT, HENRY C. BROWN, CLERK, WILLIAM H. WORTH, TREASURER, AND HAL. W. AYER, AUDITOR.

Upon reading the verified bill of complaint in this cause and upon consideration of the same, now, upon motion of R. O. Burton and George Rountree, solicitors for the complainants, it is ordered that said defendants, the North Carolina Corporation Commission, Franklin McNeil, Chairman, and S. L. Rogers and D. H. Abbott, members, and Henry C. Brown, Clerk, William H. Worth, Treasurer, and Hal. W. Ayer, Auditor, and each of them show cause before me at the United States court-house in Asheville in the State of North Carolina, on the 4th day of September, 1900, at 10 o'clock a. m., or as soon thereafter as counsel can be heard, why the prayer of the said bill of complaint should not be granted, and why an injunction as therein prayed should not be granted and ordered until the final hearing of this cause.

And it is further ordered that until the further order of this Court and until after the entry and filing of any such order as the Court may make upon the hearing aforesaid, the said defendants, the North Carolina Corporation Commission and Franklin McNeil, S. L. Rogers and D. H. Abbott, members thereof, and Henry C. Brown, Clerk, be, and they are hereby restrained and enjoined from certifying the assessment for taxation or any part thereof, of the property of the complainant made for the year beginning July 1, 1900, which they have just made, to the Auditor and Treasurer of the State and to the Board of Commissioners of the respective counties of the State and to the Mayor or other authorities of the cities and incorporated towns of the State through which the complainant's road passes, or to anyone of said officers or authorities, and from certifying their said assessment or any part thereof to any officers of the State of North Carolina, or of the counties, cities and incorporated towns of said State, and from taking any steps whatever in respect to the assessment or taxation of said railroad property.

It is further ordered that the defendants W. H. Worth, Treasurer, and Hal. W. Ayer, Auditor, bé, and they are hereby enjoined and restrained from taking any steps to collect any taxes from the complainant, on the basis of said assessment, and from instituting or causing to be instituted any suit or suits to collect the same or to collect any penalties for the non-payment of said taxes, and the said W. H. Worth and Hal. W. Ayer are further enjoined and restrained, from certifying to the Board of Commissioners of the respective counties, to the Mayor and other authorities of the cities and incorporated towns, through which said complainant's road passes, the said assessment or any part thereof or division of the same, till the further order of this Court. It is further ordered that a copy of this order be forthwith served upon each of the defendants herein.

It is further ordered that the complainants enter into an injunction bond in the penal sum of ten thousand dollars (\$10,000), with sureties to be approved by the Judge of this Court, as indemnity for the defendants in case this suit is decided against said complainants.

It is further ordered that the complainant pay to the proper officers of the State, counties, cities and towns, at the times prescribed by law, taxes for 1900 on the basis of the assessment of 1898.

Dated this 19th day of July, 1900, at Flat Rock, N. C.

(Signed) CHARLES H. SIMONTON,

Circuit Judge.

N. J. RIDDICK, Clerk.

A true copy, Teste: (Seal.)

IN THE CIRCUIT COURT OF THE UNITED STATES – FOR THE EASTERN DISTRICT OF NORTH CARO-LINA—SITTING IN EQUITY AT RALEIGH, N. C.

### THE ATLANTIC COAST LINE RAILROAD COMPANY

vs.

THE NORTH CAROLINA CORPORATION COMMISSION, FRANKLIN MC-NEILL, CHAIRMAN, SAM'L L. ROGERS, AND D. H. ABBOTT, HENRY C. BROWN, CLERK, WILLIAM H. WORTH, TREASURER. AND HAL W. AYER. AUDITOR.

#### ANSWER.

The joint and several answer of the North Carolina Corporation Commission, Franklin McNeill, Chairman, Samuel L. Rogers and D. H. Abbott, Henry C. Brown, Clerk, William H. Worth, Treasurer and Hal. W. Ayer, Auditor, to the bill of complaint herein, of the Atlantic Coast Line Railroad Company, complainant.

These defendants, respectively, now and at all times, saving and reserving unto themselves and each of them, all benefit and advantage of exception which can or may be had or taken to the many errors, uncertainties and imperfections in said bill of complaint contained, for answer thereto, or unto so much thereof as these defendants are advised is material or necessary for them to make answer unto, severally answering, say:

That they admit the allegations of the first paragraph of the bill of complaint.

That they admit the allegations of the second paragraph of the bill of complaint.

#### COMPLAINTS AND DECISIONS.

#### III.

That they admit the allegations of the third paragraph of the bill of complaint, except that "this suit is one arising under the Constitution of the United States," which they deny.

#### IV.

That they admit the fourth paragraph thereof to be true, except that the act alleged to have been ratified on April 1, 1891, was ratified on the 9th day of March, 1891, to take effect on April 1, 1891. And, they allege that the said act of the 5th of March, 1891, was further amended by secs 44 to 52, inclusive, of an act passed on March 9, 1891; chap. 325, Public Laws of 1891, known as the Machinery Act, and by similar acts passed in 1893, 1895 and 1897. That it was also amended by secs. 42 to 50 inclusive, of an act known as the Machinery Act, ratified on the 8th day of March, 1899, being chapter 15 of the Public Laws of 1899; and also by sections 60 and 61 of an act known as the Revenue Act, ratified on the 8th day of March, 1899. It was also amended by an act ratified on the 8th day of March, 1899. It was also amended by an act ratified on the 8th day of March, 1899, entitled "An Act to Authorize the Railroad Commission, the North Carolina Corporation Commission, or such Board as Shall Succeed to their Duties, to Assess Property which Has Escaped Taxation."

That by section 42 of chapter 15 of the Public Laws of North Carolina of 1899, which was ratified on March 8, 1899, it was provided:

"SEC. 42. The Commissioners elected from time to time under the authority of an act to provide for the general supervision of railroads, steamboat or canal companies, express and telegraph companies, doing business in the State of North Carolina, shall constitute a Board of Appraisers and Assessors for railroad, telegraph, canal and steamboat companies."

That this act being construed together with the other acts of the General Assembly of the State of North Carolina upon the same subject, conferred the power of assessing and appraising railroad property for taxation upon the North Carolina Corporation Commission which is the same body as the Railroad Commission under a changed name.

That the said 42d section of said chapter 15, of the Public Laws of North Carolina of 1899, was duly amended in June, 1900, at an adjourned session of the General Assembly of North Carolina, so as to read as follows:

"SEC. 42. The Commissioners elected from time to time under the authority of "An Act to establish the North Carolina Corporation Commission," shall constitute a Board of Appraisers and Assessors for railroad, telegraph, canal and steamboat companies."

That under and by virtue of all these acts the defendant Corporation Commission was vested with power to assess railroad property in North Carolina for taxation.

#### v.

That they admit the allegations of the fifth paragraph of the bill of complaint.

VI.

That they admit the allegations of the sixth paragraph of the bill of complaint.

### VII.

That they admit and allege that the defendants McNeill, Rogers and Abbott, acting as the North Carolina Corporation Commission, under the authority of the several acts of the Legislature hereinbefore set forth, assessed the values of all the railroad property in North Carolina, and have assessed the property of the complainant, other than depots, section houses, water tanks, shops, lots, etc., rolling stock and equipment, at the sum named in the seventh paragraph of the bill of complaint.

That they also admit that the other property of complainant, consisting of rolling stock, equipment, etc., has been assessed at the amount returned by complainant, but allege that the same was assessed at below its true value.

#### VIII.

That it is true, that all the real property in the State other than railroad property, with few exceptions, is assessed by local boards of assessors in each township, with a power of equalization and revision lodged in boards of equalization in the respective counties, but it is not true that there has grown up or exists before these local boards an almost universal or well-recognized custom to assess for taxation all property other than railroad property at less than its actual value. That it is not true that the value of said property, other than railroad property, is, or has been, fixed at from 50 to 75 per cent of its actual or true value, nor is it true that said property is systematically and designedly so assessed by said local assessors, or by the county boards of equalization, or that such method generally prevails throughout the State. That except as herein admitted, the allegations of paragraph eight of the bill of complaint are denied.

#### IX.

That the allegations of paragraph nine of the bill of complaint are not true.

Х.

The defendants, further answering the said ninth paragraph, say, that the property of the complainant has not been assessed at its full value. That there is not a universal custom of under-valuation of other property than railroad property, as alleged in the bill of complaint, nor is there any custom which does or has existed in relation thereto, which, taken in connection with defendant's action as to the complainant's property, results in a wrongful discrimination against it. That there has not been and is not any wrongful discrimination against the complainant. That it has not been deprived of its property without due process of law. That it has not been denied the equal protection of the laws which is guaranteed to it by the Fourteenth Amendment to the Constitution of the United States. That the property of the complainant and other railroad companies has been assessed for taxation at less than its true value. while the other classes of property have been assessed at their true value.

#### XI.

The defendants, further answering said ninth paragraph, say, that, as they are advised and believe, and so aver, upon the basis of the value of the funded debt and capital stock of the complainant, its property has not been assessed at its

# COMPLAINTS AND DECISIONS.

true value. That upon the basis of the number of miles of the complainant's road in this State as compared with its total mileage in and out of the State (ascertaining the value of its entire plant as a unit upon the basis of its funded debt and its capital stock), its property has not been assessed at its true value. That upon the basis of cost of construction and equipment, making a fair allowance for the value of its intangible property, its property has not been assessed at its true value. That upon the basis of what the complainant's property would sell for in open market, it has not been assessed at its true value. That upon any other proper and just basis the complainant's property has not been assessed at its true value.

#### XII.

The defendants, further answering said ninth paragraph say, that in assessing the rolling stock and other personal property returned by the complainant, the defendant Commission adopted the valuation placed upon the said rolling stock by the complainant, which was much less than its true value.

## XIII.

The defendants, further answering the said ninth paragraph say, that in the light of the investigations which have been made by the defendant Commission since the assessment by them of 1899, as to methods and bases of valuation of railroad properties in other States, and approved by courts of last resort, the properties of the complainant have been assessed for taxation at a lower proportion of their true value than the properties in the State have been assessed for taxation.

# XV.

That even if property in the State, other than railroad property, has been assessed at less than its true value as and in the proportion of its true value alleged by the complainant, which is denied by defendants, there has been no discrimination by the defendant Corporation Commission against the complainant, because it is a fact, that railroad property has been assessed at a less proportion of its true value than the proportion of true value at which the complainant alleges and contends all the other property in the State has been assessed for taxation.

# XVI.

That it is not true as alleged in the tenth paragraph of the bill of complaint, that the method of appraisement prescribed by law for the valuation of railroad property for taxation is essentially different from those prescribed for the valuation of other properties, including that of other corporations. That it is true, as alleged, that by section 60 of the Revenue Act, it is provided that the Railroad Commissioners in *revising* the assessments of railroad property, shall consider the value of the franchise, and the gross and net earnings of each road, but the section of the Machinery Act of 1899, which prescribed the method of assessment of railroad property, and which as originally enacted, directed the Commissioners to determine the value of railroads and rolling stock with reference to the earnings as compared with the operating expenses, and by taking into consideration the value of the franchise as well as other conditions proper to be considered in arriving at the true value of the property, as in case of private property, was amended at the adjourned session of the General Assembly of 1900. and now directs the value of such property to be determined simply as in case of private property. The amending act to which reference is made is entitled "An Act supplemental to and amendatory of an act entitled an act to provide for the assessment of property and the collection of taxes, it being chapter 15 of the Public Laws of 1899."

But it is averred that, even if the defendant Commission should be required by law to consider the income, producing capacity, or the value of the franchise, in fixing the value of railroad property, the law would not be invalid as discriminating against railroad companies. That in the assessment of all classes of property, the purpose is to arrive at the true value, by the consideration of everything which may aid in reaching a correct determination, whether it be gross or net income, the value of capital stock of a corporation which is the compound result of the values of all its property, tangible and intangible, including the franchise, the value of which affects the value of the capital stock of a corporation, and likewise affects the taxable value of railroad track as assessed under the laws of this State. That it is true that under the laws of the State, lands are assessed every four years, but it is not true that improvements on land are assessed only once in four years. That on the contrary, improve ments on land are assessed annually. That it is true that the property of railroads is required to be assessed annually, but it is not true that there is thereby any discrimination against railroads. That any difference in modes of assessment, that may exist, do not cause, and are not intended to cause, railroad property to bear more than its fair proportion of the burden of taxation.

That it is not true that any law of North Carolina, prescribing different methods for the assessment of different species of property, was intended to cause railroad property or any other class of property to be assessed at its full value, while some other species of property was required to be assessed at less than its full value, or was by custom of any assessing authority assessed at less than its full value. Nor is it true that the method provided by law for the assessing of railroad property, honestly applied, results in taxing railroad property unfairly, unjustly, and wrongfully, or in violation of any provision of the Constitution of North Carolina or of the United States? That the laws of North Carolina require all property to be assessed at its true value without regard to the method of assessment. That the allegations of the said tenth paragraph except as herein admitted are denied.

#### XVII.

That it is true, as alleged in the eleventh paragraph of the bill of complaint, that there has been an increase in the assessment of the complainant's property at each annual assessment for several years past except the year 1900. But that said increase has not been unjustified at any time. That the net annual income of the complainant has been for years gradually increasing. That according to complainant's annual reports filed with the Railroad Commission and the North Carolina Corporation Commission for the last six years, the annual net income of the Wilmington and Weldon Railroad Company, without deducting: taxes, has been as follows:

## COMPLAINTS AND DECISIONS.

For	the y	vear.	ending	June	30,	1895	\$673,106.09	1
For	the y	rear	ending	June	30,	1896	746,283.30	
						1897		
						1898		
						1899		
						1900, (estimated)		

Showing an increase in five years of \$520,339.41, or of 68.8 per cent on the net income of 1895.

That assuming the net income for the year ending June 30, 1900, to have been only \$1,200,000.00, at a capitalization of 4 per cent, the property of the Wilmington and Weldon Railroad Company alone is worth \$30,000,000, whereas the whole Atlantic Coast Line system in North Carolina, including the Petersburg, Norfolk and Carolina, Wilmington, Columbia and Augusta, Atlantic and Yadkin, and others, is assessed at only \$13,829,548.50.

### XVIII.

That it is not true that complainant's property is assessed too high when considered in connection with the valuation of other property in the State, as alleged in the eleventh paragraph of the bill of complaint. That it has not been assessed as high in proportion to its value as complainant contends all the other property in the State has been assessed. That it has in no wise been discriminated against in fayor of any other class of property. Nor is it true that the assessment of other property has remained practically the same. But the defendants allege that there has been since the assessment of 1898 a substantial increase in the assessed value of property other than railroad property as well as of railroad property. The defendants further say that for a long series of years railroad property has been under-assessed for taxation in a greater disproportion to its true value than has the other property in the State been assessed according to complainant's contention. It is true that practically the same assessment has been made on the complainant's property for 1900 as for 1899, and that the collection of taxes upon the assessment of 1899 has been restrained by the order of this Court, and that the suit remains undetermined. That except as herein admitted the allegations of the eleventh paragraph of the bill of complaint are denied.

#### XIX.

The defendants admit the allegations of the fourteenth paragraph of the bill of complaint.

## XX.

The defendants admit that the facts set out in the fifteenth paragraph are true, except so much thereof as alleges that "unless this action of defendants is restrained, complainant will be put to a multiplicity of actions and harrassing litigation," which is denied, and they allege that the complainant has no just cause of complaint in the premises.

### XXI.

That the defendants do not know, and are not informed save by the sixteenth paragraph of the bill of complaint herein as to what is the assessed valuation

1 ----- 9

In

of all the town lots and improvements thereon in the State, or as to what was the assessed valuation in 1898 and 1899 of the property in the State other than railroad property, or as to the number of acres of farming land in the State, or its assessed value or its total yielding capacity, and therefore deny the allegations of the sixteenth paragraph of the bill as to these matters.

Further answering said paragraph, the defendants say that it is not true that the valuation for taxation of railroad property in North Carolina is out of proportion to valuation of other property in the State. That with reference to the allegation, that the farming lands of the State, comprising 30,000,000 acres, were assessed at \$110,000,000, with a yielding capacity of from \$50,000,000 to \$60,000,-000, while the property of railroads is assessed at \$44,000,000, they respectfully show to the Court that the gross earnings of the railroads in North Carolina for the year ending June 30, 1898, aggregated \$11,542,518, while the net earnings of said railroads for the same period aggregated \$4,147,968, or more than onethird of the gross earnings. The net income for the year ending June 30, 1899, is greater in proportion to the gross income than for the year ending June 30, 1898. It is submitted that, when the cost of fertilizers, tools, farming implements, etc., and of the immense number of persons employed annually in earning the estimated yields of farm lands, are taken into consideration, that the gross income from said lands will show that, after allowing these deductions and fair wages to those engaged as laborers, directly or indirectly in farming, there will be very little left to represent the income of the capital invested in the lands themselves.

## XXII.

The defendants admit the allegations of the seventeenth paragraph of the bill of complaint.

#### XXIII.

The defendants, further answering, say, that the complainant has a full, adequate and complete remedy at law under section 78 of the act of the General Assembly of North Carolina, entitled "An Act to provide for the assessment of property and the collection of taxes," ratified March 8. 1899, which provides that in every case where the taxpayer claims that the valuation of his property is excessive or wrongful, he may pay the same to the tax collector or other proper officer, and in thirty days thereafter demand the return of the same, and if refused, may within ninety days thereafter institute an action at law for the recovery of the same. That the complainant herein is abundantly solvent, and able to avail itself of this remedy.

All of which matters and things these defendants are ready and willing to aver, maintain and prove as this Honorable Court shall direct, and humbly pray to be hence dismissed with their reasonable costs and charges in this behalf most wrongfully incurred.

H. G. CONNOR,
SIMMONS, POU & WARD,
J. C. L. HARRIS,
C. A. COOK,
JOHN W. HINSDALE,
Solicitors for Defendants.

# COMPLAINTS AND DECISIONS.

# AMENDMENTS TO ANSWER OF DEFENDANTS.

## SOUTHERN RAILROAD COMPANY CASE.

XV.

That according to the complainant's annual reports filed with the Railroad Commission and the North Carolina Corporation Commission for the last six years, its annual net income, without deducting taxes, has been as follows:

For the year ending June 30, 1895\$5,677,683.98
for the year ending June 30, 1896 6,403,367.00
For the year ending June 30, 1897 6,768,768.19
For the year ending June 30, 1898 7,658,549.97
For the year ending June 30, 1899 9,143,044.48
For the year ending June 30, 1900

That they show an increase in annual income in six years of \$5,058,335.39, which is an increase of 80 per cent upon the income of 1895.

That according to the reports of the North Carolina Railroad Company, likewise filed by the complainant for the last seven years, the annual net income of such railroad company, without deducting taxes, has been as follows:

For the year ending June 30, 1894	\$267,389.42
For the year ending June 30, 1895	$359,\!994.02$
For the year ending June 30, 1896	358,239.62
For the year ending June 30, 1897	$437,\!077.48$
For the year ending $Jun \in 30$ , 1898	$412,\!339.65$
For the year ending June 30, 1899	$574,\!583.71$
For the year ending June 30, 1900	777,550.00

Showing ap increase in anrual income for seven years of \$510,160.58, which is an increase of 191 per cent or the income of 1894.

That the steady and rapid increase shown by these comparisons affords a strong just'fication of the action of the defendant Commission in raising the assessment in question, and shows that the complainant's railroad properties are still assessed at far below their true values.

That the complainant's net income of 1900, \$777,550.00, if capitalized at 4 per cent, would show its property upon this basis to be worth \$19,438,500, whereas it was assessed by the defendant corporation for 1900 at only \$4,694,848.00.

It would seem that a capitalization at 4 per cent is fair and liberal to the railroads, when capital is satisfied with an assured income of 2 per cent as evidenced by the sale of United States 2-per cent bonds in the markets of the world at 104 1-4.

# RALEIGH AND GASTON RAILROAD COMPANY CASE.

# XVIII.

That it is true, as alleged in the thirteenth paragraph of the bill of complaint, that the value of complainant's property has been increased, but said increase

has not been unjustified at any time. That the net annual income of the complainant has been for many years gradually increasing. That according to the complainant's annual reports filed with the Railroad Commission and the North Carelina Contration Commission, for the last seven years, the annual net income of the Raleigh and Gaston Railroad, without deducting taxes, has been as follows:

For the year ending June 30, 1894	\$106,587.52
For the year ending June 30, 1895	194,035.41
For the year ending June 30, 1896	224,621.85
For the year ending June 30, 1897	220,024.40
For the year ending June 30, 1898	234,037.64
For the year ending June 30, 1899	299,457.45
For the year ending June 30, 1900	391,468.30

Showing in seven years an increase in annual net income of \$284,880.78, which is an increase of 258 per cent on the net income of the year 1894. That the complainant's net increase of 1906, \$391,468.30, if capitalized at 4 per cent, would show its property upon this basis to be worth \$9,786,707; whereas it was assessed by the defendant Corporation Commission, for 1900, at only \$2,717,931.78. That the steady and rapid increase shown by these comparisons affords a strong justification of the action of the defendant Corporation Commission in the premises, and demonstrates that the complainant's property is still assessed at far below its true value.

It would seem that a capitalization at 4 per cent is fair and liberal to the railroads, when capital is satisfied with an assured increase of 2 per cent, as evidenced by the sale of United States 2 per cent bonds in the markets of the world at 104 1-4.

#### RALEIGH AND AUGUSTA AIR-LINE RAILROAD COMPANY CASE

#### XVIII.

That it is true, as alleged in the thirteenth paragraph of the bill o' complaint, that the value of complainant's property has been increased, but said increase has not been unjustified at any time. That the net annual income of the complainant has been for many years gradually increasing. That according to the complainant's annual reports filed with the Railroad Commission and the North Carolina Corporation Commission. for the last seven years, the annual net income of the Raleigh and Augusta Air-Line Railroad Company, without deducting taxes, has been as follows:

For the year ending June 30, 1894	\$32,436.06
For the year ending June 30, 1895	106,970.67
For the year ending June 30, 1896	106,644.35
For the year ending June 30, 1897	99,356.88
For the year ending June 30, 1898	75,627.11
For the year ending June 30, 1899	147,285.32
For the year ending June 30, 1900	201,860.67

## COMPLAINTS AND DECISIONS

Showing in seven years an increase in annual net income of \$169,424.61, which is an increase of 522 per cent on the net income of the year 1894. That the complainant's net increase of 1900, \$201,860.67, if capitalized at 4 per cent, would show its property upon this basis to be worth \$5,046,577; whereas it was assessed by the defendant Corporation Commission for 1900 at only \$1,631,499.63. That the steady and rapid increase shown by these comparisons affords a strong justification of the action of the defendant Corporation Commission in the premises, and demonstrates that the complainant's property is still assessed at far below its true value.

It would seem that a capitalization at 4 per cent is fair and liberal to the railroads, when capital is satisfied with an assured increase of 2 per cent as evidenced by the sale of United States 2 per cent bonds in the markets of the world at 104 1-4.

## CAROLINA CENTRAL RAILROAD COMPANY CASE.

#### XVIII.

That it is true, as alleged in the thirteenth paragraph of the bill of complaint, that the value of complainant's property has been increased, but said increase has not been unjustified at any time. That the net annual income of the complainant has been for many years gradually increasing. That according to the complainant's annual reports filed with the Railroad Commission and the North Carolina Corporation Commission, for the last seven years, the annual net income of the Carolina Central Railroad Company, without deducting taxes, has been as follows:

For the year ending June 30, 1894	\$105,007.95
For the year ending June 30, 1895	94,758.47
For the year ending June 30, 1896	$184,\!545.53$
For the year ending June 30, 1897	138,911.47
For the year ending June 30, 1898	181,973.13
For the year ending June 30, 1899	169,447.23
For the year ending June 30, 1900	$217,\!950.15$

Showing in seven years an increase in annual net income of \$112,942.20, which is an increase of 107 per cent on the net income of the year 1894. That the complainant's net increase of 1900, \$217,950.15, if capitalized at 4 per cent, would show its property upon this basis to be worth \$5,444,754; whereas it was assessed by the defendant Corporation Commission for 1900 at only \$2,864,822.38 That the steady and rapid increase shown by these comparisons affords a strong justification of the action of the defendant Corporation Commission in the premises, and demonstrates that the complainant's property is still assessed at far below its true value.

It would seem that a capitalization at 4 per cent is fair and liberal to the railroads, when capital is satisfied with an assured increase of 2 per cent as evidenced by the sale of United States 2 per cent bonds in the markets of the world at 104 1-4.

## SEABOARD AND ROANOKE RAILROAD COMPANY CASE.

## XVIII.

That it is true, as alleged in the thirteenth paragraph of the bill of complaint, that the value of complainant's property has been increased, but said increase has not been unjustified at any time. That the net annual income of the complainant has been for many years gradually increasing. That according to the complainant's annual reports filed with the Railroad Commission and the North Carolina Corporation Commission, for the last seven years, the annual net income of the Seaboard and Roanoke Railroad Company, including the Roanoke and Tar River Railroad, for operations in the State of North Carolina, without deducting taxes for the State of North Carolina, has been as follows:

For the year ending June 30, 1894	\$84,857.69
For the year ending June 30, 1895	114,296.82
For the year ending June 30, 1896	134,212.84
For the year ending June 30, 1897	140,597.12
For the year ending June 30, 1898	149,383.73
For the year ending June 30, 1899	146,593.89
For the year ending June 30, 1900	175,002.40

Showing in seven years an increase in annual net income of \$90,114.71, which is an increase of 106 per cent on the net income for the year 1894. The complainant's net income of 1900, \$175,002.40, if capitalized at 4 per cent, would show its property, including the Roanoke and Tar River Railroad, upon this basis, to be worth \$9,786,075, whereas it was assessed by the defendant Corporation Commission for 1900 as follows: The Seaboard and Roanoke Railroad in North Carolina \$491,660.58, and the Roanoke and Tar R.ver, \$272,075.27, making a total of \$763,735.85. That the steady and rapid increase shown by these comparisons affords a strong justification of the action of the defendant Corporation Commission in the premises, and demonstrates that the complainant's property is still assessed at far below its true value.

It would seem that a capitalization at 4 per cent is fair and liberal to the railroads, when capital is satisfied with an assured increase of 2 per cent as evidenced by the sale of United States 2 per cent bonds in the markets of the world a' 104 1-4.

# Opinion and Order Appointing Special Master.

THE UNITED STATES OF AMERICA — EASTERN DIS-TRICT OF NORTH CAROLINA — IN THE CIRCUIT COURT, FOURTH CIRCUIT — IN EQUITY.

SOUTHERN RAILWAY COMPANY *vs.* THE NORTH CAROLINA CORPORATION COMMISSION, *et al.* 

SEABOARD AND ROANOKE RAILWAY COMPANY vs. THE SAME.

ROANOKE AND TAR RIVER RAILROAD COMPANY vs. THE SAME.

RALEIGH AND GASTON RAILWAY COMPANY vs. THE SAME.

RALEIGH AND AUGUSTA AIR-LINE RAILWAY COMPANY vs. THE SAME.

> CAROLINA CENTRAL RAILWAY COMPANY vs. THE SAME.

ATLANTIC COAST LINE RAILWAY COMPANY, OF VIRGINIA, *vs.* THE SAME.

WILMINGTON AND WELDON RAILWAY COMPANY *vs.* THE SAME.

NORFOLK AND CAROLINA RAILWAY COMPANY vs. THE SAME. These cases having been heard together, an opinion was filed directing that injunctions issue as prayed for in the several bills. (97 Fed. Rep., 513.) Before the expiration of the term within which the opinion was filed, and therefore whilst the cases were within the control of this Court, a petition for rehearing was filed by the defendants. After due notice to all parties this petition was heard and full argument had thereon. The petition seeks to reopen the cases, because, as is alleged, the Supreme Court of North Carolina has rendered a decree construing the acts of the Legislature of North Carolina, and reaching a different conclusion from that of this Court.

The Legislature of North Carolina, in 1891, passed an act to provide for the general supervision of railroads, steamboat or canal companies, express and telegraph companies, doing business in the State of North Carolina, being chapter 320 of that year, and popularly known as the Railroad Commission Act. This act constituted a Railroad Commission, consisting of three members, elected by the General Assembly, holding their offices for a term of years. removable under certain circumstances by the Governor, who in such case, fill the vacancy so created, and enjoying a salary of \$ .....

The act in minute detail specifies the duties of this Board. This act went into effect on 1st April, 1891. It was amended once by name by chapter 206, Act of 1897. The original act and its amendment gave the Railroad Commission full power of supervision over the management of railroads. Neither of them make any reference whatever to the assessment and taxation of railroad property. At the session of 1891, 9th March, the Legislature passed what is known as the Machinery Act. This is an act providing the ways and means of meeting the expenses of the State Government, in the assessment of property and the collection of taxes, and seems to be passed for an occasion, and so to be temporary in its character.

Each year the Legislature passes a Machinery Act, having almost identical provisions. This would be wholly unnecessary if the act were premanent in its character. In this Machinery Act of 1891, is section 42, as follows: "The Commissioners elected from time to time under the authority of an act to provide for the general supervision of railroads, steamboat or canal companies, express and telegraph companies, doing business in the State of North Carolina, shall constitute a Board of Appraisers and Assessors, for railroad, telegraph, canal and steamboat companies." This same provision is repeated year by year in the Machinery Act of each year, from 1891 to 1899, inclusive.

At the session of 1899, two acts were ratified on 6th March, 1899. The one of these declared "that chapter 320, Public Laws of 1891, and all acts amendatory thereof and supplementary thereto, be and the same are hereby repealed." The other of these was an act to establish the North Carolina Corporation Commission. This act provided for the election by the General Assembly passing it, of three Commissioners, who shall have general supervision of railroads, steamboat navigation and canal companies, express, telegraph and telephone companies, building and loan associations, banks and sleeping car companies. Those then elected held for a term ending January 1, 1901. Thenceforward the Commissioners were to be elected by the people at the general election; the first election to be in 1900, one of them for a term of two years, another for a term of four

years and another for a term of six years. At all subsequent elections, the term of the person elected shall be six years.

The duties of this Board are minutely specified, very similar to those of the Railroad Commissioners with respect to the railroad, steamboat or caral companies, express and telegraph companies. And adds to these supervision over telephone companies, building and loan associations, sleeping car companies and banks.

A separate distinct provision in the act is "To perform all the duties and exercise all the powers imposed or conferred by chapter 320, Public Laws of 1891, and the acts amendatory thereto."

Neither this act, which, by the way, was made of force the day after the repeal of the Railroad Commission Act, nor as has been seen, this last-named act itself, say anything whatever about the assessment and taxation of railroad property.

The Corporation Commission proceeded to assess for taxation the property of the complaining railroad companies, and the question was made as to the right of the Commission so to do.

Uraided by any decision on this point, of the Court of last resort in North Carolina, the conclusion was reached that it had no such power. This power of assessment was entrusted to the Commissioners elected under chapter 320, Laws of 1891, and for this purpose they were constituted a Board of Appraisers. The Machinery Act of each succeeding year had done this, including that of the year 1899.

The Legislature of 1899 repealed that act in toto so far as language and intent could do so. The conclusion then seemed inevitable that the act was in fact repealed. Besides this, one day after that act was said to be repealed, the Legislature put in force the Corporation Commission Act, by which they declared their purpose to establish the North Carolina Corporation Commission, by electing then and there three Commissioners, to whom was given a different term from that of the Railroad Commissioners, whose successors would hold for a term differing wholly from the Railroad Commissioners, who after one election by the Legislature, would thereafter be elected by the people, whose vacancies were filled, not by the Governor, but by the Board of Internal Improvements, and who received a different salary and took a different oath of office. With this light the conclusion was reached that the act providing for Railroad Commissioners was repealed; that other officers had been elected differing in tenure and in other important respects from them, and that as was stated at bar, two of the former Railroad Commissioners having accepted election under the new act, and having taken the oath of office thereunder, necessarily vacated their former office, and there remained but one person who could claim to be a Railroad Commissioner. So, as he could not act as a Beard himself, and in fact did not act with anyone, and as the Corporation commission was not empowered to make the assessment, the conclusion was reached that the supposed assessment was void, and action under it was enjoined.

But whilst the case was before this Court, there was pending in the courts of North Carolina, an action, the State *ex relationi* Abbott, the Railroad Commissioner, who was not elected on the Corporation Commission, against Beddingfield, who never having been a Railroad Commissioner was elected on the Corporation Commission. Abbott claimed that he had property in his office, of which he could not be deprived, except by the abolition of the office. And that so long as the duties of the office were continued, a mere change of the name of the office did not abolish it or extinguish his right to it; that the Corporation Commission was but the Ralroad Commission under another name, and that its passage in no way affected his right to his office, and that Beddingfield was an intruder therein. The cause was heard in the Court of last resort in North Carolina. That Court awarded the office to Abbott and excluded Beddingfield. Construing the acts quoted above, the Court held that the Ra lroad Commission Act was not repealed in fact. That the Corporation Commission was the same Commission to all intents and purposes, except the name. That when the Legislature passed it, they defeated their declared purpose, because under the law of North Carolina, established by a current of decisions from Hoke v. Henderson, 15 N. C., 1, that a public office is property, of which the incumbent can not be deprived so long as the duties of the office, under whatever name or title, must be performed. That construing these two acts in pari materia, the Corporation Commission Act was an amendment to the Railroad Commission Act, and that the two Commissions were one and the same. They seated Abbott on the Corporation Commission, and held that he was a component part thereof by virtue of his office as Ra.lroad Commissioner.

This decision as to the action of the Legislature, and the construction put upon the repealing Act of 1899, and the Corporation Commission Act. differ *toto coelo* from the conclusion reached by this Court on the case presented by these bills in equity.

The question now is what effect should the judgment of the Supremio Court of North Carolina have upon the action of this Court. Ought it to lead to a reconsideration of its opinion and the recall of its action thereon.

We are bound to presume that when a question arose in the State Court, it was thoroughly considered by that tribunal, and that the decision rendered embodied its deliberate judgment. *Cross v. Allen*, 141 U. S., 539.

It is the practice of the Supreme Court of the United States, whose practice controls all Federal Courts, to adopt the interpretation given by the highest tribunals of the several States, to their respective acts of legislation, where such interpretation does not conflict with the paramount authority of the Constitution of the United States, binding on their own courts, or with the fundamental principles of justice and common rights. (*Murray v. Gibson*, 15 How., 421.)

There are exceptions to this rule. When the meaning of a State statute has not become established. Burgess v. Seligman, 107 U. S., 20; Carroll County v. Smith, 111 U. S., 556. When the decision is in conflict with previous decisions of this Court, and when the rights which it affects here were acquired before the decision of the State Court was made. (Carroll v. Smith, supra.)

In these cases the Federal Courts exercise their independent judgment. Subject, however, to these exceptions, by comity or by the suggestion of public policy, Federal Courts adopt the decision of State Courts as to the construction and validity of their local laws. In cases the Supreme Court will change its decision when the highest tribunal of a State has given a different interpretation.

In Morley v. Lake Shore, etc., R. Co., 146 U. S., 162, these propositions were affirmed. The rule of construction adopted by the highest court of the State, in construing its own Constitution, and one of its own statutes, in a case not involving any question re-examinable in this Court, under 25th section of the Judiciary Act, must be regarded as conclusive in this Court. (Provident Institution v. Mass., 6 Wall., 611.) "The construction given to a statute of a State by the highest judicial tribunal of such State is regarded as a part of the statute, and is as binding upon the courts of the United States as the text. (Leffingwell v. Warren, 2 Black., 599.) The meaning of a State statute declared by the highest Court of a State is conclusive on this Court. (Randall v. Brighton.)

In Kibbe v. Ditto, 93 U. S., 674, the decision of the highest Court of a State, as to whether a statute has repealed the provisions of a former act, was held conclusive on the Supreme Court. So also, the decision of the highest Court of a State that an act of such State has not been repealed, was followed by the Supreme Court. Peik v. Chicago, etc., Ry., 94 U. S., 164.

Even if there be a diversion of opinion between the members of the State Supreme Court such diversion, although a close one, does not prevent the opinion of the majority from becoming the decision of the Court, and as such, conclusive on the Supreme Court of the United States. Williams v. Eggleston, 170 U. S., at p. 311. This general current of decisions is approved in the latest case upon the subject. Hartford Fire Ins. Co. v. Chicago etc. R. Co., 20 Supreme Court Reporter (Nov. 1899), at p. 42.

The case of *The State ex rel*, *Abbott v. Beddingfield*, 34 So. E. Rep., 412, involved the construction of the Acts of the Legislature of 1899, repealing the Railroad Commission Act and establishing the Corporation Commission. The language of the Court is distinct, and its purpose is clear. It says this:

"It is established to be the law of this State, by Wood v. Bellamy, 120 N. C., 221, 27 S. E., 113; Day v. State Prison, 124 N. C., 362, 32 S. E., 748, and State v. Jordan, 124 N. C., 683, 33 S. E. 139, that an act is not repealed by the Legislature's saying it is repealed, when the same act or contemporaneous acts show that it is not repealed. And it is established to be the law of this State, by Wilson v. Jordan, supra, and the authorities there cited, and by Arendell v. Worth (at this term), 34 S. E., 232, that contemporaneous legislation about the same subject-matter is in pari materia, and may be read and construed together. It is established law in this State, by Hoke v. Henderson, 15 N. C., 1 (which has been approved in as many as forty cases decided by this Court, as shown in the concurring opinion of Justice Douglas in State v. Jordan), by Wood v. Bellamy, and by Day v. State Prison, supra, that a public office, to which there is attached a salary, is a vested interest-a property in the holder-and as such property holder he is protected by the law and Constitution of this State and the laws and Constitution of the United States. It is the settled law of this State (Wood v. Bellamy, Day v. State Prison, and State v. Jordan, supra), that the change of the name from "Railroad Commission" to that of "Corporation Commission" does not deprive the relator of his office-his legal and constitutional rights to hold said office. If we consider the two acts of 1899 in pari materia, and read them together, as we are bound to do, unless we disregard all the former decisions of this Court, we find that the two acts of 1899 did not repeal the Act of 1891 or the Act of 1897, but are amendatory thereof; that the reenactment of the Act of 1891 and the Act of 1897 amendatory thereof, in the same legislation that it is contended by defendant repealed them, had the effect to continue in force the acts of 1891 and 1897. State v. Williams, supra."

The same Court at the same term reiterated its conclusion in Abbott's case in State ex rel. Greene v. Owen, 34 So. E. Rep., 424, and in State ex rel. Gattis v. Guffin, Ibid, 429, and in State ex rel. McCall v. Webb, Ibid, 430: State ex rel. White v. Hill, Ibid, 432. The State ex rel. Abbott v. Beddingfield, is distinctly recognized in the State v. Southern Ry, Co., Mss. September Term, 1899, Supreme Court of North Carolina. There can be no doubt as to the conclusion of the Supreme Court of North Carolina. That Court holds that the Legislature, however distinctly it may declare its intention to repeal an act, can not repeal it so as to deprive an incumbent of his office, if by another act it attempts to clothe other persons with his duties. That, therefore, the attempt to repeal chapter 320, Acts of 1891, and its amendatory acts, is a nullity. That the new act establishing the Corporation Commission is but an amendment of the Railroad Commission Act, operative in every respect but the change of officials, and that the persons theretofore elected as Railroad Commissioners retain all the powers and duties theretofore devolving upon them, undergoing only a change of name to that of Corporation Commissioners.

Under the cases cited above from the Supreme Court of the United States, it would appear that this course of decisions of the Court of last resort of North Carolina, as to the force and effect of their own statutes, on a matter of local law, is obligatory on this Court. It must recede from its former ruling made cotemporaneously with these decisions of the North Carolina Supreme Court, but not brought to its attention. It is so ordered.

In the argument of the case in this Court four grounds were taken against the constitutionality of the action of the Corporation Commission.

1. It was denied that it had any power to levy the assessment complained of. 2. It was denied that the method adopted for assessing the value of railroad property differs so materially from that provided for assessing other property in the State of North Carolina, as to deny the complainants the equal protection of the law.

3: That there has been in the State of North Carolina a systematic and intentional under-valuation of real and personal property, other than railroad property, with the design to discriminate against railroads, and to cast upon them an undue share of the burdens of taxation, for the purpose of relieving other property of its just proportion of State taxation.

4. That there being this systematic and intentional undervaluation of real and personal property, other than railroad property, the property of complainants has been valued higher than that of individuals.

The first ground has been passed upon, and in deference to the decisions of the Supreme Court of North Carolina, is not sustained.

The three other grounds present Federal questions, dependent upon issues, both of fact and of law.

An examination of the affidavits filed, leads to no satisfactory conclusion, or to an inclination of opinion. They will be referred.

It was stated at the hearing that appeals in three of the cases have been

taken to the Circuit Court of Appeals, and have been perfected. These are therefore out of the reach of this Court. Ensminger v. Powers, 108 U.S., pp. 302.303.

It is ordered, adjudged and decreed, that each of the cases in the margin. except the three in which appeals have been taken and perfected, be referred to the Hon, J. E. Shepperd, Standing Master; that he take all testimony as to the matters of fact therein presented, and that he report the same to this Court, at the same time merely, however, to aid the Court, that he submit his conclusions thereon.

It is further ordered, that for the purpose of taking this testimony he be at liberty to hold references in any part of the State of North Carolina, which may suit the convenience of counsel as well as the witnesses. The counsel in the case to submit for the further order of this Court, an order directing when the references shall begin, the time the complainants may need to put in their testimony, the time which the defendants may need to put in their testimony. and the time required for the testimony in reply.

The restraining order heretofore made to continue in force, subject to the further order of this Court. CHARLES H. SIMONTON, Circuit Judge.

10th January, 1900.

# Opinion in the Matters Submitted to the Court by the Standing Master.

# THE UNITED STATES OF AMERICA-EASTERN DIS-TRICT OF NORTH CAROLINA-IN THE CIRCUIT COURT, FOURTH CIRCUIT- IN EQUITY.

SOUTHERN RAILWAY COMPANY, SEABOARD AND ROANOKE RAILROAD COMPANY, RJANOKE AND TAR RIVER RAILROAD COMPANY, RAL-EIGH AND GASTON RAILROAD COMPANY, RALEIGH AND AUGUSTA AIR-LINE RAILROAD COMPANY, ATLANTIC COAST LINE RAILROAD COMPANY OF VIRGINIA, CAROLINA CENTRAL RAILROAD COMPANY, WILMINGTON AND WELDON RAILROAD COMPANY, AND NORFOLK AND CAROLINA RAILROAD COMPANY,

vs.

# THE NORTH CAROLINA CORPORATION COMMISSION, AND OTHERS.

The Standing Master has submitted to the Court certain questions which have arisen in the course of his examination.

The complainants in their testimony in chief, produced evidence as to the taxes assessed on property in the county of New Hanover for the year 1893, having up for this purpose the Register of Deeds.

In the course of this examination they sought to prove the true value of the property of certain corporations, probably for the purpose of comparison with the assessed value for taxation of these corporations. To this end they issued subpænas *duces tecum*, and required the production of the books of such corporations and their examination.

Two questions arise, first, as to the competency and relevancy of an examination into the assessment for taxation of various parcels of property.

Second, as to the right of complainants to demand the production of the books of these private corporations and the examination of them. The discussion and decision of this last question has been postponed at the request of counsel on both sides.

As to the first question, counsel for defendants earnestly protest against this method of examination. They say if separate items of property are examined, in order to discover if the assessment of each is or is not its true value in money, the examination will be protracted *infinitum*.

The complainants allege that there is an established rule in North Carolina whereby all real and personal property, other than railroad property is assessed for taxation below its actual value in money. And so the action of the Corporation Commission in assessing railroad property at its actual value in money, creates a discrimination which is unlawful. If this alleged rule

## COMPLAINTS AND DECISIONS.

existed in resolution of the various boards of assessors, or in any compact between them, oral or written, or in any statutory enactment, the proper mode of proving it would be by evidence directly showing the existence of such rule. If, however, the existence of the rule can not be shown in this day, but is a matter of inference from a uniform course of conduct, then the only mode of proof is by showing a sufficient number of instances from which such a course of conduct could be inferred.

In the one case the conclusion would be reached a priori in the other a posteriore. In the one case we would go from the general to the particular. In the other, from particulars to the general. If, therefore, the complainants can not establish the existence of the rule except by inference, it is lawful for them to introduce evidence as to the particular instances from which they seek to establish the general rule.

During the examination the defendants propounded questions tending to show the value of the property of the road-bed and other property of the corporations complainant, complaining of the action of the Corporation Commission. Complainants object to this line of examination on the ground that the matter is not in this issue.

The Constitution of the State of North Carolina, and the Acts of Assembly passed under the authority thereof require all real and personal property in the State to be assessed for taxation at its actual value in money.

The Corporation Commission which is entrusted with the assessment of rail road property for taxation, assessed the property of the several complainants at a certain sum each. The complainants thereupon come into this Court, alleging that the method adopted with regard to them, differs materially from the method adopted with regard to all other real and personal property in the State, so that they are exposed to unjust discrimination. On that allegation they ask an injunction. On the truth of that allegation depends the action of this Court.

It can not assess the value of property, nor perform any of the functions of the assessor. It can not pass upon the assessment and say whether or not it be excessive, or whether it be illegal, irregularly imposed or unjust. R. R. Tax Cases, 92 U. S., 575. There must be some ground for the interference of a court of equity. And its interference can not go to the re-assessment of the property, but to the removal of the unlawful action.

In the present case we must assume that the corporation did its duty and fulfilled the constitutional and statutory requirement in assessing the railroad property. The amount of the assessment this Court can not question. The sole question is, does there exist in North Carolina a rule or practice universal enough to presume the existence of a rule whereby all real and personal property other than railroad property is assessed below its value for taxation.

The burden of showing this is on complainants. Until this burden is removed the inquiry must be directed to it. If it be removed, then it may possibly be competent for the defendants to show that if such a rule or practice does exist, it is applied also to the railroad companies, and as to them there is no discrimination.

The Standing Master will conduct the examination in accordance with these rulings. CHARLES H. SIMONTON,

April 11, 1900.

Circuit Judge.

# IN THE CIRCUIT COURT OF THE UNITED STATES-FOR THE EASTERN DISTRICT OF NORTH CARO-LINA.

## SOUTHERN RAILWAY COMPANY vs.

# THE NORTH CAROLINA CORPORATION COMMISSION, AND OTHERS, AND OTHER CASES.

SIMONTON, *Circuit Judge*. Of all the questions certified to the Court by the Standing Master every point has been answered but one. An officer or agent of a private corporation was served with a subpœna *duces tecum*, requiring him to bring into court the books of the corporation, with the purpose of opening them for examination. The witness very properly has so far obeyed the exigency of the subpœna as to produce the books. (Wharton on Ev., sec. 377.) He now objects to the examination of them upon the ground that his corporation is not a party to this suit, and that such an examination will betray all the secrets of the business of the corporation, would expose its business methods to the world, and might work to it irreparable injury.

In *Henry v. Travellers Insurance Co.*, 35 Fed. Rep., 15, a motion to compel the opening of the records of a corporation not a party to the suit, but whose records it is claimed would disclose something of importance to the litigation, was refused by Mr. Justice Brewer.

In re Pacific Railway Co. v. Cummins, 32 Fed. Rep., 250, Mr. Justice Field denied the authority of Congress to grant such power to a Commission created by it to examine the affairs of a debtor of the Government. He puts this on the ground of the right of personal security possessed by each citizen. That this right of personal security involves not merely the protection of his person from assault, but also the exemption of his private affairs, books and papers from the inspection and scrutiny of others. It may be that when one is a party to proceedings he may be compelled, on proceedings for discovery, to open his private books, proper interest being shown in the party seeking the discovery.

But I am of the opinion that the agent of a private corporation, not a party to the proceeding, can not be compelled to open for examination the books of the company and expose them to the scrutiny of third persons.

In U. S. v. Babcock. Fed. Coses No. 14,484, the subpœna required the production of certain telegraph messages. No objection whatever was made becausethis would work a betrayal of the business secrets of the company. In Russell v. McClellan, Fed. Cases No. 12,158, the person served with notice to produce books was a party to the cause. Kirkpatrick v. Pope Manufacturing Company, 61 Fed. Rep., 46, applies only to parties to the suit.

In re Hirsch, 74 Fed. Rep., 928, relates to public records. In Worthen v. Continental, etc., 15 Fed. Rep., 716, Judge Wallace states broadly the proposition contended for by complainants. It seems, however, that the main objection in that case was on the score of inconvenience. But even if the case goes to the length ascribed to it, the opinion of Brewer, J., is to the contrary. In this difference of persuasive authority, I prefer to side with him.

> CHARLES H. SIMONTON, Circuit Judge.

23d April, 1900.

# Classification of Freight.

Complaint was made to the Commission by the Furniture Manufacturing Companies of the State that the railroad companies had raised the classification on furniture, and asked that the old rate be restored.

It appearing to the Commission that the railroad companies were not conforming to the classification as adopted and approved by the Commission, on all classes of freight, a communication was addressed to the various companies that no other Classification than No. 25 of Southern Freight Classification with certain amendments had been authorized or approved by this Commission, and that a failure to comply with the classification as approved and authorized was illegal, and in violation of the statute regulating such matters, and penalties would be enforced.

The defendants filed new Classifications No. 27 and 28, and asked that they be substituted for No. 25.

The matter was called for hearing at a session of the Commission, November 14, 1900. Petitions were read from the Chamber of Commerce, Fayetteville, N. C., Wilmington Tariff Association and Charlotte Chamber of Commerce, protesting against the adoption of Classification No. 27 or 28 as proposed. The Traffic Managers of the various systems were heard.

After careful consideration it was ordered that the petition be denied, and that the application of Southern Freight Classification No. 25 be enforced until modified or changed by the Commission.

1 ------ 10

# Circulars.

#### Circular No. 11

JANUARY 3, 1900.

Rule No. 6, of the Rules Governing the Transportation of Freight, is amended to read as follows:

RULE 6. The freight rates prescribed by the Commission are maximum rates, which shall not be transcended by the railroads. They may carry, however, at less than the prescribed rates: *Provided*, that if they carry for less for one person they shall for the like service carry for the same lessened rate for all persons except as mentioned hereafter; and if they adopt less freight rates from one station, they shall make a reduction of the same per cent at all stations along the line of the road so as to make no unjust discrimination as against any person or locality. But when there are between any two points in this State two or more competing roads not under the same management or in the same system, then the longer line or lines, in order to give said points the benefit of competition, may reduce the rates between said two points below the standard tariff, without making a corresponding reduction at all stations along the lines of said roads: *Provided*, said reduction shall not make the rates less than the standard tariff rates for the shortest line between said points: Provided further, that before taking effect, the proposed change of rates shall be submitted to and approved by the Commission. When any special rate is made it shall be submitted to the Commission for approval, and such special rate shall not be withdrawn without thirty days notice to the Commission.

By order of the Commission.

H. C. BROWN, Clerk.

FRANKLIN MCNEILL, Chairman. February 7, 1900.

Circular No. 12

CHANGE IN CLASSIFICATION. (EFFECTIVE AT ONCE.)

FEBRUARY 7, 1900.

The classification of paper will be as follows:

Writing paper and book paper for blank books, whether in boxes, crates or bundles, with or without wooden frames, 2d class.

Printing paper for books, pamphlets or newspapers and blotting paper, whether in rolls or bundles, with or without wooden frames, C. L., A.

Same, L. C. L., 6th.

By order of the Commission.

H. C. BROWN, Clerk.

FRANKLIN MCNEILL, Chairman.

# COMPLAINTS AND DECISIONS

#### Circular No. 13. (Amending Circular No. 1)

#### RATES OF FREIGHT ON FERTILIZERS.

C. L. TEN (10) TONS MINIMUM. PER TON 2,000 POUNDS.

#### RALEIGH, October 18, 1900.

From and after this date, the maximum freight rates on Fertilizers, for distances over 270 miles, on all railroads in this State will be as follows:

280 miles and	over 270	 \$3.10 per ton.
290 miles and	over 280	 3.15 per ton.
300 miles and	over 290	 3.20 per ton.
310 miles and	over 300	 3.25 per ton.
320 miles and	over 310	 3.30 per ton.
330 miles and	over 320	 3.35 per ton.
340 miles and	over 330	 3.40 per ton.
350 miles and	over 340	 3.45 per ton.
360 miles and	over 350	 3.50 per ton.
370 miles and	over 360	 3.55 per ton.
380 miles and	over 370	 3.60 per ton.
390 miles and	over 380	 3.65 per ton.
400 miles and	over 390	 3.70 per ton.

On less than car-load shipments, rates may be made twenty per cent higher than above. The joint rates on two or more roads, not under the same management or control, shall be made on the basis of the sum of the locals of each road. less twenty per cent.

By order of the Commission.

H. C. BROWN, Clerk.

FRANKLIN MCNEILL, Chairman.


#### Circular No. 14.

RALEIGH, November 15, 1900.

From and after November 25, 1900, the maximum freight rate on Rough Logs. viz.: Dogwood, Hickory, Persimmon and Gumwood, per car-load of 40,000 pounds minimum, shall be as follows:

	DIS	TANC	JE.																		PF	ER CAR.
10	miles a	and	under	e			 	 	• • •	 	 • •											\$5.00
20	miles :	and	over	10			 	 		 	 											6.00
30	miles a	and	over	20			 	 		 	 	• •										7.00
40	miles a	and	over	30			 	 		 	 			•••								8.00
50	miles a	and	over	40			 	 		 	 											9.00
60	miles	and	over	50				 	••	 	 											10.00
70	miles	and	over	60			 	 		 	 											11.00
80	miles	and	over	70				 		 	 											12.00
90	miles	and	over	80			 	 		 	 											13.00
100	miles	and	over	90				 		 	 											14.00
Appl	icable 1	to al	ll rail	roa	ds																	
By o	rder of	the	Com	nis	sic	n.																
H. C	. BROW	N, C	lerk.								F	R	N	KL	IN	Μ	[c]	NE	ш	<b>.</b>	Ch	airma

FRANKLIN MCNEILL, Chairman.



# PART TWO.

ASSESSMENT OF RAILROAD PROPERTY, TELEGRAPH, TELEPHONE, EXPRESS, SLEEPING CAR. REFRIGERA-TOR, STEAMBOAT AND CANAL COMPA-NIES, FOR THE YEAR 1900.

ailroads in the State	
ed Valuation of R	ommission, for the Year 1900.
e Total Assess	S
Mile, and th	ina Corporation
Valuation per	North Carolina, as determined by the North Carolina Corporati
, the Assessed	as determined by the
umber of Miles	rolina, as dete
SIAIEMENT A Showing the Number of Miles, the Assessed Valuation per Mile, and the Total Assessed Valuation of Railroads in th	of North Ca
STATEMENT	

	1					
Name of Road.	Main Line	Valuation Per Mile.	Value of Track.	Rolling Stock.	Other Property.	Total Valuation.
ATLANTIC COAST LINE RAILROAD COMPANY-						
Atlantic and Yadkin Division13.40	158.01	\$8, 250	\$1, 303, 582.50	\$112,490.00 \$14,610.00	\$14,610.00	\$1,430,682.50
Cheraw and Darlington13	14.32	4,000	57, 280.00	2,650.00	3,450.00	63, 380. 00
Norfolk and Carolina	66.11	20,000	1, 322, 200, 00	95, 534.00	15, 590.00	1,433,324.00
Petersburg	7.18	25,000	179, 500.00	14,404.00	1,000.00	194,904.00
Southeastern	21.38	2,000	42.760.00	1,200.00	I, 200.00	45, 160. 00
Wilmington and Augusta	63.33	10, 500	664, 965. 00	66, 138. 00	9,520.00	740,623.00
Wilmington and Conway	25.00	3,000	75,000.00	12,000.00	380.00	87, 380. 00
Wilmington and Weldon	161.40	25, 000	4, 035, 000. 00	297, 374. 00	95,410,00	4,427,784.00
Albemarle and Raleigh	53.89	5,000	269,450.00	27, 470.00	10, 950. 00	307,870.00
Tarboro	14.38	20,000	267,600.00	16,455.00	5, 740-00	309,795.00
Scotland Neck	85.82	7,500	643,650.00	46, 353.00	23, 900. 00	713,903.00
Midland	21.50	3,000	64, 500.00	4,000.00	140.00	68,640.00
Wilson and Fayetteville	116.20	25,000	2, 905, 000, 00	271,671.00	30,950.00	3, 207, 621.00
Nashville	19, 20	3, 500	67, 200. 00	12, 207.00	2,960.00	82, 367.00
Clinton	13.43	3, 500	47,005.00	8, 758.00	1, 390.00	57, 153.00
Wilmington and Brunswick County Junction	I. 20	5,000	6, 000, 00			6,000.00
Washington	25.39	5,000	126,950.00	18,587.00	11, 625.00	157, 162 00
Wilmington Dummy Line	1.25	5,000	6,250.00	1,000.00		7, 250.00
Wilmington, New Bern and Norfolk	86.21	5,000	431, 050. 00	42,085.00	16,415.00	489, 550.00
	955.20		12, 534, 942. 50	I, 050, 376. 00 245, 230. 00	245,230.00	13, 830, 548. 50

2

# N. C. CORPORATION COMMISSION.

SOUTHERN RAILWAY COMPANY-OWNED LINES AS FOLLOWS:						
Atlantic, Tennessee and Ohio	45.00	8,000	360, 000. 00	13, 765.00	5,325.00	379, 090. 00
Charlotte, Columba and Augusta	11.48	20,000	229, 600. 00	11, 360.00	11,890.00	252, 850.00
Northwestern North Carolina-					110	
Greenshoro to Winston	25.37	12,000	000 689 000			
Winston to Wilkesboro	74.78	8,000	f 902,000.00	25, 015, 00	13, 515.00	941, 210. 00
Oxford and Clarksvil/e	49.33	5,000	246,650.00	18, 200.00	4,925.00	269, 775.00
Oxford and Henderson	12.72	5,000	63, 600. 00	2,860.00	2,925.00	69, 385. 00
Piedmont	42.73	25,000	1,068,250.00	118, 390.00	29, 210, 00	1, 215, 850.00
Statesville and Western	20.36	3,000	61, 080.00	2,920.00	3, 450, 00	67,450.00
Western North Carolina-						
Salisbury to Paint Rock 13. 29	185.48	16,000	1 2 476 220 000	243, 305.00	38, 975.00	
Asheville to Murphy	122, 16	4,000	5,450,320,00	50,925.00	6,975.00	3, 700, 500, 00
LEASED OR OTHERWISE AS FOLLOWS-	589.41		6,388,180.00	456, 740.00	117,190.00	6, 962, 110.00
	43.19	20,000	863,800.00	78, 195.00	15,115.00	957, 110. 00
Atlantic and Yadkin 18.74	161.08	8, 250	1, 328, 910. 00	105, 433.33	10,515.00	1,444,858.33
Asheville and Spartanburg	41.92	8,000	335, 360. 00	30, 710.00	4, 075.00	370, 145.00
Danville and Western	7.80	2,500	19, 500. 00		I,200.00	20, 700. 00
High Point, Randleman, Ashboro and Southern	26.78	4,500	120, 510. 00	5,845.00	4,370.00	130,725.00
2,70 23,20 North Carolina	225.90	20,000	4, 518, 000. 00	114,708.00	63, 015, 00	4,695,723.00
Southern Railway				399,292.00		399, 292.00
North Carolina Midlaud	53.51	2, 600	139, 126.00	2,880.00	3,450,00	145,456.00
Southern Railway interest in Raleigh Station					10,000.00	10,000,00
State University	10.14	2,100	21, 294.00	2,705.00	1,050.00	25, 049. 00
Yadkin	41.00	3,000	123,000.00	5, 635.00	3,300.00	131,935.00
North and South Carolina Division	3.73	1,500	5, 595.00			5, 595.00

ASSESSMENT OF RAILROAD PROPERTY.

SIALEMENT A CONTINUED	A	nana.			*	
Name of Road.	Main L,ine.	Valuation Per Mile	Value of Track.	Rolling Stock.	Other Froperty.	Total Valuation.
SOUTHERN RAILWAY COMPANY-LEASED LINESContinued.						
Atlantic and Danville	22,00	\$7,000	\$154,000.00	\$17,354.26	\$675.00	\$172,029.26
	637.05		7, 629, 095. 00	762,757.59	116, 765.00	8, 508, 617.59
	1,226.46		14,017,275.00	1, 219, 497.59	233, 955,00	15,470,727.59
SEAHOARD AIR LINE SVSTEM— Carolina Central	6 40	10,000	2,646,000.00	112, 5 (8.96	57, 035, 00	2, 815, 573.96
hern	41.40	5,000	207,000.00	16, 151.00	5, 310, 00	228, 461. 00
Georgia, Carolina and Northern	14.40	10,000	144, 000.00	3, 115.47	1,810.00	148, 925.47
I,ouisburg	10.00	5,000	50,000.00		1,000.00	51,000.00
Seaboard Air J,ine	7.50	15,000	112,500.00	3, 835. 93	1,300.00	117, 638. 93
Palmetto	7.00	2,000	14,000.00	2, 836. 39	100.90	16, 936. 39
Pittsboro	11. 20	2,100	23, 520, 00		320.00	23, 840.00
M. T. and Dep. Co., Trustee for R. and G. R. Co				80,495.99		80,495.99
Raleigh and Gaston 2.51	98.74	25,000	2,405,000.00	151,065.30	30,197.00	2, 586, 262. 00
M T. and Dep Co, Trustee for R. and A. R. R. Co				80,152.67		80,152.67
Raleigh and Augusta	106.68	15,000	1, 600, 200. 00	10,472.88	16,885,00	1, 627, 557.88
Roanoke and Tar River	32.30	8,000	258,400.00	9,040.27	4,635.00	272,075.27
M. T. and Dep. Co., Trustee for S. and R. R. R. Co				15, 240.90		15, 240, 90
Seaboard and Roanoke	18.29	25,000	457, 250, 00	31,225.58	3, 185.00	491, 660. 58
Wilmington Railway Bridge Company	2.40		50,000.00			50,000,00
	620.91		7, 967, 870.00	516, 174.04	516, 174. 04 121, 777.00	8,605,821.04

STATEMENT A. -- Continued.

4

# N. C. CORPORATION COMMISSION.

MISCELLANEOUS ROADS					1	
Aberdeen and Rock Fish	38.50	I, 750	67, 375, 00	3,600.00	300.00	71, 275.00
Aberdeen and Ashboro	76.75	2, 300	176,525.00	21, 180.00	6,450.00	204,155.00
Atlantic and North Carolina	95.00	6, 500	617, 500.00	50, 237, 00	66, 593. 08	734, 330. 08
Atlanta, Knoxville and Northern	13.10	3, 500	45,850.00	1,600.00	500.00	47,950.00
Cape Fear and Northern	20.00	2,000	40,000.00	14, 875.00	2, 372. 50	57, 247.50
Caldwell and Northern	10.60	1, 725	18, 285.00	5,868.69	175.18	24,328.87
Carthage	18.50	2, 050	37, 925. 00	7.875.00	1, 225.00	47, 025.00
Cashie and Chowau	21.00	1,910	41, 110.00	4,415.00		45, 525.00
Carolina and Northwestern	72.30	3,000	216, 900. 00	14,427.60	3,000.00	234.327.60
Mount Airy and Eastern	5.00	1,000	5,000.00	1,780.00	-	6, 780. 00
Durham and Charlotte	21.70	2,000	43,400.00	2,475.00	470.00	46, 345. 00
East Tennessee and Wes ern North Carolina	3.00	3,500	10, 500.00	2,991.52		13,493.52
East Carolina	7.57	I,000	7,570.00	3, 900. 00	275.00	11,745.00
Kgypt	8.00	2,000	16, 000. 00	7, 275.00	500.00	23,775.00
Liuville River	12.00	1,000	12, 000.00		135.00	12, 135. 00
Moore County	12.50	I, 530	19, 125. 00	5,010.00	350.00	24, 485. 00
Northampton and Hertford	7.84	2,275	17, 836.00	2, 500.00	200.00	20,536.00
Norfolk and Southern	53.47	15, 200	802, 050.00	260 063 00	12 Son on	1 303 507 00
Pautego Division	29.80	3, 275	97, 595.00	,	00 • 060 f= t	00 ·/ 60 · - 0 · · ·
New Hanover Transit Company	4.00	2, 250	9,000.00	2,000.00		11,000.00
Raleigh and Cape Fear	18.50	2,000	37,000.00	11, 275.00	850.00	49, 125. 00
Norfolk and Western	45.65	8,000	365, 200.00	23, 996. 15	22, 310.00	411,497.15
Lynchburg and Durham Division	41.69	5, 250	218, 872. 70	23, 996. 15	13, 549, 20	256, 417.65
Carolina Northern	5.00	500	2, 500. 00	1,907.50	775.00	5, 182.50
Red Springs and Bowmote	21.00	800	16,800.00	3,650.00	150.00	20, 600. 00
South Carolina and Georgia	62.80	5,000	314, 000, 00	18, 525.00	2, 500. 0	335, 025, 00

 $\mathbf{5}$ 

Name of Road.	Main Line.	Valuation Per Mile	Value of Track.	Rolling Stock.	Other Property.	Total Valuation.
MISCELLANEOUS ROADS-Continued.						
Suffolk and Carolina	25.50	\$2,500	\$63, 750.00	\$6,466.67	\$656.00	\$70, 872.67
Transylvania Railway Company.	21.00	2,500	52, 500.00	7, 050.00	615.00	60, 165, 00
Warrenton	3.00	2,080	6, 240. 00	1, 315.00	700.00	8,255.00
Wellington and Powellsville	24.00	1,500	36,000.00	8, 130-00	1,950.00	46, 080.00
Wilmington Sea Coast	18.11	3,000	35, 430.00	6, 100.00	250.00	41,780.00
I,awndale	00.0	2,000	18,000.00	2,500.00		20, 500, 00

STATEMENT A-Continued.

# N. C. CORPORATION COMMISSION.

4, 194, 905.54

42, 102, 002.67

3, 320, 882.91 770, 693 76

-----

Grand total .....

Winton ---

534, 835. 28 169, 731.76 7,850.00

30, 350.00

----

22, 500.00 3,490,338.50 38,010,426.00

1,500

15.00 834.58 3,637.15

Miles.	955• 20	1, 226.46	620,91
	iue .		Je
		2	E.

11	≥	
15		
11	_	۰.
	^	•
1		
1	CLL	1
-12	5	2
	-	4
1		2
	-	1
	. 1	
11		2
		2
1		-
1	L	1
	5	
	-	1
	1	2
	ρ	1
	<	
	-	٠
	C F	5
	-	2
	e.	
		1
	۰.	6
	ρ	
		1

Atlantic Coast Line	955• 20	\$13,830,548.50
Southern Railway	I, 226.46	15,470,727.59
Seaboard Air Line	620,91	8,605,821.04
Miscellaneous Roads	834.58	4, 194, 905. 54
Total	3, 637, 15	42, 102, 002.67
Puliman Company		150, 832, 21
Western Union Telegraph Company		I, 000, 000, 00
Atlautic Postal Telegraph Cable Company		50,000.00
Miscellaneous Telegraph Companies		4,000.00
Telephone Companies		80, 123, 00
Steamboat Companies		267, 454. 00
Refrigerator Companies		5,656.11
		43,660,067,99

STATEMENT B.-Showing Railroads, Assessed Value, Apportioned to Counties and Towns in Proportion to Mileage.

The following is a list of Rai:roads in North Carolina, and valuation placed thereon for State. County and Municipal taxation for the year 1900, by the North Carolina Corporation Commissiou.

Name of Road.	County.	Name of Town.	Distance.	Valuation Per Mile.	Total Assessed Value.
ATLANTIC COAST LINE SYSTEM.					
Wilmington and Weldon	New Hanover		9.42	\$27,433.60	\$258, 424. 57
Road-bed, etc , at \$25 000 per mile for 161 40 miles-\$4, 035, 000.00	Pender		25. 19	27,433.60	691, 052.54
Rolling stock \$297, 374.00	Duplin		33.96	27,433.60	931, 645. 26
	Wayne		29.76	27,433.60	816, 424. 11
	Wi son		19.81	27,433.60	543, 459. 73
4, 4	Nash		11.18	27, 433. 60	306,707.72
Average valuation per mile 27, 433.00	Edgecombe		10.15	27,433.60	278,451.10
	Halifax		21.93	27, 433.60	601, 6:8.97
		Wilmington	1.57	27,433.60	43,070.76
		Burgaw	1.00	27, 433. 60	27,433.61
		Wallace	.50	27,433.60	13,716.81
		Magnolia	1.00	27, 433. 60	27,433.61
	1	Warsaw	1,00	27, 433.60	27,433.61
		Faison	.68	27,433.60	18, 654.86
		Mount Olive	.67	27,433.60	18, 380. 52
		Goldsboro	1.90	27,433.60	52, 123.85
		Pikeville	.65	27,433.60	17, 831.85
		Fremont	.85	27, 433.60	23, 318. 57
		Black Creek	.51	27, 433.60	13, 991. 14
		Wilson	18.	27, 433.60	22, 221. 22

8

# N. C. CORPORATION COMMISSION.

klm City 5º 27,433.6º 13,716.8º	Rocky Mount 1.13 27, 433.60 30, 999.98	Battleboro 13, 716.80	Whitaker I.00 27,433.60 27,433.61	Knfield 1.00 27,433.60 27,433.61	Weldon I. 20 27, 433. 60 32, 920. 33	8.89 5,712.93 50,787.99	34.42 5,712.93 196,639.18	6.71 5,712.93 38,333.78	3.87 5,712.93 22,109.05	Tarboru 5,712.93 6,855.52	Princeville 2,570.82	Conetoe57 5,712.93 3,256.37	Bethel 5, 712. 93 I, 542.49	Robersonville	Kverett	Williamston	Jamesville 37 5, 712, 93 3, 256, 37	Plymouth 742.68	Parmele	11.46 27,604.31 316,345.41	30.88 27,604.31 852,421.15	6.42 27,604.31 177, 219.67	32.74 27,604.31 903,765.16	34.70 27,604.31 957,869.61	Lucama
H	a	8	M	ш	A	Edgecombe	,450.00 Pitt	Martin	Washington			3,712.93	g	24	н	M		4	A	Wilson	,000.00 Johnston	Harnett	Cumberland	Robeson	3, 20/, 021.00
						Albemarle and Raleigh Branch	Road-bed, etc., at \$5,000 per mile for 53.89 miles- \$269,450.00	Rolling stock \$27,470.00	Depots and other property 10,950.00	Total valuation	mile									Wilson and Fayetteville Branch	Road-bed, etc , at \$25,000 per mile for 116.20 miles-\$2, 905,000.00	Rolling stock 5271,671.00	Depots and other property 30, 950,00	Total valuation	

ASSESSMENT OF RAILROAD PROPERTY.

	"nan TIM TO	mann.			
Name of Road.	County.	Name and Town.	Distance.	Valuation Per Mile.	Total Assessed Value.
ATLANTIC COAST LINE-Continued.		Kenly	.50	\$27,604.31	\$13, 802. 15
		Selma	.92	27, 604.31	25, 395, 95
		Four Oaks	.53	27, 604. 31	14, 630. 28
		Benson	.50	27,604.31	13, 802. 15
		Dunn	I.00	27,604.31	27,604.31
		Fayetteville	1.36	27, 604.31	37, 541.86
		Hope Mills	I. 50	27,604.31	41,406.45
		Rowland	I.00	27, 604. 31	27,604.31
		Rennert	2.00	27,604.31	55, 208. 62
		Pembroke	. I,00	27, 604.31	27, 604.31
Clinton Branch	Duplin		3.00	4, 255.62	12, 766.86
Road-bed, etc , at \$3, 500 per mile for 13.43 miles \$47, 005.00	Sampson		10.43	4, 255.62	44, 386.14
Rolling stock		Warsaw	.46	4, 255.62	1,957.58
Depots and other property 1,390.0c 10,148.00		Clinton	.45	4, 255.62	1,915.03
Total valuation					
Valuation per mile 4, 255.62					
Midland Branch	Wayne		8.76	3, 192.55	27,966.81
Road-bed, etc., at \$3,000 per mile for 21.50 miles- \$64,500.00	\$64, 500.00 Johnston		12.74	3, 192.55	40,673.19
Rolling stock					
Depots and other property 140.00 4,140.00					
Total valuation					2
Valuation per mile 3, 192, 55			a		

STATEMENT B.-Continued.

10

# N. C. CORPORATION COMMISSION.

						AS	SE	SSM	IENT	0	F	RA:	ILF	ROA	D P	RO	PEI	RTY	Υ.		•				11
82,367.00	986.69	2, 874. 26	2, 874.26			87,380.00	3,495.20	3, 669, 96				309, 795. 00	5, 385, 87					215, 618. 34	144,743.79	261, 453.88	92,086.99	8, 318, 61	1, 913. 28	9,483.21	6, 155.77
4, 289.94	4, 289. 94	4, 289. 94	4, 289.94			3, 495.20	3, 495. 20	3, 495. 20	1			21, 543.46	21,543.46					8, 318.60	8, 318, 60	8, 318, 60	8, 318.60	8, 318.60	8,318.60	8, 318, 60	8,318.60
19.20	. 23	67	-67		<b>N</b> .	25.00	1.00	1. 05	N. M			14.38	.25				1	27.92	17.40	31.43	11.07	I. 00	.23	I.74	.74
	Rocky Mount	Springhope	Nashville				Chadbourne	Boardman					Tarboro									Scotland Neck	Hobgood	Conoho	Greenville
Nash						Columbus						Edgecombe						Halifax	Martin	Pitt	I,enoir				
	\$67, 200.00		15, 167.00	82, 367.00	4, 289.94		\$75,000.00		12,380.00	87,380.00	3, 495. 20		\$287,600.00		22, 195.00	309,795.00	21,543.46		\$643,650.00			70, 233.00	/13,903.00 8 218 60	0, 510, 00	
Nashville Branch	Road-bed, etc., at \$3, 500 per mile for 19, 20 miles-	Rolling stock \$12, 207.00	Depots and other property2,960,00	Total valuation	Valuation per mile	Wilmington, Chadbourne and Conway Branch	Road-bed, etc., at \$3,000 per mile for 25 miles	Rolling stock \$12,000.00	Depots and other property 380.00	Total valuation	Valuation per mile	Tarboro Branch	Road-bed, etc., at \$20,000 per mile for 14.38 miles. \$287,600.00	Rolling stock \$16,455.00	Depots and other property 5,740.00	Total valuation	Valuation per mile	Scotland Neck Branch	Road-bed, etc., at \$7,500 per mile for 85.82 miles	Rolling stock \$46, 353. 00	Depots and other property 23,900.00		Toduction per mile	valuation per mite	

Name of Road.	County.	Name of Town.	Distance.	Valuation Per Mile.	Total Assessed Value.
ATLANTIC COAST LINB-Continued.		Ayden	.36	\$8, 318.60	\$2,994.70
		Grifton	•59	8, 318, 60	4,907.98
		Kinston	.36	8,318.60	2, 994. 70
		Parmele	I.00	8, 318.60	8, 318. 61
Washington Branch	Martin		.42	6, 189. 91	2, 599.76
Road-bed, etc , at \$5,000 per mile for 25.39 miles \$126.950.00 Pitt	Pitt		18.35	6, 189.91	113,584.99
Rolling stock \$18,587.00	Beaufort		6.62	6, 189.91	40, 977.25
Depots and other property 11,625,00 20,212,00		Washington	26.	6, 189.91	6,004.22
Total valuation 157, 162, 00		Parmele	• 34	6, 189, 91	2, 104.75
Valuation per mile 6, 189, 91					
Wilmington, New Bern and Norfolk Branch	New Hanover		11.92	5, 678.57	67,688.62
Road-bed, etc., at \$5,000 per mile for 86.21 miles \$431,050.00 Pender	Pender		12.75	5, 678.47	89, 437-57
Roliing stock \$42,085,00	Onslow		36.31	5, 678.57	206, 189.08
Depots and other properly 16,415.00	Jones		15.79	5,678.57	72, 628.98
	Craven		9.44	5, 678. 57	53, 605.75
40		Wilmington	.42	5, 678.57	2, 385.00
valuation per mile 5,070.57		Jacksonville	.64	5, 678. 57	3, 634, 29
		Pollocksville	.49	5,678.57	2, 782. 50
		New Bern	I. 20	5, 678. 57	6, 814. 29

STATEMENT B-Continued.

12

# N. C CORPORATION COMMISSION.

Southeastern	Robeson		21.21	2.112.25	44.800.92	
Road-bed, etc., at \$2,000 per mile for 21.38 miles. \$42,760.00	Columbus		. 17	2, 112.25	359. 08	
Rolling stock \$1,200.00						
Depots and other property 1, 200, 00 2, 400, co						
Total valuation			-			
Valuation per mile2,112.25						
Cheraw and Darlington	Anson		13.90	4,425.97	61,521.09	AS
Road-bed, etc., at \$4,000 per mile for 14 32 miles. \$57,280.00	Richmond		.42	4,425.97	1,858.91	SE
Rolling stock \$2,650.00		McFarland	1.00	4,425.97	4, 425.98	SSM
Depots and other property 3,450.00 6 100 00		Morven	1.00	4,425.97	4.425.98	EN
Total valuation 63. 380.00		Gibson	.42	4,425.97	1,858.91	т
						OF
	Northampton		7.18	27, 145.40	194,904.00	RA
Road-bed, etc , at \$25,000 per mile for 7.18 miles \$179,500.00						ILF
Rolling stock \$14,404.00						ROA
Depots and other property 1,000,00						D
Total valuation 194,000						РКО
Valuation per mile 27, 145.40						PE
Norfolk and Carolina	Gates		14.84	21,680.89	321, 744.49	RTY
Road-bed, etc., at \$20,000, per mile for 66.11 miles-\$1, 322, 200.00	Hertford		14.53	21,680.89	315,023.41	ř.
Rolling stock	Bertie		13.09	21, 680, 89	283, 802. 92	
Depots and other property 15,590.00	Halifax		13. 24	21,680.89	287,055,06	
	Edgecombe		10.41	21,680.89	225, 698.12	
1.1		Ahoskie	.46	21,680.89	9, 973. 21	
V (11441)011 1/21 111112 21,000,09		Kelford	.56	21,680.89	12,141.30	
		Hobgood	17.	21,680.89	15, 393.43	13

Name of Road.	County.	Name and Town.	Distance.	Valuation Per Mile.	Total Assessed Value.
ATLANTIC COAST LINE-Continued.		Tarboro	. 22	\$21, 680. 89	\$4, 769.80
Wilmington, Columbia and Augusta	Brunswick		12.88	11, 694.66	150, 627.25
Road-bed, etc., at \$10, 500 per mile for \$63.33 miles- \$664, 965.00	Columbus		50.45	11, 694. 66	589,995.75
Rolling stock \$66, 138.00		Fair Bluff	I. 00	11, 694.66	11,694.66
Depots and other property9,520.00 75,658.00		Cerro Gordo	.78	11, 694.66	9, 121.84
Total valuation		Chadbourne	1.00	11,694.66	11,694.66
e.		Whiteville	1.06	11,694.66	12, 396. 34
Wilmington Dummy Line	New Hanover		1. 25	5,800.00	7,250.00
Road-bed, etc , at \$5,000 per mile for 1 25 miles \$6, 250.00		Wilmington	1.25	5,800.00	7, 250.00
Rolling stock 1,000.00			•		
Total valuatior					
Valuation per mile 5, 800.00					
Wilmington and Brunswick County Junction	New Hanover		1.20	5,000.00	6,000.00
Road-bed, etc , at \$5,000 per mile for 1 20 miles \$6,000 00		Wilmington	I 20	5,000.00	6, 000. 00
Rolling stock				P.	
Depot and other property					
Valuation per mile					
Atlantic and Yadkin	New Hanover		6.40	9, 051.37	57,948.03
Road-bed, etc , at \$8, 250 per mile for 158.01 miles-\$1, 303, 582.50	Pender		21.90	9,054.37	198, 290.91
Rolling stock \$112,490.00	Richmond		99.66	9, 054.37	87,465.30
Depots, etc	Sampson		38.92	9, 054.37	352, 396.45
Total valuation	Cumberland	*	30.93	9,054.37	280,051.96
			•		

.

STATEMENT B-Continued.

123, 139. 56	94, 165-55	237, 224.74	4, 527. 19	25, 804.98	9, 054. 38	5, 432. 63	13, 581.57	9, 054. 38	9, 235.45	10, 747. 28	129, 818, 60	94, 703. 73	349, 020. 50	325, 610.60	341, 252. 68	292,623.90	271, 342. 16	254,316.77	186, 215. 21	165,997.56	226, 650 • 51	167,274.46	10, 640. 87	3, 192. 26	5, 320, 43	12, 769. 04
9, 054. 37	9, 054.37	9, 054.37	9, 054.37	9,054.37	9,054.37	9, 05437	9,054.37	9,054.37	9,054.37	10, 640.87	10,640.87	10, 640.87	10, 640.87	10, 640.87	10,640.87	10,640.87	10, 640.87	10, 640. 87	10,640.87	10,640 87	10,640.87	10, 640.87	10,640.87	10,640.87	10,640.87	10, 640. 87
13.60	10.40	26.20	.50	2.85	I.00	.60	1.50	1.00	1.02	1.01	12.20	8.90	32.80	30.60	32.07	27.50	25.50	23.90	17.50	15.60	21.30	15.72	00 I	.30	.50	I. 20
			Roseboro	Fayetteville	Jonesboro	Sanford	Hope Mills	Red Springs	Maxton							······							Wilmington	L,umberton	Maxton	Laurinburg
Harnett	Moore	Robeson								New Hanuver	Brunswick	Columbus	Bladen	Robeson	Richmond	Anson	Union	Mecklenburg	Gaston	I,incoln	Cleveland	Rutherford				
					the second se				SEABOARD AIR LINE SYSTEM.	Carolina Central	Road-bed, etc., at \$10,000 per mile, 264 60 miles\$2,646,000.00	Rolling stock\$112, 538, 96	Depots, etc	Total valuation												

be
P
in.
at
5
4
8
IN
N
Ξ
M
2
A
E
S

Name of Road.	County.	Name of Town.	Distance.	Valuation Per Mile.	Total. Assessed Value
SEABOARD AIR LINE SYSTEM-Continued.		Rockingham	.50	\$10,640.87	\$5, 320.43
		I,ilesville'	I. 00	10,640.87	10,640.87
		Polkton	I.00	10, 640. 87	10, 640.87
		Marshville	I.00	10,640.87	10, 640.87
		Monroe	.70	10, 640.87	7,448.61
		Matthews	.90	10, 640. 87	9,576.78
		Charlotte	I. 10	10,640.87	11, 704.96
		Mt. Holly	I. 30	10,640.87	13, 833. 13
		Stanly Creek	.50	10,640.87	5, 320.43
		Cherryville	I.00	10,640.87	10, 640.87
		Lincolnton	.90	10,640.87	9.576.78
4		Waco	I.00	10,640.87	10,640.87
		Shelby	I. IO	10,640.87	11,704.96
		Ellenboro	I. 30	10,640.87	13, 833. 13
		Hamlet	1.51	10,640.87	16,067.71
Durham and Northern	Vance		7.50	5, 518. 38	41, 387.87
Road-bed, etc , at \$5,000 per mile, 41 40 miles \$207,000.00	Granville		22.36	5.518.38	123, 391.01
Rolling stock 16, 151, 00	Wake		1.15	5, 518. 38	6, 346. 14
Depots, etc 5,310.00	Durham		10.39	5, 518. 38	57,335.98
		Henderson	. 65	5, 518.38	3, 586.95
·7		Durham	1.03	5, 518.38	5, 683. 93
valuation per mile	111 · · · ·				1

R	Raleigh and Augusta	Wake		23.50	15,256.45	358.526.52
	Road-bed, etc at \$15,000 per mile, 106 68 miles\$1,600,200,00	Chatham		15.95	15. 256. 45	243. 340. 35
	Rolling stock	Moore		38. 50	15. 256 AE	E87 372 35
2-	Depots, etc 16,885.00	Richmond		28.73	15, 256, 45	428. 217. 75
	Total valuation 7.55.80		Raleigh	. 20	15, 256.45	3, 051.29
-2	Valuation per mile		Cary	1.10	15, 256. 45	16, 782.09
;			Apex.	1.04	15, 256.45	15, 866, 71
			Sanford	I. 00	15, 256.45	15, 256.45
			Cameron	1.20	15, 265.45	18, 307.74
			Manly	1.00	15, 256. 45	15, 256. 45
			Southern Pines	I.46	15, 256. 45	22, 274.41
			Keyser	I.00	15, 256.45	15, 256.45
			Aberdeen	I.00	15, 256, 45	15, 256. 45
			Hamlet	66•	15, 256. 45	15, 103, 88
			Hoffman	1.08	15, 256. 45	16,476.96
			Gibson	.31	15, 256. 45	4.729.50
š	Seaboard Air Line	Warren		7.50	15, 685, 19	117, 638, 93
	Road-bed, etc., at \$15,000 per mile, 7.50 miles \$112,500.00					
	Rolling stock					
	Depots, etc					
	Total valuation17,638.93					
	Valuation per mile 15,685,19					

			and and an end of the second second		
Name of Road.	County.	Name of Town.	Distance.	Valuation Per Mile.	Total Assessed Value.
Staboard AIR LINE-Continued.					
Raleigh and Gaston	Wake		18.74	\$26, 884. 22	\$503,810.29
Road-bed, etc., at \$25,000 per mile for 96.20 miles-\$2,405,000.00 Franklin	Franklin		12.91	26, 884. 22	347, 075. 28
Rolling stock \$151,065.00	Vance		20.85	26,884.22	560, 535. 99
Depots and other property 30, 197.00	Warren		23.71	26, 884. 22	637, 424. 87
	Halifax		66.91	26, 884. 22	537,415.57
2,5		Raleigh	.90	26,884.22	24, 195.80
Valuation per mile 26,884.22		Wake Forest	I.00	26, 884.22	26, 884. 22
		Youngsville	.50	26, 884. 22	13,442.11
		Franklinton	.80	26, 884. 22	21,507.38
		Kittrell	• 30	26, 884. 22	8,065.26
		Henderson	1.40	26, 884. 22	37,637.91
		Macon	I. 00	26, 884. 22	26,884.22
		L'ittleton	I.40	26, 884. 22	37, 637.91
		Weldon	.40	26, 884. 22	10, 753. 69
		Vaughan	.85	26, 884. 22	22, 851.58
Georgia, Carolina and Northern	Union		14.40	10, 342. 05	148, 925.47
Road-bed, etc , at \$10,000 per mile for 14.40 miles. \$144,000.00		Monroe	.78	10, 342. 05	8, 066. 80
Rolling stock \$3, 115.00		Waxhaw	.31	10, 342.05	3, 206. 03
Depots and other property 1, 810.00 4,925.47			1.54.5		
Total valuation 148,925.47			1		
Valuation per mile 10, 342. 05					

18

Louisburg	Franklin		10.00	5,100.00	51,000.00
Road-bed, etc., at \$5,000 per mile for 10 miles \$50,000.00	.00	Louisburg	.48	5, 100.00	2,448.00
Rolling stock		Franklinton	. 16	5, 100, 00	816.00
Depots and other property \$1,000.00 1,000.00	00.				
Total valuation 51,000,00	00				
Valuation per mile 5, 100, 00					
Roanoke and Tar River	Northampton		24.70	8,423.38	208, 057, 55
Road-bed, etc., at \$8, oco per mile for 32.30 miles \$258, 400.00	. 00 Bertie		7.60	8, 423.38	64,017.72
Rolling stock		Kelford	.57	8, 423.38	4,801.33
Depots and other property 4,635.00 13,675.27	. 27		1	1	ENT
Total valuation272,075.27	. 27				01
Valuation per mile 8,423.38	. 38		+ -		
Seaboard and Roanoke	Northampton		17.97	26, 581.39	483, 05.854 V
Road-bed, etc., at \$25,000 per mile for 18.29 miles- \$457,250.00	.00 Halifax		.32	26, 881. 39	8,602.04
Rolling stock		Seaboard	. 1.00	26, 881. 39	26, 881. 39
Depots and other property 3, 185, 00	Q	Gary's	1.50	26,881.39	40,322.08
0,41410.00	. 50	Weldon	.32	26, 881.39	8,602.04
ite		Margarettsville	1.00	26,881.39	26,881.39
	Richmond		2.00	2,419.48	16, 936.39
Road-bed, etc., at \$2,000 per nile for 7 miles \$14,000,00	<i>.</i>	Hamlet	. 24	2,419.48	580.68
Rolling stock					
Depots and other property 100 00 2.936.39	.39				
Total valuation 16, 936. 39	• 39				
Valuation per mile 2,419.48	.48	,		-	

	and the second second second the second s				
Name of Road.	County.	Name of Town.	Distance.	Valuation Per Mile.	Total Assessed Value.
SEABOARD AIR LINE-Continued. Pittsboro	Chatham		11.20	\$2.12%.57	\$21.840.00
Road-bed, etc., at \$2, 100 per mile for 11.20 miles \$23,520.00		Pittsboro	.33	2, 128.57	702.43
Kolling stock         \$320.00           Depots and other property         \$320.00					
Total valuation	•				
Valuation per mile 2, 128.57					
Wilmington Railway Bridge Co	New Hanover		2.36	20,833.33	49, 166. 67
Road-bed, etc., at \$ per mile for 2.40 miles \$50,000.00	Brunswick		+o.	20, 833. 33	833.33
Rolling stock					
Depots and other properly				4	
Total valuation					
Valuation per mile 20, 833. 33					
Mercantile Trust and Deposit Co., Trustee for R and G R. R. Co., Wake	Wake		18.74		15, 680. 82
Rolling stock \$80, 495. 99	Franklin		12.91		10, 802. 53
g6.20 miles	Vance		20.85		17,446.38
Valuation per mile \$536.75	Warren		23.71		19, 839. 50
	Halifax		- 66.61		16, 726. 76
		Raleigh	. 90		753. 08
		Wake Forest	1.00		836.76
		Youngsville	.50		418.38
		Franklinton	. 80		669.41

20

							ASS	ES	5M I	ENT	r o	F	RA	ILI	ROA	D	PR	OP	ER	TY.							21
251.03	1,171.46	836.76	711.24	1, 171.46	334.70	17, 656. 43	11,983.83	28,926.49	21, 585.92	150.27	826.57	781.39	751.34	901.60	751.34	1,096.95	751.34	751.34	811.44	743.82	232.91	14,974.26	266.65	833. 29	833. 29	I, 249.82	266. 65
										1		-															
. 30	I.40	I, 00	.85	1.40	.40	23.50	15.95	38.50	28.73	. 20	I. 10	I.04	1.00	I. 20	I.00	I.46	I. 00	I, 00	I. 08	66.	.31	17.97	.32	I, 00	I, 00	. I.50	.32
Kittrell	Henderson	Macon	Vaughan	L,ittleton	Weldon					Raleigh	Cary	A pex	Sanford	Cameron	Manly	Southern Pines	Keyser	Aberdeen	Hoffman	Hamlet	Gibson			Margarettsville	Seaboard	Garys	Weldon
						Wake	Chatham	Moore	Richmond													Northampton	Halifax				
						Mercantile Trust and Deposit Co., Trustee for R and A. R. R. Co	Rolling stock	106.68 miles	Valuation per mile \$751.33													Mercantile Trust and Deposit Co., Trustee for L. and R. R. R. Co	Rolling stock \$15, 240.90	18.29 miles	Valuation per mile\$833. 29	-	

70		
d)		
-		
15		
8		
ontinued.		
75		
9		
1.1		
-		
-		
-		
H		
Ē.		
~		
6-1		
HH I		
-		
-		
F-7		
-		
E I		
•		
STATEMENT B		
CO I		

Total Assessed Value.		#194, 54/.1/ E00 600 45	253, 072, 38	11,080.23	33, 905.49	21, 274. 03	40,996.84	65, 594. 94	197, 126.80	181,963.20	12, 215. 12	8, 424. 22	9, 098. 16	16, 848.44	2, 190.30	88, 297, 94	190,370.38	91,476.68	12,450.01	8, 829. 79	8, 829. 79
Valuation Per Mile.		27 160 45	22, 160. 45	22, 160.45	22,160.45	22, 160.45	22,160.45	22, 160.45	8,424.22	8, 424. 22	8,424.22	8,424.22	8, 424. 22	8,424.22	8,424.22	8, 829.79	8, 829.79	8, 829. 79	8, 829.79	8, 829. 79	8, 829.79
Distance.	1 1 X	23.00	11.42	•50	1.53	96.	I.85	2.96	23.40	21.60	I.45	1,00	1.08	2.00	. 26	10, 00	21.56	10.36	1.41	1.00	I.00
Name of Town.				Grover	King's Mountain	Lowell	Charlotte	Bessemer City			Charlotte	Huntersville	Davidson College	Mooresville	Statesville				Hendersonville	Saluda	Tryon City
County.	land Anotand	Gaston	Mecklenburg						Mecklenburg	Iredell						Polk	Henderson	Buncombe			*
Name of Road.	SOUTHERN RAILWAY SYSTEM.	Road-bed, etc. at \$20 000 bet mile A3 to miles \$863.800.00		15, 115,00	Total valuation 95, 710.00	Valuation per mile 22, 160. 00			Atlantic, Tennessee and Ohio	Road-bed, etc., at \$8,000 per mile, 45 miles \$360,000.00   Iredell_	Rolling stock \$13, 765.00	Depots, etc 5, 325.00	Total individual		Valuation per muchanization o, 424, 22	Asheville and Spartanburg	Road-bed, etc., at \$8,000 per mile, 41 92 miles \$335,360.00	Rolling stock \$30, 710, 00	Depots, etc 4, 075.00 24 756 00	The for the second seco	Valuation per mile

						AS	SES	SMI	ENT	01	7 F	A	ILR	OAI	D PF	ROF	EF	тү	•				
1,236 17	2, 528. 50	8, 810. 10	22, 025. 26				20, 700.00	14,839.58	115, 885.42	6, 736. 39	3, 758. 71	2,001.39	3,709.90					114, 164.88	40, 661.46	17, 202. 92			
8,829.79	22,025.26	22.025.26	22, 025.26				2, 653.83	4,881.44	4, 881. 44	4, 881.44	4,881.44	4, 881.44	4, 881.44					7, 819.51	7, 819.51	7,819.51			
. 14	11.48	.40	I.00				7.80	3.04	23.74	1.38	- 11	.41	• 76					14.60	5.20	2.20			
Victoria		Charlotte	Pineville							High Point	Randleman	Asheboro	Trinity										,
	Mecklenburg						Rockingham	Guilford	Randolph									Caswell	Person	Granville			
		\$229,600.00		23, 250.00	252,850.00	22,025.26		\$19,500.00	1,200.00	20, 700.00	2, 653.83		\$120,510.00		10, 215, 00	130, 725.00	4,881.44		\$154,000.00		18, 029. 26	172,029.26	7,819.51
	Charlotte, Columbia and Augusta	Road-bed, etc., at \$20,000 per mile, 11.48 miles \$229,600.00	Rolling stock II, 360.00	Depots etc	Total valuation	Valuation per mile	Danville, Mocksville and Southwestern	Road-bed, etc., at \$2,500 per mile, 7.80 miles	Depots, etc\$1,200.00	Total valuation	Valuation per mile	High Point, Randleman, Asheboro and Southern	Road-bed, etc., at \$4.500 per mile, 26.78 miles	Rolling stock \$5, 845, 00	Depots, etc 4, 370. 00	Total valuation	Valuation per mile	Atlantic and Danville	Road-bed, etc., at \$7,000 per mile, 22 miles	Rolling stock \$17, 354.26	Depots, etc	Total valuation	Valuation per mile

 $\overline{23}$ 

ned	
0	
Conti	
ė.	
÷ .	
54	
H	
E	
IN	
INI	
ENT	
ENT	
TUEI	
2	
2	
2	
2	
2	
LEW	
2	

Name of Road.	County.	Name of Town.	Distance.	Valuation Per Mile.	Total Assessed Value.
SOUTHERN RAILWAY SYSTEM-Continued.					
North and South Carolina Division	Granville		3.73	\$1,500.00	\$5,595.00
Atlantic and Yadkin	Rockingham		10.44	8,969.82	93, 644.91
Road-bed, etc , 161.08 ; valuation \$1, 444, 858.33	Surry		17.40	8, 909.82	156,074.85
	Stokes		20.80	8, 969.82	186, 572. 24
	Forsyth		10.77	8, 969.82	96, 604. 84
	Guilford		39.26	8,969.82	352, 155. 09
	Randolph		30.49	8,969.82	273, 489. 78
	Moore		3.39	8,969.82	30, 407.68
	Chatham	9	28.53	8,969.82	255, 908. 94
· · · · · · · · · · · · · · · · · · ·		Sanford	.56	8,969.82	5, 023. 10
		Siler City	1.06	8, 969.82	9, 508. 01
		I,iberty	1.43	8, 969.82	12,826.84
		Greensboro	2.85	8,969.82	25, 563. 98
		Germanton	• 50	8,969.82	4,484.91
		Pilot Mountain	I.48	8,969.82	13, 275.33
		Mt. Airy	2,01	8,969.82	18, 029.34
		Madison	.56	8,969.82	5, 023. 10

Rolling stock         % Wake           Depots, etc.         63,015.00         177,723.00         Durham.           Total valuation	Johnston		26.24	20, 786. 73	545, 443.88
63, 015, 00 177, 723, 00 ion	e		30.32	20, 786. 73	628, 175. 07
4, 695, 73, 00	lam		16, 22	20, 786. 73	337, 160.81
20,786,73	ge		17.27	20, 786. 73	358, 986. 88
	Alamance		17. o5	20, 786. 73	354, 413.80
	Guilford		33.37	20,786.73	693,653.28
Rande	Randolph		.60	20,786.73	12, 472.04
Davidson	dson		24.80	20,786.73	515, 510.98
Rowa	Rowan		20.60	20, 786.73	428, 206.70
Cabar	Cabarrus		17.16	20, 786. 73	356, 700. 34
Meck	Mecklenburg		06.11	20, 786. 73	247, 362. 12
		Goldsboro	, 70	20, 786. 73	14, 550.71
		Princeton	.40	20, 786.73	8, 314.70
		Pine Level	I.00	20, 786.73	20, 786, 73
		Selma	I. 00	20, 786. 73	20, 786. 73
		Clayton	1.06	20, 786. 73	22, 033. 94
		Raleigh	I.00	20,786.73	20, 766. 73
		Cary	I.00	20, 786. 73	20, 786. 73
		Morrisville	.60	20, 786. 73	12, 472. 04
		Durham	1.20	20, 786. 73	24,944.08
		Hillsboro	.13	20, 786. 73	2, 702. 28
		Mebane	1.00	20, 786. 73	20, 786. 73
		Burlington.	2.00	20, 786. 73	41,573.47
	- 1.5.5.	Gibsonville	.63	20,786.73	13,095.64
		Greensboro	2.11	20,786.73	43,860.01
		High Point	2.44	20, 786. 73	50, 719. 63

ň	
Contir	
$\mathbf{C}$	
-	
8	
F	
E4	
E	
EN	
IN	
TNI	
ENT	
ENT	
TUEI	
MENT	
MENT	
EMENT	
EMENT	
<b>FEMENT</b>	
TEMENT	
ATEMENT	
ATEMENT	
ATEMENT	
TATEMENT	
STATEMENT	
STATEMENT	

Total Assessed Value.	\$20,786.73	10, 393.37	27,022.75	20, 78.673	30, 348. 63	26,814.89	9, 769. 77	14, 342.85	37, 322.20	46,754.68	48, 059. 47	13, 319.65	2, 555. 20	2,446.47	114, 655. 64	345, 000. 69	311, 355.84	170, 197, 83	12, 12, 342	3,447.26	12,123.42	15, 224.77
Valuation Per Mile.	\$20,786.73	20, 786. 73	20, 786. 73	20, 786.73	20,786.73	20,786.73	20, 786. 73	20, 786. 73	2, 718. 29	2, 718. 29	2,718.29	2, 718. 29	2,718.29	2, 718. 29	9, 398. 00	9,398.00	9, 398. 00	9, 398. 00	9,398.00	9, 398. 00	9, 398. 00	9, 398.00
Distance.	I. 00	.50	I. 30	I. 00	I.46	I. 29	.47	69.	13.73	17.20	17.68	4,90	.94	06.	12.20	36.71	33.13	18.11	I. 29	.37	1.29	1.62
Name of Town.	Thomasville	I,exington	Salisbury	China Grove	Concord	Charlotte	Graham	Elon College					Winston	Mocksville					Kernersville	Salem	Winston	Elikin
County.								ī	Forsyth	Rowan	Davie	Iredell			Guilford	Forsyth	Surry	Wilkes			The second second	advine
Name of Road.	SOUTHERN RAILWAY SYSTEM—Continued.								North Carolina Midland	Road-bed, etc , at \$2,600 per mile \$139,126,00	Rolling stock	Depots, etc 3, 450.00		I Otal Valuation         145,450.00           Valuation per mile         2,718,29	Northwestern North Carolina	Road-bed, etc., at \$20,000 per mile, 100 15 miles \$902,680,00	Rolling stock \$25,015.00	Depots, etc 13,515,00		76	Valuation per mile 9, 398.00	

Read-bed, etc. at 85,000 per mile, 933 miles.         \$466,600         Durham         111         5,468,75         61,400,55           Depols etc. $4,956,00$ $3_{1,12,50,00}$ $3_{1,25,00}$	
Oxford          5,465.78         5,465.78           Durham          5,66         5,454.79           Vance         5,66         5,454.79           Vance          5,66         5,454.79           Vance          5,64.79         5,64.79           Vance          5,64.79         5,454.79           Vance           5,64.79           Rockingham           36         5,454.25           Rockingham          21.20         28,454.25         28,454.25           Rockingham         1         21.20         28,454.25         28,454.25           Ruffin          1         28,454.25         28,454.25	\$246, 650. 00
Durham	
Granville       5.66       5.434.79         Vauce       5.65       5.434.79         Oxford       7.06       5.454.79         Breakell	23, 125. 00
Grauville       5.66       5.454.79         Vance       5.454.79       5.454.79         Vance       0xford       5.454.79         Backerson       0.36       5.454.79         Caswell        35.454.79         Reckingham        36         Custord           Caswell           Rockingham           Ruffin       11.00       28,454.25         Guilford       11.43       28,454.25         Ruffin       11.00       28,454.25         Ruffin       11.00       28,454.25         Ruffin       11.00       28,454.25         Ruffin       11.00       28,454.25         Ruffin       11.60       28,454.25         Ruffin       11.60       28,454.25         Ruffin       11.60       28,454.25         Ruffin       11.60       28,454.25         Ruffin       11.16       11.2,243.20         Burke       20.11       11,2,243.20         Madison       23.24       12,243.20         Madison       28,30       12,243.20         Ruffion	269,775.00
Granville       5.66       5,434.79         Vance       0xford -       5,434.79         Barler       0.5,454.79       5,454.79         Record       3,545.79       5,454.79         Henderson       3,5       5,454.79         State       3,454.25       5,454.25         Rockingham       21.20       28,454.25         Cuilford       14,43       28,454.25         Ruffin       1.00       28,454.25         Ruffin       1.16       28,454.25         Ruffin       1.1,00       28,454.25         Rowan       1.1,00       28,454.25         Rowan       1.1,16       17,243.20         Burke       22.91       12,243.20         McDowell       22.91       12,243.20         Madison       28,30       12,243.20	5,468.78
Vance         7.06         5,454.79           Oxford,	
Oxford         5,454.79         5,454.79           Henderson	00.00
Henderson	
Caswell       7.10       26,454-25         Rockingham       21.20       26,454-25         Rockingham       21.20       28,454-25         Guilford       14,43       28,454-25         Reidsville       1.00       28,454-25         Rowan       1.00       28,454-25         Reidsville       1.00       28,454-25         Reidsville       1.14       28,454-25         Rowan       1.79       28,454-25         Rowan       1.79       28,454-25         Rowan       1.79       28,454-25         Rowan       17.52       12,432-20         Rowan       20,11       13,243-20         Burke       20,11       13,243-20         McDowell       20,11       12,243-20         Burcontbe       32.24       12,243-20         Burcontbe       32.24       12,243-20         Burcontbe       28,30       12,243-20         Burcontbe       28,30       12,243-20         Burcontbe       28,30       12,243-20         Burcontbe       28,30       12,243-20	8
Caswell       7.10       28,454.25         Rockingham       21.20       28,454.25         Guilford       21.20       28,454.25         Ruffin       11.00       28,454.25         Ruffin       11.00       28,454.25         Ruffin       11.00       28,454.25         Ruffin       11.00       28,454.25         Reidsville       11.00       28,454.25         Rowan       11.00       28,454.25         Rowan       11.00       28,454.25         Rowan       17.32       12,243.20         Rowan       20.11       12,243.20         Burke       20.11       12,243.20         McDowell       22.01       12,243.20         Burcombe       22.01       12,243.20         Madison       32.24       12,243.20         Madison       38.30       12,243.20	69, 385. 00
Caswell       7.10       26,454.25         Rockingham       21.20       28,454.25         Guilford       14,43       28,454.25         Redix       11,443       28,454.25         Redixville       1.00       28,454.25         Redixville       1.00       28,454.25         Redixville       1.00       28,454.25         Redixville       1.00       28,454.25         Revan       1.00       28,454.25         Rowan       1.14       28,454.25         Rowan       1.752       12,243.20         Iredell       20.11       12,243.20         Burke       20.11       12,243.20         McDowell       20.11       12,243.20         Burcombe       20.11       12,243.20         Burcombe       32.24       12,243.20         Burcombe       33.24       12,243.20         Burcombe       28,30       12,243.20         Madison       28,30       12,243.20	5,454-79
Rockingham         21.20         28,454.25           Guilford         14,43         28,454.25           Ruffin         1.00         28,454.25           Rowan         1.00         28,454.25           Reidsville         1.00         28,454.25           Rowan         1.00         28,454.25           Rowan         1.00         28,454.25           Rowan         1.14         28,454.25           Rowan         1.16         28,454.25           Rowan         1.752         12,243.20           Iredell         20,11         12,243.20           Burke         20,11         12,243.20           McDowell         29,70         12,243.20           Burcombe         32.24         12,243.20           Burcombe         32.24         12,243.20           Burcombe         28,30         12,243.20	
Guilford       14.43       28,454.25         Ruffin       1.00       28,454.25         Reidsville       1.14       28,454.25         Reidsville       1.16       28,454.25         Reidsville       1.16       28,454.25         Rowan       1.80       28,454.25         Reidsville       1.80       28,454.25         Rowan       1.752       1.243.20         Iredell       20.11       12,243.20         Iredell       20.11       12,243.20         Burke       22.91       12,243.20         McDowell       23.24       12,243.20         Burke       23.24       12,243.20         Madison       28,30       12,243.20	0
Ruffin         1.00         28,454.25           Reidsville         1.14         28,454.25           Reidsville         1.14         28,454.25           Greensboro         1.80         28,454.25           Rowan         1.752         12,243.20           Iredel         20,11         12,243.20           Iredel         20,11         12,243.20           Burke         20,11         12,243.20           McDowell         23,91         12,243.20           Burke         23,91         12,243.20           McDowell         23,24         12,243.20           Madison         33.24         12,243.20           Madison         28,30         12,243.20	
Reidsville         1.14         28,454.35           Greensboro         1.80         28,454.35           Greensboro         1.55         12,243.20           Iredeil         20,11         12,43.20           Iredeil         20,11         12,43.20           Burke         20,11         12,243.20           Madison         20,11         12,243.20           Burke         20,11         12,243.20           Burke         22,91         12,243.20           Madison         32.24         12,243.20           Burke         29,70         12,243.20           Madison         32.24         12,243.20	8
Greensboro       1.80       28,454.24         Rowan       17.52       12,243.20         Iredeil       20.11       12,243.20         Burke       22.91       12,243.20         McDowell       29.70       12,243.20         Burke       29.74       12,243.20         Madison       29.70       12,243.20         Burke       29.74       12,243.20         Madison       28,30       12,243.20	
Rowan         I7.52         I2,243.20           Iredell         20.11         12,243.20           Catawba         20.11         12,243.20           Burke         22.91         12,243.20           McDowell         23.74         12,243.20           Burke         23.74         12,243.20           McDowell         23.74         12,243.20           McDowell         33.24         12,243.20           Burncombe         37.24         12,243.20           Madison         28.30         12,243.20	
Iredell       20.11       12,243.20         Catawba       22.91       12,243.20         Burke       22.91       12,243.20         McDowell       29.70       12,243.20         Burke       29.70       12,243.20         Madison       23.24       12,243.20         Madison       28.30       12,243.20	1
Catawba       22.91       12, 243, 20         Burke       29, 70       12, 243, 20         Burke       37.24       12, 243, 20         McDowell       37.24       12, 243, 20         Buncombe       47.49       12, 243, 20         Madison       28, 30       12, 243, 20	
Burke         29.70         12,243.20           McDowell         33.24         12,243.20           Buncombe         37.24         12,243.20           Madison         28.30         12,243.20	
33.24         12, 243, 20           47.49         12, 243, 20           28.30         12, 243, 20	
Buncombe         47.49         12,243.20           Madison         28.30         12,243.20	
Madison 28.30 12, 243.20	
	20

aed.
<u>۳</u>
2
H
Conti
8
5
~
1
щ
E
N
-
A
M
E
H
A
- 1
ST
00

Name of Road.	County.	Name of Town.	Distance.	Valuation Per Mile.	Total Assessed Value,
SOUTHERN RAILWAY SVSTEM-Continued.		J			
		Salisbury	1.27	\$12, 243. 20	\$15,548.88
		Cleveland	.70	12, 243. 20	8,570.25
	7	Statesville	.74	12, 243.20	9,059.98
		Newton	.41	12,243.20	5,019.72
		Claremont	I, 00	12, 243. 20	12,243.21
		Conover	I.04	12, 243. 20	12, 732. 94
		Hickory	2.00	12,243.20	24,486.41
		Morganton	1.59	12, 243. 20	19,466.70
		Glen Alpine	I.00	12, 243.20	12, 243, 21
		Marion	I. 28	12, 243. 20	15,671.31
		Old Fort	.75	12,243.20	9,182.41
		Black Mountain	1.00	12, 243. 20	12, 243. 21
		Asheville	I. 54	12, 243.20	18, 854. 54
		Catawba	I.00	12, 243. 20	42, 243. 21
		Marshall	I. 03	12, 243. 20	12,610.51
		Biltmore	• 30	12, 243. 20	3,672.97
		Hot Springs	I. 08	12, 243. 20	13, 222.66
	Haywood		21.57	12,243.20	264,085.97
	Jackson		22.89	12, 243. 20	280, 246. 99
	Swain		38.36	12, 243, 20	469,649.39
	Macon		2.57	12, 243. 20	31,465.05
	Cherokee		23.95	12, 243. 20	293, 224.80

N. C. CORPORATION COMMISSION.

						1	ASS	ES	SMI	EN'	r 01	e R	AI	LR	OA.	DI	PROI	PER	ΤY.							29
18, 364.81	6, 121.61	16, 405. 90	4,897.29	12, 243.21	13, 467 53	12, 243. 21	6,366.47	25, 049, 00						37, 104. 14	30.345.87	2,219,62	1,391.41			53, 610, 64	33,700,64	74, 623.72	1,673.32	3, 217.92	5, 309. 59	1,126.27
12, 243. 20	12, 243.20	12, 243. 20	12, 243. 20	12,243.20	12, 243.20	12, 243. 20	12, 243. 20	2,470.31	1.					3, 312.86	3, 312, 86	3, 312.86	3,312.86			3, 217.92	3, 217.92	* 3, 217.92	3, 217.92	3, 217.92	3, 217.92	3, 217.92
1.50	•50	1.34	,40	I. 00	1.10	I.00	.52	10.14	•					11.20	9.16	.67	.42		-	16.66	1.15	23. 19	.52	1.00	1.65	• 35
Victoria	Canton	Waynesville	Clyde	Sylva	Dillsboro	Bryson City	Murphy	Orauge					•	Iredell	Alexander	Statesville	Taylorsville			Rowan	Cabarrus	Stauly	Salisbury	Albemarle	New London	Norwood
								State University 0	Road-bed, etc., at \$2, 100 per mile for 10.14 miles \$21, 294.00	Rolling stock \$2,705.00	Depots, etc	Total valuation 25, 049.00	Valuation per mile	Statesville and Western II	Road-bed, etc., at \$3,000 per mile for 20.36 miles \$61,080.00 A	Rolling stock \$2,920.00	Depots, etc	'Total valuation	Valuation per mile 3, 312.86		.t \$3,000 per mile for 41 miles \$123,000.00	\$5, 635.00	Depots, etc	Total valuation	Valuation per mile 2 217 02	

The second se					Total
Name of Road.	County.	Name of Town.	Distance.	Valuation Per Mile.	Assessed Value.
Southern Rallway System-Continued.					
Southern Railway (owned lines)	Mecklenburg		11.90	\$1, 233.60	\$14,679.85
Rolling stock \$399, 292, 00	Cabarrus		17.16	1, 233. 60	21, 168.60
Over the N. C. R. Charlotte to Norfolk.	Rowan		20.60	1, 233. 60	25, 412.18
	\$399, 292. 00 Davidson		24.80	1, 233.60	30, 593. 30
le	Randolph		. 60	I, 233.60	740.17
	Guilford		33-37	1, 233.60	41, 165. 28
	Alamance		17.05	1,233.60	21, 032.90
	Orange		17.27	1,233.60	21, 304. 29
	Durham	•	16.22	I, 233.60	20,009.02
	Wake		27.52	1, 233.60	33, 948. 69
	Johnston		26, 74	1,233.60	32,986.49
	Wilson		24.60	1,233.60	30, 316.58
	Nash		3.20	I, 233.60	3,947.53
	Edgecombe		26.95	1, 233.60	33, 245.54
	Halifax		13.24	1, 233.60	16, 332.88
	Bertie		13.09	1, 233.60	16, 147.84
	Gates		14 84	1,233.60	18, 306. 64
	Hertford		14.53	1, 233.60	17,921.22
		Selma	I. 00	I,233.60	1, 233.60
		Clayton	10.6	1, 233.60	1,307.61
		Raleigh	I.00	1, 233.60	I, 233. 60
		Cary	I.00	1, 233.60	1, 233.60

30

Morrisville 60 1, 233.66 740.17	Durham I. 20 I, 237.66 I, 480.32	Hilisboro 13 1, 233.60 160.36	Mebane 1. 233.60 1, 233.60 1, 23360	Graham 579.79	Burlington	Hon College         .69         1, 233.60         851, 18	Gibsonville	Greensboro	High Point 2.44 1, 2.33.60 3,009.98	Thomasville 1.00 1,233.60 1,233.60	Lexington 616.80	Salisbury 1.30 1,233.60 1,603.68	China Grove 1.00 1, 233.60 1, 233.60	Concord	Charlotte 1.29 1,233.60 1,591.34	IO, 000.00	Raleigh	3.00 I, 851.30 5, 553.89	26.00 I, 851.30 48, 133.77	9.50 I, 851.30 I7, 587.34	Aberdeen		
1	I	I	<u>F1</u>	0	H	H	0	0	H	F	I	01	0	0	0	Wake		Moore	o Cumberland	Robeson	•	0	
											and the second					Southern Railway—One-third interest in Raleigh	Station	Aberdeen and Rock Fish	Road-bed, etc., at \$1,750 per mile, 38.50 miles \$67,375.00.	Rolling stock \$3,600.00	Depots, etc 300.00 3,900.00	Total valuation71, 275.00	

Name of Road.	County.	Name of Town.	Distance.	Valuation Per Mile.	Total Assessed Value.
SOUTHERN RAILWAY SYSTEM-Continued.					
Aberdeen and Ashboro	Moore		23.25	\$2,660.00	\$61,845.00
Road-bed, etc , at \$2,300 per mile. 76.75 miles \$107,525.00	Montgomery		38.00	2,660.00	101, 080, 00
Rolling stock \$21, 180, 00	Randolph		15.50	2, 660. 00	- 41,230.00
Depots, etc		Aberdeen	.50	2,660.00	1, 330.00
Total valuation 204,155,00		Ashboro	.50	2,660.00	1,330.00
e		Candor	.50	2,660.00	1, 330, 00
		Troy	. 25	2,660.00	665.00
		Star	I.00	2,660.00	2,660.00
Cape Fear and Northern-	Wake		18.00	2,862.38	51, 522. 75
Road-bed, etc., at \$2,000 per mile, 20 miles \$40,000.00	Harnett		2,00	2,862.38	5, 724. 75
Rolling stock \$14,875.00		Apex	.40	2,862.38	1, 144. 95
Depots, etc		Holly Springs	1,00	2,862.38	2,862.38
Total valuation 57, 247 50					
Valuation per mile					
Atlantic and North Carolina	Wayne.		11.00	7.729.79	85,027.69
Road-bed, etc., at \$6,500 per mile, 95 miles \$617,500.00	\$617,500.00 Lenoir		19.00	7,729,79	146,866.02
Rolling stock \$50, 237.00	Jones		4.00	7,729.79	30,919.16
Depots, etc			45.00	7,729.79	347, 840.56
Total valuation 734, 330. 08	Carteret		16.00	7,729.79	123, 676. 65
Valuation per mile 7, 729. 79		Goldsboro	2.67	7,729.79	20, 638. 54
		I,aGrange	1.24	7, 729. 79	9, 584. 94

32

						A	SSES	SM	EN'	T (	)F	RA	ILR	OA	DI	PRO	OPE	RT	Υ.						33
7,034.11	29, 295. 90	8, 193.58	25, 121.82	47,950.00	2, 196.18					24, 328.87						62,422.55	46, 217.30	70,525.16	7,065.48	48, 097.11	3, 565.15	5, 347.73	3, 305.86	6,125.58	3, 759.61
7, 729. 79	7.729.79	7, 729. 79	7, 729. 79	3, 660. 31	3,660.31				1	2, 295. 18		•				3, 241.05	3, 241.05	3, 241.05	3, 241.05	3,241.05	3, 241. 05	3, 241.05	3, 241.05	3, 241.05	3,241.05
16.	3.79	1.06	3. 25	13.10	.60					10.60						19.26	14.26	21.76	2.18	14.84	1.10	1.65	1.02	1.89	1, 16
Kinston	New Bern	Newport	Morehead City		Murphy																Dallas	Gastonia	Lincolnton	Newton	Maiden
				Cherokee						Caldwell						Gaston	Lincoln	Catawba	Burke	Caldwell					
			2-	Atlanta, Knoxville and Northern	Road-bed, etc., at \$3,500 per mile, for 13 10 miles \$45,850.00	Co Rolling stock	Depots, etc	Total valuation	Valuation per mile 3,660.31	Caldwell and Northern	Road-bed, etc., at \$1,725 per mile, for 10 60 miles \$18,285.00	Rolling stock	Depots, etc	Total valuation 24, 328. 87	Valuation per mile 2, 295.18	Carolina and Northwestern	Road bed, etc., at \$3,000 per mile, for 72.30 miles \$216,900.00	Rolling stock 14, 427, 60	Depots, etc		Total valuation 234, 327.00	Conta to 100 100 100 100 100 100 100 100 100 10			

			and a support of the second se	-	
Name of Road.	County.	Name of Town.	Distance.	Valuation Per Mile.	Total Assessed Value.
		Hickory	.45	\$3, 241. 05	\$1,458.47
		L'enoir	.86	3, 241.05	2, 787.30
		Conover	66•	3, 241.05	3, 208.63
Raleigh and Cape Fear	Wake		18.50	2, 655.41	49, 125, 00
Road-bed, etc , at \$2,000 per mile for 18 50 miles- \$37,000.00					
Rolling stock					
Depots, etc					
Total valuation					
Valuation per mile 2,655.41					
Carolina Northern	- Robeson		5.00	1,036 50	5, 182.50
Road-bed, etc., at \$500 per mile for 5 miles \$2, 500.00					
Rolling stock \$1,907.50					
Depots, etc					
Total valuation 5, 182. 50					
Valuation per mile 1,036.50					
Carthage	Moore		18.50	2,541.89	47, 025, 00
Road-bed, etc., at \$2,050 per mile for 18.50 miles- \$37,925.00		Carthage			
Rolling stock		Cameron			
Depots, etc					
Total valuation 47,025.00					
Valuation per mile 2,541.89				_	


Cashie and Chowan		Bertie		21,00	2, 167.86	45, 525, 00	
Road-bed, etc., at \$1,910 per mile for 21 miles	\$41, 110.00						
Rolling stock	4,415.00						
Total valuation	45, 525.00						
Valuation per mile	2, 167.86						
Mount Airy and Eastern		Surry		5.00	1, 356. 00	6, 780. 00	
Road-bed, etc , at \$1,000 per mile for 5 miles	\$5,000.00						A
Rolling stock.	1, 780.00						SSI
Total valuation	6,780.00						ESS
Total valuation per mile-	1,356.00			1	1		МE
Durham and Charlotte		Chatham		5.27	2, 135. 71	11, 255. 22	NT
Road-bed, etc , at \$2,000 per mile for 21.70 miles	\$43,400.00	M vore		16.43	2, 135.71	35, 089. 78	01
Rolling stock \$2,475.00							FF
Depots, etc	2,945.00						RAII
Total valuation	46.345.00						RO
Valuation per mile	2, 135.71						AD
East Tennessee and Western North Carolina		Mitchell		3.00	4,497.84	13, 493. 52	P
Road-bed, etc., at \$3,500 per mile for 3 miles	\$10,500.00		Elk Park	I.00	4,497.84	4,497.84	ROI
Rolling stock	2,993.52						PEF
Total valuation	13,493.52						ктч
Valuation per mile	4,497.84						
Egypt		Chatham		8,00	2, 971.86	23, 775. 00	
Road-bed, etc , at \$2,000 per mile for 8 milts	\$16,000.00						
<b>Rolling</b> stock\$7, 275.00							
Depots, etc 5,000.00	7, 775.00						
Total valuation	23, 775. 00						3
Valuation per mile	2, 971. 86			-	-		5

Name of Road.	County.	Name of Town.	Distance.	Valuation Per Mile.	Total. Assessed Value.
Transylvania	Henderson		11.50	\$2,865.00	\$32, 947. 50
Road-bed, etc , at \$2,500 per mile for 21 miles \$52,500.00	. 00 Transylvania		9.50	2,865.00	27, 217.50
Rolling stock \$7, 050.00		Hendersonville	1.50	2,865.00	4, 297.50
Depots, etc	00.	Brevard	. 12	2,865.00	343.80
Total valuation	00				
Valuation per mile 2,865.00	00				
Moore County	Moore		12.00	1, 958.80	23,505.60
Road-bed, etc., at \$1,530 per mile for 12.50 miles. \$19,125	\$19, 125.00 Montgomery		.50	1,958.80	979.40
Rolling stock \$5, 010. 00		Aberdeen	.45	1,958.80	881.46
Depots, etc	00				
Total valuation	00		H		
Valuation per mile 1, 958.80	.80				
New Hanover Transit Company	New Hanover				11, 000.00
Road-bed, etc , at \$2, 250 per mile for 4 miles \$9, 000.00	00.	4			
Rolling stock 2,000.00	00				
Total valuation	00.			_	

Northampton and Hertford		Northampton		7.84	2, 619. 39	20, 536. 00	
Road-bed, etc., at \$2, 275 per mile for 7.84 miles	\$17,836.00						
Rolling stock \$2, 500, 00					2		
Depots, etc 200.00	2,700.00						
Total valuation	20,536.00						
Valuation per mile	2,619.39						
Norfolk and Southern-Main Line-		Beaufort		11 80	14, 442. 14	170, 417. 25	AS
Road-bed, etc., at \$18, 275 per mile, 83 27 miles	\$899,645.00	Currituck		14.30	i4,442.14	206, 522. 60	SE
Rolling stock \$260, 062.00		Camden		5.00	14, 442. 14	72,210.70	SSM
Depots, etc 42,890.00	103 DE3 00	Pasquotank		12.57	14, 442. 14	181,537.70	EN
"Potel welnetion"	302, 932, 00	Chowan		5.30	14,442.14	76, 543.34	т
	nn ·/6C 'znz 'T	Perquimans		16.30	14,442.14	235, 406. 88	OF
	14,4442.14	Washington		18.00	14, 442. 14	259,958.53	R
			Elizabeth City	.80	14, 442. 14	11,553-71	AIL
			Pantego	.50	14,442.14	7, 221.07	RO
			Windfall	.50	14, 442. 14	7, 221.07	AD
			E/denton	I. 10	14,442.14	15, 886.35	P.
Fast Carolina		Edgecombe		7.57	1,551.52	11,745.00	RO
Road-bed, etc., at \$1,000 per mile for 7.57 miles	\$7, 570.00		Tarboro	.10	1,551.52	155-15	PE
Rolling stock \$3, 900.00				-		*	RTY
Depots, etc275.00	4,175.00						č.
Total valuation	11,745.00						
Valuation per mile	1,551.52						

		a many second and a			
Name of Road.	County.	Name and Town.	Distance.	Valuation Per Mile.	Total Assessed Value.
Norfolk and Western-Roanoke and Southern Division	Rockingham		20.02	\$9, 014.18	\$180,463.81
Road-bed, etc., at \$8,000 per mile for 45 65 miles \$365, 200.00	Stokes		10.67	9,014.18	96, 181. 26
Rolling stock \$23, 996.15	Forsyth		14.96	9, 014. 18	134, 852. 07
Depots, etc 22, 301.00		Stoneville	1.03	9, 014. 18	9, 284.60
		Madison	1.69	9, 014. 18	15, 233.96
		Winston	1.17	9,014.18	10,546.58
Valuation per mile 9,014.18		Salem			
I,ynchburg and Durham Division	Person		22. 19	6, 150. 58	136,481.36
Road-bed, etc., at \$5,250 per mile for 41.69 miles. \$218,872.50 Durham	Durham		19.50	6, 150.58	119,936.29
Rolling stock \$23,996.15		Roxboro	86.	6,150.58	6, 027. 57
Depots, etc		Durham	. 13	6, 150.58	199-57
Total valuation 256, 417, 65					
Valuation per mile 6, 150, 58					
South Carolina and Georgia	Cleveland		22.00	5,334.79	117, 365.44
Road-bed, etc., at \$5, 000 per mile for 62.80 miles \$314, 000.00	Rutherford		27.50	5, 334.79	146, 706.81
Roliing stock \$18,525.00	McDowell		13.30	5, 334. 79	70,952.75
Deputs, etc		Forest City	1.25	5, 334. 79	6, 668.49
		Marion	.63	5, 334. 79	3, 360. 92
		Mooresboro	I.00	5,334.79	5, 334, 79
valuation per multe 0,554-79		Shelby	1.36	5,334.79	7, 255.32
		Earle's	I. 00	5, 334.79	5, 334-79

	ASSESSM	ENT OF RAILR	OAD PROPERT	Y.
14, 714. 29 5, 885. 71 196. 19	48,638.10 22, 234.57	8, <b>2</b> 55. 00	38,400,00	7, 680.00 2, 880.00 1, 920.00
980. 95 980. 95 980. 95	2, 779. 32 2, 779. 32	3, 751.67	1, 920, 00	1, 920. 00 1, 920. 00 1, 920. 00
15. 00 6. 00 . 20	17.50 8.00	3.00	20. 00	4. 00 1. 50 1. 00
Red Springs				Windsor
Robeson	GatesChowan	Watren	Bertie	Hertford
\$16, 800. 00 3, 830. 00	20, b00. 00 980. 95 \$63, 750. 00	7,122.67 70,872.67 2,779.32 \$6,240.00	2,015.00 8,255.00 2,751.67	\$36,000.00 10,050.00 46,080.00
Red Springs and Bowmore         Road-bed, etc., at \$\$00 per mile for 21 miles         Rolling stock         Depots, etc.         Total valuation	ber mile a	Depots, etc	Rolling stock	Road-bed, etc., at \$1,500 per mile for 24 miles Rolling stock



County.	Name of Road or Other Company.	Dis- tance.	Valuation Per Mile	Total Assessed Value.
Alamance	North Carolina	17.05	\$20, 786. 73	\$354, 413.80
	Western Union Telegraph Company	82. 37	77.25	6, 363. 12
	Pullman Company	17.05	117.97	2, 011.49
	Southern Railway rolling stock	17.05	1, 233. 60	21, 032.90
	Southern Express Company	17.05	36.05	614.79
Alexander	Statesville and Western	9.16	3,312.86	30, 345. 87
	Western Union Telegraph Company	8.92	' 77.25	689.07
	Southern Express Company	9.16	36.05	330. 28
Anson	Carolina Central	27 50	10, 640. 87	292,623.90
	Cheraw and Darlington	13.90	4,425.97	61, 521.09
	Pee Dee News Transit Company			1,143.00
	Western Union Telegraph Company	158.66	77.25	12, 256. 56
	Pullman Company	27.50	117.97	3, 244.34
	Southern Express Company	41.40	36.05	1,492.80
Beaufort	Norfolk and Southern	11.80	14,442.14	170, 417. 25
	Washington & Hyde Co. Telephone Company	41.00	21.00	861.00
	Washington Branch	6.62	6, 189, 91	40, 977. 25
	C. H. Sterling			2, 500.00
	Western Union Telegraph Company	18, 26	77.25	1,410.59
	Pungo Lumber Company			800.00
	Old Dominion Steamship Company			15, 750.00
	Carolina Telephone and Telegraph Company	16.00	266.07	4, 257. 16
	Southern Express Company		36.05	664.19
Bladen	Carolina Central	32.80	10, 640. 87	349, 020.50
	Western Union Telegraph Company	94.40	77.25	7, 292. 45
	Atlantic Postal Telegraph Company	95.20	30.73	2,925.77
	Southern Express Company	32.80	36.05	1, 182.70
Bertie	Cashie and Chowan	21.00	2, 167.86	45, 525.00
18	Norfolk and Carolina	13.09	21,680.89	283, 802. 92
	Roanoke and Tar River	7.60	8, 423. 38	64, 017. 72
	Pullman Company	13.09	117.97	1, 544. 30
	Wellington and Powellsville	20,00	1,920.00	.38,400.00
	Western Union Telegraph Company	65.77	77.25	5, 080. 77
	Albemarle Steam Navigation Company			1,012.50
	Southern Railway rolling stock	13.09	1, 233.60	16, 147. 84
	Southern Express Company	40.69	36.05	1,467.20
Brunswick			10,640.87	129, 818.60

## STATEMENT C.—The following Table shows List of Counties with Railroad Mileage and Apportionments to Each County.

County. Name of Road or Other Company.	Dis- tance.	Valuation Per Mile.	Total Assessed Value.
Brunswick Wilmington, Columbia and Augusta	_ 12.88	\$11,694.66	\$150,627.25
Wilmington Railway Bridge Company	. 04	20,833.33	833.33
Western Union Telegraph Company	_ 102.05	77.25	7, 883.41
Atlantic Postal Telegraph Company	27.80	30.73	854.37
Wilmington and Southport Telegraph Line			500.00
Cape Fear Towing and Transportation Company			23, 500.00
J. W. Harper, steamer			
Pullman Company	_ 12.88	117.97	1, 519. 53
Southern Express Company	25.08	36.05	904.34
Buncombe Western North Carolina	- 47.49	12, 243. 20	581, 429. 86
Southern Bell Telephone and Telegraph Co	_ 221.00	3.35	740.58
Asheville and Spartanburg		8,829.79	91, 476. 68
Pullman Company	45.03	117.97	5, 31. 245
Western Union Telegraph Company	212.41	77.25	16, 408. 78
Southern Express Company	- 57.82	36.05	2,084.89
Burke Carolina and Northwestern	2,18	3,241.05	7,065.48
Western North Carolina	2.970	12,243.20	363, 623. 22
Pullman Company	29.70	117.97	- 3, 503, 88
Western Union Telegraph Company	108.17	77.25	88, 356. 19
Southern Express Company	_ 31.88	36.05	1, 149. 54
Cabarrus North Carolina	. 17.16	20, 786. 73	356, 700. 34
Albemarle Telephone Company	_ 16.00	15.38	153.80
Yadkin	1.15	3,217.92	3, 700. 64
Concord Telephone Company	13.00		1,800.00
Pullman Company	. 17.16	117.97	2,024.47
Southern Bell Telephone and Telegraph Co	_ 5.00	3.35	16.76
Western Union Telegraph Company	- 453.30	77.25	35, 017.65
American Telephone and Telegraph Company_	62.00		731.70
Southern Railway rolling stock	17.16	1,233.60	21, 168,60
Southern Express Company	- 18.31	36.05	660,22
Caldwell Carolina and Northwestern	- 14.84	3, 241.05	48,097.11
Caldwell and Northern	10.60	2, 295. 18	24, 328.87
Western Union Telegraph Company	- 13.92	77.25	1,075.33
Lenoir and Blowing Rock Telegraph Company.			490.00
Southern Express Company		36.05	425.85
Camden Norfolk and Southern	- 5.00	14, 442. 14	72, 210.70
Western Union Telegraph Company	- 4.90	77.25	378.53
Elizabeth City and Norfolk Telegraph Company	_ 11.00	42.64	469.05

# N. C. CORPORATION COMMISSION.

County	Name of Road or Other Company.	Dis- tance.	Valuation Per Mile.	Total Assessed Value.
Camden	Lake Drummond Canal and Water Company			\$8,000.00
	Old Domirion Steamship Company			2, 166.69
	Southern Express Company	5.00	\$36.05	180.29
Carteret	Atlantic and North Carolina	16.00	7,729.79	123, 676. 65
	Western Union Telegraph Company	17.77	77.25	1, 372. 74
	Southern Express Company	10.00	36.05	576.92
Casweli	Piedmont	7.10	28,454.25	410, 594. 78
A CONTRACT OF STREET	Atlantic and Danville	14.60	7,819.51	114, 164. 88
Here with	American Telephone and Telegraph Company	25.96		306.35
Mary and Tanks	Pullman Company		117.97	837.63
	Western Union Telegraph Company	201.57	77.25	15, 571. 38
	Southern Express Company	22.45	36.05	809.50
Catawba	Carolina and Northwestern	21.76	3, 241.05	70, 525. 16
	Western North Carolina	22.94	12, 243. 20	250,859.15
	Puliman Company	22.94	117.97	2, 706. 37
Burners' and and	Western Union Telegraph Company	1	77.25	9,835.53
	Southern Express Company	34.80	36.05	1, 254. 83
Chatham	Raleigh and Augusta Air-Line		15, 256. 45	243, 340, 35
	Atlantic and Yadkin	28.53	8,969.82	255,908.94
	Pittsboro		2, 128, 57	23,840.00
	Durham and Charlotte	5. 27	2, 120, 37	11, 255.22
	Egypt	8.00	2,971.86	23, 775.00
	Pullman Company	15.95	117.97	1,881.72
and the second	Western Union Telegraph Company	86 85	77.25	6, 709.21
	Pittsboro Telegraph Line	00 05	11.25	250.00
	Mercantile Trust & Deposit Co., Trustee (R.& A)_	15.05		
		15.95	751.34	11,983.83
Cherokee	Southern Express Company	6:.10	36.05	2,239.22
Cherokee	Atlanta, Knoxville and Northern	13.10	3,660.31	47,950.00
	Western North Carolina	23.95	12, 243. 20	293,224.80
	Western Union Telegraph Company	37.62	77.25	2,906.16
	Southern Express Company	37.05	36.05	1, 335.95
Chowan	Norfolk and Southern	5.30	14,442.14	76. 543. 34
	Suffolk and Carolina	8.00	2, 779. 32	22, 234. 57
	Western Union Telegraph Company	4.12	. 77.25	318.27
	Elizabeth City and Norfolk Telegraph Co	4.00	42.64	170.56
	J. W Branning, steamer			3, 500.00
	Albemarle Steam Navigation Company			1,012.50
	Southern Express Company	4.20	36.05	151.45

County.	Name of Road or Other Company.	Dis- tance.	Valuation Per Mile.	Total Assessed Value.
veland	Carolina Central	21.30	\$10, 640. 87	\$226, 650. 51
	South Carolina and Georgia	22.00	5,334.79	117, 365. 44
	Atlanta and Charlotte Air-Line	8.77	22, 160, 45	194, 347. 17
	Pullman Company	8.77	117.97	1,034.65
	Southern Express Company	52.07	36.05	1,877.55
	Western Union Telegraph Company	143.41	77.25	11,078.49
	Laundale	9.00	2, 277. 78	20, 500.00
umbus	Carolina Central	8.90	10, 640. 87	94, 703. 73
	Wilmington, Chadbourn and Conway	25.00	• 3,495.20	87, 380.00
	Wilmington, Columbia and Augusta	50.45	11,694.66	589, 995. 75
	Pullman Company	50.45	117.97	5,951.78
	Western Union Telegraph Company	356.72	77.25	27.556.80
	Atlantic Postal Telegraph Company	17.00	30.73	522.46
	Southeastern	. 17	2, 112. 25	359.08
	Southern Express Company	84.23	36.05	3, 037.19
ven	Atlantic and North Carolina	45.00	7,729.79	347, 840. 56
	Wilmington, New Bern and Norfolk	9.44	5,678.57	53,605.75
	Western Union Telegraph Company	112.80	77.25	8, 713.86
	Henderson Telephone Company			
	Old Dominion Steamship Company	-		7,166.68
	W. B. Ellis, steamers		·	1,000.00
	D. L. Roberts, steamers			600,00
	A. J. Gatlin, steamers			700.00
	New Bern and Snow Hill Steamboat Co			2,050.00
	New Bern and Seven Springs Transportation Co-			1,000.00
The Store St	Broadus & Ives, steamers			800,00
	I I Lossiter steamers			2 200 00

#### STATEMENT C-Continued.

Cumberland \_\_\_\_\_

Clev

Col

Cra

Western Union Telegraph Company	112.80	77.25	8,713.86
Henderson Telephone Company			
Old Dominion Steamship Company			7, 166.68
W. B. Ellis, steamers		·	1,000.00
D. I. Roberts, steamers			600,00
A. J. Gatlin, steamers			700.00
New Bern and Snow Hill Steamboat Co			2,050.00
New Bern and Seven Springs Transportation Co_			1,000.00
Broadus & Ives, steamers			800.00
J J. Lassiter, steamers			2, 200, 00
Southern Express Company	57.98	36.05	2,090.65
Wilmington and Weldon (Fayetteville Branch)	32.74	27, 604. 31	903, 765. 16
Atlantic and Yadkin	30.93	9,054-37	280,051.96
Aberdeen and Rock Fish	26.00	1,851.30	48,133.77
Cape Fear River Transportation Company			3,000.00
Pullman Company	32.74	117.97	3,862.53
Western Union Telegraph Company	259.98	77.25	20,083,58
Carolina Telephone and Telegraph Company	13.00	266.07	3,458.94
Atlantic Postal Telegraph Company	212.08	30.73	6, 517. 83
Carolina Postal Telegraph Company			165.00
Southern Express Company	71.02	36.05	2, 560. 85

County.	Name of Road or Other Company.	Dıs- tance	Valuation Per Mile.	Total Assessed Value.
Currituck	Norfolk and Southern	14.30	\$14, 442. 14	\$206, 522.60
	Western Union Telegraph Company	14.00	77.25	1,081.51
	Albemarle and Chesapeake Canal Company			100,000.00
	Southern Express Company	14.30	36.05	515.64
Davidson	North Carolina	24.80	20, 786. 73	515,510.98
	Lexington Telephone Company			200,00
	Pullman Company	24.80	117.97	2, 925. 80
	American Telephone and Telegraph Company	109.49		1, 292, 18
	Western Union Telegraph Company	603.85	77.25	46.647.71
	Thomasville Telephone Company			1,695.00
	Southern Railway rolling stock	24.80	1, 233.60	30, 593. 30
	Southern Express Company	24.80	36.05	894.24
Davie	North Carolina Midland	17.68	2, 718. 29	48,059.47
	Western Union Telegraph Company	12.00	77.25	927.01
	Southern Express Company	12.38	36.05	446.40
Dare	Wilmington Steamship Company			
	Old Dominion Steamship Company			6, 166. 66
Duplin	Wilmington and Weldon	3.00	4, 255.62	12, 766. 80
	Kenansville Telephone Company			200.00
I a construction of	Wilmington and Weldon (Main Line)	33.96	27,433,60	931, 645. 26
	Pullman Company	33.96	117,97	4, 006. 46
	Western Union Telegraph Company	334.30	77.25	25, 824.84
	Southern Express Company	36.96	36.05	1, 332. 72
Durham	Durham and Northern	10.39	5, 518. 38	57,335.98
	North Carolina	16.22	20, 786. 73	337, 160.81
	Southern Bell Telephone and Telegraph Co	97.00	3.35	325.05
	Oxford and Clarksville	11, 18	5, 468. 78	61,140.90
	Interstate Telephone and Telegraph Co	12.00	88.00	1,056.00
	Norfolk and Western	19.50	6, 150.58	1 19, 936. 29
	Pullman Company	16.22	117.97	1,913.57
	Western Union Telegraph Company		77.25	11,923.61
	Atlantic Postal Telegraph Company	27.00	30.73	829.79
	Southern Railway rolling stock	16.22	1, 233. 60	20,009.02
	Southern Express Company	57.95	36.05	2,089.58
Edgecombe	Norfolk and Carolina	10.41	21,680.89	225, 698.12
Angecombe	Carolina Telephone and Telegraph Company	A REAL PROPERTY.	266.07	2,926.78
	Wilmington and Weldon		21, 543. 46	309,795.00
	Albemarle and Raleigh (Branch)		2., 543.40	309,795.00

County.	Name of Road or Other Company.	Dis- tance.	Valuation Per Mile.	Total Assessed Value.
Edgecombe	Wilson and Carolina Telephone Company	30.00	\$75.97	\$2, 279. 07
Alexandra ( present	Wilmington and Weldon (Main Line)	10.15	27, 433.60	278,451.10
No.	Pullman Company	21.56	117.97	2, 425. 58
Server and the second	Southern Express Company	43.83	36.05	1,580.43
1 10×100 17 200	Western Union Telegraph Company	492.49	77.25	38.045.10
1-1-2-2-1-1	Tar River Oil Company			4, 500.00
We and the	Old Dominion Steamship Company			2,000.00
The Art States	Southern Railway Rolling Stock	26.95	1, 233.60	33, 245. 54
and the second	East Carolina	7.57	1, 551. 52	11, 745.00
Forsyth	Northwestern North Carolina	36.71	9, 398.00	345,000.69
and the second	Atlantic and Yadkin	10.77	8,969.82	96,604.84
in the part of the real	North Carolina Midland	13.73	2, 718. 29	37, 322.20
angel all pendary	Norfolk and Western	14.96	9,014.18	134, 852.08
Second and	Interstate Telephone and Telegraph Company	12.00	88.00	1,056.00
Server inter	Western Union Telegraph Company	1 23. 37	77.25	9, 530, 39
Minnell	Southern Express Company	76.17	36.05	2,746.57
a sale ( a sale	Southern Bell Telephone and Telegraph Co	173.00	3.35	579.72
Franklin	Louisburg	10.00	5, 100, 00	51,000.00
	Raleigh and Gaston	12.91	26,884.22	347, 075. 28
	Pullman Company	12.91	117.97	1, 523.07
	Western Union Telegraph Company	31,46	77.25	2,662.05
	Henderson Telephone Company			
	Atlantic Postal Telegraph Company	97.20	30.73	2,987.24
	Louisburg Telegraph Company			250.04
	Mercantile Trust and Deposit Co. (trustee R. & G)-	12.91	836.76	10, 802.53
	Southern Express Company	22.91	36.05	826.10
Gaston	Carolina and Northwestern	19.26	3, 241.05	62,422.55
	Gastonia Telephone Company			4, 420. 00
	Carolina Central	17.50	10, 640. 87	186, 215.21
	Bessemer Telephone Company			825.00
	Atlanta and Charlotte Air-Line	23.00	22, 160. 45	509, 690. 45
and a second	Pullman Company	23.00	117.97	2, 713.45
	Western Union Telegraph Company	323.31	77.25	24,975.86
	Southern Express Company	59.76	36.05	2, 154.84
Gates	Norfolk and Carolina	14.84	21,680.89	321, 744. 49
	Suffolk and Carolina	17.50	2,779.32	48,638.10
	Pullman Company	14.84	117.97	1,750.76
	Albemarle Steam Navigation			1,012.50

## N. C. CORPORATION COMMISSION.

	UTHILDELS. I U UUUUUUU			
County.	Name of Road or Other Company.	Dis- tance.	Valuation Per Mile	Total Assessed Value.
Gates	Western Union Telegraph Company	70.30	\$77.25	\$5, 430. 71
	Southern Railway rolling stock	14.84	1, 233.60	18, 306. 64
	Southern Express Company	14.81	36.05	534.02
Granville	Durham and Northern	22.36	5,518.38	123, 391.01
	Oxford and Clarksville	38.15	5,468.78	208, 634. 02
	Henderson Telephone Company			
	Oxford and Henderson	5.66	5,454.79	30, 874. 14
	Atlantic and Danville	2,20	7,819.51	17, 202.92
	North and South Carolina Division	3.73	1, 500.00	5, 595.00
	Western Union Telegraph Company	92.38	77.25	7,136.40
	Southern Express Company	68.37	36.05	2,465.30
Guilford	High Point, Randleman, Asheboro and Southern	3.04	4,881.44	14, 839. 58
	Northwestern North Carolina	12.20	9, 398.00	114,655.64
	North Carolina	33-37	20,786.73	693, 653. 28
	Piedmont	14.43	28,454.25	603, 230.05
	American Telephone and Telegraph Company	120.52		1,422.33
	Atlantic and Yadkin	39.26	8,969.82	352, 155.09
	Pullman Company	54.23	117.97	6,397.83
	Western Union Telegraph Company	1,088 83	77.25	84,112.66
	Interstate Telephone and Telegraph Company	18.00	88.00	1, 584.00
	Southern Railway rolling stock	33.37	1, 233.60	41, 165. 28
	Southern Express Company	104.29	36.05	3, 760. 52
Greene	Carolina Telephone and Telegraph Company	10.00	266, 07	2,660.70
Halifax	Norfolk and Carolina	13.24	21,680.89	287, 055.06
	Raleigh and Gaston.	19.99	26, 884. 22	537, 415.52
	Carolina Telephone and Telegraph Company	11.00	266.07	2,926.78
	Wilmington and Weldon (Scotland Neck Branch)_	25.92	831.60	215, 618.34
	Mercantile Trust and Deposit Co. (R. & G.)	19.99	836.76	16,926.7
	Mercantile Trust and Deposit Co. (S. & R.)	. 32	833. 29	266.6
	Wilmington and Weldon		27,433.60	601,618.9
	Henderson Telephone Company			
	Seaboard and Roanoke	. 32	26, 881. 39	8,602.0
	Pullman Company	Sector inde	117.97	6, 544. 1
	Western Union Telegraph Company	C. C. S. M. S. Martin	77.25	31, 754. 5
	Atlantic Postal Telegraph Company	76.00		2, 335. 7
	Southern Railway rolling stock	13.24		16, 332.8
	Southern Express Company	81.35	36.05	2,933.3
Harnett	Wilmington and Weldon (Fayetteville Branch)	6.42	27, 604.31	177, 219.6

#### STATEMENT C---Continued.

County.	Name of Road or Other Company.	Dis- tance.	Valuation Per Mile.	Total Assessed Value.
Harnett	Dunn and Lillington Telephone Company	16.00		\$300.00
	Atlantic and Yadkin	13.60	\$9,054.37	123, 139. 56
	Pullman Company	6.42	117.97	757.41
	Western Union Telegraph Company	50.20	77.25	3,877.98
	Southern Express Company	20.02	36.05	721.89
	Atlantic Postal Telegraph Company	147.00	30.73	4, 517.74
N S PR S PR S	Cape Fear and Northern	2.00	2,862.38	5, 724. 75
Haywood	Western North Carolina	21.57	12, 243. 20	264, 085. 97
The second second	Western Union Telegraph Company	21.00	77. 25	1,622.26
AN TE LOUR	Southern Express Company	21.57	36.05	777.78
Henderson	Asheville and Spartanburg	21.56	8,829.79	190,370.38
The state of the state	Transylvania	11.50	2,865.00	32,947.50
	Western Union Telegraph Company	63.46	77.25	4,902.32
and the second second	Southern Express Company	21.56	36.05	777.42
ALL NOTES	Pullman Company	21.55	117.97	2,543.56
Hertford	Norfolk and Carolina	14.53	21,680.89	315,023.41
100 - 1 W M	Winton	15.00	2,023.33	30, 350.00
All Statist	Pullman Company	14.53	117.97	1,714.19
man but ph	Western Union Telegraph Company	69.45	77.25	5,365.05
and the second second	Southern Express Company	14.00	36.05	504.82
	Telegraph Company			
and the set of	Albemarle Steam Navigation Company			1,012.50
and the local second	Southern Railway rolling-stock	14.53	1,233. <b>6</b> 0	17,921.22
	Wellington and Powellsville	4.00	1,920.00	7,680,00
Hyde	Fairfield Canal and Turnpike Company			6, 240, 00
and a strength	Wilmington Steamship Company			
the second	Old Dominion Steamship Company			7, 166.68
March March	Fairfield and Elizabeth City Transportation Co			1,000.00
appine in second	Washington and Hyde County Telephone Co	9.00	21,00	189.00
redell	Statesville and Western	11.20	3,312,86	37, 104.14
	Western North Carolina	20.11	12, 243. 20	246, 210, 89
Black Star Star	Southern Bell Telephone and Telegraph Co	23.00	3.35	77.07
Star - Star and	Atlantic, Tennessee and Ohio	21.68	8,424.22	181,963.20
	Pullman Company	20, 11	117.97	2, 372. 50
The second second	Southern Express Company	52.91	36.05	1,907.84
	Western Union Telegraph Company	114.35	77.25	8,833.59
	North Carolina Midland	4.90	2, 718, 29	13, 319. 65

County.	Name of Road or Other Company.	Dis- tance.	Valuation Per Mille.	Total Assess <b>ed</b> Value.
Jackson	Western North Carolina	22.89	\$12, 243. 20	\$280, 246. 99
and the second	Western Union Telegraph Company	22.35	77.25	1, 726. 55
	Southern Express Company	22.89	36.05	825.35
Johnston	Midland North Carolina	12.74	3, 192. 55	40,673.19
A State of the second second	Wilson and Carolina Telephone Company	30.00	75.97	2, 279.07
Service Street	North Carolina	26.24	20, 786. 73	545, 443. 88
a mail in the	Wilmington and Weldon (Fayetteville Branch)	30.88	27,604.31	852, 421. 15
	Interstate Telephone and Telegraph Company	26.00	88.00	2, 288.00
the second of	Pullman Company	57.62	117.97	6, 797. 77
	Western Union Telegraph Company	341.73	77.25	26, 398. 81
and the state	Atlantic Postal Telegraph Company	7.00	30.73	215.13
	Southern Railway rolling-stock	26.74	1,233.60	32,986.49
	Southern Express Company	69.86	36.05	2, 519. 04
Jones	Atlantic and North Carolina	4.00	7, 729. 79	30,919.16
and a second	Wilmington, New Bern and Norfolk	12.79	5,678,57	72, 628. 98
	Western Union Telegraph Company	22.61	77.25	1,746.63
Personal Includes	Southern Express Company	16.26	36.05	586.30
Lenoir	Wilmington and Weldon (Scotland Neck Branch).	11.07	8, 318.60	92, 086. 99
	New Bern and Seven Springs Transportation Co			1,000.00
and the second second	Atlantic and North Carolina	19.00	7,729.79	146, 866. 02
	Carolina Telephone and Telegraph Company	10.00	266.07	2,660.70
	Western Union Telegraph Company	60.37	77.25	4,663.61
The state of the s	Southern Express Company	28.07	36.05	1,012.15
Lincoln	Carolina and Northwestern	14.26	3, 241.05	46, 217. 30
	Western Union Telegraph Company	31.16	77.25	2, 407. 13
	Carolina Central	15,60	10,640.87	165, 997. 56
	Southern Express Company	29.86	36.05	1,076.70
Macon	Western Union Telegraph Company	2.08	77.25	160.68
and the second	Western North Carolina	2.57	12, 243. 20	31,465.05
	Southern Express Company	2.57	36.05	92.67
Madison	Western North Carolina	28.30	12, 243. 20	346, 482. 74
1111	Pullman Company	28.30	117.97	3, 338. 72
and the second second	Western Union Telegraph Company	117.05	77.25	9,042.17
and at the street	Southern Express Company	28.30	36.05	1,020.45
Martin	Wilmington and Weldon (Scotland Neck Branch)_	17.40	8, 318, 60	144, 743. 79
	Albemarle and Raleigh (Branch)	6.71	5,712.93	38, 333. 78
and the states	Wilmington and Weldon (Washington Branch)	.42	6, 189.91	2,599.76
	Western Union Telegraph Company	114.02	77.25	8,808.10

County	Name of Road or Other Company.	Dis- tance.	Voluation Per Mile.	Total Assessed Value.
Martin	Roanoke and Tar River Steamboat Company			\$12,764.00
	Southern Express Company	51.38	\$36.05	1,852.68
McDowell	South Carolina and Georgia	13.30	5, 334. 79	70,952.75
Antika (mark)	Western North Carolina	32, 24	12, 243. 20	394, 720. 97
Strengt - Consider	Pullman Company	32.24	117.97	3,803.54
- MAR Januar	Western Union Telegraph Company	129.04	77.25	9,968.40
man and a market	Southern Express Company	45• 54	36 <b>. 0</b> 5	1, 642. 09
	Marion Telephone Company			1,000.00
Mecklenburg	Charlotte, Columbia and Augusta	11.48	22, 025. 26	252.850.00
	Carolina Central	23.90	10,640.87	254, 316. 77
	North Carolina	11.90	20, 786. 73	247, 362. 12
	Atlantic, Tennessee and Ohio	23.40	8,424.22	197, 126. 80
	Atlanta and Charlotte Air-Line	11.42	22, 160. 45	253, 072. 38
	Southern Railway rolling stock	11.90	1,233.60	14, 679. 85
	Southern Bell Telephone and Telegraph Co	344.00	3.35	1, 152, 76
	Pullman Company	58.70	117.97	6,925.19
	American Telephone and Telegraph Company	95.84		1, 131.11
	Western Union Telegraph Company	774.52	77.25	59, 832.06
	Southern Express Company	82.10	36.05	2,960.38
Mitchell	East Tennessee and Western North Carolina	3.00	4,497.84	13, 493. 52
	Western Union Telegraph Company	4.90	77.25	378.53
	Linville River	12.00	1,011.25	12, 135.00
Montgomery	Aberdeen and Ashboro	38.00	2,660.00	101,080.00
	Moore County	50	1,958.80	979•40
	Southern Express Company	24.25	36.05	874.40
Moore	Carthage	18,50	2, 541.89	47,025.00
	Moore County Railroad	12.00	1,958.80	23, 505, 60
	Raleigh and Augusta	38.50	15,256.45	587,373.25
	Aberdeen and Ashboro	23.25	2,660.00	61,845.00
	Atlantic and Yadkin (A. C L.)	10.40	9,054.37	94, 165.55
	Atlantic and Yadkin (Southern Railway)	- 3.39	8,969.82	30, 407.68
	Aberdeen and Rock Fish	. 3.00	1,851.30	5, 553.89
	Pullman Company	38.50	117.97	4, 542. 07
	Western Union Telegraph Company	- 97.47	77.25	7,529.61
	Mercantile Trust and Deposit Co , Trustee (R. & A.	) 38.50	751.34	28, 926. 49
	Carthage Telegraph Line			200,00
	Durham and Charlotte	16.43	2, 135.71	35,089.78
	Southern Express Company	84.37	36.05	3, 042. 23

### N. C. CORPORATION COMMISSION.

County.	Name of Road or Other Company.	Dis- tance.	Valuation Per Mile.	Total Assessed Value.
Nash	Wilmington and Weldon (Nashville Branch)	19.20	\$4, 289.94	\$82, 367.00
	Wilmington and Weldon	11.18	27, 433.60	306,707.72
	Fullman Company	11.18	117.97	1, 318.97
	Western Union Telegraph Company	19.00	77.25	1, 467. 76
	Southern Railway rolling-stock	3 20	1, 233.60	3,947.53
	Southern Express Company	30.38	36.05	1,095.45
New Hanover	New Hanover Transit Company			11,000.00
	Carolina Central	τ.οι	10,640.87	10,747.28
	Wilmington, New Bern and Norfolk	11.92	5,678.57	67, 688. 62
	Wilmington and Weldon	9.42	27, 433. 60	258, 424. 57
	Wilmington Sea Coast	11.81	3, 537.68	41, 780.00
	Atlantic and Yadkin	6.40	9,054.37	57,948.03
Service States	Wilmington Railway Bridge Company	2.36	20, 833. 33	49, 166. 67
	Pullman Company	9.42	117.97	1, 111. 33
	Southern Bell Telephone and Telegraph Co	287.00	3.35	961.85
a sector in the sector	Western Union Telegraph Company	195.70	77.25	15, 117.92
Winner and the	Merchants and Farmers Steamboat Company			2,000.00
- With the state of the state o	Atlantic Postal Telegraph Company	4. CO	30.73	122.93
	Black River Packet Company			2,600.00
The second second	Wilmington Dummy Line	1.25	5,800.00	7,250.00
	Wilmington and Brunswick County Junction	1.20	5,000.00	6,000.00
and and the second	Chas Wessell, steamboats			1,200.00
and the second second	Wilmington and Little River Transportation Co			3,000.00
	Walter Taft, steamboats			700.00
	T. H Hawkins, steamboats			300.00
Williams Constants	J. W. Harper, steamboats			11,000.00
Andrew States	Southern Express Company	33.69	36.05	1,214.80
Northampton	Petersburg	7.18	27, 145. 40	194,904.00
to the second second second	Northampton and Hertford	7.84	2,619.39	20, 536.00
	Roanoke and Tar River	24.70	8, 423. 38	208,057.55
Martin Station	Seaboard and Roanoke	17.97	26, 881. 39	483, 058. 54
a state of the second	Pullman Company	25,90	117.97	3, 055. 58
New York Street	Western Union Telegraph Company	286.90	77.25	22, 163. 17
A subject of pipers	Atlantic Postal Telegraph Company	41.60	30. 73	1, 278. 49
the man is an ideal	United Telegraph Company			
and the second second	Mercantile Trust and Deposit Co., Trustee (S.& R )	17.97	833.29	14,974.26
A STATE AND A STATE	Southern Express Company	50.72	36.05	1,828.86
Onslow	Wilmington, New Bern and Norfolk	36.31	6,678.57	206,189.08

County.	Name of Road or Other Company.	Dis- tance	Valuation Per Mile.	Total Assessed Value.
Onslow	Archey E. K. Marine, steamer			\$800.00
	Western Union Telegraph Company	35.00	\$77.25	2, 703.77
	Southern Express Company	36.31	36.05	1, 309. 27
Orange	North Carolina	17.27	20, 786. 73	358,986.88
	State University	10.14	2, 470. 31	25, 049. 00
	Pullman Company	17.27	117.97	2,037.44
	Western Union Telegraph Company	103.20	77.25	7, 972. 25
	Southern Railway rolling-stock	17.27	1,233.60	21, 304.29
	Southern Express Company	27.67	36.05	997•75
Pamlico	Wilmington Steamship Company			
	Old Dominion Steamship Company			3,966.66
Pasquotank	Norfolk and Southern	12.57	14, 442. 14	181,537.70
	Western Union Telegraph Company	12.25	77.25	946. 32
	Elizabeth City and Norfolk Telegraph Company_	20.00	42.64	852.84
	Elizabeth City Telephone Company			1,500.00
	Guard & Thornton, steamers			800.00
	Lake Drummond Canal Company			8,000.00
	Wilmington Steamship Company			
	Old Dominion Steamship Company			
	Southern Express Company	12.57	36.05	453.25
Pender	Wilmington, New Bern and Norfolk	15.75	5,678.57	89,437.57
	Wilmington and Weldon	25.19	27,433.60	691,052.54
	tlantic and Yadkin	21.90	9,054.37	198, 290. 91
	Pullman Company	25.19	117.97	2,971.81
	Western Union Telegraph Company	282.50	77.25	21,823.27
	Ellis Sherman			500.00
	W. H. Ward, steamers			1,650.00
	Southern Express Company	62.83	36.05	2, 265. 51
Perquimans	Norfolk and Southern	16.30	14, 442, 14	235, 406. 88
	C. F. Sumner			500.00
	Western Union Telegraph Company	16.00	77.25	1,236.01
	J. D. Weymouth			1,800.00
	Elizabeth City and Norfolk Telegraph Company_	18:00	42.64	767.55
	Old Dominion Steamship Company			2, 166.66
	Southern Express Company	16.30	36.05	587.75
	T. D. Saunders			2, 100. 00
Person	Atlantic and Danville	5.20	7,819.51	40,661.46
	Norfolk and Western	22.19	6, 150, 58	136,481.36

### N. C. CORPORATION COMMISSION.

County.	Name of Road or Other Company.	Dis- tance.	Valuation Per Mile.	Total Assessed Value.
Person	Western Union Telegraph Company	38.10	\$77.25	\$2,943.24
N. 3	Southern Express Company	27.39	36.05	987.64
Pitt	Wilmington and Weldon (Scotland Neck Branch)	31.43	8, 318.60	261, 453. 88
Province of the	Albemarle and Raleigh (Branch)	34.42	5, 712.93	196,639.18
	Wilmington and Weldon (Washington Branch)	18.35	6,189.91	113, 584. 99
W. W. Marchart	Greenville Telephone Company	70.00		940.00
	Western Union Telegraph Company	126.30	77.25	9, 756. 74
	Wilson and Carolina Telephone Company	30.00	75.97	2, 279. 07
	Moccasin River Steamboat Company			1, 500.00
	Old Dominion Steamship Company			3, 250, 00
	Southern Express Company	56.49	36.05	2, 036. 91
Polk	Asheville and Spartanburg	10.00	8, 829. 79	88, 297. 94
	Pullman Company	10.00	117.97	1, 179. 76
	Western Union Telegraph Company	27.30	77.25	2, 108. 94
	Southern Express Company	10,00	36.05	360.58
Randolph	High Point, Randleman, Ashboro and Southern	23.74	4,881.44	115, 885. 42
	North Carolina	.60	20, 786. 73	12,472.04
	Atlantic and Yadkin	30.49	8,969.82	273, 489. 78
	Aberdeen and Ashboro	15.50	2,660.00	41,230.00
	Pullman Company	.60	117.97	70.79
	Western Union Telegraph Company	71.60	77.25	5, 531 . 14
	Southern Railway rolling-stock	.60	1, 233.60	740.17
have been	Southern Express Company	70.33	36.05	2, 535.98
Richmond	Carolina Central	32.07	10, 640. 87	341, 252.68
	Palmetto	7.00	2, 419.48	16, 936. 39
	Raleigh and Augusta	28.73	15, 256.45	438, 317. 75
	Atlantic and Yadkin	9.66	9,054.37	87,465.30
	Cheraw and Darlington	.42	4, 425. 97	1,858 91
	Pullman Company	32.73	117.97	3, 861. 35
	Western Union Telegraph Company	209.70	77.25	16, 199.43
	Atlantic Postal Telegraph Company	121.40	30.73	3, 730, 97
	Red Springs and Bowmore			
	Mercantile Trust and Dep. Co., Trustee (R. & A)	28.73	751.34	51, 585.92
	Southern Express Company	78.52	36.05	2, 831, 30
Robeson	Carolina Central	30.60	10, 640. 87	325, 610, 60
	Atlantic and Yadkin	26, 20	9,054.37	237, 224. 74
	Wilmington and Weldon (Fayetteville Branch)	34.70	27, 604. 31	957, 869. 61
	Red Springs and Bowmore	15.00	980.95	14,714.62

County.	Name of Road or Other Company.	Dis- tance.	Valuation Per Mile.	Total Assessed Value.
Robeson	Aberdeen and Rock Fish	9.50	\$1,851.30	\$17,587.34
	Southeastern	21,21	2,112.25	44,800.92
	Pullman Company	34.70	117.97	4,093.76
	Western Union Telegraph Company	304.80	77.25	23, 545. 95
	Carolina Telephone and Telegraph Company	13.00	266.07	3,458.94
	Atlantic Postal Telegraph Company	108.24	30.73	3,326.53
	Carolina Northern	5.00	1,036.50	5, 182. 50
	Southern Express Company	102.75	36.05	3,705.00
Rockingham	Danville and Western	7.80	2,653.83	20, 700. 00
	Piedmont	21.20	28, 454. 25	202, 025.17
	Norfolk and Western	20.02	9,014.18	180,463.81
	Atlantic and Yadkin	10.44	8,969.82	93,644.91
	Pullman Company	21,20	117.97	2,501.09
	American Telephone and Telegraph Company	85.26		1,006.26
	Western Union Telegraph Company	620.00	77.25	47, 895. 31
	Southern Express Company	59.36	36.05	2, 140. 40
Rowan	North Carolina	20,60	20, 786. 73	428, 206. 70
	North Carolina Midland	17.20	2, 718.39	46, 754.68
	Western North Carolina	17.52	12, 243. 20	214, 500. 97
	Salisbury Telephone Company			2,000.00
	Yadkin	16.66	3, 217.92	53, 610. 64
11.	Pullman Company	38.12	117.97	4, 497. 24
Man Martin	Western Union Telegraph Company	613.70	77.25	47, 408. 63
	American Telephone and Telegraph Company	75.93		896.07
and the state	Southern Railway rolling-stock	20,60	1,233.60	25, 412, 18
Autority of the second	Southern Express Company	54.78	36.05	1,975.27
Rutherford	Carolina Central	15.72	10, 640. 87	167, 274.46
and the second second	South Carolina and Georgia	27.50	5, 334. 79	146, 706. 81
	Western Union Telegraph Company	24.30	77.25	1,877.19
mail into	Southern Express Company	42.50	36.05	1,532.48
Sampson	Wilmington and Weldon (Clinton Branch)	10.43	4, 255. 62	44, 386. 14
- Mint Inda	Western Union Telegraph Company	75.00	77.25	5, 793. 79
and on the second second	Atlantic and Yadkin	38.92	9,054.37	352, 396. 45
and an and	Southern Express Company	49•35	36.05	1, 779.48
Stanly	Yadkin	23.19	3, 217. 92	74.623.72
	Albemarle Telephone Company	16.00	15.38	246.20
	Western Union Telegraph Company	22.50	77.25	1,73 <sup>8</sup> .14
the second second	Southern Express Company	23.19	36.05	636, 19

County	Name of Road or Other Company.	Dis- tance.	Valuation Per Mile.	Total Assessed Value.
Scotland	Red Springs and Bowmore	6.00	\$980.95	\$5,885.71
Stokes	Atlantic and Yadkin	20.80	8,969.82	186, 572. 24
	Norfolk and Western	10.67	9,014.18	96, 181. 26
Same in State	Western Union Telegraph Company	40.10	77.25	3,097.74
the Section of the	Southern Express Company	31.47	36.05	1,134.75
Surry	Atlantic and Yadkin	17.40	8,969.82	156,074.85
	Northwestern and North Carolina	33.13	9, 398.00	311, 355.84
and the light of	Southern Express Company	52.55	36.05	1, 894. 81
- sec. the	Western Union Telegraph Company	51.00	77.25	3, 939. 78
No general a start	Mount Airy and Eastern	5, 00	1,356.00	6, 780. 00
Swain	Western North Carolina	38.36	12,243.20	469, 649. 39
the second second	Western Union Telegraph Company	38.00	77.25	2, 935. 52
Contraction Mark	Southern Express Company	38.36	36.05	1, 383. 20
Union	Georgia, Carolina and Northern	14.4)	10, 342.05	148, 925. 47
and a support that is	Carolina Central	25.50	10,640.87	271, 342. 16
the second second	Pullman Company	39.80	117.97	4, 695. 44
2 Million Maria	Western Union Telegraph Company	1 26. 10	77.25	9,741.29
Carlo granth	Southern Express Company	39.80	36.05	1,435.10
Vance	Durham and Northern	7.50	5,518.38	41, 387.87
	Oxford and Henderson	7.06	5,454.79	38, 510. 86
Marriel Trans	Henderson Telephone Company			
A State of the state of the	Raleigh and Gaston	20.85	26,884.22	560, 535.99
in an all the	Pullman Company	20.85	117.97	2, 459. 80
I mark in the second	Western Union Telegraph Company	79.20	77.25	6, 1 18. 24
V. Station and a	Atlantic Postal Telegraph Company	162.40	30.73	4,991.02
the first of the second	Mercantile Trust and Deposit Co., Trustee (R. & G.)	20.85	836.76	17, 446. 38
	Southern Express Company	35.41	36.05	1,276.80
Transylvania	Transylvania	9.50	2, 865.00	27, 217.50
Tyrrell	Tyrrell Telephone Company	6.00	50.00	300.00
Wake	Durham and Northern	1.15	5, 518. 38	6, 346.14
	North Carolina	30 22	20, 786. 73	628, 175. 07
	Raleigh and Augusta	23.50	15, 256. 45	358, 526. 53
	Raleigh and Gaston	18.74	26, 884. 22	503, 810, 29
	Interstate Telephone and Telegraph Company	27.00	88.00	2, 376.00
	Southern Railway depot			10,000.00
	Southern Bell Telephone and Telegraph Co	200.00	3• 35	670.21
	Pullman Company	72.47	117.97	8, 549.71
	Western Union Telegraph Company	317.10	77.25	24, 496. 13

County.	Name of Road or Other Company.	Dis- tance.	Valuation Per Mile.	Total Assessed Value.
Sandres and shirts	Southern Express Company	73.62	\$36.05	\$2,654.60
	Atlantic Postal Telegraph Company	293.80	30.73	9,029.33
	Southern Railway rolling-stock	27.52	1,233.60	33, 948.69
	Mercantile Trust and Deposit Co ,Trustee (R. & G.)	18.74	836.76	15,680.82
	Mercantile Trust and Deposit Co., Trustee (R. & A.)	23, 50	751.34	17, 656. 43
	Cape Fear and Northern	18.00	2,862.38	51, 522. 75
	Raleigh and Cape Fear	18. 50	2,655.41	49, 125. 00
Warren	Raleigh and Gaston	23.71	26,884.22	637, <mark>424.</mark> 87
	Warrenton	3.00	2,751.67	8, 255.00
	Pullman Company	23.71	117.97	2, 797. 21
	Henderson Telephone Company			
	Western Union Telegraph Company	78.00	77.25	6,025.54
	Southern Express Company	23.71	36.05	854.94
	Atlantic Postal Telegraph Company	189.20	30.73	5,814.66
	Mercantile Trust and Deposit Co., Trustee (R. & G.)	23.71	836.76	19.839.50
In the start of the	Seaboard Air Line	7.50	15,685.19	117,638.93
Watagua	Lenoir and Blowing Rock Telegraph Company	2.00		50.00
Washington	Norfolk and Southern	18.00	14, 442. 14	259,958.53
	Albemarle and Raleigh Branch	3.87	5,712.93	22, 109. 05
	Tyrrell Telephone Company	3.00	50.00	150 <b>. 0</b> 0
	Western Union Telegraph Company	11,20	77.25	865.21
	Southern Express Company	21.87	36.05	788.59
Wayne	Midland North Carolina	8.76	3, 192. 55	27, 966. 81
	Atlantic and North Carolina	11.00	7, 729. 79	85,027.69
Sur Jean Ward	North Carolina	10.47	20, 786. 73	217,637.10
2 hard	Interstate Telephone and Telegraph Company	10,00	88.00	880.00
Sharp - State	Wilmington and Weldon	29.76	27,433.60	816, 424. 11
	Pullman Company	29.76	117.97	3, 510. 96
	Western Union Telegraph Company	355•75	77.25	27,481.87
	Southern Express Company	58,99	36.05	2, 127.08
Wilkes	Northwestern North Carolina	18, 11	9,398.00	170, 197. 83
	Wilkesboro Telephone Company			1,000.00
	Western Union Telegraph Company	17.75	77.25	1,371.20
	Southern Express Company	18, 11	36.05	653.02
Wilson	Wilmington and Weldon (Fayetteville Branch)	11,46	27, 604. 31	316, 345. 41
	Wilmington and Weldon (main line)	19.81	27,433.60	543,459.73
Sales and Sales	Pullman Company	31.27	117.97	3,689.11
	Western Union Telegraph Company	285.10	77.25	22,024.12

County.	Name of Road or Other Company.	Dis- tance	Valuation Per Mile.	Total Assessed Value.
Wilson	Southern Railway rolling-stock	24.60	\$1,233.60	\$30, 316. 58
"history and	Southern Express Company	31.27	36.05	1, 127. 54
	Wilson and Carolina Telegraph Company	39.00	75.97	2,962.79

-

Contractor Contractor					
Town.	Name of Road or Other Company.	Dis- tance.	Valuation Per Mile.	Total Assessed Value.	
Albemarle	Yadkin	I.00	\$3, 217.92	\$3,217.92	
W. Just and	Western Union Telegraph Company	.80	77.25	61,80	
Ahoskie	Norfolk and Carolina	.46	21,680.89	9,973.21	
	Western Union Telegraph Company	1.48	77.25	114.33	
MARTIN	Wellington and Powellsville	1.00	1,920.00	1,920.00	
Ashboro	High Point, Randleman, Ashboro and Southern	.41	4,881.44	2,001.39	
	Aberdeen and Ashboro	. 50	2,660.00	1, 330. 00	
	Western Union Telegraph Company	1.07	77.25	82.66	
Aberdeen	Aberdeen and Ashboro	. 50	2,660.00	1, 330. 00	
	Raleigh and Augusta	I.00	15, 256. 45	15, 256.45	
	Moore County	•45	1,958.80	881.46	
12/23 1 1 1 1 1	Aberdeen and Rock Fish	. 50	1,851.30	925.65	
·	Western Union Telegraph Company	2,00	77.25	154.50	
the main states	Mercantile Trust and Deposit Co. (R. & A)	1.00	751.34	751.34	
Asheville	Western North Carolina	1.54	12, 243.20	18, 854. 54	
· · · · · · · · · · · · · · · · · · ·	Western Union Telegraph Company	25.12	77.25	1,940.52	
Apex	Raleigh and Augusta Air-Line	1.04	15, 256.45	15, 866, 71	
	Cape Fear and Northern	. 40	2,862.38	1, 144.95	
	Western Union Telegraph Company	1.80	77.25	139.05	
wei in the	Mercantile Trust and Deposit Co. (R. & A)	1.04	751.34	781.39	
Ayden	Wilmington and Weldon (Scotland Neck Branch)	. 36	8, 318, 60	2,994.70	
	Western Union Telegraph Company	. 30	77.25	23.18	
Battleboro	Wilmington and Weldon	. 50	27,433.60	13, 716. 80	
	Western Union Telegraph Company	6.36	77.25	491.31	
Benson	Wilmington and Weldon (Fayetteville Branch)	. 50	27,604.31	13,802.15	
	Western Union Telegraph Company	2.50	77.25	193.13	
Black Mountain	Western North Carolina	1.00	12, 243. 20	12, 243. 21	
	Western Union Telegraph Company				
Black Creek	Wilmington and Weldon	.51	27, 433. 60	13,991.14	
	Western Union Telegraph Company	4.77	77.25	368.48	
Burlington	North Carolina	2,00	20, 786. 73	41,573.47	
	Western Union Telegraph Company	10.00	77.25	772.50	
	Southern Railway rolling-stock	2.00	4,233.60	2,467.20	
Biltmore	Western North Carolina	. 30	12, 243. 20	3,672.97	
	Western Union Telegraph Company				
Boardman	Wilmington, Chadbourn and Conway	1.05	3,495.20	3,669.96	
Bryson City	Western North Carolina	1.00	12, 243.20	12,243.21	

### STATEMENT D. — The Following Table Shows List of Towns with Railroad Mileage and Apportionment to each Town.

Town.	Name of Road or Other Company.	Dis- tance.	Valuation Per Mile.	Total Assessed Value.
Bryson City	Western Union Telegraph Company	. 80	\$77.25	\$61.80
Bessemer City	Atlanta and Charlotte Air-Line	2.96	22, 160, 45	65, 594. 94
	Western Union Telegraph Company			
Bethel	Albemarle and Raleigh	. 27	5,712.93	1, 542. 49
	Western Union Telegraph Company	. 27	77.25	20.86
Brevard	Transylvania	.12	2,865.00	343.80
	Western Union Telegraph Company			
Burgaw	Wilmington and Weldon	I. 00	27, 433.60	27, 433. 61
	Western Union Telegraph Company	3.30	77.25	254.93
Charlotte	Atlanta and Charlotte Air-Line	1.85	22, 160. 45	40, 996. 84
	Atlantic, Tennessee and Ohio	1.45	8,424.22	12, 215. 12
	Carolina Central	I. IO	10, 640. 87	11,704.96
	Charlotte, Columbia and Augusta	.40	22,025.26	8,810.00
	North Carolina	1.29	20, 786. 73	26, 814.89
	Western Union Telegraph Company	66.44	77.25	5,132.49
	Southern Railway rolling-stock	1.29	1, 233.60	1, 591. 34
Carthage	Carthage			
	Western Union Telegraph Company			
Cameron				
	Raleigh and Augusta Air-Line		15, 256. 45	18, 307.74
	Western Union Telegraph Company	1.86	77.25	143.69
	Mercantile Trust and Deposit Co (R. & A.)	1.20	751.34	901.60
Catawba	Western North Carolina	1.00	12, 243. 20	12, 243. 21
	Western Union Telegraph Company			
Cherryville	Carolina Central	1.00	10,640.87	10,640.87
	Western Union Telegraph Company	1.16	77.25	89.61
Cerro Gordo	Wilmington, Columbia and Augusta	. 78	11,694.66	9, 121. 84
	Western Union Telegraph Company			
Candor	Aberdeen and Ashboro	.50	2,660.00.	1, 330, 00
	Western Union Telegraph Company			
Clayton	North Carolina	1.06	20,786.73	22, 033. 94
	Western Union Telegraph Company	7.91	77.25	611.05
	Southern Railway rolling-stock		1,233.60	1, 307.61
Clinton	Wilmington and Weldon (Clinton Branch)	• 45	4, 255. 62	1,915.03
	Western Union Telegraph Company		77.25	25.49
Сату	North Carolina	1.00	20,786.73	20, 786. 73
	Raleigh and Augusta Air-Line	1.10	15,256.45	16, 782. 09
	Mercantile Trust and Deposit Co. (R. & A.)	1.10		826.57
			and the second second	

Town.	Name of Road or Other Company.	Dis- tance.	Valuation Per Mile.	Total Assessed Value.
Cary	Western Union Telegraph Company	16.08	\$77.25	\$1, 242. 18
	Southern Railway rolling-stock	1.00	1, 233, 60	1,233.60
China Grove	North Carolina	1.00	20, 786. 73	20, 786. 73
and the second	Western Union Telegraph Company	28.84	77.25	2, 227.89
A Starting	Southern Railway rolling-stock	1.00	1, 233.60	1,233.60
Concord	North Carolina	1.46	20, 786. 73	30, 348. 63
La realization of the second	Western Union Telegraph Company	6.51	77.25	502.90
Service and the	Southern Railway rolling-stock	1.46	1,233.60	1,801.05
Chadbourn	Wilmington, Columbia and Augusta	1.00	11, <b>6</b> 94.66	11,694.66
at the second	Wilmington, Chadbourn and Conway	1.00	3, 495. 20	3,495.20
and the second second	Western Union Telegraph Company	9.03	77.25	697.56
Canton	Western North Carolina	. 50	12, 243. 20	6,121.61
A second and a second	Western Union Telegraph Company	• 57	77.25	44.03
Cleveland	Western North Carolina	1.70	12,243.20	8, 570. 25
a des a desta des	Western Union Telegraph Company	5.32	77.25	410.97
Coneto	Albemarle and Raleigh	• 57	5, 712.93	3, 256. 37
	Western Union Telegraph Company	. 63	77.25	48.67
Conoho	Wilmington and Weldon (Scotland Neck)	1.14	8, 318.60	9,483.21
Claremont	Western North Carolina	1.00	12, 243. 20	12, 243. 21
	Western Union Telegraph Company	4.00	77.25	309.00
Conover	Western North Carolina	1.04	12, 243. 20	12, 732.94
and the second statement	Western Union Telegraph Company	5.00	77.25	386.25
Section Section	Carolina and Northwestern	.99	3, 241. 05	3, 208. 63
Clyde	Western North Carolina	.40	12, 243. 20	4, 897. 29
	Western Union Telegraph Company	• 73	77.25	56.39
Davidson College	Atlantic, Tennessee and Ohio	1.08	8, 424. 22	9,098.16
A STATE OF A	Western Union Telegraph Company	1.83	77.25	141.37
Durham	Oxford and Clarksville	. 30	5, 468. 78	1,640.64
a set of the set	Durham and Northern	1.03	5,518.38	5,683.93
and the second second	Norfolk and Western	.13	6, 150.58	799.57
	North Carolina	1.20	20, 786. 73	24.944.08
	Southern Railway rolling-stock	I. 20	1,233.60	1,480.32
The second second	Western Union Telegraph Company	5.38	77.25	415.61
The states	Atlantic Postal Telegraph Cable Company	1.20	30.73	36.88
Dallas	Carolina and Northwestern	1.10	3, 241.05	3, 565. 15
	Western Union Telegraph Company	.76	77.25	58.71
Dillsbot o	Western North Carolina	1.10	12, 243. 20	13,467.53
	Western Union Telegraph Company		77.25	51.76

### N. C CORPORATION COMMISSION.

Town.	Name of Road or Other Company.	Dis- tance.	Valuation Per Mile.	Total Assessed Value.
Dunn	Wilmington and Weldon (Fayetteville Branch)	I. 00	\$27,604.31	\$27,604.31
	Western Union Telegraph Company	5.00	77.25	386.25
Ellenboro	Carolina Central	1.30	10,640.87	13, 833. 13
	Western Union Telegraph Company	1.51	77.25	116.65
Earle's	South Carolina and Georgia	I.00	5, 334. 79	5, 334. 79
	Western Union Telegraph Company	1.00	77.25	77.25
Elk Park	East Tennessee and Western North Carolina	I. 00	4,497.84	4,497.84
	Western Union Telegraph Company	I. 20	77.25	92.70
Elizabeth City	Norfoik and Southern	. 80	14, 442. 14	11, 553. 71
	Western Union Telegraph Company			
Edenton	Norfolk and Southern	1.10	14, 442. 14	15, 886. 35
	Western Union Telegraph Company			
Elon College	North Carolina	. 69	20, 786. 73	14, 342.85
	Western Union Telegraph Company			
	Southern Railway rolling-stock	.69	1,233.60	851.18
Elkin	Northwestern North Carolina	1.62	9, 398.00	15, 224. 77
	Western Union Telegraph Company	.93	77.25	71.84
Everitt	Albemarle and Raleigh	.83	5,712.93	4,741.73
	Western Union Telegraph Company	.80	77.25	61.80
Enfield	Wilmington and Weldon	I.00	27,433.60	27, 433. 61
	Western Union Telegraph Company	16.32	77.25	1, 260. 72
Elm City	Wilmington and Weldon	. 50	27, 433.60	13,716.80
	Western Union Telegraph Company	17.22	77.25	1, 330. 25
Forest City	South Carolina and Georgia	1.25	5, 334. 79	6,668.49
	Western Union Telegraph Company	.83	77.25	64.12
Franklinton	Louisburg	. 16	5,100.00	816.00
	Raleigh and Gaston	. 80	26, 884. 22	21, 507. 38
	Mercantile Trust and Deposlt Co. (R. & G.)	. 80	836.76	669.41
	Western Union Telegraph Company	2.10	77.25	162. 23
	Atlantic Postal Telegraph Cable Company	6.00	30.73	184.40
Four Oaks	Wilmington and Weldon (Fayetteville Branch)	53	27.604.31	14,630.28
	Western Union Telegraph Company	2.85	77.25	220. 16
Fair Bluff	Wilmington, Columbia and Augusta	I.00	11,694.66	11,694.66
	Western Union Telegraph Company	5.04	77.25	389.34
Fayetteville	Atlantic and Yadkin	2.85	9, 054. 37	25, 804.98
	Wilmington and Weldon (Fayetteville Branch)	1.36	27,604.31	37, 541.86
	Western Union Telegraph Company	18.64	77.25	1,439.94
	Atlantic Postal Telegraph Cable Company	15.75	30.73	484.04

Town.	Name of Road or Other Company.	Dis• tance.	Valuation Per Mile	Total Assessed Value.
Fremont	Wilmington and Weldon	. 85	\$27, 433. 60	\$23, 318. 57
The second second	Western Union Telegraph Company	5.67	77.25	438.01
Faison	Wilmington and Weldon	.68	27,433.60	18,654.86
in the second second	Western Union Telegraph Company	6.70	77.25	517.58
Garys	Seaboard and Roanoke	1.50	26, 881. 39	40, 322. 08
	Western Union Telegraph Company			
	Mercantile Trust and Deposit Co. (S. & R.)	1.50	833.29	1 <b>, 249.</b> 82
Grover	Atlanta and Charlotte Air-Line	. 50	22, 160. 45	11,080,23
	Western Union Telegraph Company	8.16	77.25	6 <b>30.3</b> 6
Graham	North Carolina	• 47	20,786.73	9, 769. 77
	Western Union Telegraph Company			
	Southern Railway rolling-stock	•47	1, 233.60	579.79
Gastonia	Atlanta and Charlotte Air-Line			
	Carolina and Northwestern	1.65	3, 241. 05	5,347.73
	Western Union Telegraph Company	11.44	77.25	883.74
Germanton	Atlantic and Yadkin (Southern Railway)	.50	8,969.82	4,484.91
	Western Union Telegraph Company			
Gibson	Raleigh and Augusta	• 31	15,256.45	4,729.50
	Cheraw and Darlington	.42	4,425.97	1, 858.91
	Mercantile Trust and Deposit Company	. 31	751.34	232.91
Gibsonville	North Carolina	.63	20, 786. 73	13,095.64
	Western Union Telegraph Company			
	Southern Railway rolling-stock	.63	1, 233. 60	777.16
Glen Alpine	Western North Carolina	1.00	12, 243, 20	12, 243. 21
	Western Union Telegraph Company			
Goldsboro	Wilmington and Weldon	1.90	27, 433. 60	52,123.85
	Atlantic and North Carolina	2.67	7,729.79	20, 638. 54
	North Carolina	. 70	20,786.73	14, 550. 71
	Western Union Telegraph Company	17.15	77.25	1,324.84
Greensboro	Atlantic and Yadkin (Southern Railway)	2.85	8,969.82	25, 563, 98
in and the second	North Carolina	2.11	20, 786. 73	43,860.01
	Piedmont	1.80	28, 454. 25	51.217.65
	Western Union Telegraph Company	108.52	77.25	8, 383. 17
	Southern Railway rolling-stock	2. 11	1,233.60	2,602.89
Greenville	Wilmington and Weldon (Scotland Neck Branch)	• 74	8,318.60	6, 155. 77
	Western Union Telegraph Company	1.00	77.25	77.25
Grifton	Wilmington and Weldon (Scotland Neck Branch)	• 59	8,318.60	4,907.98
	Western Union Telegraph Company	1.46	77.25	112.79

#### N. C. CORPORATION COMMISSION.

Town.	Name of Road or Other Company.	Dis- tance.	Valuation Per Mile.	Tot2l Assessed Value.
Goose Nest	Wilmington and Weldon (Scotland Neck branch)_			1.1.1
Linka and a second	Western Union Telegraph Company	1		
Hendersonville		1.50	\$2,865.00	\$4, 297. 50
	Asheville and Spartanburg	1.41	8,829.79	12, 450.01
	Western Union Telegraph Company	1.67	77.25	129.01
Hobgood	Norfolk and Carolina	.71	21,680.89	15, 393. 43
	Wilmington and Weldon (Scotland Neck Branch)_	. 23	8, 318.60	1,913.28
	Western Union Telegraph Company	5.00	77.25	386.25
Henderson	Durham and Northern	.65	5, 518. 38	3, 586. 95
	Oxford and Henderson	. 36	5,454.79	1,963.73
	Raleigh and Gaston	1.40	26, 884. 22	37, 637.91
	Mercantile Trust and Deposit Co. (R. & G )	1.40	836.76	1, 171.46
	Western Union Telegraph Company	6.06	77.25	468,14
	Atlantic Postal Telegraph Cable Company	10.00	30.73	307.33
Hope Mills	Wilmington and Weldon (Fayetteville Branch)	1.50	27,604.31	41, 406. 45
	Atlantic and Yadkin	1.50	9,054.37	13, 581. 57
	Western Union Telegraph Company	8, 12	77.25	627.27
Holly Springs	Cape Fear and Northern	1.00	2, 862. 38	2,862.38
Hickory	Carolina and Northwestern	• 45	3, 241.05	1,458.47
	Western North Carolina	2.00	12, 243. 20	24,486.41
	Western Union Telegraph Company	10.85	77.25	838.16
High Point	North Carolina.	2.44	20, 786. 73	50, 719. 63
	High Point, Randleman, Ashboro and Southern	1.38	4,881.44	6.736.39
Martin Commence	Western Union Telegraph Company	33.50	77.25	2,587.87
	Southern Railway rolling-stock	2.44	1,233.60	3,009.98
Hamlet	Palmetto	.24	2, 419. 48	580.68
	Raleigh and Augusta	.99	15, 256. 45	15, 103.88
Carlos and	Carolina Central	1.51	10, 640. 87	16,067.71
a a la constante de	Western Union Telegraph Company			
and the second and	Mercantile Trust and Deposit Co (R. & A.)	• 99	751.34	743.82
Hoffman	Raleigh and Augusta	1.08	15, 256. 45	16, 476. 96-
	Western Union Telegraph Company			
	Mercantile Trust and Deposit Co. (R & A)	1.08	751.34	811.44
Hillsboro	North Carolina	. 13	20, 786. 73	2,702.28
	Western Union Telegraph Company	.85	• 77.25	65.66
	Southern Railway rolling stock	13	1,233.60	160.36
Huntersville	Atlantic, Tennessee and Ohio	1.00	8, 424. 22	8, 424. 22
	Western Union Telegraph Company	.90	77.25	69.52

Town.	Name of Road or Other Company.	Dis- tance.	Valuation Per Mile.	Total Assess <b>e</b> d Value.
Hot Springs	Western North Carolina	1.08	\$12, 243.20	\$13, 222.66
The second second	Western Union Telegraph Company	3.20	77.25	247.20
Jacksonville	Wilmington, New Bern and Norfolk	.64	15,678 57	3,634.29
And the second	Western Union Telegraph Company	.71	77.25	54.84
Jamesville	Albemarle and Raleigh	• 57	5, 712.93	3, 256. 37
A STATISTICS	Western Union Telegraph Company	1.29	77.25	99.65
Jerome	Wilmington and Weldon (Wil. & Fay)	. 50	27,604.31	13, 802, 15
Jonesboro	Atlantic and Yadkin	1.00	9, 054. 37	9, 054. 38
	Western Union Telegraph Company	2.94	77.25	227.11
Kings Mountain	Atlanta and Charlotte Air-Line	1.53	22, 160, 45	33, 905- 49
The last is and	Western Union Telegraph Company	21,22	77.25	1, 639. 24
Kernersville	Northwestern North Carolina	1.29	9,398.00	12, 123. 42
	Western Union Telegraph Company	4.52	77.25	349.17
Kinston	Atlantic and North Carolina	.91	7.729.79	7,034.11
	Wilmington and Weldon (Scotland Neck Branch)	. 36	8,318.60	2,994.70
	Western Union Telegraph Company	5.83	77.25	450.37
Keyser	Raleigh and Augusta Air-Line	1.00	15,256.45	15, 256. 45
	Western Union Telegraph Company	2.06	77.25	159.13
	Mercantile Trust and Dep. Co. (R. & A)	1.00	751.34	751.34
Kelford	Roanoke and Tar River	• 57	8,423.38	4,801.33
	Norfolk and Carolina	. 56	21,680.89	12, 141. 30
a second second second	Western Union Telegraph Company	3.50	77.25	270. 38
Kittrell	Raleigh and Gaston	. 30	26, 884. 22	8,065.26
	Western Union Telegraph Company	1. 29	77.25	99.65
	Mercantile Trust and Dep. Co. (R. & G.)	. 30	836.76	251.03
Kenly	Wilmington and Weldon (Wil. and Fay. Branch)_	. 50	27, 604. 31	13,802.15
	Western Union Telegraph Company	3.42	77.25	264. 19
Littleton	Raleigh and Gaston	I.40	26, 884. 22	37,637.91
the same street	Mercantile Trust and Dep Co (R. & G.)	I.40	836.76	1, 171.46
	Western Union Telegraph Company	3.51	77.25	271.15
	Atlantic Postal Telegraph Company	12.00	30.73	368.79
Lowell	Atlanta and Charlotte Air-Line	. 96	22, 160. 45	22,174.03
	Western Union Telegraph Company	15.00	77.25	1,158.75
LaGrange	Atlantic and North Carolina	1.24	7, 729. 79	9,584.94
	Western Union Telegraph Company	1.46	77.25	112.78
Lumberton	Carolina Central	. 30	10,640.87	3, 192. 26
he guid here as	Western Union Telegraph Company	• 99	77.25	76.48
Laurinburg	Carolina Central	I.20	10,640.87	12, 769. 04

2----5

### N. C. CORPORATION COMMISSION.

. Town.	Name of Road or Other Company.	Dis- tance.	Valuation Per Mile.	Total Assessed Value.
Laurinburg	Western Union Telegraph Company	6.00	\$77.25	\$463.50
I,ilesville	Carolina Central	1,00	10,640.87	10, 640. 87
	Western Union Telegraph Company	5.00	77.25	386, 25
Liberty	Atlantic and Yadkin (Southern Railway)	1.43	8,969.82	12,826.84
	Western Union Telegraph Company	2.34	77.25	180.77
Lincolnton	Carolina Central	.90	10,640.87	9, 576.78
	Carolina and Northwestern	1.02	3, 241, 05	3,305.86
All dealer to be	Western Union Telegraph Company	1.83	77.25	141.37
Lenoir	Carolina and Northwestern	. 86	3, 241. 05	3, 208.63
Ward Wards	Western Union Telegraph Company	• 57	77.25	44.03
Lexington	North Carolina	.50	20, 287. 73	10, 393. 37
	Western Union Telegraph Company	15.76	77.25	1,217.46
	Southern Railway rolling-stock	. 50	1, 233.60	616.80
Louisburg	Louisburg	. 48	5, 100. 00	2, 448. 00
	Western Union Telegraph Company			
Lucama	Wilmington and Weldon (Fayetteville Branch)	• 53	27, 604. 31	14, 630. 28
and the second of the second	Western Union Telegraph Company	4.38	77.25	338.36
Morehead City	Atlantic and North Carolina	3.25	7, 729. 79	25, 121. 82
Philippine and a start	Western Union Telegraph Company	2, 13	77.25	164.54
Motrisville	North Carolina	.60	20,786.73	12, 472. 04
at 1 per la	Western Union Telegraph Company	2,80	77.25	216.30
	Southern Railway rolling-stock	.60	1, 233.60	740.17
Maxton	Atlantic and Yadkin	I, 20	9, 054. 37	9, 235.46
	Carolina Central	. 50	10,640.87	5, 320. 43
and the second	Western Union Telegraph Company	6.34	77.25	489.76
Margarettsville	Seaboard and Roanoke	1.00	26,881.39	26, 881. 39
	Western Union Telegraph Company			
	Mercantile Trust and Deposit Co (S. & R.)	1.00	833.29	833. 29
Mebane	North Carolina	1.00	20, 786. 73	20,786.73
	Western Union Telegraph Company	2.92	77.25	225.57
	Southern Railway rolling-stock	1.00	1, 233. 60	1,233.60
Madison	Atlantic and Yadkin (Southern Railway)	. 56	8,969.82	5,023.10
the bar hard	Norfolk and Western	1.69	9,014.18	15, 233. 96
the addition of the works	Western Union Telegraph Company	3. 14	77.25	242.56
Mount Airy	Atlantic and Yadkin (Southern Railway)	2.01	8,969.82	18,029.34
Street Street	Western Union Telegraph Company	. 17	77.25	13.13
Mooresville	Alantic, Tennessee and Ohio	2,00	8,424.22	16,848.44
No. State State	Western Union Telegraph Company	1.70	77.25	131.33

Town.	Name of Road or Other Company.	Dis- tance.	Valuation Per Mile.	Total Assessed Value.
Marshville	Carolina Central Western Union Telegraph Company	1.00	\$10,640.87	\$10,640.87
Monroe	Carolina Central	.70	10,640.87	7, 448. 61
MONIOE	Georgia, Carolina and Northern	.78	10,342.05	8,066.80
	Western Union Telegraph Company	5.80	77.25	448.05
Moncure		I. 00	77.25	77.25
Matthews	<b>.</b>	.90	10,649.87	9,576.78
Mutthe #3	Western Union Telegraph Company	6.00	77.25	463.50
Milton	Western Union Telegraph Company	.26	77.25	20.09
Mount Holly	Carolina Central	1.30	10, 640. 87	13, 833. 13
Mount Hony	Western Union Telegraph Company	1.00		
McFarland	Cheraw and Darlington	1.00	77.25	77.25
Meranand	Western Union Telegraph Company	I. 92	4,425.97	4,425.98
Marion	South Carolina and Georgia	.63		148.32
Marion		1.28	5, 334. 79	3,360.92
	Western North Carolina Western Union Telegraph Company		12, 243. 20	15,671.31
Mocksville		4.40	77.25	339.90
MOCKSVIIIe	North Carolina Midland	• 90	2, 718. 29	2, 446. 47
Montezuma	Western Union Telegraph Company	• 50	77.25	38.62
		• 50	1,011.25	505.62
Morven	Cheraw and Darlington	1.00	4, 425. 97	4,425.98
Manuahan	Western Union Telegraph Company			
Mooresboro	South Carolina and Georgia	1.00	5,334.79	5, 534, 79
Manfarah	Western Union Telegraph Company			
Murfreesboro	Western Union Telegraph Company	1.14	77.25	88.06
Murphy	Western North Carolina	• 52	12,243.20	6, 366. 47
	Atlanta, Knoxville and Northern	. 60	3, 660. 31	2, 196, 18
	Western Union Telegraph Company	.83	77.25	64.12
Maiden	Carolina and Northwestern	1.16	3, 241. 05	3,759.61
	Western Union Telegraph Company	1.00	77.25	77.25
Manly	Raleigh and Augusta Air-Line	τ.00	15, 256.45	15, 256.45
	Western Union Telegraph Company	2.00	77-25	154.50
	Mercantile Trust and Deposit Co. (R. & A.)	1.00	751.34	751.34
Macon	Raleigh and Gaston	1.00	26,884.22	26, 884. 22
A series and a series	Western Union Telegraph Company	2.61	77.25	201,62
	Mercantile Trust and Deposit Co. (R. & G.)	1.00	836.76	836.76
Morganton	Western North Carolina	1.59	12, 243. 20	19,466.70
	Western Union Telegraph Company	5.72	77.25	441.87
Marshall	Western North Carolina	1.03	12, 243. 20	12,610.51

Town.	Name of Road or Other Company.	Dis- tance.	Valuation Per Mile.	Total Assessed Value
Marshall	Western Union Telegraph Company	4.28	\$77.25	\$330.63
Magnolia	Wilmington and Weldon	I.00	27,4?3.60	27, 433. 61
	Western Union Telegraph Company	10.00	77.25	772.50
Mount Olive	Wilmington and Weldon	.67	27, 433. 60	18, 380.52
1.1.1	Western Union Telegraph Company	5.30	77.25	409.43
New Bern	Atlantic and North Carolina	3.79	7,729.79	29, 295. 90
Service and	Wilmington, New Bern and Norfolk	I. 20	5,678.57	6, 814. 29
ALTER TO BALL	Western Union Telegraph Company	8.86	77.25	684.44
Newport	Atlantic and North Carolina	1.06	7,729.79	8, 193. 58
a distant in shared	Western Union Telegraph Company	1.40	77.25	100,81
Nashville	Wilmington and Weldon (Nashville Branch)	.67	4,289.94	2,874.26
Salling Station	Western Union Telegraph Company	.67	77.25	51.76
Newton	Carolina and Northwestern	1.89	3, 241. 05	6, 125.58
The state of the state	Western North Carolina	•41	12,243.20	5,019.72
Survey Treasur	Western Union Telegraph Company	5.72	77.25	441.87
New London	Yadkin	1.65	3, 217.92	5, 309. 59
and the second second	Western Union Telegraph Company	.67	77.25	51.76
Norwo d	Yadkin	• 35	3, 217. 92	1, 126. 27
and in the	Western Union Telegraph Company	. 10	77.25	7.73
North Wilke-boro-	Northwestern North Carolina	1.49	9,398.00	14,003.02
•	Western Union Telegraph Company	1.00	77.25	77.25
Oxford	Oxford and Clarksville	.70	5, 468. 78	3,828.15
	Western Union Telegraph Company	3.96	77.25	305.91
Old Fort	Western North Carolina	.75	12, 243. 20	9, 182.41
	Western Union Telegraph Company	2.80	77.25	216.30
Pantego	Albemarle and Pantego (Norfolk and Southern)	. 50	14,442.14	7, 221.07
a find a large	Western Union Telegraph Company			
Parmele	Albemarle and Raleigh	I.00	5, 712.93	5,712.93
	Wilmington and Weldon (Washington Branc )	• 34	6, 189.61	2, 104. 57
	Wilmington and Weldon (Scotland Neck Branch)	I.00	8, 318.70	8, 318.61
	Western Union Telegraph Company	2.15	77.25	166.09
Polkton	Carolina Central	1.00	10,640,87	10, 640.87
	Western Union Telegraph Company	5.00	77.25	336.25
Pembroke	Wilmington and Weidon (W. & F. Branch)	I. 00	27,604.31	27, 604. 31
	Western Union Telegraph Company			
Pine Level	North Carolina	1.00	20, 786. 73	20,786.73
	Western Union Telegraph Company	3.60	77.25	278. 10
Plymouth	Albemarle and Raleigh	.13	5,712.93	742.68

Town.	Name of Road or Other Company.	Dis- tance.	Valuation Per Mile.	Total Assessed Value.
Plymouth	Western Union Telegraph Company	.81	\$77.25	\$62.57
Pilot Mountain	Atlantic and Yadkin (Southern Railway)	1.48	8,969.82	13, 275. 33
	Western Union Telegraph Company	. 90	77.25	69.52
Pineville	Charlotte, Columbia and Augusta	1.00	22, 025. 26	22, 02 <b>5.</b> 26
	Western Union Telegraph Company	19.33	77.25	1,493.24
Pittsboro	Pittsboro	• 33	2, 128.57	702.43
1	Western Union Telegraph Company			
Pollocksville	Wilmington, New Bern and Norfolk	• 49	5,678.57	2,782.50
	Western Union Telegraph Company	. 50	77.25	38.63
Princeton	North Carolina	.40	20, 786. 73	8,314.70
	Western Union Telegraph Company			
Princeville	Albemarle and Raleigh	• 45	5,712.93	2, 570. 82
	Western Union Telegraph Company			
Pikeville	Wilmington and Weldon	. 65	27, 433.60	17,831.85
a sea la sea la	Western Union Telegraph Company	7•47	77.25	577.06
Rowland	Wilmington and Weldon (Fayetteville Branch)	1.00	27,604.31	27, 604. 31
	Western Union Telegraph Company	3.28	77.25	253.38
Red Springs	Bowmore and Red Springs	.20	980.95	196. 19
131 S. S. S. S. S.	Atlantic and Yadkiu	1.00	9,054.37	9,054.38
	Western Union Telegraph Company	3.00	77.25	231.75
Roseboro	Atlantic and Yadkin	. 50	9,054.37	4, 527. 19
5	Western Union Telegraph Company	.74	77.25	57.17
Rockingham	Carolina Central	. 50	10,640.87	5, 320. 43
	Western Union Telegraph Company	3.15	77.25	243.34
Ramseur	Atlantic and Yadkin			
	Western Union Telegraph Company	.70	77.25	54.07
Robersonville	Albemarle and Raleigh	.86	5,712.93	4,913.12
	Western Union Telegraph Company	.60	77.25	46.35
Randleman	High Point, Randleman, Asheboro and Southern_	• 77	4,881.44	3, 758. 71
	Western Union Telegraph Company	.40	77.25	30.90
Raleigh	North Carolina	1.00	20, 786. 73	20,786.73
	Mercantile Trust and Deposit Co. (R. & A.)	. 20	751.34	150.27
	Raleigh and Augusta Air-Line	. 20	15, 256. 45	3,051.29
market market	Mercantile Trust and Deposit Co. (R. & G.)	. 90	836.76	753.08
ATTACK STREET	Raleigh and Gaston	.90	26, 884. 22	24, 195. 80
Station Station	Southern Railway rolling-stock	1.00	1, 233.60	1, 233. 60
and the second second	Southern Railway depot			10,000.00
	Western Union Telegraph Company	32.32	77.25	

Town.	Name of Road or Other Company.	Dis- tance.	Valuation Per Mile.	Total Assessed Value.
Raleigh	Atlantic Postal Telegraph Cable Company	23.62	\$73.03	\$725.91
Rennert	Wilmington and Weldon (F.)	2.00	27, 604. 31	55, 208. 62
	Western Union Telegraph Company			
Ruffin	Piedmont	1.00	28, 454. 25	28,454.25
	Western Union Telegraph Company			
Roxboro	Norfolk and Western	.98	6, 150. 58	6, 027. 57
	Western Union Telegraph Company	1.00	77.25	77.25
Reidsville	Piedmont	1.14	28, 454. 25	32, 437. 85
	Western Union Telegraph Company	33.34	77.25	2, 575.52
Rocky Mount	Wilmington and Weldon	1.13	27, 433. 60	30, 999. 98
	Wilmington and Weldon (Nashville Branch)	. 23	4, 289.94	986.69
	Western Union Telegraph Company	32.62	77.25	2, 519. 89
Saluda	Asheville and Spartanburg	1.00	8, 829. 79	8,829.79
	Western Union Telegraph Company	2.00	77.25	154.50
Sanford	Atlantic and Yadkin (A. C. I.)	.60	9,054.37	5, 432. 63
	Atlantic and Yadkin (Southern Railway)	. 56	8,969.82	5,023.10
	Raleigh and Augusta Air-Line	1.00	15,256.45	15, 256. 45
	Western Union Telegraph Company	9.32	77.25	719.97
	Mercantile Trust and Deposit Co. (R. & A.)	1.00	751.34	751.34
Statesville	Atlantic, Tennessee and Ohio	. 26	8, 424. 22	2, 190. 30
Witter Treat	Western North Carolina	•74	12, 243. 20	9,059.98
	Statesville and Western	.67	3, 312.86	2, 219. 62
	Western Union Telegraph Company	8,62	77.25	665.90
Stanley Creek	Carolina Central	. 50	10,640.87	5, 320. 43
	Western Union Telegraph Company	.83	77.25	64.12
Shelby	Carolina Central	I. IO	10, 640. 87	11,704.96
	South Carolina and Georgia	1.36	5,334.79	7, 255. 32
and the state	Western Union Telegraph Company	5.27	77.25	407.11
Salem	Northwestern North Carolina	• 37	9,398.00	3, 477. 26
	Norfolk and Western			
	Western Union Telegraph Company	1.71	77.25	132.10
Selma	North Carolina	1.00	20, 786. 73	20,786.73
March 1.	Wilmington and Weldon (Fayetteville Branch)	.92	27,604.31	25,395.95
	Southern Railway rolling-stock	1.00	1, 233. 60	1,233.60
usally ist hand	Western Union Telegraph Company	11.42	77.25	882.20
Salisbury	North Carolina	1.30	20,786.73	27, 022. 75
and strangers and second	Yadkin	.52	3, 217. 92	1,673.32
historic harded	Western North Carolina	1.27	12,243.20	15,548.88

Town.	Name of Road or Other Company.	Dis- tance.	Valuation Per Mile.	Total Assessed Value.
Salisbury	Southern Railway rolling-stock	1.30	\$1,233.60	\$1,603.68
	Western Union Telegraph Company	46.67	77.25	3, 597. 53
Southern Pines	Raleigh and Augusta Air-Line	1.46	15, 256. 45	22, 274. 41
	Western Union Telegraph Company	2.34	77.25	180.76
	Mercantile Trust and Deposit Co. (R. & A)	1.46	751.34	1,096.95
Siler City	Atlantic and Yadkin (Southern Railway)	1,06	8,969.82	9, 508.01
	Western Union Telegraph Company	2,00	77.25	154.50
Smithfield	Western Union Telegraph Company	.90	77.25	69.53
Stoneville	Norfolk and Western	1.03	9,014.18	9,284.60
	Western Union Telegraph Company	1.74	77.5	134.41
Sylva	Western North Carolina	1.00	12, 243. 20	12, 243. 21
	Western Union Telegraph Company	.67	77.25	51.76
Springhope	Wilmington and Weldon (Nashville Branch)	. 67	4, 289.94	2,874.26
mineral and	Western Union Telegraph Company	. 60	77.25	46.35
Scotland Neck	Wilmington and Weldon (Scotland Neck Branch)_	I. 00	8, 318.60	. 8,318.61
	Western Union Telegraph Company	1.00	77.25	77.25
Star	Aberdeen and Ashboro	1.00	2,660.00	2,660.00
Seaboard	Seaboard and Roanoke	1.00	26, 881. 39	26, 881. 39
	Western Union Telegraph Company	3.00	77.25	231.75
	Mercantile Trust and Deposit Co. (S. & R )	1.00	833. 29	833. 29
Tryon City	Asheville and Spartanburg	1.00	8,829.79	8, 829. 79
	Western Union Telegraph Company	1.80	77.25	139.05
Trinity	High Point, Randleman, Ashboro and Southern	. 76	4,881.44	3, 709.90
	Western Union Telegraph Company	.80	77.25	61.80
Tarboro	Albemarle and Raleigh	· I. 20	5,712.93	6,855.52
	Norfolk and Carolina	. 22	21,680.89	4, 769.80
the states	Wilmington and Weldon (Tarboro Branch)	. 25	21, 543.46	5, 385.87
	Western Union Telegraph Company	14.37	77.25	1, 110. 08
	East Carolina	. 10	1, 551.52	155.15
Thomasville	North Carolina	1.00	20, 786. 73	20, 786. 73
	Southern Railway rolling-stock	I. 00	1,233.60	1,233.60
	Western Union Telegraph Company	28.97	77.25	2, 237. 93
Taylorsville	Statesville and Western	.42	3, 312.86	1,391.41
	Western Union Telegraph Company	• 37	77.25	28.58
Troy	Aberdeen and Ashboro	. 25	2,660,00	665.00
	Western Union Telegraph Company			and a start
Victoria	Asheville and Spartanburg	,14	8,829.79	1, 236. 17
	Western North Carolina	1.50	12, 243. 20	18, 364.81

.

#### N. C. CORPORATION COMMISSION.

#### Tota1 Dis-Valuation Town. Name of Road or Other Company. Assessed Per Mile. tance. Value. Raleigh and Gaston Vaughan \_\_\_\_\_ .85 \$26, 884. 22 \$22,851.58 Western Union Telegraph Company\_\_\_\_\_ 2.61 77.25 201.62 Mercantile Trust and Deposit Co. (R. & G.)\_\_\_\_\_ .85 836.76 711.24 Weldon\_\_\_\_ Seaboard and Roanoke 26.881.39 8.602.04 .32 Wilmington and Weldon\_\_\_\_\_ 1.20 27, 433.60 32,920.33 Raleigh and Gaston\_\_\_\_\_ 26, 884. 22 10, 753. 69 .40 Western Union Telegraph Company\_\_\_\_\_ 21.38 77.25 1,651.60 Mercantile Trust and Deposit Co. (S. & R.)\_\_\_\_\_ 883.29 266.65 . 32 Mercantile Trust and Deposit Co. (R. & G.) 836.76 . 40 334.70 Atlantic and Yadkin Wilmington\_\_\_\_\_ Carolina Central 1.00 10. 640. 87 10.640.87 Wilmington, New Bern and Norfolk .42 5, 678. 57 2, 385.00 Wilmington and Weldon\_\_\_\_\_ 1.57 27, 433.60 43,070.76 Wilmington Dummy Line\_\_\_\_\_ 5,800.00 1.25 7, 250, 00 Western Union Telegraph Company 48.08 77.25 3, 714. 18 Atlantic Postal Telegraph Company\_\_\_\_\_ 150.00 Wilmington and Brunswick County Junction 1.20 5,000.00 6,000.00 Wilmington and Weldon 27,433.60 13,716.81 Wallace \_\_\_\_\_ .50 Western Union Telegraph Company\_\_\_\_ 517.58 6.70 77.25 Wilmington and Weldon\_\_\_\_\_ 1.00 27, 433. 60 27, 433.61 Warsaw Wilmington and Weldon (Clinton Branch) . 46 1,957.58 4,255.62 Western Union Telegraph Company\_\_\_\_\_ 14.20 77,25 1,096.95 Wilmington and Weldon .81 27,433.60 22,221.22 Wilson Western Union Telegraph Company\_\_\_\_\_ 16.98 77.25 1, 311. 70 Wilmington and Weldon\_\_\_\_\_ Whitaker \_\_\_\_\_ 1.00 27, 433.60 27,433.61 Western Union Telegraph Company ..... 15.86 77.25 1,225.19 Windfall\_\_\_\_\_ Norfolk and Southern\_\_\_\_\_ . 50 14, 442. 14 7,221.07 Western Union Telegraph Company ..... . 50 77.25 38.63 Williamston Albemarle and Raleigh 1,713.88 .30 5,712.93 Western Union Telegraph Company\_\_\_\_\_ 71.07 .92 77.25 Wellington and Powellsville\_\_\_\_\_ 2,880.00 Windsor\_\_\_\_ 1.50 19.20 Western Union Telegraph Company\_\_\_\_\_ 26, 884. 22 26, 884. 22 Wake Forest\_\_\_\_\_ Raleigh and Gaston\_\_\_\_\_ 1.00 Western Union Telegraph Company\_\_\_\_\_ 261.88 3.39 77.25 Mercahtile Trust and Deposit Co. (R. & G.)\_\_\_\_\_ 836.76 836.76 1.00 North Carolina Midland 2, 718.29 2, 555.20 Winston .94 Northwestern North Carolina\_\_\_\_ 1.29 9,398.00 12, 123. 42 Norfolk and Western\_\_\_\_\_ 10. 546. 58 1.17 9,014.18

Town.	Name of Road or Other Company.	Dis- tance.	Valuation Per Mile.	Total Assessed Value.
Winston	Western Union Telegraph Company	8.93	\$77.25	\$689.84
Waco	Carolina Central	I.00	10, 640. 87	10, 64087
a state of the state of the	Western Union Telegraph Company			
Waxhaw	Georgia, Carolina and Northern	. 31	10, 342. 05	3, 206, 03
	Western Union Telegraph Company	.87	77.25	67.21
Whiteville	Wilmington. Columbia and Augusta	1.06	11,694.66	12, 396. 34
	Western Union Telegraph Company	6.60	77.25	509.85
Waynesville	Western North Carolina	I. 34	12, 243. 20	16,405.90
and starting	Western Union Telegraph Company	•93	77.25	71.84
Washington	Wilmington and Weldon (Washington Branch)	•97	6, 189. 91	6,004.22
e .	Western Union Telegraph Company	2.00	77.25	154.50
Youngsville	Raleigh and Gaston	. 50	26, 884. 22	13, 442. 11
	Western Union Telegraph Company			
	Mercantile Trust and Deposit Company	. 50	86.76	418.38
Warrenton	Atlantic Postal Telegraph Cable Company	6.40	30.73	196.69
march and	Western Union Telegraph Company	1.74	77.25	134.41

## Southern Express Company.

### STATEMENT E.-1900.

Total valuation	\$117, 370.09
Total mileage	3,255.00
Valuation per mile	36.0583

#### Apportioned to various Counties as follows.

County.	Miles.	Valuation Per Mile.	Valuation.
Alamance	17.05	\$36.0583	\$614.79
Alexander	9.16	do	330.28
Anson	41.40	do	1,492.80
Beaufort	18.42	do	664.19
Bertie	40,69	do	1,467.20
Bladen	32.80	do	1, 182. 70
Brunswick	25.08	do	90 <b>4.</b> 34
Buncombe	57.82	do.	2, 084. 89
Burke	31.88	do	1, 149. 54
Cabarrus	18. 31	do	660.22
Caldwell	11.81	do	425.85.
Camden	5.00	do	180.29
Carteret	16.00	do	576.92
Caswell	22.45	do	809.50
Catawba	34.80	do	1,254.83.
Chatham	62.10	do	2, 239. 22
Cherokee	37.05	do	1, 335. 95.
Chowan	4. 20	do	151.45
Cleveland	52.07	do	1,877.55
Columbus	84.23	do	3, 037. 19
Craven	57.98	do	2,090.65
Cumberland	71.02	do	2, 560. 85
Currituck	14.30	do	515.64
Davidson	24.80	do	894.24
Davie	12.38	do	446.40
Duplin	36.96	do	1, 332. 72-
Durham	57.95	do	2,089.58
Edgecombe	43.83	do	1,580.43
Forsyth	76.17	do	2, 746. 57
Franklin	22.91	do	826. 10-

#### Valuation County. Miles. Valuation. Per Mile. Gaston 59.76 \$36.0583 \$2,154.84 14.81 ----- do\_-----Gates \_\_\_\_\_ 534.02 68.37 ----- do.----Granville 2,465.30 104. 29 ----- do\_-----Guilford \_\_\_\_\_ 3, 760. 52 Halifax 81.35 ----- do-----2,933.34 Harnett\_\_\_\_\_ 20.02 Haywood \_\_\_\_\_ 21.57 Henderson 21.56 Hertford 14.00 Iredell \_\_\_\_\_ 52.91 Jackson\_\_\_\_\_ 22.89 69.86 Johnston \_\_\_\_\_ Jones \_\_\_\_\_ 16.26 Lenoir \_\_\_\_\_ 28.07 Lincoln\_\_\_\_\_ 29.86 Macon \_\_\_\_\_ 2.57 Madison \_\_\_\_\_ 28.30 51.38 45.54 82.10 24.25 84.37 30.38 33.69 50.72

#### SOUTHERN EXPRESS COMPANY-Continued.

Martin
McDowell
Mecklenburg
Montgomery
Moore
Nash
New Hanover
Northampton
Onslow
Orange
Pasquotank
Pender
Perquimans
Person
Pitt
Polk
Randolph
Richmond
Robeson
Rockingham
Rowan
Rutherford

	1500 01
do	721.89
do	777.78
do	777-42
do	504.82
do	1,907.84
do	825.35
do	2, 519. 04
do	586.30
do	1, 012. 15
do	1, 076. 70
do	92.67
do	1,020.45
do	1,852.68
do	1,642.09
do	2,960.38
do	874.40
do	3,042.23
do	1,095.45
do	1,214.80
do	1,828.86
do	1,309.27
do	997-75
do	453.25
do	2, 265, 51
do	5 <sup>8</sup> 7.75
do	987.64
do	2,036.91
do	360.58
do	2,535.98
do	2,831.30
do	3, 705. 00
do	2, 140.40
do	1,975.27
do	1,532.48

36.31 27.67 12.57 62.83 16.30 27.39 56.49 10.00 70.33 78.52 102.75 59.36 54.78

42.50

County.	Miles.	Valuation Per Mile.	Valuation.
Sampson	49.35	\$36.0583	\$1,779.48
Stauly	23. 19	do	836.19
Stokes	31.47	do	1,134.75
Surry	52.55	do	1,894.81
Swain	38.36	do	1, 383. 20
Union	39.80	do	1,435.10
Vance	35.41	do	1, 276. 80
Wake	73.62	do	2,654.60
Warren _1_	23.71	do	854.94
Washington	21.87	do	788.59
Wayne	58.99	do	2, 127. 08
Wilkes	18, 11	do	653.02
Wilson	31.27	do	1, 127.54
			117, 370.09

### SOUTHERN EXPRESS COMPANY-Continued.

# The Pullman Company.

### STATEMENT F.--1900.

Total mileage		1,278.50
County.	Miles.	Valuation.
А lamance	17.05	\$2,011.49
Anson	27.50	3, 244. 34
Bertie	13.09	1, 544. 30
Brunswick	12.88	1,519.53
Buncombe	45.03	5, 312.45
Burke	29.70	3, 503.88
Cabarrus	17.16	2,024.47
Caswell	7. 10	837.63
Catawba	22.94	2,706.37
Chatham	15.95	1,881.72
Cleveland	8.77	1,034.65
Columbus	50.45	5,951.78
Cumberland	32.74	3, 862. 53
Davidson	24.80	2,925.80
Duplin	33.96	4,006.46
Durham	16.22	1,913.57
Edgecombe	20.56	2, 425. 58
Franklin	12.91	1, 523. 07
Gaston	23.00	2, 713.45
Gates	14.84	1,750.76
Guilford	54.23	6, 397. 83
Halifax	55.47	6, 544. 12
Harnett	6.42	757.41
Henderson	21.56	2, 543. 56
Hertford	14.53	1,714.19
Iredell	20.11	2, 372. 50
Johnston	57.62	6, 797. 77
Madison	28.30	3, 338.72
McDowell	32.24	3, 803. 54

County.	Miles.	Valuation.
Mecklenburg	58.70	\$6,925.19
Moore	38.50	4,542.07
Nash	11.18	1,318.97
New Hanover	9.42	1, 111. 33
Northampton	25.90	3,055.58
Orange	17.27	2,037.44
Pender	25.19	2,971.81
Polk	10.00	1,179.76
Randolph	.60	70.79
Richmond	32.73	3, 861, 35
Robeson	34.70	4, 093. 76
Rockingham	21,20	2, 501. 09
Rowan	38.12	4.497.34
Union	39.80	4,695.44
Vance	29.85	2,459.80
Wake	72.47	8, 549. 71
Warren	23.71	2, 797. 21
Wayne	29.76	3,510.96
Wilson	31.27	3, 689. 11
	1, 278. 50	150,832.21

#### PULLMAN COMPANY-Continued.

## Telegraph Companies.

ī,

### STATEMENT G.

Name of Company.	Valuation.	Officer and Address.
Western Union Telegraph Company	\$1,000,000.00	J. B. Tree, supt., Richmond, Va.
Atlantic Postal Telegraph Cable Co	50,000.00	W H. Baker, vice-pres., New York.
Elizabeth City and Norfolk Telegraph Company_	2, 260.00	Chas. Guirkin, pres., Edenton, N. C.
Louisburg Telegraph Company	250.00	I.; J. Cheatham, "Franklinton."
Lenoir and Blowing Rock Telegraph Company	540.00	G. F. Harper, general manager, Lenoir, N. C.
Carthage Telegraph Company	200.00	W. C. Petty, gen. mgr., Carthage.
Wilmington and Southport Telegraph Company_	50.00	G. T. Harper, owner, Wilmington.
Pittsboro and Moncure Telegraph Company	250.00	W. L. London, Pittsboro, N. C.
	1,054,000,00	

## Western Union Telegraph Company.

#### STATEMENT H.-1900.

 Valuation of property
 \$1,000,000.00

 Total mileage
 12,944.90

 Valuation per mile
 77.2505

County.	Miles.	Valuation Per Mile.	Valuation.
Alamance	82.37	\$77.2505	\$6, 363.12
Alexander	8.92	do	689.07
Anson	158.66	do	12, 256. 56
Beaufort	18, 26	do	1,410.59
Bertie	65.77	do	5,080.77
Bladen	94.40	do	7, 292. 45
Brunswick	102.05	do	7,883.41
Buncombe	212.41	do	16, 408. 78
Burke	108.17	do	8,356.19
Cabarrus	453.30	do	35, 017.65
Caldwell	13.92	do	1,075.33
Camden	4.90	do	378.53
Carteret	17.77	do	1, 372. 74
Caswell	201.57	do	15, 571.38
Catawba	127.32	do	9,835.53.
Chatham	86.85	do	6,709.21
Cherokee	37.62	do	2,906.16
Chowan	4.12	do	318.27
Cleveland	143.41	do	11,078.49
Columbus	356.72	do	27, 556. 80
Craven	112,80	do	8, 713. 86
Cumberland	259.98	do	20,083.58
Currituck	14.00	do	1,081.51
Davidson	603.85	do	46,647.71
Davie	12.00	do	927.01
Duplin	334.30	do	25, 824. 84
Durham	154.35	do	11,923.61
Edgecombe	492.49	do	38,045.10

Apportioned to Counties and Towns as follows :

### ASSESSMENT OF TELEGRAPH PROPERTY.

County.	Miles.	Valuation Per Mile.	Valuation.
Forsyth	123.37	\$77.2505	\$9, 530. 39
Franklin	34.46	do	2,662.05
Gaston	323.31	do	24,975.86
Gates	70.30	do	5,430.71
Granville	92.38	do	7, 136.40
Guilford	1,088.83	do	84, 112.66
Halifax	411.06	do	31, 754. 59
Harnett	50.20	do	3,877.98
Haywood	21.00	do	1,622.26
Henderson	63.46	do	4,902.32
Hertford	69.45	do	5, 365. 05
Iredell	114.35	do	8,833.59
Jackson	22.35	do	1,726.55
Johnston	341.73	do	26, 398.81
Jones	22.61	do	1,746.63
Lenoir	60.37	do	4,663.61
Lincoln	31.16	do	2, 407. 13
Macon	2.08	do	160.68
Madison	117.05	do	9, 042. 17
Martin	114.02	do	8, 808. 10
McDowell	129.04	do	9,968.40
Mecklenburg	774-52	do	59,832.06
Mitchell	4.90	do	378.53
Moore	97•47	do	7, 529. 61
Nash	19.00	do	1,467.76
New Hanover	15.70	do	15, 117.92
Northampton	286.90	do	22, 163. 17
Onslow	35.00	do	2,703.77
Orange	103.20	do	7,972.25
Pasquotank	12.25	do	946.32
Pender	282.50	do	21, 823. 27
Perquimans	16.00	do	1, 236. 01
Person	38. 10	do	2, 943. 24
Pitt	126.30	do	9,756.74
Polk	27.30	do	2, 108. 94
Randolph	71.60	do	5, 531.14
Richmond	209.70	do	16, 199. 43.
Robeson	304.80	do	23, 545, 95

### Western Union Telegraph Company-Continued.

2----6

### N. C. CORPORATION COMMISSION.

County.	Miles.	Valuation Per Mile.	Valuation.
Rockingham	620.00	\$77.2505	\$47, 895. 31
Rowan	613.70	do	47, 408.63
Rutherford	24.30	do	1,877.19
Sampson	75.00	do	5.793.79
Stanly	22.50	do	1, 738. 14
Stokes	40. 10	do	3,097.74
Surry	51.00	do	3, 939. 78
Swain	38.00	do	2,935.52
Union	126.10	do	9, 741. 29
Vance	79.20	do	6, 118.24
Wake	317.10	do	24, 496. 13
Warren	78.00	do	6,025.54
Washington	I I. 20	do	865.21
Wayne	355.75	do	27,481.87
Wilkes	17.75	do	1, 371. 20
Wilson	285.10	do	22,024.12
		12,944.90	1,000,000.00

## Western Union Telegraph Company-Continued.

### ASSESSMENT OF TELEGRAPH COMPANIES.

Towns.	Miles.	Valuation Per Mile.	Valuation.
Aberdeen	2.00	\$77.25	\$154.50
Ahoskie	1.48	do	114.33
Albemarle	.80	do	61.81
Apex	1.80	do	139.05
Ashboro	1.07	do	82.66
Asheville	25.12	do	1,940.52
Ayden	. 30	do	23.18
Battleboro	6.36	do	491.31
Bensom	2.50	do	193.13
Bethel	. 27	do	20, 86
Black Creek	4.77	do	368.48
Bryson City	. 80	do	61.80
Burgaw	3.30	do	254.93
Burlington	10.00	do	772.50
Cameron	1.86	do	143.69
Canton	.57	do	44.03
Cary	16.08	do	1, 242. 18
Chadbourn	9.03	do	697.56
Charlotte	66.44	do	5, 132. 49
Cherryville	1.16	do	89.61
China Orove	28.84	do	2, 227. 89
Claremont	4.00	do	309.00
Clinton	• 33	do	25.49
Clayton	7.91	do	611.05
Concord	6. 51	do	502.90
Conetoe	. 63	do	48.67
Conover	5.00	do	386. 25
Cleveland	5.22	do	410.97
Clyde	•73	do	56.39
Davidson College	1.83	do	141.37
Dallas	. 76	do	58.71
Dillsboro	.67	do	51.76
Dunn	5.00	do	386 25
Durham	5.38	do	415.61
Earles	I., 00	do	77.25
Elkin	• 93	do	71.34
Elk Park	1.20	do	92.70
Ellen boro	1.51	do	116.65

## Western Union Telegraph Company-Continued.

### N. C. CORPORATION COMMISSION.

Town.	Miles.	Valuation Per Mile.	Valuation.
Elm City	17.22	\$77.25	\$1,330.25
Enfield	16.32	do	1, 260. 72
Everett	.80	do	61.80
Faison	6.70	do	517.58
Fair Bluff	5.04	do	3 <sup>8</sup> 9.34
Fayetteville	18.64	do	1,439.94
Forest City	.83	do	64.12
Four Oaks	2.85	do	220, 16
Frarklinton	2.10	do	162.23
Fremont	5.67	do	438.01
Gastonia	11.44	do	883.74
Goldsboro	17.15	do	1, 324.84
Greensboro	108.52	do	8, 383.17
Greenville	1.00	do	77.25
Grifton	τ.46	do	112.79
Grover	8.16	do	630.36
Henderson	. 6.06	do	468.14
Hendersonville	1.67	do	129.01
Hickory	10.35	do	838.16
High Point	33.50	do	2, 587.87
Hillsboro	.85	do	65.66
Hobgood	5.00	do	386.25
Hope Mills	8.12	do	627.27
Huntersville	.90	do	69.52
Hot Springs	3.20	do	247.20
Jacksonville	.71	do	54.84
Jamesville	I. 29	do	99.65
Jonesboro	2.94	do	227.11
Kenly	3.42	do	264.19
Kelford	3.50	do	270.38
Kernersville	4.52	do	349.17
King's Mountain	21.22	do	1,639.24
Kinston	5.83	do	450.37
Kittrell	I. 29	do	99.65
Keyser	2.06	do	159.13
LaGrange	1.46	do	112.78
Laurinburg	6.00	do	463.50
		-	+-5-50

### Western Union Telegraph Company-Continued.

# ASSESSMENT OF TELEGRAPH COMPANIES.

Town	Miles.	Valuation Per Mile.	Valuation,
Lexington	15.76	\$77.25	\$1,217.46
Liberty	2.34	do	180.77
Lilesville	5.00	do	386.25
Littleton	3. 51	do	271.15
Lincolnton	1.83	do	141,37
Lowell	15.00	do	1, 158.75
Lucama	4.38	do	338.36
Lumberton	• 99	do	76.48
Macon	2.61	do	201.62
Madison	3.14	do	242.56
McFarland	1,92	do	148.32
Maiden	1.00	do	77.25
Manly	2.00	do	154.50
Magnolia	10.00	do	772.50
Marion	4.40	do	339.90
Marshall	4.28	do	330.63
Mebane	2.92	do	225.57
Maxton	6.34	do	489.76
Milton	. 26	do	20.09
Mocksville	• 50	do	38.62
Morehead City	2.13	do	164.54
Monroe	5.80	ob	448.05
Mooresville	1.70	do	131.33
Mount Airy	. 17	ob	13.13
Mount Holly	1.00	do	77.25
Morrisville	2.80	do	216.30
Moncure	1.00	do	77.25
Morganton	5.72	do	441.87
Mount Olive	5.30	do	. 409.43
Murfreesboro	1.14	do	88.06
Murphy	.83	do	64.12
Matthews	6.00	do	463.50
Nashville	.67	do	51.76
New Bern	8.86	do	684.44
New London	.67	do	51.76
Newport	1.40	do	100.81
Newton	5.72	do	441.87
North Wilkesboro	I.00	do	77.25

# Western Union Telegraph Company-Continued.

Town.	Miles	Valuation Per Mile.	Valuation.
Norwood	. 10	\$77.25	\$7.73
Old Fort	2,80	do	216.30
Oxford	3.96	do	305.91
Parmele	2.15	do	166.09
Pikeville	7.47	do	577.06
Pine Level	3.60	do	278.10
Pilot Mountaiu	.90	do	69.52
Pineville	19.33	do	1,493.24
Polkton	5.00	do	386.25
Pollocksville	. 50	do	38.63
Plymouth	.81	do	62.57
Ramseur	.70	dc	54.07
Randleman	.40	do	30.90
Raleigh	32.32	do	2,496.72
Red Springs	3.00	do	231.75
Reidsville	33• 34	do	2,575.52
Robersonville	.60	do	46.35
Rockingham	3. 15	do	243.34
Rocky Mount	32.62	do	2, 519.89
Roseboro	• 74	do	57-17
Rowland	3.28	do	253.38
Roxboro	1.00	do	77.25
Salem	1.71	do	132.10
Salisbury	46.57	do	3, 597. 53
Saluda	2.00	do	154.50
Sanford	9.32	do	719.97
Seaboard	3.00	do	231.75
Selma	11.42	do	882.20
Scotland Neck	1.00	do	77.25
Shelby	5.27	do	407.11
Siler City	2.00	do	154.50
Smithfield	.90	do	69.53
Southern Pines	2. 34	do	180.76
Springhope	.60	do	46.35
Stanley Creek	.83	do	64. 12
Statesville	8,62	do	665.90
Stoneville	I. 74	do	134.41
Sylva	. 67	do	51.76

# Western Union Telegraph Company-Continued.

# ASSESSMENT OF TELEGRAPH COMPANIES.

Town.	Miles.	Valuation Per Mile.	Valuation.
farboro	14.37	\$77.25	\$1,110.0
faylorsville	• 37	do	28,58
Chomasville	28.97	do	2,237.93
frinity	. 80	do	61,80
<b>Fryon</b> Cit <b>y</b>	1.80	do	139 05
Vaughan	2.61	do	201.6
Wallace	6.70	do	517.58
Warrenton	1.74	do	134.4
Warsaw	14.20	do	1,096.2
Washington	2.00	do	154.50
Waxhaw	.87	do	67.2
Waynesville	. 93	dio	71.8
	1,053.33		81, 362. 4
Wake Forest	3-39	do	261.8
Weldon	21.38	do	1,651.60
Whiteville	6.60	do	509.8
Whitaker	15.86	do	1, 225. 10
Williamston	.92	do	71.0
Wilmington	48.08	do	3, 714. 18
Wilson	16.98	do	1,311.7
Windfall	.50	do	38.6
Winston	8 93	do	989.82
	1, 175. 97		90,836.30

# Western Union Telegraph Company-Continued.

# Atlantic Postal Telegraph Cable Company.

#### STATEMENT I.-1900.

Valuation per mile Total mileage		30. 7329 1,626. 92
County.	Miles.	Valuation.
Bladen		\$2,925.77
Brunswick	27.30	854.37
Columbus		522.46
Cumberland	212,08	6, 517.83
Durham	27.00	829.79
Franklin	97.20	2,987.24
Harnett	147.00	4,517.74
Halifax	76.00	2, 335. 70
Johnston	7.00	215.13
New Hanover	4.00	122.93
Northampton	41.60	1, 278. 49
Richmond	121.40	3, 730.97
Robeson	108, 24	3,326.53
Vance	162.40	4,991.02
Wake	293.80	9,029.33
Warren	189. 20	5,814.66
	1,626.92	50,000.00
Town.		
Durham	I.20	36.88
Fayetteville		484.04
Franklinton	6.00	184.40
Henderson		307.33
Littleton	I2.00	368.79
Raleigh	23.62	725.9
Warrenton	6.40	196.69
Wilmington		150.00
		2,454.0

#### ASSESSMENT OF TELEGRAPH COMPANIES.

Name of Company.	Distance.	Valuation Per Mile.	Total Assessed Value Counties.
Elizabeth City and Norfolk Telegraph Co52 miles.			
Camden	11.00	\$42.64	\$469.05
, Pasquotank	29,00	42.64	854.34
Perquimans	18.00	42.64	767.55
Chowan	4.00	<b>42.</b> 64	170.56
Valuation			2, 260. 00
Louisburg Telegraph Company.			
Franklin			250,00
Lenoir and Blowing Rock Telegraph Company.			
Caldwell	20.00		490.00
Watauga	2.00		50.00
Valuation			540.00
Pittsboro and Moncure Telegraph Line.			
Chatham			250.00
Carthage Telegraph Company.			
Moore			200,00
Wilmington and Southport Line.			
Brunswick			500.00
Carolina Postal Telegraph Company.			
Cumberland			165.00

# STATEMENT J.-Miscellaneous Telegraph Companies.

# Steamboat Companies.

Owner.	No. Steam- boats.	County.	Valuation.
Broaddus & Ives	I	Craven	\$800.00
New Bern and Seven Springs Transportation Company {	2	Lenoir Craven	I, 000. 00 I,000. 00
A. J. Gatlin	I	Craven	700.00
J. J. Lassiter	2	Craven	2,200.00
Archey E. K. Marine	1	Onslow	800.00
Moccasin Rlver Steamboat Company	I	Pitt	1,500.00
Roanoke and Tar River Steamboat Company	I	Martin	12, 764.00
W. B. Ellis	I	Craven	1,000.00
Tar River Oil Company	2	Edgecombe	4, 500.00
Pungo Lumber Company	I	Beaufort	800.00
Wilmington and Little River Transportation Company	I	New Hanover	3, 000. 00
T. H. Hawkins	I	New Hanover	300.00
J. W. Harper	2	New Hanover	11,000.00
Cape Fear Towing and Transportation Company	2	Brunswick	23,500.00
Black River Packet Company	I	New Hanover	2,600.00
C. H. Sterling	I	Beaufort	2, 500.00
Albemarle and Chesapeake Canal Company		Currituck	100,000.00
Ellis Sherman	I	Pender	500.00
C. F. Sumner	I	Perquimans	500.00
Merchants and Farmers Steamboat Company	I	New Hanover	2,000.00
Albemarle Steam Navigation Company	2	Chowan	1,012.50
		Bertie	1,012.50
		Gates	1,012.50
		Hertford	1,012.50
J. D. Weymouth	2	Perquimans	1,800.00
J. W. Branning	I	Chowan	3, 500.00
Chas. Wessell	I	New Hanover	1, 200.00
Cape Fear River Transportation Company	I	Cumberland	3,000.00
Fairfield Canal and Turnpike Company		Hyde	6, 240.00
Old Dominion Steamship Company	4	Perquimans	2,166.66
	1	Camden	2, 166.66

#### STATEMENT K.

# ASSESSMENT OF STEAMBOAT COMPANIES.

### STEAMBOAT COMPANIES-Continued.

Owner.	No. Steam- boats.	County.	Valuation.
Old Dominion Steamboat Company		Dare	6, 166. 66
		Hyde	7, 166.68
		Pamlico	3,966.66
		Craven	7, 166.68
the second s		Beaufort	15, 750. 00
		Pitt	3, 250.00
		Edgecombe	2,000.00
Guard & Thornton	I	Pasquotank	800.00
Fairfield and Elizabeth City Transportation Company	I	Hyde	1,000.00
Walter Taft	I	New Hanover	700.00
Lake Drummond Canal and Water Company {		Camden Pasquotank	8,000.00 8,000.00
T.D.Saunders	2	Perquimans	2, 100, 00
D. L. Roberts	I	Craven	6c <b>e.</b> 00
New Bern and Snow Hill Steamboat Line	I	Craven	2,050.00
W. H. Ward	I	Pender	1,650.00
			267, 454.00

## STEAMBOAT COMPANIES-Continued.

Owner.	No. Steam- boats.	Assessed Value.	Post-office Address.
J.W. Branning	I	\$3,500	Edenton, N.C.
T.D. Saunders	2	2, 100	Hertford, N. C.
Broaddus & Ives	I	800	New Bern, N. C.
Merchants and Farmers Steamboat Company_	I	2,000	T. D. Love, Wilmington, N. C.
Black River Packet Company	I	2,600	D.McEachean, Wilmington, N.C.
Archey E. K. Marine	I	800	Marines, N.C.
Tar River Oil Company	2	4, 500	E. V. Zoeller, Tarboro, N. C.
J. J. Lassiter	2	2, 200	New Bern, N. C.
Fairfield and Elizabeth City Trans. Co	I	1,000	F. F. Spencer, Fairfield, N. C.
C. H. Sterling	I	2,500	Washington, N.C.
Charles Wessel	. 2	1,200	Wilmington, N.C.
Albemarle Steam Navigation Company	2	4,050	R.A. Prethow, supt., Franklin, Va.
Old Dominion Steamship Company	4	49,800	W. L. Gyllanden, 81 Beach st., N. Y.
Roanoke and Tar River Steamboat Company.	I	12, 764	John D. Briggs, treasurer, Williams- ton, N. C.
D. L. Roberts	. 1	600	New Bern, N. C.
Moccasin River Steambeat Company	I	1,500	L. A. Cobb, Grifton, N. C.
J.W.Harper	. 2	11,000	Wilmington, N. C.
A.J.Gatlin	I	700	Vanceboro, N. C.
Walter Taft	I	700	Wilmington, N.C.
Cape Fear River Transportation Company	I	2,000	W. L. Cook, mgr., Fayetteville, N. C.
C. F. Sumner	I	500	Hertford, N.C.
Fairfield Canal and Turnpike Company*		6,240	S. B. Sadler, treasurer, Fairfield, N. C.
Gard & Thornton	I	800	Elizabeth City, N.C.
Cape Fear Towing and Transportation Co	. 2	23,500	Wm. St. George, Southport, N.C.
W.B.Ellis	. I	1,000	New Bern, N.C.
Pungo Lumber Company	I	800	W. P. Baugham, Washington, N. C.
New Bern and Snow Hill Steamboat Line	2	2,050	M.B. Smith, New Bern, N.C.
Albematle and Chesapeake Canal Company*		100,000	Norfolk, Va.
Lake Drummond Canal Company*		16,000	W. B. Brooks, 21 S. Gay st., Baltimore.
New Bern and Seven Springs Trans. Co	2	2,000	J. J. Rhodes, New Bern, N. C.
Ellis Sherman	I	500	Wilmington, N.C.
T. H. Hawkins	I	300	Do.
W. H. Ward	. 1	1,650	Do.
Wilmington and Little River Steamboat Co	I	3,000	Do.
J. D. Weymouth	. 2	1,800	Elizabeth City, N.C.
		267, 454	

\*Canal.

# Telephone Companies.

#### Valuation Officers and Address. Name of Company. Henry Smith, Manager, Raleigh, N. C. Southern Bell Telephone Co. (and Tele-\$1,524 00 raph). Interstate Telephone Co\_\_\_\_\_ W. W. Shaw, Secretary, Durham, N. C. 9,240.00 Edwin J. Hall, Vice-President, Statesville, N C. American Telegraph and Telephone Co. 6,786.00 J. F. & J. B. Armfield \_\_\_\_\_ ..... Thomasville Telephone Co \_\_\_\_\_ 1,695.00 Chas. R Thomas, Manager, Thomasville, N. C. Tyrrell County Telephone Co H. M. Newberry, Secretary, Columbia, N. C. 450.00 Surry Parker, Pinetown, N. C. Pinetown Telephone Co Henderson Telephone Co. 8,500.00 J. H. Bridgers, Secretary, Henderson, N. C. Washington and Hyde County Telephone C. P. Aycock, Sec'y and Treas, Pantego, N. C. 1,050.00 Co. Carolina Telephone and Telegraph Co---22, 350.00 G. A. Holderness, Manager, Tarboro, N. C. Wilkesboro Telephone Co\_\_\_\_\_ 1,000,00 J. E. Finley, Manager, North Wilkesboro, N. C. Pee Dee News Transit Co\_\_\_\_\_ Wadesboro, N. C. 1.143.00 Catawba Telephone Co \_\_\_\_\_ I. H. Pitts and J. F. Long, Catawba, N. C. Mocksville Telephone Co \_\_\_\_\_\_ L G. Horne, Mocksville, N. C. Mebane-Ridgeville Telephone Co\_\_\_\_\_ J. C. Corbett, Secretary, Corbett, N. C. Marion Telephone Co-----J. G. Reid, Marion, N. C. 1,000.00 Lumberton Telephone Co O. T. Williams, Secretary, Lumberton, N. C. \_\_\_\_\_ Lexington Telephone Co \_\_\_\_\_ G. Montcastle, Lexington, N. C. 200,00 Kenansville Telephone Co\_\_\_\_\_ 200.00 Henry Grimes, Kenansville, N. C. Gastonia Telephone Co\_\_\_\_\_ Gastonia, N. C. 4,420,00 Greenville Telephone Co W. S. Atkins, Manager, Greenville, N. C. 940.00 Wilson and Carolina Telephone Co \_\_\_\_\_ Howard F. Jones, Wilson, N. C. 9,800.00 Dunn and Lillington Telephone Co-----300.00 G. K. Grantham, Secretary, Dunn, N. C. Concord Telephone Co\_\_\_\_\_ 1.800.00 W. C. Houston, President, Concord, N. C. Burke County Telephone Co-----W. C. Ervin, Sec'y and Treas, Morganton, N C. 2,400.00 Elizabeth City Telephone Co\_\_\_\_\_ 1.500.00 D. B. Bradford, Sec'y and Treas., Eliz. City, N.C. Edenton Telephone Co\_\_\_\_\_ E R. Conger, Edenton, N. C. Rutherford Telephone Co\_\_\_\_\_ John C. Mills, Secretary, Rutherfordton, N C. Salisbury Telephone Co\_\_\_\_\_ S. H. Wiley, President, Salisbury, N. C. 2,000.00 Pamlico and Beaufort Telephone Co\_\_\_\_\_ R. T. Bonner, Secretary, Aurora, N. C. Camden Telephone Co \_\_\_\_\_ P. H. Williams, President, Camden, N. C.

#### STATEMENT L.

#### Name of Company. Valuation. Officers and Address. Boone and Wilkesboro Telephone Co A. J. Eller, Secretary, Ready Branch, N. C. Ashboro Telephone Co\_\_\_\_\_ Charles Ross, Manager, Ashboro, N. C. Albemarle Telephone Co Albemarle, N. C. 400.00 Braswell & Marriott, Battleboro, N. C. Battleboro Telephone Co\_\_\_\_\_ Bessemer Telephone Co 825.00 J H. Wilkins, Bessemer City, N. C. 116,261.00

#### TELEPHONE COMPANIES-Continued.

### TELEPHONE COMPANIES-Continued.

# Valuation and Apportionment to Counties.

Name of Company.	Valuation.	Valuation Per Mile.	Mileage.	County.	Valuation.
Southern Bell Telephone and Telegraph Company—1, 350 miles.	\$4, 524.00	\$3.35	221.00	Buncombe	\$740.58
			344.00	Mecklenburg	1, 152. 76
			5.00	Cabarrus	16,76
			97.00	Durham	325.05
			200,00	Wake	670.21
			287.60	New Hanover	961.85
		1	173.00	Forsyth	579.72
		-	23,00	Iredell	77.07
Interstate Telephone and Telegraph Company—105 miles.	9, 240. 00	88.00	18.00	Guilford	1, 584. 00
			12,00	Forsyth	1,056.00
			I <b>2,</b> 00	Durham	1,056.00
			27.00	Wake	2, 376.00
			26,00	Johnston	2, 288.00
and the second sec			10.00	Wayne	880.00
American Telephone and Telegraph Company—575 miles.	6,78 <b>6.</b> 00	63.77	25.96	Caswell	306.35
			85.26	Rockingham	1,006.26
	-		120.52	Guilford	1,422.33
			109.49	Davidson	1, 292. 18
1			75.93	Rowan	896.07
the second second second			62.00	Cabarrus	731.70
and the second second			95,84	Mecklenburg	1, 131. 11
Thomasville Telephone Company	1,695.00			Davidson	1,695.00
Tyrrell County Telephone Company	450.00	50.00	6.00	Tyrrell	300.00
			3.00	Washington	150.00
Henderson Telephone Company-8, 500 miles.	8, 500.00			Vance	
mines.				Franklin	
			1.000	Granville	
				Warren	•
			-	Craven	
Washington and Hyde County Tele- phone Company.	1,050.00	21.00	9.00	Hyde?	189.00
p-one company.		066 57	17.05	Pagufort	96-
Carolina Telephone and Telegraph	00.050.00	266.07	41.00	Beaufort	861.00
Company—84 miles.	22, 350.00	-	13.00	Cumberland	3,45 <sup>8</sup> .94
1			11.00	Edgecombe	2,926.78

Name of Company.	Valuation.	Valuation Per Mile.	Mileage.	County.	Valuation.
Carolina Telephone and Telegraph Company-84 miles.			11.00	Halifax	\$2, 926. 78
Company—34 miles.			16.00	Beaufort	4, 257. 16
			10.00	Lenoir	2,660.70
			10,00	Greene	2,660.70
Second State and State and State and	a construction		13.00	Robeson	3,458.94
Wilkesboro Telephone Company	\$1,000.00			Wilkes	1,000.00
Pee Dee News Transit Company	1, 143.00			Anson	1, 143.00
Marion Telephone Company	1,000.00	 		McDowell	1,000.00
Lexington Telephone Company	200,00			Davidson	200.00
Kenansville Telephone Company	200,00			Duplin	200.00
Gastonia Telephone Company	4,420.00			Gastonia	4, 420. 00
Greenville Telephone Company	940.00		70.00	Pitt	940.00
Wilson and Carolina Telephone Co	9,800.00	\$75.97	30.00	Edgecombe	2,279.07
			30.00	Pitt	2, 279. 07
			30.00	Johnston	2, 279. 07
			39.00	Wilson	2,962.79
Dunn and Lillington Telephone Co	300.00		16.00	Harnett	300.00
Concord Telephone Company	1,800.00		13.00	Cabarrus	1,800.00
Burke County Telephone Company	2,400.00		15.00	Burke	2,400.00
Elizabeth Telephone Company	1,500.00			Pasquotank	1, 500.00
Salisbury Telephone Company	2,000.00			Rowan	2,000.00
Albemarle Telephone Company	400.00	15.38	16.00	Stanly	246.20
			10.00	Cabarrus	153.80
Bessemer Telephone Company	825.00			Gaston	825.00

•

#### TELEPHONE COMPANIES-Continued.

# Refrigerator Companies.

### STATEMENT N.

Name of Company.	Valuation.	Officer and Address.
Union Refrigerator Company	\$412.08	B.Morehead, tax agent, St. Louis, Mo.
Anglo-American Refrigerator Company	744.83	Jas. W. Harrison, secretary, Chicago, Ill.
American Refrigerator Transit Company	1,030.20	B. Morehead, tax agent, St. Louis, Mo.
Merchants Dispatch Transportation Co	3,469.00	Arthur Mills, president, 291 Broadway, N.Y.
	5,056.11	A

2----

-7

# Compilation from Railroad Returns for the Year Ending June 30, 1900.

# Atlantic Coast Line Railroad Company.

Name of Director.	Post-office Address.	Date of Expiration of Term
B.F. Newcomer	Baltimore, Md	]
H. Walters	do	
Michael Jenkins	do	
Waldo Newcomer	do	
George Howard	Tarboro, N. C	
F.W.Scott Richmond, Va		Third Monday in No-
D. W. Lassiter	Petersburg, Va	vember, 1900.
E, B. Borden	Goldsboro, N. C	and an experimental sectors
Donald MacRae Wilmington, N.C		a Constant were been to
J. W. Norwood	do	survey new aborton
H. B. Short	Lake Waccamaw, N. C	S. Bring in spicements
J. J. Lucas	Society Hill, S. C	J

#### DIRECTORS

#### OFFICERS.

Title.		Name.	Location of Office.
President		W.G.Elliott	Wilmington, N.C.
First Vice President		H. Walters	Do.
Second Vice-President		Alexander Hamilton	Petersburg, Va.
Third Vice-President		C.G.Gadsden	Charleston, S. C.
Secretary Treasurer	7	James F. Post	Wilmington, N.C.
General Counsel		Alexander Hamilton	Petersburg, Va.
Comptroller-General Auditor		W. A. Riach	Wilmington, N.C.
Assistant Auditor		Spencer LeGrand	Norfolk, Va.
Do		R.A.Williams	Richmond, Va.
General Manager		J. R. Kenly	Wilmington, N.C.
Engineer of Roadway		E. B. Pleasants	Do.
General Superintendent		J.F. Divine	Do.

#### ATLANTIC COAST LINE RAILROAD COMPANY.

#### OFFICERS-Continued.

Title.	Name.	Location of Office.
General Superintendent	E. T. D. Myers	Richmond, Va.
Do	G. M. Serpell	Norfolk, Va.
Division Superintendent	R. M. Sully	Richmond, Va.
Do	W.N. Royall	Charleston, S. C.
Superintendent Motive Power	T. H. Symington	Wilmington, N.C.
Purchasing Agent	F. H. Fechtig	Do.
Superintendent of Transportation	E. Borden	Do.
Traffic Manager	T. M. Emerson	Do.
General Freight Agent	H. M. Emerson	Do.
General Passenger Agent	do	Do.

### PROPERTY OPERATED.

NAME.	TE	Miles of Line for Each Road	Miles of Line for Each Class of Roads Named.	
	From— To—			Named.
Atlantic Coast Line Railroad Company.	Richmond	Petersburg	23.30	
company.	Petersburg	S. and R. Junction	57.15	
	. Weldon	South Rocky Mount	37.90	
	South Rocky Mt	Florence	172.15	
	Florence	Charleston	101.70	
	Sumter	Columbia	42.70	
	Florence	Robbins	137.50	
	Norfolk	South Rocky Mount	114.87	
	Wilmington June	Sanford	116.40	
	Wilmington Junc	Contentnea	105.00	
1	Wilmington June	Pee Dee	97.18	1,005.8
	Clopton	James River	4.55	
	Petersburg	Belt Line	5.75	
	Petersburg	N and W Crossing	2.90	
The service of the physics of the	Pig Point	Bellville, etc	9.21	
	Tarboro	Plymouth	53.89	
	Pender	Kinston	85.82	
	Parmele	Washington	25.39	
	Rocky Mount	Springhope	19.20	
	Warsaw	Clinton	13.43	
	Goldsboro Junc	Smithfield	21.50	
	Wilmington	New Bern	90.32	

NAME.	TEI	Miles of Line for Each Road	Miles of Line for Each Class	
	From- To-		Named.	of Roads Named.
Brought forward				1,005.85
Atlantic Coast Line Railroad Company.	Parkton	S. C. State line	34.44	in the second
company.	Elrod	Conway	71.38	and sugar
	Latta	C1io	19.78	-
	Florence	Wadesboro	64.52	
	Floyds	Hartsville	10.00	
	Darlington	Gibson	36.64	See Lander
	Creston	Pregnalls	40.81	W. mound
	Eutawville	Ferguson	6, 16	
	Sumter	Darlington	37.64	
	Elliott	Lucknow	16:48	669.81
	Spurs to Mills, etc			35.58
S. C. Pacific Railway Co	Bennettsville	N. C. State line	10.50	1,711.24
Central R. R. Co. of S. C	Lanes	Sumter	40.20	
Wilmington St. Ry. Co	Dummy Line	Wilmington	1.25	In the second
	Spurs, etc		1.61	53.56
S. A. Line Railway Co	S. and R. Junction_	Weldon	2.39	
C and W. C. Railway Co	Robbins	Augusta	28.80	31. 19
Total mileage operated				I, 795.99

# PROPERTY OPERATED - Continued.

### CAPITAL STOCK.

Description.	Number of Shares Authorized.	Par Value of Shares.	Total Amount Issued and Outstand- ing.
Capital stock—Common	158, 902	\$100.00	\$15,890,200.00
Preferred	183,903	100.00	18, 390, 300. 00
Total	342,805	100.00	34,280,500.00

# ATLANTIC COAST LINE RAILROAD COMPANY.

#### FUNDED DEBT.

### MORTGAGE BONDS, MISCELLANEOUS OBLIGATIONS, AND INCOME BONDS.

	TI	ME.	-			Cash
CLASS OF BOND OR OBLIGATION.	Date of Issue.	When Due.	Amount of Authorized Issue.	Amount Issued	Amount Outstanding.	Realized on Amount Issued.
First mortgage, R. & P		1915	\$50,000.00	\$50,000.00	\$24, 500.00	\$46,130.76
First mortgage, R. & P	1875	1915	350, 000. 00	350, 000, 00	316,000.00	276, 495. 24
Consol. mortgage, R. & P	1890	1940	1,000,000.00	300, 000. 00	300,000.00	288, 926. 38
Class " A," Petersburg	1881	1926	1,000,000.00	868, 000.00	868, 000. 00	868,000.00
Class " B," Petersburg	1881	1926	1,000,000.00	800,000.00	800,000.00	800,000.00
First mortgage, Gold., N. & C.	1889	1939	1, 500, 000. 00	1, 320, 000.00	1, 320, 000. 00	1,320,000.00
Second mort , Gold , N. & C	1896	1946	500,000.00	400,000.00	400,000.00	360,000.00
General first mort., W. & W	1885	1935	3,062,000.00	3,062,000.00	3,062,000.00	3,062,000.00
General—First mort.,W.&W	1897	1935	938 <b>, 0</b> 00. 00	938,000.00	938,000.00	938,000.00
First mortgage, A. & R	1897	1944	500,000.00	500,000.00	500,000.00	500,000.00
First mortgage, W. & W. B	1897	1917	500,000.00	500,000.00	500,000.00	500,000.00
Yadkin Division, W. & W	1899	1949	1,700,000.00	1,700,000.00	1,700,000.00	1, 700, 000. 00
General—Mort.,A.C.L.of S.C	1898	1948	8,000,000.00	5, 500, 000.00	5, 500, 000, 00	5, 500, 000, 00
Consol. mortgage, N. E	1883	1933	694,000.0 <b>0</b>	694, 000. 00	694,000.00	694,000.00
W. C. & A	1879	1910	1,600,000.00	1,600,000.00	1,600,000.00	1,600,000.00
M. & A	1893	1943	1, 108, 000.00	1, 108, 000. 00	17,000.00	1, 108, 000.00
C.& D	1888	1938	400,000.00	366, 000. 00	7,000.00	366,000.00
CERTIFICATES OF					18,546,500.00	
INDEBTEDNESS-						
Certificates of indebtedness- W. & W.			2,500,000.00	2,500,000.00	2,500,000.00	
Certificates of indebtedness- Special trust, W. & W.			380,000.00	380,000.00	380,000.00	380, 000, 00
Certificates of Indebtedness— A.C.L. R. R. Co.			3,000,000.00	3,000,000.00	3,000,000.00	
by the second					5,880,000,00	
Total-mortgage bonds					18, 546, 500. 00	
Miscellaneous obligations					5,880,000.00	
Grand total					24, 426. 500. 00	

4

### FUNDED DEBT-Continued.

		INTEREST			
CLASS OF BOND OR OBLIGATION.	Rate per Cent.	When Payable.	Amount Paid During Year.		
First mortgage, R. & P	7	May and Nov	\$1,715.00		
First mortgage, R. & P	6	May and Nov	18, 960. 00		
Consolidated mortgage, R. & P	· 4½	April and Oct	13, 500.00		
Class "A," Petersburg	5	Jan and July	43, 400. 00		
Class "B," Petersburg	6	April and Oct	48,000.00		
First mortgage, Gold., N. & C	5	April and Oct	66, 000. 00		
Second mortgage, Gold., N. & C	5	Jan. and July	20,000.00		
General first mortgage, W. & W	5	Jan and July	153, 100.00		
General-First mortgage, W. & W	4	Jan. and July	37, 520.00		
First mortgage, A. & R	4	Jan. and July	20,000.00		
First mortgage, W. & W.B	4	Feb. and Aug	20,000.00		
Yadkin Division, W. & W	4	June and Dec	68,000.00		
General-Mortgage, A. C. L. of S. C	4	Jan and July	220,000.00		
Consolidated mortgage, N. E	6	Jan. and July	41,640.00		
W. C, & A	6	June and Dec	96,000.00		
M, & A	5	Jan. and July	850.00		
C.& D	5	April and Oct	350.00		
and the second of the second of the second of the			869, 035. 00		
Interest in U.E.R.R. bonds, maturing September, 1899			45,680.00		
Less interest rebate A. C. L. R. R. Co. of S. C.			7, 104.90		
		•	907,610.10		
CERTIFICATES OF INDEBTEDNESS-		1			
Certificates of indebtedness—W.&W					
Certificates of indebtedness—Special trust, W.& W			22,800.00		
Certificates of indebtedness-A.C.L.R.R.Co					
Total-mortgage bonds			907, 610. 10		
Miscellaneous obligations	-		22,800.00		
Grand total			930, 410. 10		

#### RECAPITULATION OF FUNDED DEBT.

CLASS OF DEBT.	Amount Outstanding.	INTEREST,		
		Amount Ac- crued During Year.	Amount Paid During Year.	
Mortgage bonds	\$18, 546, 500. 00	\$907,610.10	\$907, 610. 10	
Miscellaneous obligations	5,880,000.00	22,800.00	22,800.00	
	24, 426, 500.00	930,410.10	930,410.10	

#### CURRENT ASSETS AND LIABILITIES.

	Amount.
CASH AND CURRENT ASSETS AVAILABLE FOR PAYMENT OF CURRENT LIABILITIES.	
Cash	\$319,130.73
Bills receivable	832.16
Due from agents	167, 541.99
Due from solvent companies and individuals	3, 658, 701. 38
Cash deposited to pay coupons	309, 176. 56
Total—cash and current assets	4,455,382.82
Total	4, 455, 382. 82
CURRENT LIABILITIES ACCRUED TO AND INCLUDING JUNE 30, 1900.	
Loans and bills payable	178, 293. 28
Andited vouchers and accounts	34, 106. 42
Wages and salaries	196, 351.91
Matured interest coupons unpaid (including coupons due July I)	347, 410.63
Miscellaneous	1, 708, 268. 39
Total-current liabilities	2,464,430.63
Balance—cash assets	1,990,952.19
Tctal	4,455,382.82
	4,400,002,02

#### RECAPITULATION.

FOR MILEAGE OWNED.

ACCOUNT.	Total Amount	Apportion- ment to	AMOUNT PER MILE OF LINE.	
ACCOUNT.	Outstanding.	Railroads.	Miles.	Amount.
Capital stock	\$34, 280, 500.00	\$34, 280, 500.00	1,711.24	\$20,032.00
Bonds	24, 426, 500.00	24, 426, 500. 00	1,711.24	14, 274.00
Total	58,707,000.00	58,707,000.00	1, 711.24	34,306.00

#### RECAPITULATION-Continued.

# B. FOR MILEAGE OPERATED BY ROAD MAKING THIS REPORT (TRACKAGE RIGHTS EXCLUDED), THE OPERATIONS OF WHICH ARE INCLUDED IN THE INCOME ACCOUNT.

Name of Road.	Capital Stock	Funded Debt.	Total	AMOUNT PER MILE OF L	
Name of Road.		Funded Debt.	Total.	Miles.	Amount.
Atlantic Coast Line	\$34, 280, 500.00	\$24, 426, 500.00	\$58, 707, 000. 00	1, 711. 24	\$34,306.00
Cent. of South Carolina_	170,000.00	300,000.00	470,000.00	41.81	11, 241.00
Grand total	34, 450, 500, 00	24, 726, 500.00	59, 177, 000. 00	1,753.05	33, 756.00

#### COST OF ROAD, EQUIPMENT AND PERMANENT IMPROVEMENTS.

Item.	Total Cost to June 30, 1900.	Cost Per Mile.
CONSTRUCTION-		
Engineering	\$825,200.80	\$482.23
Right of way and station grounds	3, 609, 672.79	2, 109. 39
Real estate	I, I23, 673. 56	656.65
Grading	16, 481. 173.80	9,631.13
Bridges, trestles and culverts	6, 673, 764, 27	3, 899.96
Ties	2, 071, 250.00	1,210.38
Rails	8, 452, 450.00	4,939.37
Track fastenings	1, 207, 275.00	705.50
Frogs and switches		199.27
Ballast	2, 164, 800. 00	1, 265. 05
Track laying and surfacing	752, 400. 00	439.68
Fencing right of way	203, 500. 00	118.92
Crossings, cattle guards and signs	55,000.00	32, 14
Station buildings and fixtures	1, 764, 483. 75	1,031.12
Shops, roundhouses and turn-tables	I, 718, 300. 77	1,004.13
Shop machinery and tools		176.42
Water stations	254,000.00	148.43
Fuel stations	110,000.00	64.28
Grain elevators		38.57
Docks and wharves		362.01
Electric light plants	99,000.00	57.86
Miscellaneous structures	3,626,295.58	2, 119. 11
Legal expenses		128.56
Interest and discount		115.71
General expenses		476.30
Total construction	53,753,775.76	31,412.17

Item.	Total Cost to June 30, 1900.	Cost Per Mile.
EQUIPMENT—		
Locomotives	\$1,728,000.00	\$1,009.80
Passenger cars	440,000.00	257.12
Baggage, express and postal cars	126,000.00	73.6 <b>3</b>
Combination cars	132,000.00	77.14
Freight cars	2,293,950.00	1, 340. 52
Other cars of all classes	139, 200. 00	81.35
Total equipment	4,859,150.00	2,839.56
Total construction	53,753,775.76	31, 412. 17
Grand total cost construction, equipment, etc	58,612,925.76	34, 251. 73
Total cost construction, equipment, etc.—State of North Carolina	31, 787, 894. 83	31, 434. 88

# COST OF ROAD, EQUIPMENT, Etc-Continued.

### INCOME ACCOUNT-Entire Line.

Gross earnings from operations		
Less operating expenses		
Income from operation		\$3, 275, 147. 31
Dividends on stocks owned	29, 119. 96	
Interest on bonds owned	5,430.00	
Miscellaneous income-less expenses	96,462 63	
Income from other sources		131, 012. 59
Total income		2, 406, 159.90
DEDUCTIONS FROM INCOME-		
Interest on funded debt accrued	930, 410. 10	
Interest on interest-bearing current liabilities accrued, not other- wise provided for	27, 591. 07	
Rents paid for lease of road	37, 276.00	
Taxes	257, 205.00	
Other deductions	1, 271. 16	
Total deductions from income		1,253,753.33
Net income		2, 152, 406. 57
Surplns from operations of year ending June 30, 1900		2, 152, 406. 57
Surplus on June 30, 1899 [from "General Balance Sheet," 1899 Report]		192, 230. 10
Surplus on June 30, 1900 [for entry on "General Balance Sheet"]		2, 344, 636.67

Item.	Total Receipts.	Deductions, Account of Repayments, etc.	Actual Earnings.
PASSENGER-			
Passenger revenue	\$1,537,752.77		
Less payments—		Commission in a surger	
Tickets redeemed		\$4,811.30	
Other repayments		3, 722. 92	
Total deductions		8, 534. 22	
Total passenger revenue			\$1, 529, 218. 55
Mail			296, 600, 68
Express			167, 147, 11
Extra baggage and storage			20, 579.05
Total passenger earnings			2,013,545.39
FREIGHT-			
Freight revenue	5, 327, 655. 91		
Less repayments-			
Overcharge to shippers	·	51,944.16	
Other repayments		30, 405. 19	
Total deductions		82, 349. 35	
Total freight revenue			5, 245, 306. 56
Other items		<u> </u>	5, 154. 32
Total freight earnings			5, 250, 460. 88
Total passenger and freight earnings			7, 264, 006. 27
OTHER EARNINGS FROM OPERATION-			
Switching charges—balance			5,548.08
Telegraph companies			13, 167. 23
Rents from tracks, yards and terminals			150, 163. 18
Other sources			153, 860. 80
Total other earnings			322, 739. 29
Total gross earnings from operation-N.C.	1.000		3, 763, 025. 80
Total gross earnings from operation—en- tire line.			7, 586, 745. 56

# EARNINGS FROM OPERATION-Entire Line.

### ATLANTIC COAST LINE RAILROAD COMPANY.

#### STOCKS OWNED.

#### A. RAILWAY STOCKS.

Name.	Total Par Value.	Valuation.
C., N. & L. R. R.	\$21, 122.00	\$21, 122.00
Ashley River Phos. Branch	35, 506. 51	35, 506. 51
Augusta Belt Rwy. Co	32, 275.66	32, 275.66
Milledgeville R. R	23,219.08	23, 219. 08
A. C. L. Terminal CoAugusta	36,076.40	36,076.40
Lexington Terminal Rwy. Co	3, 323. 47	3,323.47
Norfolk & Pinner's Point Belt Rwy	6,200.00	6, 200.00
East Carolina Rwy. Co	11,832.00	11,832.00
Total	169, 555.12	169, 555. 12

#### B. OTHER STOCKS.

Name.	Total Par Value.	Income or Dividend Received.	Valuation.
A, C. I., Sleeping Car Trust	\$134,203.60	\$29, 049. 96	\$134, 203.60
Richland Cotton Mills	1,000.00	70.00	1,000.00
Total	135, 203, 60	29, 119.96	135, 203.60
Grand total-A and B	304, 758. 72	59, 119.96	304, 758. 72

#### BONDS OWNED.

#### A RAILWAY BONDS.

Name.	Total Par Value.	Rate.	Income or Interest Received,	Valuation.
Northeastern R. R.	\$37,000.00	3	\$1,110.00	\$37, 000. 00
A. C. L. R. R. Co. of South Carolina	90,000.00	4	3,600.00	90,000.00
Total	127,000.00		4,710.00	127,000.00

B.	0	T	H	E	R	B	O	N	D	S.

Name.	Total Par Value.	Rate.	Income or Interest Received.	Valuation.
S. C. State	\$16,000.00	4.2	\$720.00	\$16,000.00
Total	16,000.00		720.00	16,000.00
Grand total—A. and B	143,000.00		5, 430. 00	143, 000. 00

### N. C CORPORATION COMMISSION.

Designation of Property.	Situation of Property Leased.	Name of Company Using Property Leased.	Item,	Total.
Tracks	Selma & Pinner's Point	Southern Railway	\$67,000.00	
	Charleston & Ashley Junction.	Plant System	13,343.22	
Total			18 5 1	\$80.343.22
Terminals	Richmoud		48.637.36	
	Pinner's Point		15, 301.07	
	Wilmington		5, 881. 53	
Total				69, 819.96
Grand total rents received.				150, 163.18

#### RENTALS RECEIVED.

#### MISCELLANEOUS INCOME.

Item.	Gross Income.	Net Miscellaneous Income.
Interest on balance Hotels		\$55, 778. 18 1,541.65
Rents, etc		39, 142.80
Tota1	\$96,462.63	96, 462.63

#### **OPERATING EXPENSES**-Entire Line.

	Item.	Amount.
м	AINTENENCE OF WAY AND STRUCTURES—	
	Repairs of roadway	\$429, 536. 24
	Renewal of rails	131,460.45
	Renewal of ties	152, 282.97
	Repairs and renewals of bridges and culverts	134, 659. 78
	Repairs and renewals of fences, road crossings, signs and cattle guards	10, 117. 28
	Repairs and renewals of buildings and fixtures	247, 099. 18
	Repairs and renewals of docks and wharves	35, 833. 95
	Repairs and renewals of telegraph	1, 101. 37
	Stationery and printing	1, 140. 03
	Other expenses	439.84
	Total	1,143,671.09
м	AINTENANCE OF EQUIPMENT-	and the second second
	Superintendence	28,384.22
	Repairs and revewals of locomotives	269, 745. 15
	Repairs and renewals of passenger cars	174, 581.01

### ATLANTIC COAST LINE RAILROAD COMPANY.

### OPERATING EXPENSES-Continued.

Item.	Amount.
MAINTENANCE OF EQUIPMENT-	
Repairs and renewals of freight cars	\$423, 197. 44
Repairs and renewals of work cars	5,856.06
Repairs and renewals of marine equipment	4, 421. 93
Repairs and renewals of shop machinery and tools	22, 396.88
Stationery and printing	2, 101.01
Other expenses	7,698.05
Total	938, 381. 75
CONDUCTING TRANSPORTATION-	
Superintendence	74,665.56
Engine and roundhouse men	309, 422. 91
Fuel for locomotives	429, 441, 58
Water supply for locomotives	28, 324. 59
Oil, tallow and waste for locomotives	18,095.68
Other supplies for locomotives	3, 859, 13
Train service	198, 324. 13
Train supplies and expenses	51, 791. 21
Switchmen, flagmen and watchmen	84, 388. 75
Telegraph expenses	98, 887. 19
Station service	291, 882. 20
Station supplies	24, 689. 25
Switching charges—balance	1,005.31
Car mileage-balance	53,428.00
Hire of equipment-balance	16, 203. 47
Loss and damage	73,887.10
Injuries to persons	38, 382. 59
Clearing wrecks	7,939.30
Operating marine equipment	13, 850. 88
Advertising	21, 516. 11
Outside agencies	105.878.37
Commissions	5, 524. 8
Stock yards and elevators	995.6
Rents for tracks, yards and terminals	21,032.76
Rents of buildings and other property	4,206.20
Stationery and printing	44,040.59
Other expenses	1,731 42
Total	2,023,394.79

#### N. C. CORPORATION COMMISSION.

#### OPERATING EXPENSES-Continued.

Item.	Amount.
GENERAL EXPENSES-	
Salaries of general officers	\$68,247.07
Salaries of clerks and attendants	52,010.64
General office expenses and supplies	14,465.47
Insurance	16,276.41
Law expenses	41,531.08
Stationery and printing (general offices)	9, 577. 07
Other expenses	4, 042. 89
Total	206,150.62
RECAPITULATION OF EXPENSES-	
Maintenance of way and structures	1, 143,671.09
Maintenance of equipment	938, 381.75
Conducting transportation	2,023,394.79
General expenses	206, 150, 62
Grand total	4, 311, 598. 25
Percentage of expenses to earnings-entire line	56.8
OPERATING EXPENSES-STATE OF NORTH CAROLINA-	
Maintenance of way and structures	567, 260.86
Maintenance of equipment	465,437.35
Conducting transportation	1,003,603.82
General expenses	102,250.71
Total	2, 138, 552.74
Percentage of expenses to earnings	56.8

#### **RENTALS PAID.** A. RENTS PAID FOR LEASE OF ROAD.

Name of Road.	Cash.	Total.
Central Railroad Company of South Carolina	\$31,000.00	\$31,000.00
South Carolina Pacific Railway Company	6,276.00	6, 276.00
Total rents-A	37,276.00	37, 276.00

#### B. RENTS PAID FOR LEASE OF TRACKS, YARDS AND TERMINALS

Designation of Property.	Situation of Property Leased.	Name of Company Own- ing Property Leased.	Total.
Track and bridge	Garysburg to Weldon	S. A. L. Railway	\$5,632.08
Track	Robbins to Augusta	C. & W. C. Railway	7,000.00
Dummy Line	Wilmington	Wilmington St. Rwy. Co)	
Yards	do	A.C.L.	3,000.00
Yards	Columbia	Southern Railway	5, 400. 68
Grand total rents-B			21,032.76

Class.	Number.	Total Number of Days Worked	Total Yearly Compensation.	Average Daily Compen- sation.
General officers	14	5,110	\$68, 247. 06	\$13.36
Other officers	21	7,665	49, 640, 28	6.48
General office clerks	98	35, 570	52,010.64	1.45
Station agents	242	88, 330	121,343.88	1.37
Other station men	649	214, 170	282, 364. 08	1.31
Enginemen	189	62, 370	253, 645.20	4.07
Firemen	198	65, 340	81, 884. 16	1.25
Conductors	126	41, 580	114, 700.08	2.76
Other trainmen	322	106, 260	115,640.64	1.09
Machinists	94	29, 328	72, 144. 36	2.46
Carpenters	265	82,680	129, 618.60	1.57
Other shopmen	463	144,456	170, 278. 04	1.18
Section foremen	195	71, 175	90, 378. 00	1.27
Other trackmen	1, 248	389, 376	288, 792. 84	• 74
Switchmen, flagmen and watchmen	117	38,610	40,306.32	1.04
Telegraph operators and dispatchers	99	36, 135	64,572 00	1.79
Employees—account floating equipment	26	5, 334	8, 706. 42	1.63
All other employees and laborers	73	22, 776	42,629.64	1.87
Total (including "General Officers")	4,439	1,446,265	2,046,902.24	1.42
Less "General Officers"	14	5,110	68, 247.06	13.36
Total (excluding "General Officers")	4,425	1,441,155	1,978,655.18	1.37
DISTRIBUTION OF ABOVE-				
General administration	152	54, 273	175, 591. 74	3. 24
Maintenance of way and structures	1,490	475,215	408, 186.86	.86
Maintenance of equipment	822	256,464	372,041.00	1.46
Conducting transportation	1,975	660, 313	1,091,082.66	1,65
Total (including "General Officers")	4,439	1,446, 265	2,046,902.24	1.42
Less "General officers	14	5, 110	68,247.06	13.36
Total (excluding "General Officers")	4,425	1,441,155	1,978,655.18	I. 37
Total (including "General officers") entire line	4,425	1,441,155	1,978,655.18	1.37

# EMPLOYEES AND SALARIES-Entire line.

#### COMPARATIVE GENERAL BALANCE SHEET.

ASSETS	Total.
	\$52 752 775 76.
Cost of road	4331 1331 113. 10.
Cost of equipment	4,859,150.00-
Stocks owned	304, 758. 72
Bonds owned	143,000.00
Cash and current assets	4, 455, 382. 82
Grand total	63, 516, 067.30
LIABILITIES.	
Capital stock	34, 280, 500.00.
Funded debt	24, 426, 500.00
Current liabilities	2,464,430.63
Profit and loss	2, 344, 636.67
Grand total	63, 516, 067. 30.

Item.	Column for Number Passengers, Tonnage, Car Mileage, Number of Cars, etc.	Columns and	for Re Rates.	
Passenger Traffic—	and a firm	Dollars.	Cents	Mills.
Number of passengers carried earning revenue	1,269,602			
Number of passengers carried one mile	64, 591, 778			
Number of passengers carried one mile per mile of road	35, 964			
Average distance carried—miles	50.87			
Total passenger revenue		1, 529, 218	55	
Average amount received from each passenger		I	20	448
Average receipts per passenger per mile			02	367
Total passenger earnings		2,013,545	39	
Passenger earnings per mile of road		1,121	13	3
Passenger earnings per train mile			. 96	834
FREIGHT TRAFFIC-				•
Number of tons carried of freight earning revenue	3,069,790			
Number of tons carried one mile	374, 167, 882			
Number of tons carried one mile per mile of road	208,335			
Average distance haul of one ton-miles	. 121.89			
Total freight revenue		5, 245, 306	56	

# TRAFFIC AND MILEAGE STATISTICS .- Entire Line.

# TRAFFIC AND MILEAGE STATISTICS-Continued.

Item.	Column for Number Passengers, Tonnage, Car Mileage, Number of Cars, etc.	Columns and	for Re Rates	
FREIGHT TRAFFIC—Continued.		Dollars.	Cents	Mills.
Average amount received for each ton of freight		I	70	868
Average receipts per ton per mile			01	402
Total freight earnings		5,250,460	-88	
Freight earnings per mile of road		2,923	43	500
Freight earnings per train mile		2	IO	371
TOTAL TRAFFIC-				
Gross earnings from operation		7,586,745	56	
Gross earnings from operation per mile of road		4, 224	27	
Gross earnings from operation per train mile		I	69	343
Operating expenses		4,311,598	25	
Operating expenses per mile of road		2,400	68	
Operating expenses per train mile			96	239
Income from operation		3, 275, 147	31	
Income from operation per mile of road		1,823	59	
CAR MILEAGE, ETC-				
Mileage of passenger cars	10, 616, 604			
Average number of passenger cars in train	4.75			
Average number of passengers in train	29			
Mileage of loaded freight cars—north or east	22, 394, 237			
Mileage of loaded freight cars—south or west	14, 446, 517			
Mileage of empty freight cars—north or east	4,918,080			
Mileage of empty freight cars—south or west	12,859,714			
Average number of freight cars in train	22.75			
Average number of loaded cars in train	15.35			
Average number of empty cars in train	7.40			
Average number of tons of freight in train	155.86			
Average number of tons of freight in each loaded car	10.16			
Average mileage operated during year	1,795.99			
TRAIN MILEAGE-	No. 1			
Mileage of revenue passenger trains	2,079,365			
Mileage of revenue mixed trains	154, 587			
Mileage of revenue freight trains	2, 246, 144			
Total revenue train mileage	4,480,096			
Mileage of non-revenue trains	161, 364			

2----8

ITEM.	No. Added During	Total No. at End	EQUIPMENT FITTED WITH TRAIN BRAKE.			
	Year.	of Year.	No.	Name.	No.	Name.
Locomotives-						
Passenger	3	171	171	Westinghouse	169	{ Tower and Janney.
Freight) Switching	I	21	21	Westinghouse	21	{Tower and Janney.
Total locomotives in service	4	192	192	Westinghouse	190	J Tower and Janney.
Total locomotives owned	4	192	192	Westinghouse	190	f Tower and Janney.
CARS IN PASSENGER SERVICE-		72	72		67 3 2	Janney. Gould, Standard,
Second-class cars		20	20		3 17	Gould. Janney.
Combination cars		33	33		30	Janney. Standard.
Baggage, express and postal cars	1	42	42		L I 42	Gould. Janney.
Total	3	167	167		167	
IN FREIGHT SERVICE— Box cars	281	3, 347	2,973		{ 2,409 759 15 4 105 2 53	Janney. Tower. Gould. Trojan Thurmond. Chicago. Buckeye.
Flat cars	219	1, 321	750	826 Janney 418 Tower 2 Gould 21 Trojan 53 Thurmond 1 Diamond	1, 321	
Stock cars		58	36		29     7     22	Janney. Thurmond. Tower.
Log cars	37	528				
Total	537	5, 254	3,759		4, 726	
IN COMPANY'S SERVICE-	-				r 6	Janney.
Officers' and pay cars	5	6	6		92 31	Janney. Tower.
Gravel cars	36	124	2		I 17 8	Gould. Janney.
Derrick cars	3	25	14		166	Tower. Janney. Buckeye.
Caboose cars ]	20	\$ 207	23		3 <sup>8</sup> 1	Tower. Gould.
Other road cars )		1 9	2		333	Janney. Tower. Trojan.
Total		371	47		371	
Total cars in service		5,792	3,973		5, 264	
Total cars owned	516	5, 792	3,973		5, 264	

# DESCRIPTION OF EQUIPMENT.

#### Freight Received Freight from Con-Total Originating Commodity. necting on this Freight Tonnage. Roads and Road. other Carriers. Whole Tons Whole Tons. Whole Tons Per Cent. PRODUCTS OF AGRICULTURE-Grain 88, 237 46,310 41,927 2.88 Flour\_\_\_\_\_ 34.817 29, 199 64,016 2.00 Other Mill products ..... 28, 723 18,531 47,254 1.54 Hay \_\_\_\_\_ 11,546 20,215 31,761 1.04 Tobacco 14,728 56, 119 41,391 1.80 Cotton 11,212 79,023 90,235 2.94 Fruit and vegetables\_\_\_\_\_ 92,766 45, 175 137,941 4.49 Oranges\_\_\_\_\_ 1,682 1,682 .06 Melons 2.200 15,070 17,270 . 56 PRODUCTS OF ANIMALS-Live stock\_\_\_\_\_ 8,210 6,218 14,428 • 47 Dressed meats 20,621 23, 107 43,728 1.43 Other packing house products\_\_\_\_\_ Poultry, game and fish\_\_\_\_\_ 4,418 1,490 5,908 .19 Wool \_\_\_\_\_ 42 42 Hides and leather\_\_\_\_\_ 2,218 3,302 5, 520 . 18 PRODUCTS OF MINES-Anthracite coal 18, 582 72,485 91,067 2.97 Bituminous coal Stone, sand and other like articles\_\_\_\_\_ 149, 260 4,217 153,477 5.00 PRODUCTS OF FOREST-Lumber 560,668 85,712 646, 380 21.06 Logs\_\_\_\_\_ 544,606 544.606 17.74 \_\_\_\_\_ Wood 95,021 ----95,021 3.10 MANUFACTURES-Petroleum aud other oils\_\_\_\_\_ 34, 110 12, 180 46, 290 1.51 Sugar 5,819 4,391 10,210 .33 Naval stores \_\_\_\_\_ 2,871 31,092 33,963 1.11 Iron, pig and bloom\_\_\_\_\_ 937 937 .03 Iron and steel rails\_\_\_\_\_ 3,846 9,590 13,436 .44 Other castings and machinery\_\_\_\_\_ 20, 736 21, 302 42,038 1.37 Bar and sheet metal\_\_\_\_\_ 66,470 14, 197 52, 273 2.17 Cement, brick and lime\_\_\_\_\_ 57,851 15,825 73,676 2.40 Agricultural implements\_\_\_\_\_ 508 600 1,108 . 04 Wagons, carriages, tools, etc..... 4, 284 4,277 8,561 . 28

#### FREIGHT TRAFFIC MOVEMENT-Entire Line.

Commodity.	Freight Originating on this Road.	Freight Received from Con- necting Roads and other Carriers	Tota Freight To	
MANUFACTURES-	Whole Tons.	Whole Tons,	Whole Tons.	Per Cent.
Wines, liquors and beers	4,912	4,539	9,451	.31
Household goods and furniture	7, 182	3, 086	10, 268	• 33
Fertilizers	257,411	35, 180	292, 591	9.53
Merchandise	67,348	31,688	99, 036	3. 22
Miscellaneous : Other commodities not men- tioned above	129, 871	97, 192	227, 063	7.39
Tonnage—entire line	2, 379, 589	690, 201	3,069,790	100,00

#### TRAFFIC FREIGHT MOVEMENT-Continued.

#### MILEAGE.

	LINE REPI BY CAPIT.		Line Operated	Line Operated Under	Total	RAI	ILS.
LINE IN USE.	Main Line.	Branches and Spurs.	Ûnder Lease.	Trackage Rights.	kage Operated.	Iron.	Steel.
Miles of single track	1,005.85	705.39	53.56	31.19	1, 795. 99	68.82	1, 727. 17
Miles of yard track and sidings	255,97		·		255.97		

#### A. MILEAGE OF ROAD OPERATED (ALL TRACKS).

#### B. MILEAGE OF LINE OPERATED BY STATES (SINGLE TRACK).

	LINE REPRESENTED BY CAPITAL STOCK.		Line Operated	Line Operated Under	Total	RAI	LS.
STATE.	Main Line.	Branches and Spurs.	Under Lease.	Trackage Rights.	Mileage Operated.	Iron.	Steel.
Virginia	107,80	25.33			133.13	. 15	132.98
North Carolina	549.03	462.20	1.25	2.39	1,014.89	45. 24	969.63
South Carolina	349.02	217.86	52, 31	28.80	647.99	23.43	624.56
Total mileage operated (sin- gle track)	1,005.85	705.39	53.56	31. 19	1,795.99	68.82	I, <b>7</b> 27.17

## ATLANTIC COAST LINE RAILROAD COMPANY.

#### MILEAGE-Continued.

#### LINE REPRESENTED RAILS. BY CAPITAL STOCK. Total Mileage Owned. STATE. Branches Main Line. Iron. Steel. and Spurs. Virginia\_\_\_\_\_ 107.80 . 15 132.98 25.33 133.13 North Carolina\_\_\_\_\_ 462.20 549.03 1,011.23 45.24 965.99 566.88 South Carolina 349.02 217 86 21.82 545.06 Total mileage owned (single track)\_. 67.21 1,644.03 1,005.85 705.39 1,711.24

#### C. MILEAGE OF LINE OWNED, BY STATES (SINGLE TRACK).

.

# Southern Railway Company.

### DIRECTORS.

Name of Director.	Post-office Address.	Date of Expiration of Term.
Alexander B. Andrews	Raleigh, N. C	1
Joseph Bryan	Richmond, Va	
Charles H. Coster	New York	
Harris C. Fahnestock	New York	
William W. Finley	Washington, D.C	
Robert M. Galloway	New York	October 23, 1900, or until their successors
Samuel M. Inman	Atlanta, Ga	
Adrian Iselin, Jr	New York	
Samuel Spencer	New York	
Charles Steele	New York	
Skipwith Wilmer	Baltimore, Md	
James T. Woodward	New York	J

#### OFFICERS.

Title.	Name.	Location of Office.
President	Samuel Spencer	New York.
First Vice President	A. B. Andrews	Raleigh, N. C
Second Vice-President	W, W. Finley	Washington, D.C.
Third Vice-President	Frank S. Gannon	Washington, D.C.
Secretary	Josiah F. Hill	New York.
Treasurer	H. C. Ansley	Washington, D.C.
General Counsel	Francis L. Stetson	New York.
Assistant Counsel	W. A. Henderson	Washington, D.C.
Solicitor	Fairfax Harrison	Washington, D. C.
Auditor	A. H. Plant	Washington, D.C.
Assistant Auditor	E H. Kemper	Washington, D.C.
Assistant General Manager	W. H. Green	Washington, D.C.
Civil Engineer	W. H. Wells	Washington, D.C.
General Superintendent	J. H Barrett	Washington, D.C.
Assistant General Superintendent	J. S. B. Thompson	Atlanta, Ga.
Superintendent Motive Power	W. H. Thomas	Washington, D. C.
Purchasing Agent	J. P. Minetree	Washington, D.C.
Superintendent of Telegraph	C. A. Darlton	Washington, D. C.
General Superintendent of Maintenance	W H Peddie	Washington, D.C.

#### SOUTHERN RAILWAY COMPANY.

#### OFFICERS-Continued.

Title.	Name.	Location of Office.
Traffic Manager	J M, Culp	Washington, D.C.
General Freight Agent	E. A. Niel	Washington, D. C.
General Passenger Agent	W. A. Turk	Washington, D.C.
Land and Industrial Agent	M V. Richards	Washington, D.C.

#### PROPERTY OPERATED-Entire Line.

#### SOUTHERN RAILWAY MAIN LINE.

TERMINALS		Miles of	Miles of Line for
From –	To—	Line for Each Road Named.	Each Class of Roads Named.
Alexandria, Va	Greensboro, N. C	279.94	
Neapolis, Va	West Point, Va	179.30	
Charlotte, N. C	Augusta, Ga	191.00	
Columbia, S C	Greenville, S. C	143.50	
Salisbury, N. C	Morristown, Tenn	228.40	
Bristol, Tenn	Chattanooga, Tenn	241.55	
Stevenson, Ala	Miss. State Line near Clear Creek	150.85	
Miss. State Line, near Wenesoga	Memphis, Tenn	86, 85	
Ooltewah, Junction, Tenn	Brunswick, Ga	415.00	
Austell, Ga	State Line Mississippi	260.70	
Atlanta Junction, Ga	York, Ala	270.50	
Total Southern Ry Main Line			2,447.59

SOUTHERN RAILWAY BRANCH LINE MILEAGE.

Terminal	Freight House, Washington, D. C	0, 22	
Alexandria, Va	Round Hill, Va	50.12	
Union Street Branch, Alexandria, Va.		1.60	
Manassas Branch—Manassas Jct., Va_	Harrisonburg, Va	111. бо	
Warrenton Branch-Calverton Va	Warrenton, Va	8.90	
Pittsville Branch—Franklin Jct., Va	Pittsville, Va	7.10	
Manchester Junction	Rockets, Va	1.00	
Belle Isle Junction	Belle Isle, Va	0.70	
Granite, Va	Westham Granite Quarry	3.00	
Clarksville, Va	Durham, N. C	56,80	
Oxford, N. C	Henderson, N. C	12.72	
Pomona, N, C	Wilkesboro, N. C	100.15	
Asheville, N. C. (Murphy Junction)	Murphy, N. C	122.40	
Charlotte, N C	Taylorsville, N. C	65.65	

### N. C. CORPORATION COMMISSION.

#### PROPERTY OPERATED-Continued.

SOUTHERN RAILWAY BRANCH LINE MILEAGE.

Belton, S. C	To— Abbeville, S C Anderson, S. C Edgefield, S. C Rogersville, Tenn Naryville, Tenn Cumberland Gap, Tenn Maryville, Tenn Panola, Tenn	Miles of Line for Each Road Named. 11. 50 9.98 23.58 13.00 16.00 30.60 62.36 5.85 16.00	Line for Each Class of Roads Named.
Belton, S. C	Anderson, S. C Edgefield, S. C Embreville, Tenn Rogersville, Tenn Harriman Junction, Tenn Cumberland Gap, Tenn Maryville, Tenn Panola, Tenn	9,98 23,58 13,00 16,00 30,60 62,36 5,85	
Aiken Branch—Aiken	Edgefield, S. C Embreville, Tenn Rogersville, Tenn Harriman Junction, Tenn Cumberland Gap, Tenn Maryville, Tenn Panola, Tenn	23.58 13.00 16.00 30.60 62.36 5.85	
Embreville Junction, Tenn Rogersville Junction, Tenn Clinton, Tenn K. & C. Junction—Knoxville, Tenn Knoxville Belt	Embreville, Tenn Rogersville, Tenn Harriman Junction, Tenn Cumberland Gap, Tenn Maryville, Tenn Panola, Tenn	13.00 16.00 30.60 62.36 5.85	
Rogersville Junction, Tenn Clinton, Tenn K. & C. Junction—Knoxville, Tenn Knoxville Belt	Rogersville, Tenn Harriman Junction, Tenn Cumberland Gap, Tenn Maryville, Tenn Panola, Tenn	16.00 30.60 62.36 5.85	
Clinton, Tenn K. & C. Junction—Knoxville, Tenn Knoxville Belt	Harriman Junction, Tenn Cumberland Gap, Tenn Maryville, Tenn Panola, Tenn	30.60 62.36 5.85	
K. & C. Junction—Knoxville, Tenn	Cumberland Gap, Tenn Maryville, Tenn Panola, Tenn	62.36 5.85	
Knoxville Belt	Maryville, Tenn Panola, Tenn	5.85	
	Maryville, Tenn Panola, Tenn		
Knoxville, Tenn	Panola, Tenn	16.00	and the second
Briceville "Y," Tenn		3.70	
Oliver Springs, Tenn	Big Mountain, Tenn	3.26	
Tuscumbia, Ala	Florence, Ala	7.60	
Moscow, Tenn	Somerville, Tenn	13.10	
Cleveland, Tenn	Cohutta, Ga	14.80	
North Rome, Ga	Attalla, Ala	61.30	
Atlanta, Ga	Fort Valley, Ga	102.30	
Howell, Ga	Belt Junction, Ga	3.30	
Cochran, Ga	Hawkinsville, Ga	10, 10	
Dock Junction, Ga	Turtle River Docks, Brunswick, Ga	1.80	
Marion Junction, Ala	Akron, Ala	53.00	
Birmingham Junction, Ala	Mobile Junction, Ala	34.00	
Gurnee Junction, Ala	Blockton, Ala	14.30	
Woodlawn, Ala	End Belt Road, Bessemer, Ala	20, 50	
North Birmingham, Ala	Coalburg, Ala	6.40	
Coalburg, Ala	Mines "9" and "D", Ala	2.60	
Cardiff, Ala	Brazil Mines, Ala	1.60	
Cardiff, Ala	Blossburg, Ala	. I.9I	
Offerman, Ala	Hooper Mines, Ala	0,60	 
America Junction, Ala	America, Ala	2, 20	
Henry Ellen, Ala	Mines, Ala	0.71	
Oakman, Ala	Coal Valley, Ala	2.20	
Patton Junction, Ala	Patton, Ala	1.10	
Corona, Ala	No. 3 Mines, Ala	0.90	
Castleman Bch—Castleman Jct., Ala_	Castleman, Ala	3.63	
Lula, Ga	Athens, Ga	38.93	
Total Southern Ry Branch Lines			1, 136.67

# PROPERTY OPERATED-Continued.

MILEAGE OF LEASED LINES.

TERMI	NALS.	Miles of	Miles of Line for
From	To—	Line for Each Road Named.	Each Class of Roads Named.
North Carolina Railroad—			
Goldsboro, N. C	Charlotte, N. C	221.65	
Caraleigh Junction	Caraleigh Mills, N. C	I. 90	
Atlanta and Charlotte Air-Line—			
Charlotte, N. C	Atlanta, Ga	268.17	
Georgia Midland Railway—			
McDonough, Ga	Columbus, Ga	97.88	
Franklin and Pittsylvania Railroad—			
Pittsville, Va	Rocky Mount, Va	29.90	
Richmond and Mecklenburg Rail- road—			
Keysville, Va	Clarksville, Va	31.30	
South Carolina and Georgia Rail- road—			
Charleston, S. C	Augusta, Ga	137.50	
Branchville, S C	Columbia, S. C	66.51	
Kingsville, S. C	Camden, S. C	37.10	
Augusta Southern Railroad—			
Augusta, Ga	Tennille, Ga	82.50	
Sumter and Wateree River Railroad—			
Wateree Junction, S. C	Sumter, S. C	15.81	
Mobile and Birmingham Railroad—			
Marion Junction, Ala	Mobile, Ala	148.55	
Atlantic and Danville Railway—			
Danville, Va	West Norfolk, Va	205. 10	
James River Junction, Va	Claremont Wharf, Va	50.49	
Hitchcock Branch Junction, Va	Hitchcock Mills, Va	8.33	
Buffalo Junction, Va	Buffalo Lithia Springs, Va		
Shoulders Hill, Va	Shops, Va		
N. and S. C. R. R			
Virgilina, Va	Mines, N. C	4.62	
Lockhart Railroad-			1
Lockhart Junction, S. C	Lockhart, S. C	13.81	
Total leased lines			\$1.435.0

#### PROPERTY OPERATED-Continued.

OPERATED UNDER AGREEMENT.

TERMI	INALS.	Miles of	Miles of Line for
From	To	Line for Each Road Named.	Each Class of Roads Named.
Roswell Railroad-			
Chamblee, Ga	Roswell, Ga. (narrow guage)	9.80	
Southern Railway in Mississippi—			
Main Line (State line), Ala	Greenville, Miss	179.10	
Percy Branch, Stoneville, Miss	Percy, Miss. (N. G.)	23.20	
Webb Branch, Itta Bena, Miss	Webb, Miss	34.60	
Columbus Branch, M. and O. Sta- tion.	Columbus, Miss	1.32	
Columbus Branch, Passenger Sta- tion.	Columbus, Miss	.65	
Menphis and Charleston Railway (in Mississippi)—		and the shift of	
State Line, near Clear Creek	State Line, near Wenesoga	34.10	
Total op <b>e</b> rated under agree- ments.			282.77

CONTROLLED BY OWNERSHIP OF SECURITIES.

Asheville and Spartanburg Railroad-		
Biltmore, N. C	Spartanburg Junction, S. C	65.90
Spartanburg, S. C.	Alston, S. C	68.00
State University Railroad—		aller transformation
University, N. C	Chapel Hill, N. C	10, 20
North Carolina Midland Railroad—		and a second second
Mooresville, N. C	Winston-Salem, N. C	53.62
High Point,Randleman, Ashboro and Southern Railroad—		and a series of the second
High Point, N. C	Ashboro, N. C	26.80
Yadkin Railroad—		
Salisbury, N. C	Norwood, N. C	41.00
Elberton Air-Line Railroad—	and a start of the second start of the second start of the	
Toccoa, Ga	Elberton, Ga	50.60
Knoxville and Ohio Railroad—	and the second	and service in the service of
Main Line, Knoxville, Tenn	Jellico, Tenn	65.30
New River Branch, Coal Creek	Cambria, Tenn	4.02
Southern Railway in Kentucky—		
Louisville, Ky	Lexington, Ky	80.40
Lawrenceville, Ky	Burgin, Ky	26.10
Versailles, Ky	Georgetown, Ky	16.70

#### PROPERTY OPERATED-Continued.

#### CONTROLLED BY OWNERSHIP OF SECURITIES.

TERM	INALS.	Miles of	Miles of Line for
From-	To-	Line for Each Road Named.	Each Class of Roads Named.
Carolina Midland Railway-		·.	
Cayce, S. C	Allendale Junction, S. C	77.32	
Perry, S. C	Seivern, S. C	. 7•94	
Seivern and Knoxville R.R-			
Batesburg, S. C	Seivern, S. C	17.44	
Atlantic and Yadkin Railway—			
Sanford, N. C	Mount Airy, N. C	130.95	
Ramseur Branch, Climax	Ramseur, N. C	18.74	
Madison Branch, Stokesdale	Madison, N.C	11.39	
Buff Quarry Branch, Gulf	Buff Quarry, N. C	I. IO	
Furnace Branch, Greensboro	Proximity Mills, N.C	2.02	
Granite Quarry Branch, Mt. Airy_	Granite Quarry	2.02	
Total controlled by owner- ship of securities			777.56

TRACKAGE RIGHTS.

Alexandria, Va	6.95	
Union Depot, Atlanta, Ga	0.67	
	0.93	
	0.25	
	0.83	
Dalton,Ga	0.20	
Birmingham, Ala	3.60	
Mobile Junction, Ala	14.00	
Meridian, Miss	27.03	
Louisa St., Chattanooga, Tenn	0.40	
	0.52	
	Union Depot, Atlanta, Ga Dalton, Ga Birmingham, Ala Mobile Junction, Ala Meridian, Miss Louisa St., Chattanooga, Tenn	Union Depot, Atlanta, Ga       0.67

TERM	INALS.	Miles of	Miles of Line for
From-	To—	Line for Each Road Named.	Each Class of Roads Named.
Louisville and Nashville R. R—			
L.& N. Junction	Union Depot, Florence, Ala	0.20	
Cumberland Gap, Tenn	Middlesboro, Ky	5.46	
Lipscomb Street	Passenger Station, Mobile, Ala	0.75	
Kentucky and Indiana Bridge Co-		and the second	in all it
Louisville, Ky		6.90	
Norfolk and Carolina R.R-		in design	al and a second
Tarboro, N. C	Pinner's Point, Va	100.50	
Wilmington and Weldon R.R-	and the state of the second	alle transit	the law !
Selma, N. C	Tarboro, N. C	54.88	
Nashville, Chattanooga and St. Louis Railway—	and the second		
King Street	Louisa Street, Chattanooga, Tenn	0.60	
Louisa Street, Chattanooga, Tenn_	Stevenson, Ala	38.00	
Atlantic Coast Line—			
Entrance to Depot, Sumter, S. C		0.35	
Charleston and Western Carolina Railway—			
Allendale Junction, S.C	Yemassee, S C	34.70	
Charleston and Savannah Railway			
Yemassee, S. C	Savannah, Ga	53.80	
Total trackage rights			351.5

# PROPERTY OPERATED-Continued.

# SUMMARY.

Southern Railway Main Lines	2, 447. 59
Southern Railway Branch Lines	1, 136.67
Leased Lines	1,435.00
Operated under agreement	282. 77
Controlled by ownership of securities	777.56
Trackage rights	351.52
Total Mileage operated	6, 431. 11

NAME.	TERM	INALS	Miles of Line for Each Road	Miles of Line for Each Class of
	From—	To	Named.	Roads Named.
I A. Southern Railway Co	State Line, Va	Greensboro	42. 70	
	Charlotte	S. C. State Line	11.50	
	Salisbury	Asheville	141.00	
	Asheville	State Line Tenn	44.40	000 60
I B. Southern Railway Co	State Line, Va	Durham	49.70	239.60
	Oxford	Henderson	12.72	1
	Greensboro	Wilkesboro	100.15	
	Charlotte	Taylorsville	65.65	
	Asheville	Murphy	122.40	
5. Wilmington and Weldon R.R.	Selma	Tarboro	54.88	350.62
Norfolk and Carolina R. R	Tarboro	State Line, Va	65.80	120, 68
Total				710.90

# PROPERTY OPERATED-State of North Carolina.

# CAPITAL STOCK.

DESCRIPTION.	Number of Shares Authorized.	Par Value of Shares,	Total Par Value Authorized	Total Amount Issued and Outstand-	CLAREI	NDS DE- D DURING EAR.
	Autnorized.	Snares.	Authorized	ing.	Rate.	Amount
Capital stock—Common	1, 200, 000	\$100.00	\$120,000,000	\$120,000,000		
Preferred	600, 000	100.00	60,000,000	60, 000, 000	3 per ct.	\$1,800,000
Total	1,800,000		180,000,000	180,000,000		

Manner of Payment for Capital Stock.	Number of Shares Issued During Year.	Cash Realized on Amount Issued During Year.	Shares Issued	Total Cash Realized.
Issued for reorganization—Common			\$1, 200, 000	
Preferred			500,000	
Issued for acquisition of stock of A.G. S.Ry.Co.Line (Preterred).			43,000	
Issued for purchase of Memphis and Chas. property (Preferred).			29,904	
Issued for purchase of stock of S.C. and Ga. R. R. (Preferred).		`	27, 096	
Total			1,800,000	

I	F	4	
1	ρ	٩	
1	F	٦	
ļ	۶	7	
	۶		
1	F	1	
ļ	F	٦	
ļ	2	2	
l	ļ	3	
l	P	4	

MORTGAGE BONDS, MISCELLANEOUS OBLIGATIONS, AND INCOME BONDS.

	TIME.	IB.					NI	INTEREST.	
CLASS OF BOND OR OBLIGATION.	Date of Issue.	Due. When	Amount of Authorized Issue,	Amount Issued.	Amount Outstanding.	Rate. Per Ct.	When Payable.	Amount Ac crued Dur- ing Year.	Amount Paid Dur- ing Year,
Southern Railway first consolidated mortgage	1894	1994	\$120,000,000	\$31, 311, 000	\$31, 311, 000.00	5	Jan. & July.	\$1,435,440.00	\$1,435,440.00
Southern Railway E. T. reorganization mortgage-	1894	1938	4, 500,000	4,500,000	4, 500,000.00	S	Mar. & sep.	225,000,00	225,000.00
Southern Railway M. Division first mortgage	1898	9661	8, 000, 000	5, 083, 000	5,083,000.00	4	Jan. & July.	203, 320,00	203, 320, 00
Southern Railway M. Division second mortgage	1898	9661	2, 500, 000	1,500,000	1, 500, 000, 00	S	April & Oct.	Pledged.	Pledged.
Southern Railway Aiken Branch first mortgage	1898	1998	200,000	150,000	150,000.00	4	Jan. & July	6,000.00	6, 000. 00
Richmond and Dar ville consolidated mortgage	1874	1915	6, 000, 000	5, 597,000	5, 997, 000. 00	9	Jan. & July.	359, 820.00	359, 820.00
Richmond and Danville debenture mortgage	1882	1927	4,000,000	3, 368, 000	3, 368,000.00	2	April & Oct.	168,400.00	168,400.00
Richmond and Danville Eq. S. F. mortgage	1889	1909	2, 500, 000	1, 582, 000	697,000.00	2	Mar. & Sep.	35,450.00	35,450.00
W.O.& W. first mortgage	1884	1924	1, 250, 000	I, 025, 000	I, 025, 000. 00	4	Feb. & Aug.	41,000.00	41,000.00
R. Y. R. & C. first mortgage	1894	0161	400,000	400,000	400,000.00	S	Jan. & July.	20,000.00	20,000.00
R. Y. R. & C. second mortgage	1880	0061	500,000	500,000	500,000.00	472	412 May & Nov.	22,500.00	22, 500.00
A., T. & O. first mortgage	1883	1913	150,000	150,000	150,000.00	9	April & Oct.	9,000.00	9, 000. 00
W. N. C. first mortgage	1884	1914	3, 856,000	2,531,000	2,531,000.00	9	Jan. & July.	151,860.00	151,860.00
C., C. & A. first mortgage	1895	6061	2, 000, 000	2,000,000	1, 997, 500, 00	S	Jan. & July.	99,875.00	99,875.00
C., C. & A. second mortgage	1872	1902	500,000	500,000	500,000.00	1	April & Oct.	35,000.00	35,000.00
C. & G. first mortgage	1881	9161	2.000,000	2,000,000	2,000,000.00	9	Jan.& July	120,000.00	120,000.03
E.T.V.& Ga.first mortgage	1870	1900		3, 123, 000	3, 123, 000. 00	7	Jan. & July.	218,610.00	218,610.00
E.T. V.& Ga. first mortgage	1870	0061	000 000 00	3, 106, 000	3, 106, 000. 00	2	Jan. & July	155, 300, 00	155, 300.00
E. T. V. & Ga. consolidated mortgage	1886	1956	r 20, 000, 000	12, 770, 000	12, 770, 000. 00	5	May & Nov.	638, 500.00	638,500.00
Alabama Central first mortgage	1879	8161		1,000,000	1,000,000.00	9	Jan. & July.	60,000.00	60,000.00
K. & O. first mortgage	1885 1925	1925	2,000,000	2,000,000	2,000,000.00	9	Jan. & July.	120,000.00	120,000.00

126

# N. C. CORPORATION COMMISSION.

G.P. first mortgage	1882	1922	1882   1922   \$10,000 per m.	5, 660, 000	5, 660, 000. 00	9	6 Jan. & July.	339, 600.00	339, 600. 00
G. P. Eq. S. F. mortgage	1889	1904	2,000,000	1,406,000	282,000.00	S	Feb.& Aug.	14, 860.00	14,860.00
S. U. & C. first mortgage	1885	1995	1,000,000	ι, του, οοο	I,000,000.00	4	Jan. & July.	40,000.00	40,000.00
A. & Y. first mortgage	1889	1949	1, 500, 000	1,500,000	I, 500, 000. 00	4	April & Oct.	60, 000, 00	60,000.00
V. M. Serial A	1881	9061	600,000	600, 000	600, 000. 00	9	Mar. & Sep	36, 000. 00	36,000.00
V. M. Serial B	1881	1161	1,900,000	1,900,000	I, 900, 000. 00	9	Mar. & Sep.	114,000.00	114,000.00
V. M. Serial C	1881	9161	1,100,000	I, 100, 000	I, I00, 000. 00	9	Mar, & Sep.	66, 000. 00	66,000.00
V. M. Serial D	1881	1261	950, 000	950,000	950, 000.00	4	Mar. & Sep.	38, 000.00	38,000.00
V. M. Serial E	1881	1926	1, 775, 000	1, 775, 000	1,775,000.00	S	Mar. & Sep.	88, 750.00	88, 750. 00
V. M. Serial F	1881	1931	1, 310, 000	I, 310, 000	1, 310,000.00	S	Mar. & Sep.	65, 500, 00	65, 500, 00
General	1886	1936	12, 500, 000	4,859,000	4,859,000.00	S	May & Nov.	242,950.00	242,950.00
Char, & Rap. first mortgage	1879	1913	500,000	500, 000	325, 700. 00	9	Jan.& July*		
ToraL-				. 1					
Mortgage bonds				107, 156, 000	104, 970, 200. 00			5, 230, 735.00	5,230,735.00
Miscellaneous obligations			4, 550, 000	4,550,000	2,916,666.67			133,944.43	139, 583. 33
Grand total				111,706,000	107, 886, 866. 67			5, 364, 679. 43	5, 370, 318. 33
* Annual rents \$35,300, out of which amount Trustee pays interest and retires bonds.	l'ruste	e pays	interest and reti	res bonds.					

SOUTHERN RAILWAY COMPANY.

	•
	nued.
	=
	P
	a.
	a presi
	d
	8
ţ	Cont
1	Ų.
	1.
	1
	r 1.
J	
h	$\mathbf{m}$
ľ	
	н.
1	DEBT
2	_
	_
h	8
ľ	-
1	FUNDE
	$\frown$
1	
	2
1	
1	
	·
-1	

# EQUIPMENT TRUST OBLIGATIONS.

# A. GENERAL STATEMENT.

Series or Other Designation.	Date of Issue or of Contracts.	Number of Payments	Equipment Covered.	Remarks.
E T. V. & G. Eq. notes to Mo. Car and Fdy. Co		Final payment Feb. 1, 1902 500 freight cars	500 freight cars	Monthly payments.
Memphis and Chas Eq. notes to Ohio Falls Car Co		Final payment Oct. 3. 1900 200 freight cars	200 freight cars	Monthly payments.
S C & G. Eq. notes to Chas. G Burnham		Final payment May 25, 1901 250 freight cars	250 freight cars	Monthly payments.
Ohio Falls Car Co		Final payment Dec. 10, 1902 Ioo freight cars	I noo freight cars	Monthly payments.
Richmond Locomotive and Machine Works		Final payment Mar, 21, 1903 5 locomotives	5 locomotives	Monthly payments.
Southern Railway to Am Car and Foundry Co	April 9, 1900	Thirty-six	500 freight cars	Monthly payments
Southern Railway to Am. Car and Foundry Co April 1 and 9, 1900	April 1 and 9, 1900	Thirty-six	300 gondola cars, 200 coke, 100 stock	Monthly payments.
Southern Railway to Am. Car and Foundry Co July and August	July and August			Monthly payments.
Southern Car and Foundry Co	July, 1899		500 coal cars	Monthly payments.

# N. C. CORPORATION COMMISSION.

#### FUNDED DEBT-Continued.

B. STATEMENT OF AMOUNT.

Series or Other Designation.	Deferred Pay- ments— Principal. Amount Out- standing.	Deferred Payments—Interest.
Mo. Car and Foundry Co	\$62, 500.00	1
Ohio Falls Car Co	8, 159.68	
Chas. G. Burnham	18,000.00	Interest inclu'd in these notes.
Ohio Falls Car Co	15, 149, 80	
Richmond Locomotive Works	30,080.49	j
Am. Car and Foundry Co	321,281.11	
Am. Car and Foundry Co	323, 256. 90	
Am. Car and Foundry Co	820, 138.87	Interest not included.
Southern Car and Foundry Co	201, 319. 40	J
Tota1	1,809,886.26	

# RECAPITULATION OF FUNDED DEBT.

			INTE	REST.
CLASS OF DEBT.	Amount Issued.	Amount Outstanding.	Amount Ac- crued During Year.	Amount Paid During Year.
Mortgage bonds	\$107, 156, 000.00	\$104,970,200.00	\$5, 230, 735.00	\$5,230,735.00
Miscellaneous obligations	4, 550, 000. 00	2,916,666.67	13 <b>3</b> ,944.43	139, 583. 33
Equipment Trust Obligations		1,809,886.26		
	111, 706, 000. 00	109, 696, 752. 93	5, 364, 679.43	5, 370, 318.33

#### RECAPITULATION.

#### FOR MILEAGE OWNED.

ACCOUNT.	Total Amount	Apportion- ment to	AMOUNT PER	MILE OF LINE.
	Outstanding.	Railroads.	Miles.	Amount.
Capital stock	\$180,000,000.00	A11	3,862.58	
Bonds	107, 886, 866. 67	A11	3, 862. 58	
Equipment Trust Obligations	1,809,886.26	A11	3, 862. 58	
Tota1	289,696,752.93	All	3,862.58	\$75,000.00

2----9

CURRENT	ASSETS	AND	LIABILITIES.

	Amount.
CASH AND CURRENT ASSETS AVAILABLE FOR PAYMENT OF CURRENT LIABILITIES.	
Cash	\$3, 978, 391. 70
Bills receivable	55, 845.95
Due from agents	555, 107. 23
Due from solvent companies and individuals	1, 376, 227.90
Net traffic balance due from other companies	190,968.22
Total-cash and current assets	6, 156, 541.00
Total	6, 156, 541.00
CURRENT LIABILITIES ACCRUED TO AND INCLUDING JUNE 30, 1900.	
Andited vouchers and accounts	2, 715, 101. 10
Wages and salaries	1, 114, 111.60
Matured interest coupons unpaid (including coupons due July 1)	1, 752, 465. 86
Rents	156, 601.41
Total-current liabilities	5, 738, 279.97
Balance—cash assets	418, 261.03
Tctal	6, 156, 541.00

Materials and Supplies on hand, \$2, 202, 221, 06.

# OPERATING EXPENSES.

Item,	Amount.
RECAPITULATION OF EXPENSES-	In the second line 1
Maintenance of way and structures	\$4,656,703.97
Maintenance of equipment	4,630,466.00
Conducting transportation	10, 454, 754.97
General expenses	1,007, 143.46
Grand total	20, 749, 068. 40
Percentage of expenses to earnings—entire line	66.58
OPERATING EXPENSES-STATE OF NORTH CAROLINA-	
Maintenance of way and structures	424, 388, 46
Maintenance of equipment	475, 898.62
Conducting transportation	876,093.99
General expenses	96,539.28
Taxes - including war revenue	61,775.22
Total	1,934,695.57
Percentage of expenses to earnings	61.44

NAME OF ROAD.	Capital Stock.	Funded Debt and Outstand- ing Securities	Total.	AMOUNT PER	MILE OF LINE.
	in the second	of Leasehold Estate		Miles.	Amount.
Southern Railway Co. (as per Table "A".	\$180,000,000.00	*\$107,886,866.67	\$287, 886, 866. 67	3,853.18	
LEASEHOLD ESTATE.				z - Norman	
North Carolina R. R. Co		a\$4,000,000.00	4,000,000.00	223.55	
Atlanta and Charlotte Air- Line Railway Co.		b 7,200,000.00	7, 200, 000.00	268.17	
Georgia Midland Ry. Co		c 1,650,000.00	1,650,000.00	97.88	
So. Car. and Ga. R. R. Co .		c 5, 250.000.00	5, 250,000.00	241.11	
Aug. Sou. R. R. Co		c 400,000.00	40,000.00	82.50	
Sum. and Wat. River R. R.		c 100.000,00	100,000.00	15.81	
Mobile and Bir'gham R. R.		b 2,700,000.00	2, 700, 000.00	148.55	
Rich and Meck. R. R		c 315,000.00	315,000.00	31.30	
Atlantic and Dan. R. R		b 4, 337, 200.00	4, 337, 200.00	282.42	
OTHER OPERATED LINES.	]		and says		
Asheville and Spar. R. R		*		133.90	
Elberton Air-Line Ry. Co.		*		50.60	
Franklin and Pittsylvania R. R. Co.		*		29.90	
High Point, Randleman, Ash and So. R. R. Co.		*		26.80	
Knoxville and Ohio R. R .		*		69.32	
Memp. and Charles. R. R.	\$200,000.00	*	200,000.00	34. 10	
N.C Midland R R				53.62	
Roswell R. R		35,000.00	35,000.00	• 9.80	
Southern Railway in Ken- tucky .				123.20	
Southern Ry. in Miss				238.87	
Lockhart R R				13.81	
State University R R				10.20	
Yadkin R. R				41.00	
Grand total	180, 200, 000, 00	133,874,066.67	314,074,066.67	6,079.59	516.60

FOR MILEAGE OPERATED.

The difference of 9.40 between miles owned and miles operated is mileage of line between Orange and Gordonsville, Va., owned by company but leased and operated by the Chesapeake and and Ohio Railway Company.

\* In considering the amount of the capital stock and funded debt per mile of road operated, shown in Table "B," it should be borne in mind that the capital stock and the First Consolidated Mortgage Bonds of the Southern Railway Company cover not only the mileage of certain roads owned and operated in the Southern Railway System, but also cover, through ownership of securi ies and through collateral trusts, large interests in other lines of railroad and other properties not operated as a part of the Southern Railway System not shown above.

a Capital Stock. b Stocks and Bonds. c Bonds only.

# N. C. CORPORATION COMMISSION.

Gross earnings from operation	\$31, 166, 282. 29	
Less operating expenses	20, 749, 068. 40	
Income from operation		\$10, 417, 213.89
Dividends on stocks owned	240, 471. 21	
Interest on bonds owned	35, 946. 67	
Miscellaneous income—less expenses	42, 387.60	
Income from other sources		318,805.48
Total income		10, 736,019.37
DEDUCTIONS FROM INCOME-		
Interest on funded debt accrued	5, 364, 679. 43	
Interest on interest-bearing current liabilities accrued, not other- wise provided for	13,022.53	
Rents paid for lease of road	1, 390, 762. 87	
Taxes	1,047,790.86	
Other deductions	2, 512, 18	
Total deductions from income		7, 818, 767.87
Net income		2,917,251.50
Dividends, 3 per cent preferred stock	1,800,000.00	
Tota1		1,800,000.00
Surplus from operations of year ending June 30, 1900		1, 117, 251.50
Surplus on June 30, 1899 [from "General Balance Sheet," 1899 Report]		2, 366, 563. 88
Additions for year—miscellaneous net profit		26,886.48
Surplus on June 30, 1900 [for entry on "General Balance Sheet"]		3, 510, 701. 86

# INCOME ACCOUNT.

# RENTALS RECEIVED.

Designation of Property.	Situation of Property Leased.	Name of Company Using Property Leased.	Item.	Item.
Tracks	Greensboro, N. C	J. C. Hendley	\$170.07	
	Waynesville, N. C	W. H. Cole Lumber Co	94.28	
Total				\$264.35
Terminals	Hickory, N. C	C. and N. W. R. R	120.00	
	Newton, N C	C. and N. W. R. R	120.00	
Total				230.00
Grand total rents received.				494.35

#### MISCELLANEOUS INCOME.

Item,	Net Miscella- neous Income.
Net income from compress and other property	\$28,910.85
Net earnings from Shepherd's Ferry	13,476.75
Total	42, 387.60

# COST OF ROAD, EQUIPMENT, AND PERMANENT IMPROVEMENTS.

Item.	Expenditures During Year Charged to Construction or Equipment.	Total Cost to June 30, 1899.	Total Cost to June 30, 1900.	Cost Per Mile.
Construction—				
Engineering	\$6, 199. 58			
Right-of-way and station grounds	23,111.32			
Real estate	71,431.27			
Track-laying and surfacing	320, 303. 58			
Station buildings and fixtures	3, 380.00			
Docks, wharves and warehouses	40, 915.63			
Miscellaneous structures	24, 768, 47			
General office building	130, 616. 94			
Total construction	620, 726. 79	\$252,877,040.02	\$253, 832,997.02	\$41,751.66
EQUIPMENT-				
Passenger cars	113,970.44			
Other cars of all classes	2,057.79			
Floating equipment	21, 340.00			
Total equipment	137, 368.23	12, 507, 307.95	12, 654, 736. 18	2,081.51
Total construction	620, 726. 79	252, 877. 040. 02	253, 832, 997. 02	41, 751.66
Grand total cost construction, equip- ment, etc	758,095.02	265, 384, 347. 97	266,487,733.20	43, 833. 17

Item.	Total Receipts.	Deductions. Account of Repayments, etc.	Actual Earnings.
PASSENGER-		Sector Marine	Sales adversioner
Passenger revenue	<b>\$668,6</b> 50.78		
Less payments—			
Tickets redeemed	)		
Excess fares refunded	}	\$3, 162.07	
Other repayments	]		
Total deductions		3, 162. 07	
Total passenger revenue			\$665, 488. 71
Mail			98, 313. 76
Express			58, 782. 47
Extra baggage and storage			13,038.58
Other items			I, 473. 25
Total passenger earnings			837, 096. 77
FREIGHT-			
Freight revenue	2, 373, 498. 45		
Less repayments—			
Overcharge to shippers	)		
Other repayments	}	70,994.93	
Total deductions		70,994.93	
Total freight revenue			2, 302, 503. 52
Total freight earnings			2, 302, 503. 52
Total passenger and freight earnings			2, 139, 600. 29
OTHER EARNINGS FROM OPERATION-		and the second second	
Switching charges-balance			1,435.15
Car mileage—balance			1,947.91
Hire of equipment—balance			2,118.46
Rents from tracks, yards and terminals			494.35
Rents not otherwise provided for			547.56
Other sources			2, 582.92
Total other earnings			9, 126. 35
Total gross earnings from operation-N. C.			3, 148, 726. 64
Total gross earnings from operation—en- tire line.	1		31, 166, 282, 28

# EARNINGS FROM OPERATION-North Carolina.

#### STOCKS OWNED.

# A. RAILWAY STOCKS.

Name.	Par Value.	Dividend Received.	Valuation.
I			
Alabama Great Southern Rwy. Co., Limited-Class A	\$1,725,000.00	\$97,084.13	
Alabama Great Southern Rwy. Co,, Limited-Class B	4,605,550,00		
Knoxville and Ohio R.R.Co	1, 117, 300.00		
Southern Rwy.Co.in Kentucky	1,000,000.00		
Atlantic and Yadkin Rwy. Co	1,000,000.00		
Asheville and Spartanburg R. R. Co	1,047,981.83		
Augusta and Summerville R. R. Co	66, 700. 00		
C. N. O. and T. P. Rwy. Co	400.00		
Central Transfer Rwy, and Storage Co	25,000.00		
Danville and Western Rwy.Co	368,600.00		
Danville, Mocksville and So. W.R.R.Co	50, 200. 00		
Elberton Air-Line R.R.Co	90, 050. 00		
Georgia Midland Rwy.Co	1,000,000.00		
Hartwell Rwy. Co	20,000.00	1,000.00	
High Point, Randleman, Ashboro and Southern R.R	212, 500.00		
Lawrenceville Branch R. R. Co	75.00		
Mobile and Birmingham R.R.Co.—common	875,400.00		
North Carolina Midland R. R. Co	787,600.00		
Northern Alabama Rwy. Co	1,525,100.00		
Richmond and Mecklenburg R.R.Co	300,000.00		
South Carolina and Georgia R. R. Co	3,621,300.00		
State University R.R.Co	16, 800.00		
Spartanburg, Union and Columbia R.R.Co	1,000,000.00		
Yadkin R. R. Co	462,750.00		
Carolina Midland Rwy. Co	532, 500.00		
Seivern and Knoxville R.R.Co	140,000.00		
Total	21, 590, 806. 83	98,084.13	\$10,951,111.65
п.			
Miscellaneous securities in treasury unpledged	3, 565, 400. 00	140, 798. 28	1,086,960.16
Total I and II			
10(a) 1 allu 11	25, 156, 206. 83	238,882,41	12,038,071.81

.

# N. C. CORPORATION COMMISSION.

Name.	Par Value.	Dividend Received.	Valuation.
Ι.			
Chesapeake Steamship Co.stock	\$400,000,00		
Chesapeake Steamship Co.certificate of indebtedness	250,000.00		
East Tennessee Telegraph Co.stock	1,750.00	\$100.80	
Sheffield Machine Works	25, 500, 00		
Southwestern Construction Co	16,600.00		
South Atlantic Export Co	25,000.00		
Miscellaneous	53, 846. 07	1,488.00	
Tota1	772,696.07	1, 588.80	\$649, 735. 42
п.		and the second of	a many
Miscellaneous securities in treasury unpledged	368, 614. 71		299, 449. 36
Total I and II	1, 141, 310. 78	1,588.80	949, 184. 78
Grand Total	26, 297, 517.61	240, 471. 21	12, 987, 256. 59

#### B. OTHER STOCKS.

# RENTALS PAID.

#### A. RENTS PAID FOR LEASE OF ROAD.

Name of Road.	Interest on Bonds Guaranteed.	Dividends on Stock Guaranteed.	Cash.	Total.
North Carolina R. R.			\$266,000.00	\$266, 000. 00
Charlottesville and Rapidan Railroad			35, 300. 00	35, 300. 00
Richmond and Mecklenbu g Railroad	\$12,600.00			12,600.00
A. and C. A. L. Railway	358, 750.00	\$102,000.00	4,000.00	464,750.00
Athens Belt Line			1,050.00	1,050.00
Wilmington and Weldon and Norfolk and Carolina Railroad			69, 498. 64	69, 498. 64
Charleston and Savannah Railway			6,022.56	6, 022. 56
Charlotte and Western Carolina Rail- way			6, 125. 00	6, 125.00
Georgia Midland Railway	49,500.00			49, 500.00
South Carolina and Georgia Railway	267, 083. 33			267, 083. 33
Augusta Southern Railroad	20,000.00			20,000.00
Mobile and Birmingham Railroad	78,000.00	9,000.00 -		87,000.00
Atlantic and Danville Railroad			105,833.34	105,833.34
Total rents A	785,933.33	111,000.00	493, 829. 54	1, 390, 762.87

# RENTALS PAID-Continued.

# B. RENTS PAID FOR LEASE OF TRACKS, YARDS AND TERMINALS.

Situation of Property.	Name of Company or Party Owning Property.	Amount.
RACKS-		
Augusta, Ga	North Augusta Land Co	\$600.00
Tecumseh, Ala	Tecumseh Iron Co	288.00
Clifton and Converse, S. C	Clifton Manufacturing Co	6,000.00
Atlanta, Ga	Central of Georgia Rwy	7,871.00
Chattanooga to Stevenson, Ala	N. C. and St. L. Rwy Co	60,000.00
Dalton, Ga	N. C. and St. L. Rwy. Co	3,000.00
Atlanta, Ga	N. C. and St. L, Rwy. Co	22, 515.00
Louisville, Ky	Illinois Central R. R	136.74
Peter's Spur, Ala	Climax Coal Co	52.00
Atlanta, Ga	Georgia R. R	9,600.00
Louisville, Ky	Ky. and Ind. Bridge Co	446.4
Louisville, Ky	Louisville Bridge Co	2, 0
Sanford, N C	Wilmington and Weldon R. R	270.9
Louisville, Ky	Louisville Terminal R. R	450.0
Sheffield, Ala	Lady Ensley C. I. and R. R. Co	35.0
Selma, Ala	Selma Street and Sub. R. R	12.0
Alexandria, Va., to Long Bridge	P. W. and B. R. R	6, 249. 9
Alexandria, Va , to Washington, D C.— Express.	P. W. and B R. R.	3, 363.6
Alexandria, Va., to Washington, D. C Passengers and milk.	Pennsylvania R. R	53,330.1
Alexandria, Va., to Washington, D C Mail.	Pennsylvania R, R	1, 143. 1
York, Ala , to Meridian, Miss	A.G.S.R R Co	5,408.8
Mobile Junction to Birmingham, Ala	A. G. S. R. R. Co	3,499.9
Mobile Junction to Birmingham, Ala.— Passengers.	A. G. S. R. R. Co	248.4
Woodlawn Junction to Birmingham, Ala-	A. G. S R. R. Co	600,0
Middlesboro, Ky	L. and N. R. R.	91.7
Louisviile, Ky	L. and N. R. R.	8.0
Cumberland Gap Tunnel	L. and N. R. R	6,974.1
Shelby to Lawndale, N. C	S. C. and G. Ext. R. R.	779-7
Macon, Ga	Macon, Dublin and Savannah R. R	60.0
Alexandria, Va	Estate of Thos. W. Swann	399•9
Lynchburg, Va	C. M. Blackford	375.0
Lynchburg, Va	W. E, Peter	600.0
Winona, Miss	W. H. Holmes	15.

# RENTALS PAID-Continued.

Situation of Property.	Name of Company or Party Owning Property.	Amount.
'RACKS-		
Webb, Miss	Smith & Murphy	\$6.00
Mobile, Ala	City of Mobile	50.00
Augusta, Ga	City of Augusta	2, 222.16
Total		196, 704.84
Louisville, Ky	Illinois Central R. R	3, 445. 93
Fort Valley, Ga	Central of Georgia Rwy	700.00
Griffin, Ga	Central of Georgia Rwy	375.00
Columbus, Ga	Central of Georgia Rwy	406.03
Georgetown, Ky	C. N. O and T. P. Rwy	361.00
York, Ala	A. G. S. R. R	. 1.19
Meridian, Ala	A. G. S. R. R.	9.02
Florence, Ala	Louisville and Nashville R. R	247.06
Anniston, Ala	Louisville and Nashville R. R	1,350.00
Mobile, Ala	Louisville and Nashville R. R	900.00
Middlesboro, Ky	Louisville and Nashville R. R	. 50.00
Columbus and Griffin, Ga	Georgia Mid. and Ter. Co	2,083.40
Louisville, Ky	Ky. and Ind. Bridge Co	10,844.56
Louisville, Ky	Louisville Terminal R. R	450.00
Mobile, Ala	P. D. Barker	500.00
Atlanta, Ga	Ga. R. R., C. of Ga. Rwy., W. and A. Rd	2, 500. 00
Sumter, S. C	Sumter Compress Co	. 82.02
Jessup, Ga	Plant System	20.44
Brunswick, Ga	Plant System	299.88
Sumter, S. C	Atlantic Coast Line	. 685.00
Savannah, Ga	S. F. and W. R. R.	1,677.42
Tota1		27,088.00
Grand total B		223, 792.84

# BONDS OWNED.

A. RAILWAY BONDS.

Name.	Par Value.	Rate. Per Cent.	Interest Received.	Valuation.
· I.			1	
Ala, Cent, R. R. income bonds and scrip	\$1,355,275.00			
Danville and Western Rwy	1,051,000.00	5		
Elberton Air-Line R. R	150,000,00	7		
High Point, R., A. and Southern R. R.	402,000.00	6		
North Carolina Midland R. R	801,000.00	6		
Piedmont R. R	500,000.00	6		
Piedmont R. R	500,000.00	6		
Southern Rwy. Co. in Kentucky	3,000,000.00	5		·
Southern Rwy. Co. in Mississippi	200,000.00	5		
Western North Carolina R.R	1, 325, 000.00	6		
Washington, Ohio and Western R. R	221,000.00	4		
Yadkin R.R	615,000.00	6		
Blue Ridge R. R	496,000.00	7		
Franklin and Pittsylvania R.R	74,500.00	5		
Hartwell Rwy	20,000.00	5	\$1.000.00	
Lawrenceville Branch R. R	30,000.00	7		
United States Government bonds, 3 per cent	170,000.00	3	5,100.00	
Chester and Lenoir R. R	12,000.00	7	840.00	
So. Rwy. Co., Memphis Division, second mortgage	1,500,000.00	5		
Northern Alabama Rwy., prior lien	307,000.00	5	)	
Northern Alabama Rwy., general lien	982,000.00	5	16,706.67	
Carolina Midland Rwy., first mortgage	498,000.00	6		
Carolina Midland Rwy., first mortgage	373,000.00	4		
Blackville, Alston and Newberry Rwy	140, 500.00	6		
Memphis and Charleston R. R	900,000.00	5		
Total	15,623,275.00		23,646.67	\$10, 307, 524. 41
11.				
Miscellaneous securities in treasury unpledged	786, 100.00		6, 750.00	458, 311. 26
III.				
So. Rwy. Co. consolidated mortgage 5 per cent				
bonds in treasury	1,276,000.00	5		
Total	1,276,000.00			1,276,000.00
Total I, II and III	17,685,375.00		30, 396. 67	12,041,835.67

# BONDS OWNED-Continued.

B. OTHER BONDS.

Name.	Par Value.	Rate. Per Cent.	Interest Received,	Valuation.
I. Sheffield Machine Works II.	\$100,000.00	6		
Miscellaneous securities in treasury unpledged	510, 866. 66		\$5, 550.00	\$349, 584. 57
Total I and II	610, 866, 66		5, 550. 00	349, 584. 57
Grand total	18, 296, 241. 66		35, 946. 67	12, 391, 420. 24

JUNE 3	JUNE 30, 1899.		JUNE 30, 1900.	o, 1900.	JUNE 30, 1900.	i, 1900.
Item.	Total.	ASSETS.	Item	Total.	Increase.	Decrease.
	\$252,877,040.02 Cost of road	Cost of road		\$253, 832, 997. 02	\$955, 957, 00	
	12, 507. 307. 95	Cost of equipment		12, 654, 736. 18	147,428.23	
	14, 740, 600. 19	Stocks owned		12, 987, 256.59		\$1, 753, 343.60
	9, 812, 638.95	9, 812, 638, 95 Bonds owned		12,391,420.24	2,578,781.29	
	20,473,934.38	20,473,934.38 Cost of road-leasehold estate		24, 507, 409, 69	4,033,475.31	
	1,086,179.86	1,086,179.86 Equipment–leased and controlled lines		1, 423, 644.21	337,464.35	
	3, 640.00	3, 640.00 Equipment-other lines		3, 640. 00		
	5,496,918.89	5,496,918.89 Cash and current assets		6, 156, 541. 00	659, 622. 11	
		OTHER ASSETS.				
\$1,193,872.73		Material and supplies	\$2, 202, 221.06			
130, 514.81		Sinking fund	109, 706. 63			
3, 515.86	1, 327, 903. 40	Sundries	8, 609. 06	2, 320, 536.75	992, 633, 35	
	179, 190.79	179, 190.79 Bills receivable—deferred but secured		136, 235. 35		42,955-44
•		Southern Railway trust equipment		I, 675, 996. 29	1, 675, 996.29	
		Insurance fund in hand of trustee		160, 185. 13	160, 185. 13	
		Sundry accounts		108, 688. 85	108, 688. 85	
	318, 505, 354. 43	Grand total		328, 359, 287.30	9,853,932.87	
		LIABILITIES.				
	180, 000, 000. 00	I80, 000, 000. 00 Capital stock		180, 000, 000. 00		
	107, 122, 291.63	Funded debt		109, 696, 752. 93	2,574,461.30	
	4, 408, 490. 78	4, 408, 490. 78 Current liabilities		5, 738, 279.97	1, 329, 789. 19	
	58,000.00	58,000,00 Real estate mortgages				58, 000. 00

COMPARATIVE GENERAL BALANCE SHEET.

141

SOUTHERN RAILWAY COMPANY.

-	
· 🖌	
w.	
P	
<b>d</b>	
- 15	
- 12	
~	
0	
C	
-	
AL BALANCE SHEET-Co	
F	
H	
63	
H	
0	
6-3	
-	
C	
-	
24	
-	
•	
-	
-	
~	
- 7	
-	
-	
- 3	
PH I	
6-1	
H	
NERAI	
E	
a bar	
Ċ	
63	
-	
D	
5	
-	
H	
-	
-	
20	
-	
~	
IN	
OMPARATIV	
IMO:	
COME	

JUNE 30, 1900.	Decrease.	\$11,005.11		169, 296. 05							
JUNE	Increase	\$586,460.25	\$62, 263.59		3,640.00	4, 444, 200. 00	30, 381.97	300, 000, 00	207,000.00	1, 144, 137.98	9,853,932.87
JUNE 30, 1900.	Total.	\$586,460.25	350, 085. 26	1,361,576.37	3,640.00	25, 952, 200. 00	52, 590. 66	900, 000. 00	207,000.00	3,510,701.86	328, 359, 287, 30
JUNE	Item.										
	ASSBTS.	Accrued interest on funded debt and accrued rentals not yet	287,821.67 Taxes accrued—not due	1,530,872.42 Reserve accounts	3, 640. 00 Equipment-sundry roads	21,508,000.00 Outstanding securities of leasehold estate	22, 208.69 Sundry accounts	600, 000. 00 Reserve for dividends	Unpaid balance purchase price of N. E. R. of Georgia	2, 366, 563.88 Profit and loss	3 Crand total 328, 359, 287, 30
JUNE 30, 1899.	Total.	\$597,465.36	287, 821.67	1,530,872.42		21, 508, 000.00		600,000.00		2, 366, 563.88	318, 505, 354-43
JUNE 3	Item.					•					

142

#### EMPLOYEES AND SALARIES-North Carolina.

OWNED AND LEASED LINES.

Class.	Number.	Total Number of Days Worked.	Total Yearly Compensation.	Average Daily Compen- sation.
Other officers	60	21,408	\$63, 509. 28	<b>\$2.</b> 97
Station agents	165	59,652	79,071.72	1.33
Other station men	555	186, 972	175, 065. 68	• 93
Enginemen	154	51,960	214, 1 18.76	4.12
Firemen	157	51,852	123,659.88	2.38
Conductors	119	35, 700	123,674.88	3.46
Other trainmen	369	121, 512	157, 742.52	1.29
Machinists	72	22,908	58, 405. 68	2.55
Carpenters	207	67,212	93, 338.32	1.39
Other shopmen	230	73, 884	132, 003. 36	1.79
Section foremen	176	61, 536	78,401.40	1.27
Other trackmen	935	288,685	218,434.64	• 77
Switchmen, flagmen and watchmen	144	50, 292	72,990 48	1.45
Telegraph operators and dispatchers	139	49, 224	83, 105.40	1.69
All other employees and laborers	261	91,910	89, 022. 96	• 97
Total (including "General Officers") N. C	3,743	1, 234, 707	1,762,544.96	1.43
Total (excluding "General Officers") N.C	3, 743	1, 234, 707	1, 762, 544.96	1.43
DISTRIBUTION OF ABOVE-				•
General administration	60	21,408	63, 509. 28	2.97
Maintenance of way and structures	1,256	397,393	352,882.56	.89
Maintenance of equipment	402	130,344	242, 384. 04	1.86
Conducting transportation	2,025	685, 562	1, 103, 759. 08	1,61
Total (including "General Officers") N. C	3,743	1, 234, 707	1, 762, 544.96	1.43
Total (excluding "General Officers") N. C	3,743	1, 234, 707	1, 762, 544.96	1.43
Total (including "General officers") entire line	22, 942	7,408,574	11,703,684.22	1.58

# TRAFFIC AND MILEAGE STATISTICS-North Carolina.

OWNED AND LEASED.

Item.	Column for Number Passengers, Tonnage,Car Mileage, Number of Cars, etc.	Columns and	for Re Rates	
PASSENGER TRAFFIC-		Dollars.	Cents	Mills.
Number of passengers carried earning revenue	784,722			
Number of passengers carried one mile	27, 900, 713			
Number of passengers carried one mile per mile of road	39, 247			
Average distance carried—miles	35.57			
Total passenger revenue		665, 488	71	
Average amount received from each passenger			84	806
Average receipts per passenger per mile			02	385
Total passenger earnings		837,096	77	
Passenger earnings per mile of road		I, 177	52	
Passenger earnings per train mile			97	065
FREIGHT TRAFFIC-	Sand and	Sur and Sur		
Number of tons carried of freight earning revenue	2,556,338			
Number of tons carried one mile	266, 474, 190			
Number of tons carried one mile per mile of road	374,841			
Average distance haul of one ton-miles	104.24			
Total freight revenue		2, 302, 503	52	
Average amount received for each ton of freight			90	070
Average receipts per ton per mile				864
Total freight earnings		2, 302, 503	52	
Freight earnings per mile of road		3, 238	86	
Freight earnings per train mile		I	61	319
TOTAL TRAFFIC-	- Service Correspondence	all manager	ANT IN	
Gross earnings from operation		3, 148, 726	64	
Gross earnings from operation per mile of road		4, 429	21	
Gross earnings from operation per train mile		I	37	512
Operating expenses		1,934,695	57	
Operating expenses per mile of road		2, 721	47	
Operating expenses per train mile			84	495
CAR MILEAGE, ETC				
Mileage of passenger cars	3, 864, 137			
Average number of passenger cars in train	4.48			
Average number of passengers in train	32			
Mileage of loaded freight cars—north or east	14, 598, 345			
Mileage of loaded freight cars—south or west	7,942,304			

#### TRAFFIC AND MILEAGE STATISTICS-Continued.

OWNED LINES.

Item	Column for Number Passengers, Tonnage,Car Mileage, Number of Cars, etc.	Columns and	for Re Rates,	
Car Mileage, Etc Continued		Dollars.	Cents	Mills.
Mileage of empty freight cars—north or east	821, 328			
Mileage of empty freight cars-south or west	7,806,597			
Average number of freight cars in train	21.83			
Average number of loaded cars in train	15.79	<u> </u>		
Average number of empty cars in train	6.04			
Average number of tons of freight in train	186. 70			
Average number of tons of freight in each loaded car	11.83			
Average mileage operated during year	. 710.90			
TRAIN MILEAGE-				
Mileage of revenue passenger trains	819,594			
Mileage of revenue mixed trains	171, 271			
Mileage of revenue freight trains	1, 298, 845			
Total revenue train mileage	2, 289, 710			
Mileage of non-revenue trains	644,878			

Item.	Column for Number Passengers, Tonnage, Car Mileage Number of Cars, etc	Continuits	for Re Rates	
Passenger Traffic-	233422	Dollars.	Cents	Mtlls.
Number of passengers carried earning revenue	6, 691, 958			
Number of passengers carried one mile	329, 394, 119			
Number of passengers carried one mile per mile of road	52, 234			20545
Average distance carried—miles	49.22			
Total passenger revenue		7, 737, 454	11	
Average amount received from each passenger		I	15	623
Average receipts per passenger per mile			02	349
Total passenger earnings		9, 895, 510	22	
Passenger earnings per mile of road			19	
Passenger earnings per train mile		I	01	107
FREIGHT TRAFFIC-	a start and	in James		Carlos Carlos
Number of tons carried of freight earning revenue	13, 590, 353			-
Number of tons carried oue mile				
Number of tons carried one mile per mile of road				
Average distance haul of one ton				
Total freight revenue		21,006,730	33	
Average amount received for each ton of freight		τ	54	571
Average receipts per ton per mile				916
Total freight earnings		21,006,730	33	9
Freight earnings per mile of road			17	
Freight earnings per train mile		I	61	714
Total Traffic—				
Gross earnings from operation		31, 166, 282	28	
Gross earnings from operation per mile of road		4,942	23	
Gross earnings from operation per train mile	and the second	47.54-	36	831
Operating expenses		20,749,068	40	031
Operating expenses		3, 290	31	
Operating expenses per train mile		3, 290	91	096
Income from operation		10,417,213	89	090
Income from operation per mile of road		1,651	92	
		1,051	92	
CAR MILEAGE, ETC	17 002 782			
Mileage of passenger cars	47,992,783			
Average number of passenger cars in train	4.90	•		
Average number of passengers in train	34			
Mileage of loaded freight cars-north or east	97, 782, 905			

# TRAFFIC AND MILEAGE STATISTICS .- Entire Line.

#### TRAFFIC AND MILEAGE STATISTICS. -Entire Line-Continued.

Item.	Column for Number Passengers, Tonnage, Car Mileage, Number of Cars. etc.	Columns and	for Re Rates	
CAR MILEAGE, ETCContinned.		Dollars.	Cents	Mills.
Mileage of loaded freight cars-south or west	82,484,963			
Mileage of empty freight cars—north or east	26, 850, 387			
Mileage of empty freight cars—south or west	43, 773, 808			
Average number of freight cars in traiu	19.32			
Average number of loaded cars in train	13.88			
Average number of empty cars in train	5.44			
Average number of tons of freight in train	176.61			
Average number of tons of freight in each loaded car	12.73			
Average mileage operated during year	6, 306. 12			
TRAIN MILEAGE-				
Mileage of revenue passenger trains	9, 373, 578			
Mileage of revenue mixed trains	1,654,260			
Mileage of revenue freight trains	11,749,301			
Total revenue train mileage	22, 777, 139			
Mileage of non-revenue trains	7,323,338			

# FREIGHT TRAFFIC MOVEMENT-North Carolina.

ALL LINES-NORTH CAROLINA.

Commodity.	Freight Originating on this Road.	Freight Re- ceived from Connecting Roads and Other Carriers.	Tota Freight To	
PRODUCTS OF AGRICULTURE-	Whole Tons.	Whole Tons.	Whole Tons.	Per Cent.
Grain			84, 283	2.73
Flour			97, 159	3.14
Other mill products			37,428	1.21
Нау			14, 769	.48
Tobacco-leaf			40,906	1. 32
Cotton			129,037	4.17
Fruit and vegetables			48,743	1.58
Melons			31, 290	1.01
Cotton-seed			16, 592	• 54
Cotton-seed meal, cake, hulls and oil		l	51,007	1.65

Commodity	Freight Originating on this Road.	Freight Re- ceived from Connecting Roads and Other Carriers,	Tota Freight To	1 onnag <b>e.</b>
PRODUCTS OF ANIMALS-	Whole Tons.	Whole Tons.	Whole Tons.	Per Cent.
Live stock			19,656	.64
Dressed meats			3,169	.10
Other packing-house products			25, 752	.83
Poultry, game and fish			3,005	. 10
Wool			2, 337	.08
Hides and leather			11, 203	. 36
PRODUCTS OF MINES-	mentione strate		a consequences	
Anthracite coal			10, 573	• 34
Bituminous coal			532, 052	17.20
Coke			17,238	.56
Ores			53, 366	1.73
Stone, sand and other like articles			80,640	2.61
Barytes, kaolin and talc			31, 529	1.02
Marble			10, 043	. 32
PRODUCTS OF FOREST-				
Lumber and logs			584, 648	18.90
Charcoal			431	.01
Shingles, staves and headings			22,503	.72
MANUFACTURES-				
Petroleum and other oils			11,848	. 38
Sugar and molasses			23, 116	• 75
Naval stores			5, 361	.17
Iron, pig and bloom			128, 564	4. 16
Iron and steel rails			14,012	• 45
Other castings and machinery			51,087	1.65
Bar and sheet metal			48, 862	1.58
Cement, brick and lime			70,204	2. 27
Agricultural implements			6, 556	21
Wagons, carriages, tools, etc			8, 120	. 26
Wines, liquors and beers			11, 549	• 37
Household goods and furniture			22, 768	•74
Manufactured tobacco			25, 389	.82
Fertilizer			151,537	4.90

# FREIGHT TRAFFIC MOVEMENT-Continued.

ALL LINES-NORTH CAROLINA.

#### FREIGHT TRAFFIC MOVEMENT-Continued.

ALL LINES-NORTH CAROLINA.

Commodity.	Freight Originating on this Road.	Freight Re- ceived from Connecting Roads and Other Carriers.	Tota Freight To	
MerChandise-	Whole Tons.	Whole Tons.	Whole Tons.	Per Cent.
Merchandise			284, 139	9.18
Cotton factory products			146, 782	4.74
Cotton bagging and ties			6, 143	. 20
MISCELLANEOUS-				
Other commodities not mentioned above			118, 124	3.82
Total tonnage—North Carolina			3,093,520	100.00
Total tonnage—entire line			13, 590, 353	100.00

	LINE REP	LINE REPRESENTED	T ine of	Tine	Line	Line		Naw Tine	RAILS.	LS.
STATE OF TEPPITODY	TI IU IU IU	THE STOCK	Proprie-	Operated	Operated	Operated	Total	Construct-		
	Main Line.	Main Line, and Spurs.	tary Com- panies.	Under Lease.	Contract, Etc.	Trackage Rights.	Operated.	ed During Year.	Iron.	Steel.
District of Columbia		. 22				2.05	2.27			.22
	416.54	191.12		316.85		39.85	964.36		35.85	888.66
North Carolina	239.60	350.62	339-74	293.48		120.65	1,344.12	4.62	36.09	1, 187.35
South Carolina	322.20	45.06	194.78	395.27		71.15	I, 028. 38	60.74	3. 16	954-07
	478.80	177.63	50.60	280.85	9.85	23.38	1,021.06		9.77	16.780
	610.45	195.65		148.55		42.00	390,65		12.41	942.24
					272.97	18.80	291.77		25.39	247.58
	380.00	176.37	69, 32			21.50	647. I9		22.28	603.4I
Kentucky			123.20			12.11	135.31			123.20
Total mileage operated	2,447.59	1,136.67	777.56	I,435.00	282.77	351.52	6,431.11	65.36	144.95	5,934.64

MILEAGE OF LINE OPERATED BY STATES-Single Track.

N. C. CORPORATION COMMISSION.

	LINES REPRESENTED BY CAPITAL STOCK.	SENTED BY			RAILS.	LS.
			Total	New Line		
STATE OR TERRITORY.	Main Line.	Branches and Spurs.	Mureage Owned,	During Year.	Iron.	Steel.
District of Columbia		. 22	. 22			.22
Virginia	416.54	200.52	617.06		6.93	610.13
North Carolina	239.60	350.62	590.22	4.62	34.39	555.83
South Carolina	322.20	45.06	367.26	60.74		367.26
Georgia	478.80	. 177.63	656.43		.39	656.04
Alabama	610.45	195.65	806.10		12.41	793.69
Mississippi						
Tennuessee	380.00	176.37	556.37		20.54	535-83
Total mileage owned	2,447.59	1,146.07	3, 593. 66	65.36	74.66	3,519.00

MILEAGE OF LINE OWNED BY STATES.--Single Track.

151

# Southern Railway-Continued.

#### LINES CONTROLLED AND OPERATED BY LEASE OR OTHERWISE IN NORTH CAROLINA.

Atlantic and Yadkin Valley Railway Company	166.22
Atlanta and Charlotte Air-Line Railway Company	43. 16
Asheville and Spartanburg Railroad Company	41.90
High Point, Randleman, Ashboro and Southern Railroad Company	26.80
North Carolina Railroad	223.55
North Carolina Midland Railroad Company	53.62
State University Railroad Company	10. 20
Yadkin Railroad Company	41.00
Total	606.45

# Atlanta and Charlotte Air-Line Railway Company.

#### PROPERTY OPERATED-North Carolina.

Atlanta and Charlotte Air-Line Railway Company, from Air-Line Junction, Charlotte, N. C., to State Line, South Carolina (miles)	42.95
	and the second sec

#### PROPERTY OPERATED-Entire Line.

Atlanta and Charlotte Air-Line Railway Company, Air-Line Junction, Charlotte, N. C., to Atlanta, Ga. (miles)	268.17
Georgia Railroad Company, entrance to Union Depot, Atlanta, Ga. (miles)	.83
Total	269.00

# ATLANTA AND CHARLOTTE AIR-LINE RAILWAY COMPANY. 153

Name of Directors.	Post-office Address.	Date of Expiration of Term.
Chas. S. Fairchild	46 Wall St., New York, N. Y	March 1, 1901.
B. R. McAlpine	Dakota Apartment House, 72d St. and Central Park, W. N. Y.	March 1, 1901.
Skipwith Wilmer	207 North Calvert St., Baltimore, Md	March 1, 1901.
Edward Kelly	Temple Court, N. Y	March 1, 1901.
Michael Jenkins	Baltimore, Md	March 1, 1901.
John A. Middleton	21 Cortlandt St., N. Y	March 1, 1901.
George T. Canfield	48 Wall St., N. Y	March 1, 1901.
Ebenezer S. Mason	48 Wall St., N. Y	March 1, 1901.
Hiram W. Sibley	21 Exchange St., Rochester, N. Y	March 1, 1901.
Joseph Bryan	Richmond, Va	March 1, 1901.
Frederick Cromwell	32 Nassau St., N. Y	March 1, 1901.
Henry Evans	46 Cedar St., N Y	March 1, 1901.

#### DIRECTORS.

#### OFFICERS.

Title.	Name.	Location of Office.
President	Charles S. Fairchild	New York.
Secretary	W. N. Wilmer	New York.
Treasurer	George Sherman	New York.
Division Superintendent	W. B. Ryder	Charlotte, N. C.

#### CAPITAL STOCK.

Capital Stock-common-number of shares authorized	17,000
Par value of shares	\$100.00
Total par value authorized	1, 700, 000. 00
Total amount issued and outstanding	1,700,000.00
Dividend of 6 per cent declared on	102, 000. 00

Manner of payment for capital stock : Issued for reorganization, common, 17,000 shares.

# RECAPITULATION.

#### FOR MILEAGE OWNED.

Account.	Total Amount Outstanding.	Apportion- ment to Railroads.	AMOUNT PER	MILE OF LINE.
Capital stock Bonds Total	\$1,700,000 5,500,000 7,200,000	A11 A11	268. 17 268. 17	\$6, 339 20,510 26, 849

# COST OF ROAD, EQUIPMENT AND PERMANENT IMPROVEMENTS.

Item.	Total Cost to June 30, 1899.	Total Cost to June 30, 1900.	Cost Per Mile.
Total cost construction, equipment, etc	\$7, 200, 000	\$7, 200, 000	\$26,848.63

# INCOME ACCOUNT.

Income from lease of road		\$464, 750
Total income		464.750
DEDUCTIONS FROM INCOME-		
Salaries and maintenance of organization	\$4,000	
Interest on funded debt accrued	358,750	
Total deductions from income		362,750
Net income		102,000
Dividends, 6 per cent, common stock		102,000

,

BT
PA
E
A
-
8
ΞÌ.
A
2
P
Gu

MORTGAGE BONDS, MISCELLANEOUS OBLIGATIONS, AND INCOME BONDS.

	TII	TIME						INI	INTEREST.	
CLASS OF BOND OR OBLIGATION.	Date of Issue.	Due. When	Amount of Authorized Issue.	Amount Issued	Amount Outstand- ing.	Cash Realized on Amount Issued.	Rate. Per Cent.	When Payable.	Amount Accrued During Year.	Amount Paid During Year.
First preferred mortgage extended	1897	7001	\$500,000	\$500,000	\$500,000	No record	4	4 April & Oct.	\$20,000	\$20,000
First mortgage	1877	7001	4, 250, 000	4, 250, 000	4,250,000	do	7	Jan. & July.	297,500	297, 500
Total			4, 750, 000	4,750,000	4,750,000	op			317,500	317,500
Income mortgage, extended 1880	1880	7001	750,000	750, 000	750, 000	op		4 April & Oct.	41, 250	41, 250
Total-		L								
Mortgage bonds			4, 750, 000	4, 750, 000	4,750,000				317, 500	317,500
. Income bonds			750.000	750, 000	750,000				41, 250	41, 250
Grand total			5,500,000	5, 500, 000	5, 500,000				358, 750	358, 750
The income mortgage bonds fell due April 1, 1900. The bonds were extended at 4 per cent from April 1, 1900, to January 1, 1907. The above amount includes interest at the rate of 6 per cent to April 1, 1900, and 4 per cent from April 1 to June 30, 1900.	pril 1, April 1,	Igoo, a	The bonds we nd 4 per cent	re extended a from April 1	it 4 per cent to June 30, 19	from April 1, 20.	1900, to	January 1, 190	o7. The abc	ve amount
		24	RECAPITULATION OF FUNDED DEBT	TION OF FU	JNDED DEF	IT.				

Amount Paid During Year. \$317,500 41, 250 358, 750 INTEREST. Amount Accrued During Year. 41,250 358, 750 \$317,500 750,000 Amount Outstanding. \$4, 750,000 5, 500,000 5, 500,000 \$4,750,000 750,000 Amount Issued CLASS OF DEBT. Mortgage bonds\_ Income bonds. Total\_\_\_

# ATLANTA AND CHARLOTTE AIR-LINE RAILWAY COMPANY. 155

Item.	Total Receipts.	Deductions, Account of Repayments, etc.	Actual Earnings.
PASSENGER-			
Passenger revenue	\$111,985.45		
Less repayments—		1 1 1 1 1 1 1 1 1 1 1 1 1 1 1 1 1 1 1	
Tickets redeemed			
Excess fares refunded		\$541.46	
Other repayments			
Total deductions		541.46	
Total passenger revenue			\$111, 443.9
Mail			40, 494.8
Express			9, 053, 1
Extra baggage and storage			1,452.1
Other items			939.8
Total passenger earnings			163, 384.0
REIGHT-			
Freight revenue	260,432.32		
Less repayments—			
Overcharge to shippers		3, 481. 17	
Other repayments		3,401.17	
Total deductions		3,481.17	
Total freight revenue			256,951.
Total freight earnings			256,951.
Total passenger and freight earnings			420, 335.
THER EARNINGS FROM OPERATION-			
Switching charges-balance			923.9
Car mileage-balance			142.
Rents not otherwise provided for			166.0
Other sources			228.1
Total other earnings			· 1,460.8
Total gross earnings from operation-N.C			421, 796.0
Total gross earnings from operation—entire line			2, 495, 816. ;

# EARNINGS FROM OPERATION-North Carolina.

OPERATING	EXPENSES	-Entire Line.
-----------	----------	---------------

Item.	Amount.
RECAPITULATION OF EXPENSES-	
Maintenance of way and structures	\$342,999,48
Maintenance of equipment	330, 364. 05
Conducting transportation	
General expenses	74, 377. 20
Grand total	1, 626, 458, 10
Percentage of expenses to earnings—entire line	65. 17
OPERATING EXPENSES-NORTH CAROLINA-	
Maintenance of way and structures	
Maintenance of equipment	
Conducting transportation	139, 230. 91
General expenses	
Taxes (including war revenue)	
Total	294, 543, 06
Percentage of expenses to earnings – North Carolina	69.83

# RENTALS PAID.

#### B. RENTS PAID FOR LEASE OF TRACKS, VARDS, AND TERMINALS.

Designation of Property.	Situation of Property Leased.	Name of Company Own- ing Property Leased.	Item.	Tota1
TRACKS-	Atlanta, Ga	Central of Georgia Rwy	\$1,656.74	
	Atlanta, Ga	Georgia R. R	9, <b>6</b> 00.00	
	Clifton and Converse, S.C.	Clifton Mfg. Co	6,000.00	
and the states	Lawndale, N. C	S C and Ga Extn R. R.	779.70	
Tota1			a new parts	\$18,036.44
TERMINALS-	Atlanta, Ga	N. C. and St. L. Rwy	7,650.00	
Total				7,650.00
Grand total rents B				25, 686. 44

Item.	Column for Number Passengers, Tonnege, Car Mileage, Number of Cars, etc.	Columns for Revenue and Rates.		
Passenger Traffic—		Dollars.	Cents	Mills.
Number of passengers carried earning revenue	149,969			
Number of passengers carried one mile	4, 573, 321			
Number of passengers carried one mile per mile of road	105,962			
Average distance carried	30.50			
Total passenger revenue		111, 443	- 99	
Average amount received from each passenger			74	311
Average receipts per passenger per mile			02	436
Total passenger earnings		163,384	04	
Passenger earnings per mile of road		3,785	54	
Passenger earnings per train mile		I	73	923
FREIGHT TRAFFIC—				
Number of tons carried of freight earning revenue	675, 237			
Number of tons carried one mile	26,550,521			
Number of tons carried one mile per mile of road	615, 165			
Average distance haul of one ton	39.32			
Total freight revenue		256, 951	15	
Average amount received for each ton of freight			38	054
Average receipts per ton per mile			00	967
Total freight earnings		256,951	15	
Freight earnings per mile of road		5,953	45	
Freight earnings per train mile		I	99	488
TOTAL TRAFFIC-				
Gross earnings from operation		421, 796	03	
Gross earnings from operation per mile of road		9,772	84	
Gross earnings from operation per train mile		I	89	362
Operating expenses		286,177	94	
Operating expenses per mile of road		6,630	62	
Operating expenses per train mile		I	28	477
CAR MILEAGE, ETC-				
Mileage of passenger cars	641, 034			
Average number of passenger cars in train	6.82			
Average number of passengers in train	49			
Mileage of loaded freight cars-north or east				
Mileage of loaded freight cars—south or west				
Mileage of empty freight cars-north or east	118,967			

TRAFFIC AND MILEAGE STATISTICS .- North Carolina.

Item.	Column for Number Passengers, Tonnage.Car Mileage, Number of Cars, etc.	Columns for Revenue and Rates,		
CAR MILEAGE, ETCContinued.		Dollars.	Cents	Mills.
Mileage of empty freight cars-south or west	359,803			
Average number of freight cars in train	22. 18			
Average number of loaded cars in train	18.46			
Average number of empty cars in train	3.72			
Average number of tons of freight in train	206. 13			
· Average number of tons of freight in each loaded car	11.17			
Average mileage operated during year	43.16			
TRAIN MILEAGE-				
Mileage of revenue passenger trains	93, 940			
Mileage of revenue freight trains	128,805			
Total revenue train mileage	222,745			
Mileage of non-revenue trains	66, 491			

TRAFFIC AND MILEAGE STATISTICS-Continued.

	LINE REP BY CAPITA	RESENTED	Line Operated	Line Operated	Total	RAILS.	
STATE.	Main Line.	Branches and Spurs.	Ünder Leas <b>e</b> .	Ünder Trackage Rights.	Mileage Owned.	Iron.	Steel,
North Carolina	43.16				43.16	1	43. 16
South Carolina	124.90				124.90		124.90
Georgia	100.11				100.11		100.11
Total mileage owned (sin- gle track)	268.17				268.17		268.17

# MILEAGE.

# MILEAGE OF LINE OWNED BY STATES (SINGLE TRACK).

# Asheville and Spartanburg Railroad Company.

Name of Director.	Post-office Address.	Date of Expiration of Term.
A. B. Andrews	Raleigh, N. C	]
Charles McNamee	Asheville, N.C	and in these websets
P. H. Haines	Winston, N. C	
J. H. McAden	Charlotte, N. C	
G. A. Mebane	Greensboro, N. C	are appointed.
Frank Coxe	Asheville, N.C	- Constanting
E. P. McKissick	Asheville, N.C	

#### DIRECTORS.

#### PROPERTY OPERATED-Entire Line.

Asheville and Spartanburg Railroad from Biltmore. N. C., to Alston, S. C., 133 90 miles. 41.90 miles in North Carolina.

#### CAPITAL STOCK.

Capital stock—common—number of shares authorized	10, 500
Par value of shares	\$100.00
Total par value authorized	1, 050, 000. 00
Total amount issued and outstanding	1,050,000.00

#### CURRENT ASSETS AND LIABILITIES.

Total cash and current assets	\$404, 831. 36
Liabilities—Audited vouchers and accounts	13.10

#### RECAPITULATION.

#### FOR MILEAGE OWNED.

Total		APPORTIONMENT.		AMOUNT PER MILE OF LINE.		
ACCOUNT.	Amount Outstand ing.	To Railroads. To Other Properties.		Miles.	Amount.	
Capital stock	\$1,050,000	A11	None	133.90	\$7,842	
Bonds	τ, 000,000	A11	None	133. 50	7,469	
Total	2,050,000			133.90	15, 311	

COST OF ROAD, EQ	UIPMENT AND P	ERMANENII	MINOVEMEN	10.
Item.	Expenditures During Year Not Included in Oper- ating Expenses, Charged to Construction or Equipment.	Total Cost to June 30, 1899.	Total Cost to June 30, 1900	Cost Per Mile.
Grand total cost construction, equipment, etc	\$6,427.40	\$1,790,017.30	\$1, 796, 444.70	\$13, 416. 32

# COST OF BOAD FOURPMENT AND PERMANENT IMPROVEMENTS.

# INCOME ACCOUNT.

Gross earnings from operation	\$656, 580. 72 -	
Less operating expenses	482,865.73 -	
Income from operation		\$173, 714.99
Total income		173.714.99
DEDUCTIONS FROM INCOME-		
Interest on funded debt accrued	40,000.00	
Taxes	17, 580. 65	
Total deductions from income		57, 580. 65
Net income		116, 134. 34
Surplus from operations of year ending June 30, 1900		116, 134. 34
Surplus on Jnne 30, 1899, [from "General Balance Sheet," 1899 Report.]		15, 128.62
Surplus on June 30, 1900, [for entry on "General Balance Sheet"]		131, 262.96

MILEAG.	Е.
---------	----

#### C. MILEAGE OF LINE OWNED BY STATES.

STATE OR TERRITORY.	LINE REPRESENTED BY CAPITAL STOCK.		Total Mileage	RAILS.	
STATE OR TERRITORY.	Main Line.	Branches and Spurs.	Owned.	Iron.	Steel.
North Carolina	41.90		41.90		41.90
South Carolina	92,00		92.00		92.00
Total mileage owned (single track)	133.90		133.90		133.90

G

Item.	Total Receipts.	Deductions, Account of Repayments, etc.	Actual Earnings.
Passenger-			
Passenger revenue	\$61,117.14		
Less repayments—	U.S.		
Tickets redeemed]	and the second second	and the second	
Excess fares refunded		\$323.44	
Other repayments	2		
Total deductions		323.44	
Total passenger revenue			\$60, 793. 70
Mail			4,966.02
Express			5, 275.65
Extra baggage and storage			975.70
Other items			118.76
Total passenger earnings			72, 129.85
FREIGHT-		and the second	1,
Freight revénue	136,078.56		
Less repayments—	- Second and State	and the barring of the	
Overcharge to shippers)	and the second	and the state of the state	
Other repayments}		2,641.32	
Total deductions		2,641.32	
Total freight revenue	10 10 1 1 1 1 1 1 1 1 1 1 1 1 1 1 1 1 1		133, 437. 24
Total freight earnings			133, 437. 24
Total passenger and freight earnings			205, 567.00
OTHER EARNINGS FROM OPERATION-			
Switching charges-balance			363.3
Car mileage-balance			78. 3
Rents from tracks, yards and terminals			160.00
Rents not otherwise provided for			33.60
Other sources			83.62
Total other earnings			718.91
Total gross earnings from operation—N.C		-	206,286,00
Total gross earnings from operation-entire line			656, 580. 72

# EARNINGS FROM OPERATION-North Carolina.

# OPERATING EXPENSES.

ECAPITULATION OF EXPENSES-ENTIRE LINE-	
Maintenance of way and structures	\$87,831.50
Maintenance of equipment	105, 281. 69
Conducting transportation	269.635.70
General expenses	20, 116.84
Grand total	482,865.73
Percentage of expenses to earnings—entire line	73.54
PERATING EXPENSES-NORTH CAROLIRA-	The second second
Taxes (including war revenue)	3,790.23
Maintenance of way and structures	30,870.90
Maintenance of equipment	37, 340. 34
Conducting transportation	1 <b>02, 794.</b> 49
General expenses	7, 453. 28
Total	
Percentage of expenses to earnings-North Carolina	88.35

# COMPARATIVE GENERAL BALANCE SHEET.

JUNE 30, 1899.			DING JUNE 3	0, 1900.
Total.	ASSETS.	Total.	Increase.	Decrease
\$1, 790, 017. 30	Cost of road	\$1,796,444.70	\$6, 427. 40	
295. 124. 42	Cash and current assets	404,831.36	109, 706.94	
2,085,141.72	Grand total	2, 201, 276.06	116, 134. 34	
	LIABILITIES.	rich house		
1,050,000.00	Capital stock	1,050,000.00		
1,000,000.00	Funded debt	r,000,000.00		
20,013.10	Current liabilities	20, 013. 10		
15, 128.62	Profit and loss	131, 262.96	116, 134. 34	
2,085,141.72	Grand total	2, 201, 276.06	116, 134. 34	

INATTIC AND MINEAGE DIATION	NOI DI Ca.			
Column for Number Passengers. Tonnage, Car Mileage Number Cars, etc.		Columns for Revenue		
PASSENGER TRAFFIC—		Dollars.	Cents	Mills.
Number of passengers carried earning revenue	96, 087			
Number of passengers carried one mile	2, 387. 546			
Number of passengers carried one mile per mile of road	56,982			
Average distance carried—miles	24. 84			
Total passenger revenue		60, 793	70	
Average amount received from each passenger			63	269
Average receipts per passenger per mile			02	546
Total passenger earnings		72,129	85	
Passenger earnings per mile of road		1,721	47	
Passenger earnings per train mile			95	337
FREIGHT TRAFFIC-	1.	and the second		
Number of tons carried of freight earning revenue	363,000			
Number of tons carried one mile	14, 835, 499			
Number of tons carried one mile per mile of road	354,069			
Average distance haul of one ton-miles	40.87			
Total freight revenue		133,437	24	
Average amount received for each ton of freight			36	760
Average receipts per ton per mile			08	994
Total freight earnings		133,437	24	
Freight earnings per mile of road		3, 184	66	
Freight earnings per train mile			85	882
TOTAL TRAFFIC-		the second		
Gross earnings from operation		206, 286		
Gross earnings from operation per mile of road		4,923	29	
Gross earnings from operation per train mile		 	89	290
Operating expenses		178, 459	01	
Operating expenses per mile of road		4, 259	16	
. Operating expenses per train mile			77	245
CAR MILEAGE, ETC				
Mileage of passenger cars	322, 489			
Average number of passenger cars in train	4.26			
Average number of passengers in train	32			
Mileage of loaded freight cars-north or east	978,60;			

# TRAFFIC AND MILEAGE STATISTICS-North Carolina.

#### ATLANTIC AND YADKIN RAILWAY COMPANY.

Item.	Column for Number Passengers, Tonnage, Car Mileage, Number Cars, etc.	Columns for Revenue and Rates.		
CAR MILEAGE-Continued.		Dollars.	Cents	Mills.
Mileage of empty freight cars—north or east	12,819			
Mileage of empty freight cars—south or west	816, 737			
Average number of freight cars in train	12.89			
Average number of loaded cars in train	7.55			
Average number of empty cars in train	5.34			
Average number of tons of freight in train	95.48			
Average number of tons of freight in each loaded car	12.64			
Average mileage operated during year	41.90			
TRAIN MILEAGE-				
Mileage of revenue passenger trains	75,658			
Mileage of revenue freight trains	155, 372			
Total revenue train mileage	231,030			
Mileage of non-revenue trains	37, 223			

#### TRAFFIC AND MILEAGE STATISTICS-Continued.

# Atlantic and Yadkin Railway Company.

#### DIRECTORS.

Name of Directors.	Post-office Address.	Date of Expiration of Term.
J. Van Lindley	Greensboro, N.C	1
J. W. Fry	Greensboro, N. C	
C. H. Ireland	Greensboro, N.C	November 22, 1900, or until their successors
B. Frank Mebane	Spray, N. C	are appointed.
M. H. Cone	Greensboro, N.C	
T.B. Heartt	Raleigh, N. C	J

# N. C. CORPORATION COMMISSION.

#### OFFICERS.

Title.	Name.	Location of Office.
President	A.B.Andrews	Raleigh, N.C.
Vice-President	W.W.Finley	Washington, D. C.
Secretay	H.W.Miller	Raleigh, N. C.
Treasurer	H.C.Ansley	Washington, D.C.
Auditor	A. H. Plant	Washington, D.C.
Division Superintendent	N.J.O'Brien	Greensboro, N.C.

# PROPERTY OPERATED-State of North Carolina.

	TERMI	Miles of	Miles of Line for	
NAME.	From-	To—	Line for Each Road Named	Each Class of Roads Named.
I AA. and Y. Rwy	Sanford, N. C	Mt. Airy, N.C		130.95
I B.—A. and Y. Rwy	Ramseur	Climax	18.74	
	Stokesdale	Madison	11.39	
	Gulf	Buff Quarry	I. 10	
	Greensboro	Proximity Mills	2.02	
	Mt. Airy	Granite Quarry	2.02	35. 27
Total				166. 22

#### CURRENT ASSETS AND LIABILITIES.

ASSETS.	
Due from agents	\$683.35
Due from solvent companies and individuals	34,011.92
Total—cash and current assets	34,695.27
Total	34,695.27
LIABILITIES.	
Audited vouchers and accounts	11, 856. 55
Wages and salaries	351.78
Net traffic balances due to other companies	39.65
Total-current liabilities	12, 247.94
Balance—cash assets	22, 447. 33
Total	34, 695. 27

# ATLANTIC AND YADKIN RAILWAY COMPANY.

# RECAPITULATION.

#### A. FOR MILEAGE OWNED.

ACCOUNT.	Total Amount Outstanding.	Apportion- ment to Railroads.	AMOUNT PER MILE OF ROAD.		
			Miles.	Amount.	
Capital stock	\$1,000.000.00	A11	166.22	\$6,016,00	
Bonds	1,500,000.00	A11	166. 22	9,024.00	
Total	2, 500, 000. 00		166. 22	15, 040. 00	

# COST OF ROAD, EQUIPMENT, AND PERMANENT IMPROVEMENTS.

Item.	Total Cost to June 30, 1900.	Total Cost to June 30, 1900.	Cost Per Mile.
Total cost construction, equiptment, etc	\$2,500,000.00	\$2, 500, 000. 00	\$15, 040, 00

#### INCOME ACCOUNT.

Gross earnings from operation	\$264, 669. 19	
Less operating expenses	172,409.38	
Income from operation		\$92, 259.81
Total income		92, 259. 81
DEDUCTIONS FROM INCOME-	1	
Interest on funded debt accured	60,000.00	
Taxes	9,042.11	
Total deductions from income		69,042.11
Net income		23, 217. 70
Surplus from operations of year ending June 30, 1900		23, 217. 70
Deficit on June 30, 1899 [from "General Balance Sheet," 1899 Re- port]		9,712.10
Deductions for year		6,058.27
Surplus on June 30, 1900 [for entry on "General Balance Sheet "]		7,447.33

Item.	Total Receipts.	Deductions, Account of Repayments, etc.	Actual Earnings.
Passenger-			
Passenger revenue	\$56, 799. 88		
Less repayments—			
Tickets redeemed)			
Excess fares refunded }		\$147.77	
Other repayments)			
Total deductions		147.77	
Total passenger revenue			\$56,652.11
Mail			12,612.77
Express			4, 182.61
Extra baggage and storage			829.37
Other items			163.38
Total passenger earnings			74, 440. 24
FREIGHT-			
Freight revenue	191,688.21		
Less repayments—	A STATES		
Overcharge to shippers{		1, 769. 73	
Other repayments	,	1,709.73	
Total deductions		1, 769. 73	
Total freight revenue			189,918.48
Total freight earnings			189, 918. 48
Total passenger and freight earnings			264, 358. 72
OTHER EARNINGS FROM OPERATION-	1	Construction of the	Standing and a
Switching charges-balance			13.30
Rents from tracks, yards and terminals			43.75
Rents not otherwise provided for			31.66
Other sources			221.76
Total other earnings			310.47
Total gross earnings from operation-N. C			264, 669. 19
Total gross earnings from operation—entire line			264, 669. 19

# EARNINGS FROM OPERATIONS-North Carolina.

# ATLANTIC AND YADKIN RAILWAY COMPANY.

#### RENTALS RECEIVED.

#### RENTS RECEIVED FROM LEASE OF TRACKS, VARDS, AND TERMINALS.

Designation of Property.	Situation of Property Leased.	Name of Company Using Property Leased.	Item.	Total.
TRACKS-	Walnut Cove, N. C Gulf, N. C	N. and W. R. R. Durham and Char R. R.	\$6.25 4.50	
Total	Mt. Airy, N. C	Thos. Woodroffe	33.00	\$43.75
Grand total rents re- ceived				43.75

#### OPERATING EXPENSES.

Item.	Amount.
RECAPITULATION OF EXPENSES—	
Maintenance of way and structures	\$59, 260, 99
Maintenance of equipment	
Conducting transportation	70, 877. 25
General expenses	
Grand total	
OPERATING EXPENSES-STATE OF NORTH CAROLINA-	
Maintenance of way and structures	59, 260, 99
Maintenance of equipment	33, 109.00
Conducting transportation	
General expenses	9, 161.44
Taxes (including war revenue)	
Tota1	181,451.49
Percentage of expenses to earnings-North Carolina	68.56

#### RENTALS PAID.

#### B. RENTS PAID FOR LEASE OF TRACKS, YARDS, AND TERMINALS.

Designation of Property.	Situation of Property Leased.	Name of Company Own- ing Property Leased.	Item.	Total.
TERMINALS-	Sanford, N. C	Atlantic Coast Line	\$270.92	
Total Grand total rents B				\$270.92 270.92

	JT NE 30, 1900.	Increase. Decrease.	\$20, 811.91	Eritai Partei Partei Partei	11,099.81				3, 652.48		7,447.33	11, 099.81
-	JUNE 30, 1900.	Total.	\$34,695.27		2, 534, 695. 27		I, 000, 000.00	I, 500, 000, 00	12, 247.94	I5,000.00	7,447.33	2, 534, 695. 27
	JUNE 3	Item.	\$2,500,000.00									
		ASSETS.	\$2, 500, 000. 00 Cost of road	OTHER ASSETS.	Grand total	LIABILITIES.	1,000,000.00   Capital stock	1, 500, 000. 00 Funded debt	8, 595.46 Current liabilities	15,000.00 Accrued interest on funded debt not yet payable	Profit and loss	Grand total
	JUNE 30, 1899.	Total.	\$2, 500, 000. 00 13, 883. 36		2,523, 95.46		1,000,000,00	I, 500, 000. 00	8, 595.46	15,000.00		2, 523, 595.46
	JUNE 3	Item.										

COMPARATIVE GENERAL BALANCE SHEET.

N. C. CORPORATION COMMISSION.

# TRAFFIC AND MILEAGE STATISTICS-North Carolina.

Item.	Column for Number Passengers, Tonnage, Car Mileage, Number of Cars, etc.	Columns for Revenue and Rates.			
Passenger Traffic—	42.8.1	Dollars.	Cents	Mills.	
Number of passengers carried earning revenue	73,258		1000		
Number of passengers carried one mile	2, 167, 211				
Number of passengers carried one mile per mile of road	13,038				
Average distance carried	29.58				
Total passenger revenue		56,652	II		
Average amount received from each passenger			77	33	
Average receipts per passenger per mile			02	614	
Total passenger earnings		74, 440	24		
Passenger earnings per mile of road		447	84		
Passenger earnings per train mile			70	196	
FREIGHT TRAFFIC-			1.0	19	
Number of tons carried of freight earning revenue	161,332				
Number of tons carried one mile	8, 330, 603				
Number of tons carried one mile per mile of road	50, 118				
Average distance haul of one ton	51.64				
Total freight revenue		189,918	48		
Average amount received for each ton of freight		I	17	. 719	
Average receipts per ton per mile			02	280	
Total freight earnings		189,918	48		
Freight earnings per mile of road		1, 142	57		
Freight earnings per train mile		I	54	498	
TOTAL TRAFFIC-					
Gross earnings from operation		264,669	19		
Gross earnings from operation per mile of road		1, 592	28		
Gross earnings from operation per train mile		I	15	589	
Operating expenses		172,409	38		
Operating expenses per mile of road		1,037	23		
Operating expenses per train mile			75	296	
CAR MILEAGE, ETC -					
Mileage of passenger cars	376, 146				
Average number of passenger cars in train	3.55				
Average number of passengers in train	20				
Mileage of loaded freight cars—north or east	396,215				
Mileage of loaded freight cars-south or west	391, 147				

.

Item.	Column for Number Passengers, Tonnage, Car Mileage. Number of Cars. etc	Columns and	for Re Rates	
CAR MILEAGE, ETCContinued.		Dollars.	Cents	Mills.
Mileage of empty freight cars-north or east	122, 207			
Mileage of empty freight cars—south or west	184, 157			
Average number of freight cars in train	8.81			
Average number of loaded cars in train	6.40			
Average number of empty cars in train	2.41			
Average number of tons of freight in train	67.77			
Average number of tons of freight in each loaded car	10.58			
Average mileage operated during year	166. 22			
TRAIN MILEAGE-				
Mileage of revenue passenger trains	96, 502			
Mileage of revenue mixed trains	38. 181			
Mileage of revenue freight trains	94, 291			
Total revenue train mileage	228,974			
Mileage of non-revenue trains	43, 908			

.

# TRAFFIC AND MILEAGE STATISTICS-Continued.

# High Point, Randleman, Ashboro and Southern Railroad Company.

DIRECTORS.						
Names of Directors.	Post-office Address.	Date of Expiration of Term.				
R. F. Dalton	High Point, N.C	]				
J. E. Cox	High Point, N. C					
S. Bryant	Randleman, N. C					
A. C. McAllister	Ashboro, N. C					
W. P. Wood	Ashboro, N. C					
J. E. Walker #	Ashboro, N. C	November 21, 1900, 01				
H. M. Worth	Worthville, N. C	} until their successors				
A. B. Andrews	Raleigh, N. C	are appointed.				
0. W. Carr	Trinity, N. C					
W. H. Ragan	High Point, N. C					
G. Rosenthall	Raleigh, N. C					
E. H. Lee	Raleigh, N.C.					
P. H. Morris	Ashboro, N. C	]				

# DIRECTORS

#### OFFICERS

Title.	Name.	Location of Office.		
President	A. B. Andrews	Raleigh, N. C.		
Vice-President	W.W.Finley	Washington, D.C.		
Secretary	H. W. Miller	Raleigh, N.C.		
Treasurer	H. C. Ansley	Washington, D.C.		
Auditor	A. H. Plant	Washington, D.C.		
Division Superintendent	N. J. O'Brien	Greensboro, N.C.		

#### PROPERTY OPERATED-North Carolina.

High Point, Randleman, Ashboro and Southern Railroad, from High Point to Ashboro, 26.80 miles

#### CURRENT ASSETS AND LIABILITIES.

ASSETS.	Amount.
Balance-current liabilities	\$186, 752. 50
Total	186, 752.50
LIABILITIES.	
Audited vouchers and accounts	174.692.50
Matured interest coupons unpaid	12,060.00
Total-current liabilities	186,752.50
Tota1	186, 752. 50

#### RECAPITULATION.

FOR MILEAGE OWNED.

The second s	Total Amount	AMOUNT PER MILE.			
ACCOUNT.	Outstanding.	Miles	Amount.		
Capital stock	\$250,000.00	26,80	\$9. 328.00		
Bonds	402,000.00	26.80	15,000,00		
Total	652,000.00	26.80	24, 328.00		

# COST OF ROAD, EQUIPMENT AND PERMANENT IMPROVEMENTS.

Item.	Expenditures During Year Not Included in Oper- ating Expenses, Charged to Construction or Equipment.	Total Cost to June 30, 1899.	Total Cost to June 30, 1900.	Cost Per Mile.
Grand total cost construction, equipment, etc	\$1, 546. 93	\$653, 035. 17	\$654, 582. 10	\$24, 424.71

# INCOME ACCOUNT.

Gross earnings from operation	\$71, 393.90	
Less operating expenses	42, 220.88	
Income from operation		\$29, 173.02
Total income		29, 173.02
DEDUCTIONS FROM INCOME-		
Interest on funded debt accrued	24, 120.00	
Taxes	1,203.80	
Total deductions from income		25, 323.80
Net income		3,849.22
Surplus from operations of year ending June 30,1900		3, 849. 22
Deficit on June 30, 1899, [from "General Balance Sheet," 1899 Report ]		188,019.62
Deficit on June 30, 1900, [for entry on "General Balauce Sheet."]		184, 170, 40

Item.	Total Receipts.	Deductions, Account of Repayments, etc.	Actual Earnings.
Passenger-			
Passenger revenue	\$11,663.73		
Less repayments—			
Tickets redeemed	]		
Excess fares refunded	}	\$34.14	
Other repayments	}		
Total deductions		34.14	
Total passenger revenue			\$11,629.59
Mail			1,440.14
Express			776.54
Extra baggage and storage			82.16
Other items			21.48
Total passenger earnings			13,949.91
FREIGHT-			
Freight revenue	68, 353. 89		
Less repayments—			
Overcharge to shippers	}	10 064 77	
Other repayments	{	10,904.51	
Total deductions		10,964.51	
Total freight revenue			57.389.38
Total freight earnings			57, 389. 38
Total passenger and freight earnings			71, 339.29
OTHER EARNINGS FROM OPERATION-			
Other sources			54.61
Total other earnings			54.61
Total gross earnings from operation-N.C.			71, 393.90

# EARNINGS FROM OPERATION-North Carolina.

# N. C. CORPORATION COMMISSION.

# OPERATING EXPENSES.

Item.	Amount.
RECAPITULATION OF EXPENSES—	
Maintenance of way and structures	\$9, 190. 03
Maintenance of equipment	7, 288. 77
Conducting transportation	23, 349.53
General expenses	2, 392. 55
Grand total	42, 220.88
Percentage of expenses to earnings—entire line	59.13
OPERATING EXPENSES-STATE OF NORTH CAROLINA-	
Maintenance of ways and structures	9, 190.03
Maintenance of equipment	7, 288. 77
Conducting transportation	23, 349. 53
General expenses	2, 392. 55
Taxes-including war revenue	1, 203.80
Total	43, 424. 68
Percentage of expenses to earnings—North Carolina	60.82

JUNE 30, 1900.	Total. Increase. Decrease.	\$654,582.10 \$1,546.93		838, 752, 50		250, 000. 00	402, 090, 00	186, 752.50 2, 302, 29	838, 752, 50 2, 302, 29
JUNE 30, 1900.	Item Tot					220	402		
	ASSETS.	\$653, 935.17 Cost of road	OTHER ASSETS. 188, olg. 62 Profit and Joss.	Grand total	LIABILITIES.	250, 000. 00 Capital stock	402,000.00 Funded debt	198, 054. 79 Current liabilities.	Grand total
0, 1899.	Total.	\$653, 035. 17	188, 019, 62	841, 054-79		250,000.00	402,000.00	198,054.79	841, 054. 79
JUNE 30, 1899.	Item.	5							

# COMPARATIVE GENERAL BALANCE SHEET.

2--12

# HIGH POINT, RANDLEMAN, ASHBORO AND SOUTHERN.

177

Item.	Column for Number Passengers, Tonnage, Car Mileage, Number of Cars, etc.	Columns and	for Re Rates	venue
PASSENGER TRAFFIC-	-	Dollars.	Cents	Mills.
Number of passengers carried earning revenue	25,506			
Number of passengers carried one mile	445, 726			
Number of passengers carried one mile per mile of road	16, 632			
Average distance carried—miles	17.47			
Total passenger revenue		11,629	59	
Average amount received from each passenger			45	595
Average receipts per passenger per mile			02	609
Total passenger earnings		13,949	91	
Passenger earnings per mile of road		520	52	
Passenger earnings per train mile			50	138
FREIGHT TRAFFIC-	and the		1 - 1 - 1	
Number of tons carried of freight earning revenue	102, 321			
Number of tons carried one mile	2, 598, 228			
Number of tons carried one mile per mile of road	96,949			
Average distance haul of one ton-miles	25.39			
Total freight revenue		57,389	38	
Average amount received for each ton of freight			56	088
Average receipts per ton per mile			02	209
Total freight earnings		57, 389	38	
Freight earnings per mile of road		2, 141	39	
Freight earnings per train mile		3	20	861
TOTAL TRAFFIC-				
Gross earnings from operation		71,482	10	
Gross earnings from operation per mile of road		2,667	24	
Gross earnings from operation per train mile		I	56	385
Operating expenses		42, 220	88	
Operating expenses per mile of road		1,575	03	
Operating expenses per train mile			92	368
CAR MILEAGE, ETC				
Mileage of passenger cars	85,960			
Average number of passenger cars in train	3.09			
Average number of passengers in train	16			
Mileage of loaded freight cars-north or east	140, 723			
Mileage of loaded freight cars-south or west	48,550			

.

# TRAFFIC AND MILEAGE STATISTICS.

Item.	Column for Number Passengers, Tonnage, Car Mileage, Number Cars, etc.	Columns for Revenue and Rates.			
CAR MILEAGE, ETC Continued.		Dollars.	Cents	Mills.	
Mileage of empty freight cars-north or east	2,924				
Mileage of empty freight cars—south or west	94, 241				
Average number of freight cars in train	16,01				
Average number of loaded cars in train	10.58				
Average number of empty cars in train	5.43				
Average number of tons of freight in train	145.27				
Average number of tons of freight in each loaded car	13.73				
Average mileage operated during year	26, 80				
TRAIN MILEAGE-					
Mileage of revenue passenger trains	22,950				
Mileage of revenue mixed trains	19,494				
Mileage ot revenue freight trains	3, 265				
Total revenue train mileage	45,709				
Mileage of non-revenue trains	6,753				

# TRAFFIC AND MILEAGE STATISTICS-Continued.

# North Carolina Railroad Company

Names of Directors.	Post-office Address.	Date of Expiration of Term.
R. F. Hoke	Raleigh, N. C	]
B.Cameron	Staggville, N. C	
H. M. Fries	Winston, N.C	
Hugh MacRae	Wilmington, N.C	
John S. Armstrong	Wilmington, N. C	
John C. Angier	Durham, N. C	
V. S. Lusk	Asheville, N. C	July 12, 1901.
J.A. Smith	Bessemer City, N. C	
R. D. Douglas	Greensboro, N. C	
William Gilchrist	Wilmington, N. C	
Eugene Holt	Burlington, N. C	
W.F.O'Brien	Durham, N. C	]

#### DIRECTORS.

#### OFFICERS.

Title	Name.	Location of Office
President	John S. Armstrong	Wilmington, N. C.
Secretary and Treasurer	Spencer B. Adams	Burlington, N.C.
Division Superintendent	N. J. O'Brien	Greensboro, N. C.

#### PROPERTY OPERATED

	TERM	Miles of	Miles of Line for Each Class of Roads Named.	
NAME. From—		То		
I.A. North Carolina R.R.	Greensboro	Goldsboro	130.00	
	{Greensboro	Air - Line Junction, Charlotte, N.C	91.65	221.65
I B North Carolina R. R	Caraleigh	Caraleigh Mills		1.90
Total	Tota1			223.55

	Number of Shares	Par Value of Shares. Authorized	Total Amount Issued and	DIVIDENDS DE- CLARED DURING YEAR.		
	Authorized.		Authorized	Outstand- ing.	Rate.	Amount

\$100,00

----

40,000

40,000

Capital stock-Common \_\_\_\_

Total\_\_\_\_\_

#### CAPITAL STOCK.

#### CURRENT ASSETS AND LIABILITIES. -Lessor's Report.

\$4,000,000

4,000,000

	Amount.
ASSETS.	
Cash	\$134,032,52
Bills receivable	300.00
Due from solvent companies and individuals	2.00
Other cash assets	17.95
Total-cash and current assets	134, 352.47
Total	134, 352.47
LIABILITIES.	
Loans and bills payable	10,000.00
Dividends not called for	122,676.50
Miscellaneous	108.00
Total-current liabilities	132, 784.50
Tctal	134, 352. 47

#### RECAPITULATION.

#### FOR MILEAGE OWNED.

ACCOUNT.	Total Amount	Apportion- ment to	AMOUNT PER MILE OF LINE.		
ACCOUNT.	Outstanding.	Railroads.	Miles.	Amount.	
Capital stock	\$4,000,000.00	A11	223.55	<b>\$</b> 17,893.00	

#### COST OF ROAD, EQUIPMENT AND PERMANENT IMPROVEMENTS.

Item.	Total Cost to June 20, 1899.	Total Cost to June 30, 1900.	Cost Per Mile.
Total cost construction, equipment, etc —State of North Carolina.	\$4,975,627.53	\$4,975,627.53	\$22,257.34

\$260,000

260,000

\$4,000,000 61/2 p'r ct

......

4,000,000

# N. C. CORPORATION COMMISSION.

Income from lease of road		\$266,000.00
Miscellaneous income-less expenses	1, 029. 37	
Income from other sources		1,029.37
Total income		267,029.37
DEDUCTIONS FROM INCOME-		
Salaries and maintenance of organization	4,604.10	
Interest on interest-bearing current liabilities accrued, not other- wise provided for	379.93	
Other deductions	1, 152.82	
Total deductions from income		6, 136.85
Net income		260, 892.52
Dividends, per cent common stock	260,000.00	
Total	,	260,000.00
Surplus from operations of year ending June 30, 1900		892.52
Surplus on June 30, 1899 [from "General Balance Sheet," 1899 Report]		1,001,557.74
Deductions for year		254.76
Surplus on June 30, 1900 [for entry on "General Balance Sheet"]		1,002,195.00

# INCOME ACCOUNT-Lessor's Report.

# NORTH CAROLINA RAILROAD COMPANY.

Item.	Total Receipts.	Deductions, Account of Repayments, etc.	Actual Earnings.
PASSENGER-			
Passenger revenue	\$645,378.48		
Less repayments—			
Tickets redeemed			
Excess fares refunded}		\$3, 144. 17	
Other repayments			
Total deductions		3, 144. 17	
Total passenger revenue			\$642, 234. 31
Mail			112,698.87
Express			55,355-13
Extra baggage and storage			9, 013. 26
Other items			3, 003, 16
Total passenger earnings			822, 405, 18
FREIGHT-			
Preight revenue	1,641,969.17		
Less repayments—			
Overcharge to shippers )		10 101 70	
Other repayments		43,494.78	
Total deductions		43,494.78	
Total freight revenue			1, 598, 474. 39
Total freight earnings			1, 598, 474- 39
Total passenger and freight earnings			2,420,879.57
OTHER EARNINGS FROM OPERATION-			
Switching charges-balance			2, 211.41
Rents from tracks, yards and terminals			1, 230.00
Rents not otherwise provided for			2,560.84
Other sources			1,972.77
Total other earnings			8,975.02
Total gross earnings from operation-N.C			2, 429, 854.59
Total gross earnings from operation—en- tire line			2,429,854.59

# EARNINGS FROM OPERATION-Lessee's Report.

# STOCKS OWNED.

Name.	Total Par Value.	Valuation.
N. W. N. C. R. R	\$20,000.00	\$20,000.00
State University	5,000.00	5,000.00
Total		25, 000, 00

# RENTALS RECEIVED.

Designation of Property.	Situation of Property Leased.	Name of Company Using Property Leased.	Item.	Total.
TRACKS-	Caraleigh Junct. to Ral- eigh, N. C.	R, and C. F. R. R	\$1,230.00	\$1,230.00
Total				1, 230.00

#### MISCELLANEOUS INCOME.

Item.	Net Miscellaneous Income.
Union Passenger Station, Raleigh, N. C Miscellaneous rents	\$909.52 119.85
Total	1,029.37

# NORTH CAROLINA RAILROAD COMPANY.

# OPERATING EXPENSES-Lessee's Report.

Item.	Amount.
MAINTENENCE OF WAY AND STRUCTURES-	
Repairs of roadway	\$128,903.64
Renewal of rails	56, 586. 52
Renewal of ties	
Repairs and renewals of bridges and culverts	1
Repairs and renewals of fences, road crossings, signs and cattle guards	1, 544. 28
Repairs and renewals of buildings and fixtures	
Repairs and renewals of docks and wharves	20.76
Repairs and renewals of telegraph	119.27
Stationery and printing	590. 38
Other expenses	28.17
Total	317,532.43
MAINTENANCE OF EQUIPMENT-	
Superintendence	7,579.27
Repairs and renewals of locomotives	1
Repairs and renewals of passenger cars	
Repairs and renewals of freight cars	
Repairs and renewals of work cars	805.27
Repairs and renewals of shop machinery and tools	11,094.26
Stationery and printing	682.74
Other expenses	2, 364. 43
Total	326, 666. 54
CONDUCTING TRANSPORTATION-	
Superintendence	42,753.13
Engine and roundhouse men	126,687.58
Fuel for locomotives	129,038.99
Water supply for locomotives	7,673.11
Oil, tallow and waste for locomotives	6, 141. 94
Other supplies for locomotives	3, 760. 11
Train service	75,563.41
Tiain supplies and expenses	22,032.11
Switchmen, flagmen and watchmen	38,551.57
Telegraph expenses	38, 504.96
Station service	83. 438. 17
Station supplies	9, 179. 08
Car mileage—balance	178, 448.45
Hire of equipment—balance	53,955.74
Loss and damage	23,430.84
Injuries to persons	21, 039. 25

.

# N. C. CORPORATION COMMISSION.

# OPERATING EXPENSES-Continued.

Item.	Amount.
CONDUCTING TRANSPORTATION—Continued.	And State and Andrews States
Clearing wrecks	\$1, 107. 47
Advertising	7, 220. 62
Outside agencies	34. 388. 3#
Commissions	I, 280. 51
Rents of buildings and other property	400.66
Stationery and printing	21,594.17
Other expenses	
Total	930, 239. 29
GENERAL EXPENSES-	Sentine the remember
Salaries of general officers	13,444.67
Salaries of clerks and attendants	29, 854. 80
General office expenses and supplies	4,258.00
Insurance	4,651.33
Law expenses	13, 733. 12
Stationery and printing (general offices)	4, 492. 31
Other expenses	7,432.10
Total	77,866.33
RECAPITULATION OF EXPENSES-	in the second
Maintenance of way and structures	317, 532. 43
Maintenance of equipment	326, 666. 54
Conducting transportation	930, 239. 29
General expenses	77, 866. 33
Grand total	1, 652, 304. 59
Percentage of expenses to earnings-entire line	68.00
OPERATING EXPENSES-NORTH CAROLINA.	and the second second second
Maintenance of way and structures	317, 532. 43
Maintenance of equipment	326, 666. 54
Conducting transportation.	930, 239. 29
General expenses	
Taxes (including war revenue)	38, 313. 13
Total	1,690,617.72
Percentage of expenses to earnings-North Carolina	

YEAR ENDING JUNE 30, 1900.	Derrease.							\$247.50		
YEAR ENDING	In rease		25, 000. 00	\$390.26					637.76	390. 26
JUNE 30, 1900.	Total.	\$4, 975. 627.53		134, 352.47	5, 134, 980.00		4,000,000.00	132,784.50	1,002,195.50	5, 134, 980.00
JUNE 3	Item.									
	ASSETS.	\$1,975,627.53 Cost of road	25, 000. 00 Stocks owned	133,962.21 Cash and current assels	d Grand total	LIABILITIES.	4,000,000.00 Capital stock	133, 032. 00 Current liabilities	1,001,557.74 Profit and loss	Grand total
JUNE 30, 1899.	Total.	\$1,975,627.5	25, 000. 00	133, 962, 2	5, 134.589.74		4,000,000.00	133, 032, 00	I, 001, 557.74	5, 134, 5 <sup>8</sup> 9. 74
JUNE 3	Item									

COMPARATIVE GENERAL BALANCE SHEET.-Lessor's Report.

# NORTH CAROLINA RAILROAD COMPANY.

187

Item.	Column for Number Passengers, Tonnage Car Mileage, Number of Cars, etc	Columns for Revenue and Rates.			
Passenger Traffic—		Dollars.	Cents	Mills.	
Number of passengers carried earning revenue	609,628				
Number of passengers carried one mile	27, 087, 814				
Number of passengers carried one mile per mile of road	121,171				
Average distance carried	44.45				
Total passenger revenue		642, 234	31		
Average amount received from each passenger		I	05	349	
Average receipts per passenger per mile			02	371	
Total passenger earnings		822,405	18		
Passenger earnings per mile of road		3, 678	84		
Passenger earnings per train mile		I	24	491	
FREIGHT TRAFFIC-					
Number of tons carried of freight earning revenue	1, 876, 313				
Number of tons carried one mile	194, 194, 161				
Number of tons carried one mile per mile of road	868,683				
Average distance haul of one ton	103.50				
Total freight tevenue		1, 598, 474	39		
Average amount received for each ton of freight			85	192	
Average receipts per ton per mile			00	824	
Total freight earnings		1,598,474	39		
Freight earnings per mile of road		7, 150	41		
Freight earnings per train mile		2	01	970	
TOTAL TRAFFIC-					
Gross earnings from operation		2,429,854	59		
Gross earnings from operation per mile of road		10,869	.40		
Gross earnings from operation per train mile		3	07	016	
Operating expenses		1,652,304	59		
Operating expenses per mile of road		7, 391	20		
Operating expenses per train mile		I	13	790	
CAR MILEAGE, ETC					
Mileage of passenger cars	3,542,425				
Average number of passenger cars in train	5.36				
Average number of passengers in train	41				
Mileage of loaded freight cars-north or east	10, 206, 157				
Mileage of loaded freight cars—south or west	6, 819, 794				

# TRAFFIC AND MILEAGE STATISTICS-North Carolina.

# NORTH CAROLINA RAILROAD COMPANY.

# TRAFFIC AND MILEAGE STATISTICS-Continued.

Item.	Column for Number Passengers, Tonnage, Car Mileage, Number of Cars, etc.	Columns for Revenue and Rates.		
CAR MILEAGE, ETC -Continued		Dollars.	Cents	Mills.
Mileage of empty freight cars—north or east	328, 826			
Mileage of empty freight cars-south or west	3, 546, 223			
Average number of freight cars in train	26.40			
Average number of loaded cars in train	21.51			
Average number of empty cars in train	4.89			
Average number of tons of freight in train	245.37			
Average number of tons of freight in each loaded car	11.41			
Average mileage operated during year	223.55			
TRAIN MILEAGE-				
Mileage of revenue passenger trains	652,953		1	
Mileage of revenue mixed trains	30, 644			
Mileage of revenue freight trains	768, 459			
Total revenue train mileage	1,452,056			
Mileage of non-revenue trains	488, 830			

189

1

# North Carolina Midland Railroad Company.

Name of Directors.	Post-office Address	Date of Expiration of Term.
J. B. Vaughan	Winston, N. C	]
H. R. Fries	Salem, N. C	head a colored teamler of
G. W. Hinshaw	Winston, N.C	and the second second second
J.R.McLellan	Mooresville, N. C	and a succession of the
A. Leazer	Mooresville, N. C	more went water the
F. M. Johnson	Farmington, N.C	and the second second
J.W.Cannon	Concord, N. C	November 8, 1900, or until successors are elected.
W. C. Wilson	Mocksville, N. C	and make and because a
A. B. Andrews	Raleigh, N. C	and an entry of a provider
R. J. Reynolds	Winston, N.C	and a second stand
Henry Roane	Winston, N.C	
M. D. Darley	Winston, N.C	
J. W. Fries	Salem, N.C	]

#### ORGANIZATION.

#### OFFICERS.

Title. Name.		Location of Office.
President	A.B.Andrews	Raleigh, N. C.
Vice-President	W. W. Finley	Washington, D.C.
Secretary	H. W. Miller	Raleigh, N. C.
Treasurer	H. C. Ausley	Washington, D.C.
Auditor	A.H.Plant	Washington, D.C.
Division Superintendent	W. B. Rider	Charlotte, N. C.

#### **PROPERTY OPERATED-State of North Carolina.**

	TERM	Miles of Line for Each Class		
NAME.	From—	To—	of Roads Named.	
I-A. North Carolina Midland Railroad	Mooresville	Winston-Salem	\$53.62	

#### NORTH CAROLINA MIDLAND RAILROAD COMPANY.

#### CAPITAL STOCK.

Description.	Number of Shares Authorized.	Par Value of Shares.	Total Par Value Authorized.	Total Amount Issued and Outstand- ing.
Capital stock—Common	9, 240	\$100.00	Issued at the rate of \$25,- 000 per mile.	\$924,000.00

Total number shares issued and outstanding for construction, 9, 240.

#### FUNDED DEBT.

#### MORTGAGE BONDS, MISCELLANEOUS OBLIGATIONS. AND INCOME BONDS.

	TIME					
CLASS OF BOND OR OBLIGATION.	Date of Issue.	When Due.	Amount of Authorized Issue.	Amount Issued.	Amount Outstanding	Cash realized on Amount Issued.
First Moitgage	1891	1931	\$25,000 per mile of road	\$801,000.00	\$801,000.00	No record.
INTEREST.						

CLASS OF BOND OR OBLIGATION.	Rate Per Cent.	When Payable.	Amount Accrued Dur- ing Year.	Amount Paid During Year.
First Mortgage	6	Jan. and July	\$48,060.00	\$48,060.00

# CURRENT ASSETS AND LIABILITIES.

ASSETS.	
Total current liabilities	\$268, 133. 41
LIABILITIES.	
Audited vouchers and accounts	244, 103. 41
Matured interest coupons unpaid (including coupons due July 1)	24, 030. 00
Total current liabilities	268, 133. 41

#### RECAPITULATION.

# FOR MILEAGE OWNED.

ACCOUNT.	Total Apportion- Amount Out- standing. Railroads.	AMOUNT PER MILE OF LINE.		
			Miles.	Amount.
Capital stock	\$924,000.00	All	53.62	\$17, 232
Bonds	801,000.00	A11	53.62	14,940
Total	1,725,000.00		53.62	32, 172

.

.

# COST OF ROAD, EQUIPMENT, AND PERMANENT IMPROVEMENTS.

f Item.	Expenditures During Year Charged to Construction or Equipment.	Total Cost to June 30, 1899.	Total Cost to June 30, 1900.	Cost Per Mile.
Total construction	\$14, 522. 13			
Grand total cost construction, equip- ment, etc —North Carolina	14,522.43	1, 729, 613. 35	1,744, 135. 78	32, 528.00

#### INCOME ACCOUNT.

Gross earnings from operation	\$189,034.25	
Less operating expenses	114, 356. 20	
Income from operation		\$74,678.05
Total income		74,678.05
DEDUCTIONS FROM INCOME-		
Interest on funded debt accrued	48,060.00	
Taxes	1,630.08 _	
Total deductions from income		49,690.08
Net income		24, 987. 97
Surplus from operations of year ending June 36, 1900		24, 987. 97
Deficit on June 30, 1899, [from "General Balance Sheet," 1899 Report.]	· _	273, 985. 60
Deficit on June 30, 1900, [for entry on "General Balance Sheet."]		248, 997. 63.

Item.	Total Receipts.	Deductions, Account of Repayments, etc.	Actual Earnings.
PASSENGER-			
Passenger revenue	\$20, 074. 34		
Less repayments—	e		
Tickets redeemed			
Excess fares refunded }		\$58.37	
Other repayments	The second second		
Total deductions		58.37	
Total passenger revenue			\$20,015.9
Mail			1,945.39
Express			665. 72
Extra baggage and storage			119.4
Other items			29.50
Total passenger earnings			22, 775.99
FREIGHT-			
Freight revenue	165, 804. 19		
Less repayments-			
Overcharge to shippers}			
Other repayments}		306.57	
Total deductions		306.57	
Total freight revenue			165, 497. 62
Total freight earnings			165, 497. 6
Total passeuger and freight earnings			188, 273. 61
OTHER EARNINGS FROM OPERATION-			
Switching charges			595+91
Rents not otherwise provided for			105.60
Other sources			59. 13
Total other earnings			760.64
Total gross earnings from operation—N. C		•	189, 034. 25
Total gross earnings from operation—entire line			189, 034. 25

## EARNINGS FROM OPERATION -- North Carolina.

## N. C. CORPORATION COMMISSION.

## OPERATING EXPENSES

Item.	Amount.
RECAPITULATION OF EXPENSES-	
Maintenance of way and structures	\$29, 761. 12
Maintenance of equipment	19, 746. 37
Conducting transportation	
General expenses	4, 216.00
Grand total	I 14, 356. 20
Percentage of expenses to earnings-entire line	60.50
OPERATING EXPENSES-NORTH CAROLINA-	
Maintenance of way and structures	29, 761.12
Maintenance of equipment	19, 746. 37
Conducting transportation	
General expenses	4, 216.00
Taxes (including war revenue)	1,630.08
Tota1	115,986.28
Percentage of expenses to earnings—North Carolina	61.36

#### COMPARATIVE GENERAL BALANCE SHEET.

JUNE 30, 1899.		YEAR ENDING JUNE 30, 1900.			
Total.	ASSETS.	Total.	Increase.	Decrease.	
\$1,729,613.35	Cost of road	\$1,744,135.78	\$14.522.43	<u>m 2604</u>	
273,985.60	Profit and loss	248,997.63		\$24,987.97	
2,003,598.95	Grand total	1,993,133.41		10,465.54	
	LIABILITIES.				
924,000.00	Capital stock	924,000.00			
801,000.00	Funded debt	801,000,00			
278, 598, 95	Current liabilities	268,133.41		10,465.54	
2,003,598.95	Grand total	1,993,133.41		10,465.54	

## NORTH CAROLINA MIDLAND RAILROAD COMPANY.

## TRAFFIC AND MILEAGE STATISTICS-State of North Carolina.

\$

Item.	Column for No. Passen- gers, Ton- nage, Car Mileage, No. Cars, etc,	Columns for Revenue and Rates.		
PASSENGER TRAFFIC-		Dollars.	Cents	Mills.
Number of passengers carried earning revenue	30, 535			
Number of passengers carried one mile	729, 840			
Number of passengers carried one mile per mile of road	13,611			
Average distance carried	23.90			
Total passenger revenue		20, 015	97	
Average amount received from each passenger			65	551
Average receipts per passenger per mile			02	743
Total passenger earnings		22,755	99	
Passenger earnings per mile of road		424	77	
Passenger earnings per train mile			52	017
FREIGHT TRAFFIC-				
Number of tons carried of freight earning revenue	- 245, 142			
Number of tons carried one mile				-
Number of tons carried one mile per mile of road				
Average distance haul of one ton				
Total freight revenue		165, 497	62	
Average amount received for each ton of freight			67	511
Average receipts per ton per mile			01	384
Total freight earnings		165,497	62	
Freight earnings per mile of road		3,086	49	
Freight earnings per train mile		2	48	026
TOTAL TRAFFIC—				
Gross earnings from operation		189,034	25	
Gross earnings from operation per mile of road		3,525	44	
Gross earnings from earnings per train mile		1	71	053
Operating expenses		114,356	20	033
Operating expenses per mile of road		2, 132	71	
Operating expenses per train mile		1,132	03	450
CAR MILEAGE, ETC		1	03	479
Mileage of passenger cars	- 114, 115			
Average number of passenger cars in train				
Average number of passengers in train				
Mileage of loaded freight cars—north or east				
Mileage of loaded freight cars—south or west				
Mileage of empty freight cars—north or east				

Item.	Column for No. Passen- gers, Ton- nage, Car Mileage, No. Cars, etc.	Columns for Revenue and Rates.
CAR MILEAGE-		
Mileage of empty freight cars—south and west	31,777	
Average number of freight cars in train	18.58	
Average number of loaded cars in train	. 11.40	
Average number of empty cars in train	7.18	
Average number of tons of freight in train	179.22	
Average number of tons of freight in each loaded car	15.72	
Average mileage operated during year	53.62	
TRAIN MILEAGE-		
Mileage of revenue passenger trains	35,098	
Mileage of revenue mixed trains	34,754	
Mileage of revenue freight trains	40,660	
Total revenue train mileage	110,512	
Mileage of non-revenue trains	35, 172	

#### TRAFFIC AND MILEAGE STATISTICS-Continued.

# State University Railroad Company.

Name of Directors	Post-office Address.	Date of Expiration of Term
E. B. Barbee	Raleigh, N. C	a participation in the second life
K. P. Battle	Chapel Hill, N.C	in a shirt she was
J. S. Carr	Durham, N. C	Until their successors are elected or appointed
T. S. Kenan	Raleigh, N. C	service from the dependent
W. A. Erwin	Durham, N. C	Jan Sharing Street

#### DIRECTORS.

#### STATE UNIVERSITY RAILROAD COMPANY.

#### OFFICERS.

Title.	Name.	Location of Office.
President	A.B. Andrews	Raleigh, N.C.
Secretary	H. W. Miller	Raleigh, N.C.
Treasurer	H.C.Ansley	Washington, D.C.
Auditor	A. H. Plant	Washington, D. C.
Division Superintendent	N. J. O'Brien	Greensboro, N. C.

#### PROPERTY OPERATED-State of North Carolina.

TERMINALS.				
NAME.	From- To-		Each Class of Roads Named.	
I A —State University Railroad Total	University	Chapel Hill	I0.20 I0.20	

#### CURRENT ASSETS AND LIABILITIES.

ASSETS.	
Balance current liabilities	\$70,096.99
Total	70,096.99
LIABILITIES.	
Audited vouchers and accounts	\$70,096.99
Total current liabilities	70, 096. 99
Total	70,096.99

# RECAPITULATION.

	Total	Apportion-	AMOUNT PER MILE OF LINE.		
ACCOUNT.	Amount ment to Outstanding. Railroads.	Miles.	Amount.		
Capital stock	\$31,300.00	A11	10, 20	\$3,069.00	
Total	31,300.00	All	10. 20	3, 069.00	

## A. FOR MILEAGE OWNED.

## COST OF ROAD, EQUIPMENT AND PERMANENT IMPROVEMENTS.

-

Item.	Expenditures During Year Charged to Construction or Equipment.	Total Cost to June 30,1899.	Total Cost to June 30, 1900	Cost Per Mile.
Total construction	\$250.97			
Grand total cost construction, equipment, etc.	250.97			
Total cost construction, equipment, etc—State of North Carolina		\$31, 408. 78	\$31,659.75	\$31. 04

#### INCOME ACCOUNT.

Gross earnings from operation	\$14,308.15	
Less operating expenses	13,880.81	
Income from operation		\$427.34
Total income		427.34
DEDUCTIONS FROM INCOME-		
Taxes	247.80	
Total deductions from income		247.80
Net income		179.54
Surplus from operations of year ending June 30, 1900		179.54
Deficit on June 30, 1899 [from "General Balance Sheet," 1899 Re- port]		69,916.78
Deficit on June 30, 1900 [for entry on "General Balance Sheet"]		69; 737. 24

١

Item.	Total Receipts.	Deductions, Account of Repayments, etc.	Actual Earnings.
PASSENGER-			
Passenger revenue	\$3, 838. 71		
Less repayments—			
Excess fares refunded		\$14.47	
Total deductions		14.47	
Total passenger revenue			\$3, 824. 24
Mail			523. 34
Express			277.36
Extra baggage and storage			35.63
Other items			6.42
Total passenger earnings			4, 666. 99
FREIGHT-			
Freight revenue	9,784.01		
Less repayments—			
Overcharge to shippers		178.54	
Total deductions		178.54	
Total freight revenue			9,605.47
Total freight earnings			9,605.47
Total passenger and freight earnings			14, 272.46
OTHER EARNINGS FROM OPERATION-			
Switching charges—balance			10.15
Other sources			6.29
Total other earnings			16.44
Total gross earnings from operation—N. C			14, 288.90
Total gross earnings from operation—entire line			14, 288, 90

## EARNINGS FROM OPERATION-North Carolina.

## OPERATING EXPENSES-Entire Line.

Item.	Amount.
RECAPITULATION OF EXPENSES-	
Maintenance of way and structures	\$2,941.38
Maintenance of equipment	I, 373. 08
Conducting transportation	
General expenses	
Grand total	13,861.56
Percentage of expenses to earnings—entire line	97.01
OPERATING EXPENSES-NORTH CAROLINA-	
Maintenance of way and structures	2,941.38
Maintenance of equipment	I,373.08
Conducting transportation	
General expenses	
Taxes (including war revenue)	247.80
Total	
Percentage of expenses to earnings – North Carolina	98.74

#### COMPARATIVE GENERAL BALANCE SHEET.

JUNE 30, 1899.				0, 1900.
Total.	ASSETS.	Total.	Increase.	Uecrease.
\$31, 408. 78	{Cost of road} Cost of equipment}	\$31,659.75	\$250.97	
69, 916. 78	Profit and loss	69, 737. 24 -		\$179.54
101,325.56	Grand total	101, 396.99	71.43	
	• LIABILITIES.			
31, 300.00	Capital stock	31, 300.00		
70, 025. 56	Current liabilities	70,096.99	71.43	
101, 325.56	Grand total	101, 396. 59	71.43	

#### STATE UNIVERSITY RAILROAD COMPANY.

Item.	Column for Number Passengers, Tonnage, Car Mileage, Number of Cars, etc	Columns for Revenue and Rates.		
Passenger Traffic-		Dollars.	Cents	Mills.
Number of passengers carried earning revenue	14, 333			
Number of passengers carried one mile	140,790			
Number of passengers carried one mile per mile of road	13, 803			
Average distance carried-miles	9.82			
Total passenger revenue		3,824	24	
Average amount received from each passenger			26	681
Average receipts per passenger per mile			02	716
Total passenger earnings		4,666	99	
Passenger earnings per mile of road		448	75	
Passenger earnings per train mile			59	001
FREIGHT TRAFFIC-				
Number of tons carried of freight earning revenue	8, 174			
Number of tons carried one mile	81,740			
Number of tons carried one mile per mile of road	8,014			
Average distance haul of one ton	10. <b>C</b> O			
Total freight revenue		9,605	47	
Average amount received for each ton of freight		τ	17	512
Average receipts per ton per mile			11	751
Total freight earnings		9,605	47	
Freight earnings per mile of road		941	71	
Freight earnings per train mile		2	02	220
TOTAL TRAFFIC-				
Gross earnings from operation		14, 288	90	
Gross earnings from operation per mile of road		1,400	87	
Gross earnings from operation per train mile		I	12	867
Operating expenses		13,861	56	
Operating expenses per mile of road		1,358	97	
Operating expenses per train mile		1	09	570
CAR MILEAGE, ETC				-
Mileage of passenger cars	13,560	1		
Average number of passenger cars in train	1.71			
Average number of passengers in train	18			
Mileage of loaded freight cars—north or east	5, 741			

#### TRAFFIC AND MILEAGE STATISTICS .- North Carolina.

Item.	Column for Number Passengers, Tonnage, Car Mileage, Number of Cars etc.	umber sengers, nnage, Mileage, mber of		
Car Mileage, Etc.—Continued.		Dollars.	Cents	Mills.
Mileage of loaded freight cars-south or west	8,584			
Mileage of empty freight cars—north or east	3,687			
Mileage of empty freight cars—south or west	1,073			
Average number of freight cars in traiu	4.01			
Average number of loaded cars in train	3.01			
Average number of empty cars in train	1.00			
Average number of tons of freight in train	17.21			
Average number of tons of freight in each loaded car	5.70			
Average mileage operated during year	10.20			
TRAIN MILEAGE-				
Mileage of revenue passenger trains	6, 310			
Mileage of revenue mixed trains	6,280			
Mileage of revenue freight trains	40			
Total revenue train mileage	12,660			
Mileage of non-revenue trains	774			

#### TRAFFIC AND MILEAGE STATISTICS .- North Carolina-Continued.

# Yadkin Railroad Company.

Name of Directors.	Post-office Address.	Date of Expiration of Term.
D.R. Julian	Salisbury, N. C	)
J. S. Henderson	Salisbury, N. C	
Wm. Smithdeal	Salisbury, N. C	
F. J. Murdock	Salisbury, N. C	
L. W. Saunders	Charlotte, N. C	
S. H. Hearne	Albemarle, N. C	
J. M. Morrow	Albemarle, N.C	cessors are ap pointed.
D. N. Bennett	Norwood, N. C	
L. W. Coleman	Rockwell, N. C	
J. M. Odel1	Concord, N. C	
A. B. Andrews	Raleigh, N. C	

## DIRECTORS.

#### OFFICERS.

Title.	Name.	Location of Office.	
President	A.B Andrews	Raleigh, N.C.	
Vice-President	Theo.G.Kluttz	Salisbury, N. C.	
Secretary	H.W.Miller	Raleigh, N.C.	
Treasurer	H.C. Ansley	Washington, D. C.	
Assistant Secretary	A.H. Boyden	Salisbury, N.C.	
Auditor	A. H. Plant	Washington, D.C.	
Division Superintendent	W. B. Ryder	Charlotte, N.C.	

#### PROPERTY OPERATED-North Carolina.

	TERM	Miles of Line for	
NAME.	Each Class of Roads Named.		
AYadkin Railroad Total	Salisbury, N. C	Norwood, N C	41.00

Description.	Number of Shares Authorized.	Par Value of Shares.	Total Par Value Authorized.	Total Amount Issued and Outstanding.		
Capital stock—commou	12,500	\$50.00	\$625,000.00	\$625,000.00		
Manner of Payment for Capital Stock.						
Issued for construction - common				12, 500		

#### CAPITAL STOCK.

#### FUNDED DEBT.

#### MORTGAGE BONDS, MISCELLANEOUS OBLIGATIONS, AND INCOME BONDS.

CLASS OF BOND OR OBLIGATION.	Date ( f Issue.	When Due.		unt of orized sue	Amount Issued.	Amount Outstanding	Cash Real- ized on Amount Issued.
First mortgage	1890	1935	\$615,000.		\$615,000.0	0 \$615,000.0	No record.
					I	NTEREST.	
CLASS OF BOND OR OBLIGATION.			Rate Per Cent.	When Payable.	Amount Accrued Dur ing Year.	Amount Credited Dur- ing Year.	
First mortgage			6	Apr. & Oct.	\$36,900.00	\$36,900.00	

#### RECAPITULATION OF FUNDED DEBT.

			INTEREST.		
CLASS OF DEBT.	Amount Issued.	Amount Outstanding.	Amount Ac- crued During Year.	Amount 'Credited During Year.	
Mortgage bonds	\$615,000.00	\$615,000.00	\$36,900.00	\$36, 900.00	
Total	615,000.00	615,000.00	36,900.00	36,900.00	

### CURRENT ASSETS AND LIABILITIES.

## YADKIN RAILROAD COMPANY.

#### RECAPITULATION.

#### FOR MILEAGE OWNED.

<sup>®</sup> Account.	Total Amount Outstanding.	Apportion- ment to Railroads.	AMOUNT PER MILE OF LINE.		
			Miles.	Amount.	
Capital stock	\$625, coo	A11	41.00	\$15, 244	
Bonds	615,000	A11	41.00	15,000	
Tota1	1, 240, 000		41.00	30, 244	

## COST OF ROAD, EQUIPMENT, AND PERMANENT IMPROVEMENTS.

Item.	Expenditures During Year, Not Included in Operating Ex- penses, Charged to Construction or Equipment.	Total Cost to June 30, 1899.	Total Cost to June 30, 1900.	Cost Per Mile.
Total construction	\$8, 183. 20			
Total cost construction, equipment, etc, North Carolina	8,183.20	\$1,242,284.86	\$1, 250, 468. 06	\$30, 499. 22

#### INCOME ACCOUNT.

Gross earnings from operation	\$77, 381. 76	
Less operating expenses	51, 100. 19	
Income from operation		\$26, 281.57
Total income		26, 281. 57
DEDUCTIONS FROM INCOME-		
Interest on funded debt accrued	36,900.00	
Taxes	1, 203.96	
Total deductions from income		38,103.96
Deficit		11,822.39
Deficit from operations of year ending June 30, 1900		11,822.39
Deficit on June 30, 1899, [from "General Balance Sheet," 1899		
Report ]		316, 462.78
Deficit on June 30, 1900, [for entry on "General Balauce Sheet."]		328, 285. 17

205

.

Item.	Total Receipts.	Deductions, Account of Repayments, etc.	Actual Earning4.
Passenger-			
Passenger revenue	\$20, 415. 51		
Less repayments—	-		
Tickets redeemed			
Excess fares refunded }		\$41.72	
Other repayments	A MARTING	La Maria Maria	
Total deductions		41.72	
Total passenger revenue			\$20, 373.79
Mail			2, 099. 28
Express			1,053.96
Extra baggage and storage			109.95
Other items			65.03
Total passenger earnings			23, 702. 01
FREIGHT-			
Freight revenue	53, 740.98		
Less repayments—			
Overcharge to shippers	The second	114.19	in the second
Other repayments)			
Total deductions		114.19	
Total freight revenue			53,626.79
Total freight earnings			53, 626. 79
Total passenger and freight earnings			77, 328.80
OTHER EARNINGS FROM OPERATION-		and a state	
Rents not otherwise provided for			11.75
Other sources			41.21
Total other earnings			52.96
Total gross earnings from operation-N.C.			77, 381. 76
Total gross earnings from operation—en- tire line			77, 381. 76

#### EARNINGS FROM OPERATION-North Carolina.

.

### YADKIN RAILROAD COMPANY.

## OPERATING EXPENSES.

Item.	Amount.
RECAPITULATION OF EXPENSES—	
Maintenance of way and structures	\$15, 384. 96
Maintenance of equipment	7, 214.97
Conducting transportation	26,328.78
General expenses	2, 171.48
Grand total	51,100.19
Percentage of expenses to earnings—entire line	66.04
OPERATING EXPENSES-STATE OF NORTH CAROLINA-	
Maintenance of way and structures	15, 384. 96
Maintenance of equipment	7, 214.97
Conducting transportation	
General expenses	2,171.48
Taxes (including war revenue)	I,203.96
Total	
Percentage of expenses to earnings-North Carolina	67.59

## COMPARATIVE GENERAL BALANCE SHEET.

JUNE 30, 1899.		YEAR ENDING	JUNE 30, 1900.
Total.	ASSETS.	Total.	Increase.
\$1, 242, 284. 86	Cost of road	\$1,250,468.06	\$8,183.20
	OTHER ASSETS.		
316, 462. 78	Profit and loss	328, 285. 17	11,822.39
1, 558, 747.64	Grand total	1, 578, 753. 23	20,005.59
	LIABILITIES.		
625,000.00	Capital stock	625,000.00	<u> </u>
615,000.00	Funded debt	615,000.00	
318, 747.64	Current liabilities	338, 753.23	20, 005. 59
1, 558, 747. 64	Grand total	I, 578, 753. 23	20,005.59

Item.	Column for Number Passengers, Tonnage,Car Mileage, Number of Cars, etc.	Columns for Revenue and Rates.		
Passenger Traffic-		Dollars.	Cents	Mills.
Number of passengers carried earning revenue	41,255			
Number of passengers carried one mile	696,685			
Number of passengers carried one mile per mile of road	16,992			
Average distance carried	16.89			
Total passenger revenue		20, 373	79	
Average amount received from each passenger			49	385
Average receipts per passenger per mile			02	924
Total passenger earnings		23,702	OI	
Passenger earnings per mile of road		578	10	
Passenger earnings per train mile	, , ,	575	87	207
FREIGHT TRAFFIC—	1			207
Number of tons carried of freight earning revenue	46,304			
Number of tons carried one mile				
Number of tons carried one mile per mile of road				
Average distance haul of one ton				
Total freight revenue				
		53, 626	79	
Average amount received for each ton of freight		I	15	565
Average receipts per ton per mile			04	358
Total freight earnings		53,626	79	
Freight earnings per mile of road		1,307	97 -	
Freight earnings per train mile		2	76	398
TOTAL TRAFFIC-				
Gross earnings from operation		77,499	28 .	
Gross earnings from operation per mile of road		1,890	23 .	
Gross earnings from operation per train mile		I	66	375
Operating expenses		51,100	19.	
Operating expenses per mile of road		1,246	35 -	
Operating expenses per train mile		I	09	702
CAR MILEAGE, ETC-				
Mileage of passenger cars	72,482			
Average number of passenger cars in train	2.67			
Average number of passengers in train	26			
Mileage of loaded freight cars—north or east	66, 333			
Mileage of loaded freight cars—south or west	65,358			
Mileage of empty freight cars—north or east	14, 286			

## TRAFFIC AND MILEAGE STATISTICS .- North Carolina.

## DANVILLE AND WESTERN RAILWAY COMPANY.

Item.	Column for Number Passengers, Tonnage Car Mileage, Number of Cars, etc.	Columns an	for Re d Rates	
CAR MILEAGE, ETCContinued.		Dollars	Cents	Mills.
Mileage of empty freight cars—south or west	17,470			
Average number of freight cars in train	8.42			
Average number of loaded cars in train	6.79			
Average number of empty cars in train	1.63			
Average number of tons of freight in train	63.42			
Average number of tons of freight in each loaded car	9.34			
Average mileage operated during year	41.00			
TRAIN MILEAGE-			V	
Mileage of revenue passenger trains	20, 732			
Mileage of revenue mixed trains	25, 789	·····		
Mileage of revenue freight trains	60			
Total revenue train mileage	46, 581			
Mileage of non-revenue trains	17,081			

#### TRAFFIC AND MILEAGE STATISTICS-Continued.

# Danville and Western Railway Company.

Title.	Name.	Location of Office.
President	A. B Andrews	Raleigh, N.C.
Secretary	H. W. Miller	Raleigh, N. C.
Treasurer, Superintendent, etc.	G.K.Griggs	Danville, Va.

### OFFICERS.

## N. C. CORPORATION COMMISSION.

#### PROPERTY OPERATED.

TERMINALS		
From-	To	Miles.
Danville, Va D. M. and S. W—Leaksville Junction Total	Stuart, Va Leaksville, Va	75 8 83

#### CAPITAL STOCK.

Capital stock	\$368,600.00
Capital stock per mile	4,441.00

#### FUNDED DEBT.

Funded debt	\$1,052,000.00
Funded debt per mile	12,675.00

#### CURRENT ASSETS AND LIABILITIES.

Assets	\$12, 362. 30
Liabilities	472, 248.82
Balance current liabilities	459, 886. 52

#### INCOME ACCOUNT.

Gross earnings from operation		\$119, 136. 75
Less operating expenses		87,709.46
Income from operations		31, 427. 29
Interest on funded debt	\$52,600.00	
Taxes	5,072.02	
Total deductions		57.672.02
Deficit		26, 244. 73
Deficit June 30, 1899	396,111.86	
Deficit June 30, 1900	1 100 01	
Denere June 30, 1900	1 100 01	

#### EARNINGS FROM OPERATION.

Passenger earnings		\$44,003.83
Freight earnings		73,943-99
Total freight and passenger earnings		117,947.82
Earnings-North Carolina	11, 484. 78	
Operating expenses—North Carolina	8,455.19	
Percentage of expenses to earnings		73.62

# North and South Carolina Railroad Company.

#### OFFICERS.

Name.	Location of Office.
A. B. Andrews	Raleigh, N.C.
Josiah F. Hill	New York
H. C. Ansley	Washington, D. C.
R.D.Lankford	New York.
H. E. Hutchens	Lawrenceville, Va.
	A. B. Andrews Josiah F. Hill H. C. Ansley R. D. Lankford

## PROPERTY OPERATED.

Virgilina to Copper Mines (miles	)	. 62
----------------------------------	---	------

#### CAPITAL STOCK.

Capital stock	\$50,000.00
Capital stock per mile	10, 822. 59
Cost of road	- 10,822.59

#### INCOME ACCOUNT.

Gross earnings from November 13, 1899	\$676.70
Operating expenses from November 13, 1899	918.46
Deficit	241.76
Taxes	9.81
Total	251.57

# MISCELLANEOUS RAILROADS.

## Aberdeen and Ashboro Railroad Company.

Name of Director.	Post-office Address.	Date of Expiration of Term.
Henry A. Page	Aberdeen, N. C	
Robert N. Page	Biscoe, N C	
J. R. Page	Biscoe, N.C	
Frank Page	Biscoe, N. C	
W. H. Page	New York City	
N. A. McKeethan	Aberdeen, N. C	

#### DIRECTORS.

#### OFFICERS.

Title.	Name.	Location of Office.
President	Henry A. Page	Aberdeen, N. C.
Secretary and Treasurer	Robert N. Page	Biscoe, N. C
Attorney	W. C. Douglass	Carthage, N.C.
Auditor	Frank Page	Biscoe, N. C.
General Manager	J. R. Page	Biscoe, N. C.
Traffic Manager, etc	Henry A. Page	Aberdeen, N.C

### PROPERTY OPERATED.

Aberdeen and Ashboro-from Aberdeen to Ashboro, N. C	55. 20 miles
Aberdeen and Ashboro-Biscoe to Mt, Gilead	21.30 miles
Tota1	76.50 miles

## ABERDEEN AND ASHBORO RAILROAD COMPANY. 213

#### CAPITAL STOCK.

"Capital Stock—common—number of shares authorized	6, 500
Par value of shares	\$100.00
Total par value authorized	650, 000. 00
Total amount issued and outstanding	250,000.00
Total number shares issued and outstanding	2, 500
Total cash realized	\$190,000.00
Capital stock per mile	3, 267. 97
Dividend of 6 per cent declared.	

#### FUNDED DEBT.

Amount issued	\$80,000.00
Date of issue, 1890. When due, 1910.	
Rate of interest, 6 per cent, payable January and July.	
Miscellaneous obligations	8,696.25
Total debt per mile	1, 154. 42
	1,154.4

#### CURRENT ASSETS.

Balance on cash assets	\$6,303.78
------------------------	------------

# INCOME ACCOUNT.

Gross earnings from operation	\$145,961.09	
Less operating expenses	84,461.98 .	
Income from operation		\$61, 499. 11
DEDUCTIONS FROM INCOME-		
Interest on funded debt accrued	6,600.00	
Taxes	1,657.95	
Permanent improvements	6,600.00	
Total deductions from income		14,857.95
Net income		46,641.16
Dividends, 6 per cent, common stock	15,000.00	
Other payments from net income—current liabilities paid	31,057.86	
Total		46,057.86
Surplus from operations of year ending June 30, 1900		583.30
Surplus on June 30, 1899, [from "General Balance Sheet," 1899 Report]		5, 526. 10
Surplus on June 30, 1900, [for entry on "General Balance Sheet."]		6,009.00

78

Item.	Total Receipts.	Deductions, Account of Repayments, etc	Actual Earnings.
PASSENGER-	a second ten i	and the second second	
Passenger revenue	\$16,083.91		
Less repayments		\$29. 20	
Total passenger revenue			\$16,054.71
Mail			2,703.36
Express			252.05
Total passenger earnings			19,010.12
FREIGHT-			
Freight revenue	127, 240. 17		
Less repayments—			
Overcharge to shippers		350.25	
Other repayments		809.84	
Total deductions		1, 160.09	
Total freight earnings			126, 080. 08
Total passenger and freight earnings			145, 090. 20
OTHER EARNINGS FROM OPERATION-	12.73	1000	
Telegraph companies			871.89
Total other earnings			871.89
Total gross earnings from operation—N. C.			145,961 09

#### EARNINGS FROM OPERATION.

### COST OF ROAD, EQUIPMENT AND PERMANENT IMPROVEMENTS.

Cost to June 30, 1899	\$332, 476. 02
Cost to June 30, 1900	372, 774.71

## RECAPITULATION OF EXPENSES.

Maintenance of way and structures	\$23, 807.72
Maintenance of equipment	19, 244. 28
Conducting transportation	31, 717. 30
General expenses	9,692.60
Grand total	84,461.98

3.

.

# Aberdeen ang Rockfish Railroad Company.

s<del>4</del>.

Name of Directors.	Post-office Address.	Date of Expiration of Term.
John Blue	Aberdeen, N. C	June 30, 1900.
N. S. Blue	Aberdeen, N. C	June 30, 1900.
N. A. McKeethan	Biscoe, N. C	June 30, 1900.
A. D. McLean	Aberdeen, N. C	June 30, 1900.
R. N. Page	Biscoe, N. C	

#### DIRECTORS.

#### OFFICERS.

Title.	Name.	Location of Office.
Chairman of the Board	John Blue	Aberdeen, N.C.
President	John Blue	Aberdeen, N. C.
Secretary and Treasurer	N.S.Blue	Endon, N. C.
Auditor	A.D.McLean	Aberdeen, N.C
General Manager	John Blue	Aberdeen, N. C
Chief Engineer	C. H. Scott	Warrenton, N. C
General Superintendent	C. N. Blue	Aberdeen, N. C.
Attorney	U. L. Spence	Carthage, N.C.

#### PROPERTY OPERATED.

	TERMINALS.		Miles of Linefor
NAME.	From-	To	Each Road Named
Aberdeen and Rockfish Railroad	Aberdeen	Townsend	30.00 8.50
Total			38.50

#### N. C. CORPORATION COMMISSION.

## CAPITAL STOCK.

Capital stock-common-number of shares authorized	2,900.00
Par value of shares	\$50.00
Total par value authorized	145,000.00
Total amount issued and outstanding	100,000.00
LIABILITIES	
Balance current liabilities	28, 300. 98
Cost of road and equipment June 30, 1899	79, 386. 67
Cost of road and equipment June 50, 1900	124, 686. 98
Cost per mile	3, 238. 59

#### INCOME ACCOUNT.

Gross earnings from operation	\$32, 728.46	
Less operating expenses	17, 710.95	
Total income		\$15,017.51
DEDUCTIONS FROM INCOME-		
Interest on interest-bearing current liabilities accrued		855.00
Taxes	466.53	
Permanent improvements	1,614.44	
Total deductions from income		2,935.97
Net income		12,081.54

#### OPERATING EXPENSES.

Maintenance of way and structures	\$5, 241. 89
Maintenance of equipment	3, 165. 50
Conducting transportation	6, 106. 13
General expenses	3, 197.45
Grand total	17, 710.95

# Atlantic and North Carolina Railroad Company.

Name of Director.	Post-office Address,	Date of Expiration of Term.
James A. Bryan	New Bern, N. C	1
J. A. Meadows	New Bern, N. C	
W. M. Webb	Morehead City, N.C	
L. Harvey	Kinston, N. C	
Samuel C. Sugg	Snow Hill, N. C	
T.C. Whitaker	Trenton, N. C	September 27, 1900.
James A. Westbrook	Mt. Olive, N. C	
Lewis G. Daniels	Bayboro, N. C	
C. E. Foy	New Bern, N. C	
Henry Weil	Goldsboro, N. C	
E.C. Duncan	Beaufort, N.C	]
		1

#### DIRECTORS.

#### OFFICERS.

Title.	Name.	Location of Office.
President	James A. Bryan	New Bern, N. C.
Secretary-Treasurer	M. Manly	New Bern, N.C.
Attorney, or General Counsel	C. L. Abernathy	New Bern, N. C.
Auditor	S. I. Wooten	New Bern, N. C.
General Superintendent	S. L. Dill	New Bern, N. C.
General Freight Agent	S. L. Dill	New Bern, N.C.
General Passenger Agent	S. L. Dill	New Bern, N.C.

#### PROPERTY OPERATED-State of North Carolina.

	TERMINALS.			
N · ME.	From—	To—	Each Road Named.	
Atlantic and North Carolina R. R	Goldsboro, N. C	Morehead City, N. C	95.00	
* Vtal			95.00	

	Number of Shares Authorized. of Shares.		Total Par Value	Total Amount		DS DECLAR- ING YEAR.
DESCRIPTION.		Authorizod	Issued and Outstanding,	Rate Per Cent.	Amount.	
Capital stock-common _	18,000	\$100.00	\$1,800,000.00	\$1,797,200.00	2	\$35, 944, 00
Total	18,000	100.00	1,800,000.00	1,797,000.00		35, 944, 00-

#### CAPITAL STOCK.

#### FUNDED DEBT.

#### MORTGAGE BONDS, MISCELLANEOUS OBLIGATIONS, AND INCOME BONDS.

CLASS OF BOND OR OBLIGATION.	Date of Issue.	When Due	Amount of Authorized Issue.	Amount Issued.	Amount Outstanding.	Cash Real- ized on Amount Issued.
Carp'n Bonds	1887	1917	\$325,000.00	\$325,000.00	\$325,000.00	\$325,000.00
Total			325,000.00	325,000.00	325,000.00	325,000.00
Grand total			325,000.00	325,000.00	325,200.00	325,000.00

	INTEREST.					
CLASS OF BOND OR OBLIGATION.	Rate.	When Payable,	Amount Ac- crued During Year.	Amount Paid During Year.		
Carp'n Bond	6	July and Jan.	\$19, 500. 00	\$19,500.00		
Total			19, 500.00	19, 500.00		
Grand total			19,500.00	19, 500. 00		

#### RECAPITULATION OF FUNDED DEBT.

,

			INTEREST.		
CLASS OF DEBT.	Amount Issued.	Amount Outstanding.	Amount Accrued Dur- ing Year.	Amount Paid During Year.	
Mortgage bonds	\$325,000.00	\$325,000.00	\$19,500.00	\$19,500.00	
Tota1	325,000.00	325,000.00	19, 500, 00	19, 500.00	

#### CURRENT ASSETS AND LIABILITIES.

ASSETS.	
Cash	\$654.45
Due from agents	5,008.76
Net traffic balances due from other companies	16, 875. 30
Total—cash and current assets	22, 538. 51
Balance-current liabilities	40, 118. 24
Total	62, 651. 75
LIABILITIES.	
Loans and bills payable	45,000.00
Audited vouchers and accounts	
Dividends not called for	2, 155.00
Matured interest coupons unpaid	
Total-current liabilities	62,656.75
Total	62, 656. 75

Materials and supplies on hand, \$11,355.31.

#### RECAPITULATION.

#### A. FOR MILEAGE OWNED.

	Total Amount	AMOUNT PER MILE OF LINE		
ACCOUNT.	Outstand ing.	Miles.	Amount.	
Capital stock	\$1,797,200.00	95.00	\$18,918.00	
Bonds	325,000.00	95.00	3,421.00	
Total	2, 122, 200.00	95.00	22,339.00	

#### B. FOR MILEAGE OPERATED.

NAME OF ROAD.	Capital Stock	Funded Debt.	Total.	AMOUNT PER	MILE OF LINE.
NAME OF ROAD.	Capital Stock	Funded Debt.	I otal.	Miles.	Amount.
A. and N. C. R. R	\$1,797,200.00 1,797,200.00	\$325,000.00	\$2, 122, 200. 00 2, 122, 200. 00	95.00 95.00	\$22, 338.00 22, 338.00

	EXPENDITUR YEA				C. Ipair	
ітем.	Included in Operating Expenses Charged to Income Account as Permanent Improve- ments.		Total Cost to June 30, 1899	Total Cost to June 30, 1900	Cost Per Mile.	
CONSTRUCTION-						
Engineering			\$2, 177, 027.98	\$2, 177, 027. 98	\$22,916.08	
Right-of-way and station grounds	\$13,638.64					
Real estate		\$8, 280. 60				
Track scales	66.52	932.64	1			
Bridges, trestles and culverts	4,978.02					
Ties	4,895.83					
Rails		9,987.00				
Frogs and switches	412.02					
Track-laying and surfacing		2, 141.89				
Crossings, cattle guards and signs_	1,033.03	245.36				
Station buildings and fixtures	2,391.78	21,403.67				
Shops, round-houses and turn- tables	2, 350. 76.	3, 618. 35				
Shop machinery and tools	2, 258. 18	4,452.55				
Water and fuel stations	2,057.85					
Docks and wharves	45.65					
Miscellaneous structures	220.48					
Legal expenses	2,786.57					
General expenses	81, 173.85	202.50				
Total construction	118, 309. 18	51, 264. 56	2,177,027.98	2, 177, 027.98	22,916.08	
EQUIPMENT-						
Locomotives	5, 574. 33	23,098.50				
Passenger cars	5,679.70	12,734.68				
Sleeping, parlor and dining cars,	3,079.70	1			-	
baggage, express, postal cars	138.97	4, 216.18				
Freight cars	7,911.02	9,081.75		 		
Other cars of all classes	209.39	1,604.27				
Total equipment	19, 513. 41	50, 735.38				
Total construction	118, 309. 18	51, 264. 56	2,177,027.98	2, 177, 027. 98	22,916.08	
Grand total cost construction, equipment, etc	137,822.59	101, 999. 94	2, 177,027.98	2, 177, 027. 98	22,916.08	
Total cost construction, equip- ment, etc—State of N. C	137,822.59	101, 999. 94	2, 177, 027.98	2, 177, 027. 98	22,916.08	

## COST OF ROAD, EQUIPMENT, AND PERMANENT IMPROVEMENTS.

## INCOME ACCOUNT.

Gross earnings from operation	\$215, 735.66	
Less operating expenses	137, 822. 59	
Income from operation		\$7-,913.07
Total income		77,913.07
DEDUCTIONS FROM INCOME-		
Interest on funded debt accrued	19, 500, 00	
Taxes	5,259.75 -	
Permanent improvements	101,999.94	
Other deductions	1,330.00	
Total deductions from income		128,089.69
Deficit		50,176.62
Dividends, 2 per cent, common stock	35,944 00 -	
Total		35,944 00
Deficit from operations of year ending June 30, 1900		86, 120, 62
Surplus on June 30, 1899, [from "General Balance Sheet," 1899		
Report ]	-	95, 894. 79
Additions for year		181,915.41
Deductions for year		167, 205.67
Surplus on June 30, 1900, [for entry on "General Balance Sheet."]		14,709.74

ž

Item.	Total Receipts.	Deductions, Account of Repayments, etc.	Actual Earnings.
Passenger-	-		
Passenger revenue	\$64,810.55		
Total passenger revenue			\$64, 810. 55
Mail	8, 737. 27		
Express	11,704.87		20,442.14
Total passenger earnings			85, 252.69
FREIGHT-			
Freight revenue	130, 787. 71		
Less repayments—			
Overcharge to shippers	2,430.30		
Total deductions		\$2,430.30	
Total freight revenue			128,357.41
Total freight earnings			128, 357. 41
Total passenger and freight earnings			213,610.10
OTHER EARNINGS FROM OPERATION-			
Rents not otherwise provided for	239,67		
Other sources	1,885.89		
Total other earnings			2, 125. 56
Total gross earnings from operation-N. C.		·	215,735.66
Total gross earnings from operation—en- tire line			215, 735.66

4

## EARNINGS FROM OPERATION.

1

### OPERATING EXPENSES.

RECAPITULATION OF EXPENSES-ENTIRE LINE-	
Maintenance of way and structures	\$32, 770. 43
Maintenance of equipment	22,670.45
Conducting transportation	67. 246. 57
General expenses	15, 135. 16
Grand total	137, 822. 59

JUNE 30, 1899.		YEAR ENDING JUNE 30, 1900.		
Total.	ASSETS.	Total.	Increase.	Decrease
\$2, 177, 027. 98	Cost of road	\$2, 177, 027.98		
53,694.52	Cash and current assets	22,538.51		\$31, 156.01
2, 230, 722. 50	Grand total/	2, 199, 566.49		31, 156.01
	LIABILITIES.		the state of the state	
1, 797, 200.00	Capital stock	1, 797, 200.00		
325, 000. 00	Funded debt	325,000.00		
12,627.•71	Current liabilities	62, 656. 75	\$50,029.04	
<b>9</b> 5, <sup>8</sup> 94- 79	Profit and loss	14,709.74		81, 185.05
2, 230, 722. 50	Grand total	2, 199, 566. 49	<u></u>	31, 156.01

## COMPARATIVE GENERAL BALANCE SHEET.

Coh Ni Pass Item. Mi Nur Ca		Columns for Revenue and Rates,		
PASSENGER TRAFFIC-		Dollars.	Cents	Mills.
Number of passengers carried earning revenue	79,643			
Total passenger revenue		64,810	55	
Average amount received from each passenger			82	411
Total passenger earnings		85, 252	69	
Passenger earnings per mile of road		897	39	674
Passenger earnings per train mile			66	229
FREIGHT TRAFFIC-	(Linkerthere			
Number of tons carried of freight earning revenue	109,750			
Total freight revenue		128,357	41	
Total freight earnings		I	16	953
Average amount received for each ton of freight		128,357	41	
Freight earnings per mile of road		1,351	13	063
Freight earnings per train mile		I	58	356-
TOTAL TRAFFIC-				
Gross earnings from operation		215, 735	66	
Gross earnings from operation per mile of road		2,270	90	168.
Gross earnings from operation per train mile		I	43	436.
Operating expenses		137, 822	• 59	
Operating expenses per mile of road		I,450	76	411
Operating expenses per train mile			91	634
Income from operation		77,913	07	
Income from operation per mile of road		820	13	789

## TRAFFIC AND MILEAGE STATISTICS.

## Atlanta, Knoxville and Northern Railway Company.

## PROPERTY OPERATED.

TERMINALS.		Miles.	
From-	To-	Miles.	
Marietta, Ga	Knoxville, Tenn	204.65	
Blue Ridge, Ga	Murphy, N. C	23.45	
Total		228, 10	
Miles in North Carolina		13. 20.	
Blue Ridge, Ga Total	Murphy, N. C	228.	

## CAPITAL STOCK.

Description.	Amount
Capital stock	\$3,000,000.00
Capital stock per mile	13, 152.00

#### FUNDED DEBT.

Item.	Amount.
Funded debt	\$2, 500, 000, 00
Funded debt per mile	10,960.00

## COST OF ROAD, EQUIPMENT, Etc.

Item.	Amount.
Cost of road	\$5,000,000.00
Expenditures on road during year in North Carolina	5, 413.66

#### N. C. CORPORATION COMMISSION.

Gross earnings from operation	\$418, 354. 39	
Operating expenses	299, 475. 49	
Income from operation		\$118,878.90
DEDUCTIONS FROM INCOME-	KURDE (DES)	a. 10
Interest on funded debt	125,000.00	
Interest on current liabilities	892.16	
Taxes	11,994.65	
Permanent improvements	90, 227.64	
Total deductions		228, 114.45
Deficit		109,235.55

#### INCOME ACCOUNT.

#### EARNINGS FROM OPERATION.

Total earnings-North Carolina	\$5, 081. 27
Operating expenses- North Carolina	18, 801.06

# Cashie and Chowan Railroad Company.

#### OFFICERS.

Title.	Name.	Location of Office.
President	W. H. Taylor	Norfolk, Va.
Secretary	R. E. Crouch	Portsmouth, Va.
Treasurei	J. C. Johnson	Baltimore, Md.
Attorney	F. D. Winston	Windsor, N. C.

#### PROPERTY OPERATED.

Main terminal at Howard, N.C , on Cashie River—runs towards Chowan River—main line (miles)	10.00
Sidings (miles)	11.00
Capital stock	\$100,000.00
Cost of road	48,000.00
Cost of equipment	20,000.00
Gross earnings*	12,000.00
Operating expenses *	12,000.00
Employees	25

\* Road proper is allowed only enough to pay expenses. Lumber road.

## Cape Fear and Northern Railway Company.

Names of Directors.	Post-office Address.	Date of Expiration of Term.
J. E. Stagg	Durham, N. C	]
Geo. W. Watts	Durham, N. C	
J.C. Kilgo	Durham, N. C	When successors are
J.C. Angier	Apex, N. C	elected.
H. E. Norris	Raleigh, N. C	
T. F. Wilkinson	Cary, N. C	]

OFFICERS.

#### DIRECTORS.

Title.	Name.	Location of Office.
Chairman of the Board	J.E. Stagg	Durham, N. C.
President	B. N. Duke	Durham, N.C.
First-Vice President	J.E.Stagg	Durham, N. C.
Secretary-Treasurer	J.C. Angier	Apex, N.C.
Attorney, or General Counsel	W.E.Norris	Raleigh, N. C.
Auditor	T. F. Wilkinson	Cary, N.C.
General Manager	J. C. Angier	Apex, N. C.
Chief Engineer	G. E. Lemmon	Apex, N.C.
Superintendent	G. E. Lemmon	Apex, N. C.
Traffic Manager	J.C. Angier	Apex, N. C.
General Freight Agent	J. C. Angier	Apex, N.C.
General Passenger Agent	J.C. Angier	Apex, N.C.

#### PROPERTY OPERATED-State of North Carolina.

NAME.	TERMI	INALS.	Miles of Line for Each	Miles of Line for Each	
	From-	То —	Road Named.	Class of Roads Named.	
The Cape Fear and Northern Railway Co.	Apex, N. C	Angier, N. C	20,00	20.00	
Total			20,00	20.00	

## N. C. CORPORATION COMMISSION.

#### CAPITAL STOCK.

Description.	Number of Shares Authorized.	Par Val Share		Total Par Value Authorized.	Total Amount Issued and Outstanding.
Capital stock-common	1,000	8	00 00	\$100,000	.09 \$100,000.00
Total	1,000		100.00	100,000	.00 100,000.00
Manner of Payment for Capital Stock.		Total Number Shares Issued and Outstanding.		Total Cash Realized.	
Issued for cash-common				1,000	\$100,000.00
Tots.1				1,000	100,000.00

#### CURRENT ASSETS AND LIABILITIES.

.

ASSETS,	Amount.
Cash	\$2,328.18
Due from agents	35.14
Due from solvent companies and individuals	511.18
Total	2,874.50
LIABILITIES.	
Miscellaneous	156.00
Total—current liabilities	156.00
Balance-cash assets	2, 718. 50
Total	2,874.50

#### RECAPITULATION.

#### A. FOR MILEAGE OWNED.

ACCOUNT.	Total Amount Outstanding.	Apportion- ment to Railroads.	AMOUNT PER MILE OF LINE.	
			Miles.	Amount.
Capital stock	\$100,000.00	All	20,00	\$5,000.00
Total	100,000.00		20 00	5,000.00

#### B. FOR MILEAGE OPERATED

NAME OF ROAD.	Capital Stock.	Total	AMOUNT PER MILE.	
			Miles	Amount.
The Cape Fear and Northern Rwy. Co Grand total	\$100,000.00	\$100,000.00 100,000.00	20.00	\$5.000.00 5,000.00

228

Item.	Expenditures During Year Not Included in Oper- ating Expenses, Chargeo to Construction or Equipment.	Total Cost to June 30, 1899	Total Cost to June 30, 1900.	Cost Per Mile.
Construction-				
Engineering	\$2,056.03			
Right-of-way and staticn grounds	2,075.74			
Grading	17, 040, 58			
Bridges, trestles and culverts	1,611.94			
Ties	12, 537. 58			
Rails	34, 109.90			
Track fastenings	4, 092, 94			
Frogs and switches	1, 113. 35			
Track laying and surfacing	7,527.45			
Crossings, cattle guards and signs_	195.46			
Station buildings and fixtures	2, 883. 25			
Shop machinery and tools	61.07			
Water stations	486,65			
Miscellaneous structures	161,80			
Legal expenses	/ 207.60			
General expenses	3, 312. 22			
Total construction	89, 473. 56	\$88,972.00	\$89,473.56	\$4,473.68
EQUIPMENT-				
Locomotives	9, 160. 85			
Passenger cars	1,800.00			
Combination cars	1, 300.00			·
Freight cars	9,735.30			
Total equipment	21,996.15	14, 628. 20	21,996,15	1,099.81
Total construction		88,972.00	89,473.56	4, 473. 68
Grand total cost construction, equipment, etc		103, 600. 20	111,469.71	5, 573. 49
Total cost construction, equip ment, etc —N. C		103,600.20	111, 469. 71	5 <b>, 573. 49</b>

## COST OF ROAD, EQUIPMENT AND PERMANENT IMPROVEMENTS.

#### INCOME ACCOUNT.

Gross earnings from operation	\$25,922.80	
Less operating expenses	11,727.79	
Income from operation		\$14, 195.01
Total income		14, 195.01
DEDUCTIONS FROM INCOME-		
Taxes	235.61	
Net income		13,959.40
Surplus from operations of year ending June 30, 1900		13,959.40
Surplus on June 30, 1899 [from "General Balance Sheet," 1899 Report]		941 81
Surplus on June 30, 1900 [for entry on "General Balance Sheet "]		14,901.21

Item.	Total Receipts.	Deductions, Account of Repayments, etc.	Actual Earnings.
Passenger-			
Passenger revenue	\$1,892.02		
Total passenger revenue Mail			\$1,892.02 436.96
Total passenger earnings			2, 328.98
FREIGHT-			
Freight revenue	23, 358.44		
Total freight revenue			23,358.44
Total passenger and freight earnings			25, 687. 42
OTHER EARNINGS FROM OPERATION-			
Car mileage-balance			215.38
Other sources			20.00
Total other earnings			235.38
Total gross earnings from operation—N. C			25,922.80
Total gross earnings from operation—entire line			25, 922. 80

#### EARNINGS FROM OPERATION-North Carolina.

•

#### OPERATING EXPENSES.

OPERATING EXPENSES-STATE OF NORTH CAROLINA.		
Maintenance of way and structures	\$2,935.84	
Maintenance of equipment	221.63	
Conducting transportation	4,029.99	
General expenses	4, 540. 33	
Total	11,727.79	
Percentage of expenses to earnings-North Carolina	43.56	

<b>JUNE</b> 30, 1899.		YEAR E	ENDING JUNE 30,	1900.
Item.	ASSETS.	Item.	Increase.	Decrease.
\$88,972.00	Cost of road	\$89, 473. 56	\$501.56	
14,628.20	Cost of equipment	21,996.15	6, 367.95	
713.00	Lands owned!	713.00		
1, 174.73	Cash and current assets	2,874.50	1,699.77	
105, 487.93	Grand total	115,057.21	9, 569.28	
	LIABILITIES.			
100,000.00	Capital stock	100,000.00		
4,546.12	Current liabilities	156.00		4, 390, 12
941.81	Profit and loss	14,901.21	13,959.40	
105, 487.93	Grand total	115, 057, 21	13,959.40	4, 390. 12

## COMPARATIVE GENERAL BALANCE SHEET.

Item.	Column for Number Passengets. Tonuage, Car Mileage, Number Cars, etc.	Columns for Revenue and Rates.		
Passenger Traffic—	No. of Street of Street	Dollars.	Cents	Mills.
Number of passengers carried earning revenue	6,822			
Number of passengers carried one mile	70, 586			
Number of passengers carried one mile per mile of road	3, 529			
Average distance carried—miles	10.35			
Total passenger revenue		1,892	02	
Average amount received from each passenger			27	734
Average receipts per passenger per mile			02	680
Total passenger earnings		2,328	98	
Passenger earnings per mile of road		116	44	900
Passenger earnings per train mile			18	310
FREIGHT TRAFFIC-			-	
Number of tons carried of freight earning revenue	24,700			
Number of tons carried one mile	335, 485			
Number of tons carried one mile per mile of road	16, 774			
Average distance haul of one ton-miles	13.58			
Total freight revenue		23, 358	44	
Average amount received for each ton of freight			94	569
Average receipts per ton per mile			06	963
Total freight earnings		23,358	44	
Freight earnings per mile of road		1, 167	92	200
Freight earnings per train mile		I	83	636
TOTAL TRAFFIC-				
Gross earnings from operation		25, 922	80	
Gross earnings from operation per mile of road		1, 296	14	
Gross earnings from operation per train mile		. 2	03	796
Operating expenses		11,727	79	
Operating expenses per mile of road		586	38	950
Operating expenses per train mile			92	199
Income from operation		14, 195	01	
Income from operation per mile of road		709	75	050
CAR MILEAGE, ETC				
Average number of passengers in train	. 6			
Mileage of loaded freight cars—north or east	18, 796			
Mileage of loaded freight cars-south or west	8. 300			

TRAFFIC AND MILEAGE STATISTICS.

### CAPE FEAR AND NORTHERN RAILWAY COMPANY.

• Item.	Column for Number Passengers, Tonnage, Car Mileage Number of Cars, etc	nber ngers, ge, Car age ber of		
CAR MILEAGE, ETCContinued.		Dollars.	Cents	Mills.
Mileage of empty freight cars—north or east	5,459			
Mileage of empty freight cars—south or west	15, 583			
Average number of freight cars in train	3.78			
Average number of loaded cars in train	2.13			
Average number of empty cars in train	• 1.65			
Average number of tons of freight in train	26.37			
Average number of tons of freight in each loaded car	12.38			
Average mileage operated during year	20.00			
TRAIN MILEAGE-				
Mileage of revenue mixed trains	12,720			
Total revenue train mileage	12,720			

## TRAFFIC AND MILEAGE STATISTICS-Continued.

Commodity.	Freight Originating on this Road.	Freight Received from Con- necting Roads and other Carriers.	d <sup>1-</sup> Total 1d Freight Tonnag	
PRODUCTS OF AGRICULTURE—	Whole Tons	Whole Tons.	Whole Tons	Per Cent.
Grain		262	262	1.06
Flour		182	182	.74
Other mill products		138	138	. 56
Нау		. 99	99	.40
Tobacco	2		2	.01
Cotton	42		42	. 17
Fruit and vegetables	6 2	8	10	.04
PRODUCTS OF ANIMALS-				
Packing house products		37	37	. 15
PRODUCTS OF FOREST-				
Lumber	18, 723		18, 723	75.80
Cross-ties	293		293	1. 19
Logs	812		812	3.29
MANUFACTURES-				
Naval stores	162		162	.65
Other castings and machinery		73	73	. 30
Bar and sheet metal		6	6	.02
Cement, brick and lime		52	52	.21
Agricultural implements		12	12	.05
Wagons, carriages, tools, etc		18	18	.07
Household goods and furniture	7	· 13	20	. 08
Merchandise-				
Merchandise	. 8	257	265	1.07
MISCELLANEOUS-				i zna
Other commodities not mentioned above	2, 129	1, 363	3, 492	14.14
Total tonnage—North Carolina	22, 180	2,520	24, 700	100.00
Total tonnage—entire line	22, 180	2,520	24, 700	100.00

### FREIGHT TRAFFIC MOVEMENT.

## Carolina and Northwestern Railway Company.

Name of Directors.	Post-office Address.	Date of Expiration of Term.
J. L. Agurs	Chester, S. C	]
T. H. White	Chester, S. C	
J. H. Marion	Chester, S. C	
W. Holmes Hardin	Chester, S. C	September, 1900.
J.F. Wallace	Yorkville, S. C	
George A. Gray	Gastonia, N. C	
J. A. Martin	Hickory, N. C	J

#### ORGANIZATION.

#### OFFICERS.

Title.	Name.	Location of Office.
Chairman of the Board	Wm, A, Barber	35 Nassau St., New York.
President	Wm. A. Batber	35 Nassau St., New York.
Secretary	J. J. McLure	Chester, S. C.
Treasurer	M.S.Lewis	Chester, S.C.
Attorney, or General Counsel	J. H. Marion	Chester, S. C.
Auditor Assistant Auditor}	E.F. Reid In charge of traffic}	Chester, S. C.
General Manager	L. T. Nichols	Chester, S. C.
Chief Engineer	J. W. Fletcher	Chester, S. C.
Superintendent of Telegraph	C. A Darlton	Washington, D.C.

#### **PROPERTY OPERATED-State of North Carolina.**

	TERM	Miles of Line for Each	
NAME.	From—	To—	Road Named.
Carolina and Northwestern Rwy, Co	Bowling Green	Lenoir	72.30

### PROPERTY OPERATED.

animanoo vomi	TERM	Miles of	
NAME.	From—	To-	Line for Each Road Named.
Carolina and Northwestern Rwy, Co	Chester, S. C	Lenoir, N. C	109.30

#### CURRENT ASSETS AND LIABILITIES.

	Amount.
ASSETS.	
Cash	\$2,685.61
Bills receivable	19, 112. 58
Due from agents	3, 972. 64
Due from solvent companies and individuals	484.00
Total-cash and current assets	26,254.83
Balance-cutrent liabilities	25, 652.78
Total	51,907.61
LIABILITIES.	
Loans and bills payable	39, 397. 50
Audited vouchers and accounts	6, 166. 16
Wages and salaries	4.986.28
Net traffic balances due to other companies	1, 310.17
Matured interest coupons unpaid (including coupons due July 1)	47.50
Total—current liabilities	51,907.61
Tctal	51,907.61

Materials and supplies on hand, \$10, 441.95.

	Total Amount	Apportion- ment to	A MOUNT PER	MILE OF LINE.	
ACCOUNT.	Outstanding.	Railroads.	Miles.	Amount.	
Capital stock	\$350,000.00	\$350,000.00	109.30	\$3, 211.00	
Bonds	375, 500.00	375, 500.00	109.30	3, 413.65	
Tota1	725, 500, 00	725, 500.00		6, 624. 65	

## RECAPITULATION.

FOR MILEAGE OWNED.

Item.	Expenditures During Year Charge to Construction or Equipment.	Total Cost to June 30, 1899.	Total Cost to June 30, 1900.	Cost Per Mile.
CONSTRUCTION-				
Engineering	\$1,096.45	\$2,416.21	\$3, 512.66	
Right-of-way and station grounds	457.52	7,193.68	7,651.20	
Real estate	1,800.00	9.10	1,809.10	
Grading		11,171.72	11, 171. 72	
Bridges, trestles and culverts	345.46	4, 381.82	4,727.28	
Ties	269.02	7, 190.94	7,459.96	
Rails	5,824.92	13,964.06	19,788.98	
Track fastenings	112.00	1,831.91	1,943.9t	
Frogs and switches	38.00	730.25	768.31	
Ballast	274.71	1,087.95	1,362.66	
Track laying and surfacing	1,467.45	4,204.52	5,671.97	
Fencing right-of-way		23.15	23. 15	
Crossings, cattle guards and signs	52.33	84.28	136.61	
Telegraph lines	85.00		85.00	
Station buildings and fixtures	1,081.82	4, 638. 17	5,719.99	
Shops, roundhouses and turntables	141.46		141.46	
Shop machinery and tools	4, 780. 20	1,269.72	6,049.92	
Water stations	1 585.57	615.71	1,201.22	
Miscellaneous structures—new general offices	1,168.29	37 69	1, 206.98	
Legal expenses	173.84		173.84	
Total construction	19,754.04	60,850.88	80,604.92	\$7,327.00
EQUIPMENT-				
Locomotives	3, 706.01	9,229 30	12,935.31	
Passenger cars	1 29. 35	8,673.31	8,802.66	
Sleeping, parlor and dining cars	8.40	 	8.40	
Baggage, express and postal cars	128.80	278.31	407.11	
Freight cars	748.71	9,471.52	10, 420. 23	
Other cars of all classes		188.48	188.48	
Total equipment	4,921.27	27, 840.92	32, 762. 19	2,978.00
Total construction	19,754.04	60, 850.88	80,604.92	7, 327.00
Grand total cost construction, equip- ment, etc	24, 675. 31	88,691.80	113, 367. 11	10, 305, 00
Grand total cost construction, equip- ment, etc —North Carolina	16, 285. 70	58, 536. 58	74,822.28	10, 305. 00

## COST OF ROAD, EQUIPMENT, AND PERMANENT IMPROVEMENTS.

#### INCOME ACCOUNT-Entire Line.

Gross earnings from operation	\$147, 095. 20	
Less operating expenses	98, 369. 32	
Income from operation		\$48,725.88
Total income		48,725.88
DEDUCTIONS FROM INCOME-		
Interest on funded debt accrued	22, 117. 50	
Taxes	3,566.16	
Permanent improvements	24, 675. 31	
Total deductions from income		50, 358. 97
Deficit		1, 653. 09
Deficit from operations of year ending June 36, 1900		1, 633. 09
Deficit on June 30, 1899, [from "General Balance Sheet," 1899 Report.]		7,618.38
Deficit on June 30,1900,[for entry on "General Balance Sheet."]		9, 251. 47

•

Item.	Total Receipts.	Deductions, Account of Repayments, etc.	Actual Earnings.
PASSENGER-			a de la como
Passenger revenue	\$23, 717. 15		
Less repayments—			
Tickets redeemed		\$24.66	
Excess fares refunded		12.70	
Total deductions		37.36	
Total passenger revenue			\$23,679.79
Mail			4, 392. 68
Express			1, 120. 55
Extra baggage and storage			238.03
Total passenger earnings			30, 431.05
FREIGHT-			
Freight revenue	63, 810. 25		
Less repayments—			
Overcharge to shippers		163.11	
Total deductions		163.11	
Total freight revenue			63, 647. 14
Other items			40.75
Total freight earnings			63, 687. 79
Total passenger and freight earnings			94, 118. 84
OTHER EARNINGS FROM OPERATION-			
Car mileage-balance			174.04
Rents not otherwise provided for			20,27
Other sources			3, 780. 77
Total other earnings			3,975.08
Total gross earnings from operation-N. C			98, 093. 92
Total gross earnings from operation—entire line			147, 095. 20

## EARNINGS FROM OPERATIONS-North Carolina.

.

## N. C. CORPORATION COMMISSION.

### OPERATING EXPENSES.

Item.	Amount.
RECAPITULATION OF EXPENSES-	
Maintenance of way and structures	\$22, 272.34
Maintenance of equipment	
Conducting transportation	
General expenses	
Grand total	98, 369. 32
Percentage of expenses to earnings-entire line	66.87
OPERATING EXPENSES-STATE OF NORTH CAROLINA-	Apprent Contractor
Maintenance of ways and structures	14, 699. 74
Maintenance of equipment	
Conducting transportation	33, 213. 31
General expenses	5, 438. 72
Total	64,923.75
Percentage of expenses to earnings—North Carolina	66.87

#### COMPARATIVE GENERAL BALANCE SHEET.

JUNE 30	, 1899.	ASSETS.		NDING JUNE ;	INE 30, 1900.	
Item	Total.	A39213.	Total.	Increase.	Decrease.	
Construction	\$60,850.88	Cost of road	\$80,604.92	\$19,754.03		
Equipment	27, 840.92	Cost of equipment	32, 762. 19	4,921.27		
	12, 537.08	Cash and current assets	26,254.83	13, 717. 75		
		OTHER ASSETS.			in the state	
	19,442.46	Materials and supplies	10,041.05		\$9,401.41.	
	7,618.38	Profit and loss	9, 251.47	1,633.09		
	128, 289. 72	Grand total	158,914.46	40,026.15	9,401.41	
The state of the		LIABILITIES.				
	350,000.00	Capital stock	2,000,000.00	1,650,000.00		
	450,000.00	Funded debt	1,320,000.00	870,000.00		
	33, 285, 99	Current liabilities	51,907.61	18,621.62		
	525.00	Accrued interest on funded debt not yet payable.	47- 50		477.50	
	7, 618. 38	Profit and loss	9,251.47	1,633,19		
	841, 429. 37	Grand total	3, 381, 206. 58	2, 540, 254. 71	477.50	

Item.	Column for Number Passengers, Tonnage, Car Mileage, Number of Cars, etc			
PASSENGER TRAFFIC-		Dollars.	Cents	Mills.
Number of passengers carried earning revenue	39, 308			
Number of passengers carried one mile	755, 401			
Number of passengers carried one mile per mile of road	10,400			
Average distance carried	19.21			
Total passenger revenue		23,679	79	
Average amount received from each passenger			60	
Average receipts per passenger per mile			03	13
Total passenger earnings		30, 431	05	
Passenger earnings per mile of road		328	25	
Passenger earnings per train mile			65	738
FREIGHT TRAFFIC-				
Number of tons carried of freight earning revenue	48, 344			
Number of tons carried one mile	1,922,937			
Number of tons carried one mile per mile of road	26,658			
Average distance haul of one ton	33.07			
Total freight revenue		63, 647	14	
Average amount received for each ton of freight		I	33	
Average receipts per ton per mile/			33	096
Total freight earnings		63,687	79	
Freight earnings per mile of road		882	85	
Freight earnings per train mile		I	60	686
TOTAL TRAFFIC-				
Gross earnings from operation		98, 093	92	
Gross earnings from operation per mile of road		1,345	79	
Gross earnings from operation per train mile			86	643
Operating expenses		64,923	75	94 [
Operating expenses per mile of road		940	00	
Operating expenses per train mile			57	941
Income from operation		33, 170	17	
Income from operation per mile of road		445	79	
CAR MILEAGE, ETC				
Mileage of passenger cars	206,170			
Average number of pasenger cars in train	2			
Average number of passengers in train 216	47			

### TRAFFIC AND MILEAGE STATISTICS-North Carolina.

Item.	Column for Number Passengers, Tonnage, Car Mileage, Number of Cars, etc.	Columna for D		
CAR MILEAGE, ETCContinued.		Dollars.	Cents	Mills.
Mileage of loaded freight cars-north or east	95,066			
Mileage of loaded freight cars-south or west	158,409			
Mileage of empty freight cars—north or east	65,927			
Mileage of empty freight cars—south or west	9,664			
Average number of freight cars in train	12			
Average number of loaded cars in train	8			
Average number of empty cars in train	2			
Average number of tons of freight in train	70			
Average number of tons of freight in each loaded car	7			
Average mileage operated during year	110			
TRAIN MILEAGE-	1			
Mileage of revenue passenger trains	44,770			
Mileage of revenue mixed trains}	67, 280			
Mileage of revenue freight trains)				
Mileage of non-revenue trains	112,050			

## TRAFFIC AND MILEAGE STATISTICS-Continued.

# Egypt Railway Company.

OFFICERS.

	•••••••	
Title.	Name.	Location of Office
President and General Manager	Samuel A. Henszey	New York.
Secretary pro. tem	K.K.Henszey	Cumnock, N.C.
Attorney	T B. Womack	Raleigh, N. C.
General Agent	W. J. Talley	Cumnock, N.C.

#### EAST CAROLINA RAILWAY COMPANY.

### PROPERTY OPERATED.

Cumnock to Colon (miles)	8
Capital stock	\$125,000.00
Funded debt	108,000.00
Balance current liabilities	44, 732, 98
Cost of road	226, 287. 59
Cost of equipment	25, 845. 92
Gross earnings	8,927.15
Operating expenses	5, 567. 43
Income from operation	3, 359. 72
DEDUCTIONS-	
Interest on funded debt	6,480.00
Taxes	177.89
Deficit June 30, 1899	33, 567.60
Deficit June 30, 1900	36, 865. 77

## East Carolina Railway.

1

### OFFICERS.

Title.	Name.	Location of Office.
President	Henry Clark Bridgers	Tarboro, N.C.
Vice-President	A. M. Fairly	Tarboro, N.C.
Secretary	James Pender	Tarboro, N. C.

#### ROAD OPERATED.

Tarboro to Macclesfield \_\_\_\_\_ 14 miles.

#### -

Capital Stock—authorized \_\_\_\_\_\_ \$100,000,00

## Carolina Northern Railroad Company.

#### OFFICERS

Name.	Location of Office.
A. Mellier	
C. Ashly Blythe	
T.L. Carson	
T.C.McNeely	Lumberton, N.C.
	A. Mellier C. Ashly Blythe T.L. Carson

### PROPERTY OPERATED.

Lumberton, N. C., to Barnesville, N. C. (miles completed)	10.42
Capital stock	\$500,000.00
Funded debt	130,000.00
Cost of road and equipment	130,000.00
Began operation January 1, 1900.	
Gross earnings 6 months	2,049.00
Operating expenses 6 months	2, 275.00

## Caldwell and Northern Railroad Company.

Title.	Name	Location of Office.
President	Wm.S Harvey	Philadelphia, Pa.
Secretary and Treasurer	Geo. W. Lex	Philadelphia, Pa.
Solicitor	Edward L. Perkins	Philadelphia, Pa.
General Manager and Freight Agent	Jas. C. Williams	Lenoir, N.C.
Superintendent	L. C. Watson	Lenoir, N. C.

#### OFFICERS.

## PROPERTY OPERATED.

Lenoir, N. C, to Collettsville, N. C., main line (miles)	10.60
Capital stock	\$89, 000. 00
Capital stock per mile	8, 396. 00
Cost of road	79, 371.87
Cost of equipment	5,868.69
Cost of construction per mile	7,487.91
Cost of construction and equipment per mile	8, 041. 56
Gross earnings	8, 819. 76
Operating expenses	8, 254. 92
Income from operation \$564.84	
Less taxes 195.94	
Net income	368.90

# East Tennessee and Western North Carolina Railroad Company.

## OFFICERS.

Title.	Name.	Location of Office.
President	R. F. Hoke	Raleigh, N. C.
Secretary and Treasurer	John S. Wise	Phlladelphia, Pa.
Auditor	J. E. Vance	Cranberry, N.C.
Superintendent	James E. Lawton	Cranberry, N.C.

## PROPERTY OPERATED IN NORTH CAROLINA.

Crauberry Iron and Coal Company (operated by East Tenuessee and Western North Carolina R. R. Co.), from Crauberry to State line (miles)	3
Entire line—Johnson City, Tenn., to Cranberry, N. C. (miles)	34
Capital stock—eutire line	\$501,900.00
Bonds-entire line	250,000.00
Cost of road—entire line	690,412.14
Cost of equipment-entire line	78, 371. 70

### EARNINGS FROM OPERATION.

Gross earnings-entire line		\$89,650.86
Operating expenses—entire line		59, 838.44
Income from operation		29, 812. 42
Miscellaneous income—less expenses		59.55
Tota1		29,871.87
DEDUCTIONS-		and the state of the state
Interest on funded debt \$	10,000.00	
Interest on current liabilities	522.00	
Taxes	3,382.40	
Total		13,904.40
Net income		15,967.47
Earnings—North Carolina		7,910.37
Operating expenses—North Carolina		5, 279. 85

## Durham and Charlotte Railroad Company.

## OFFICERS.

Title.	Name.	Location of Office.
President and Secretary	John B. Leming	Bridesburg, Pa.
First Vice-President	J. S. Carr	Durham, N.C.
Superintendent, Freight and Pass. Agent	Frank D. Jones	Gulf, N. C.
Auditor	J. Giles Foushee	Gulf, N. C.
Attorney	W.A.Guthrie	Durham, N. C.

## PROPERTY OPERATED.

Gulf to Elise (miles)	22
Capital stock	\$10,000.00
Gross earnings	10, 832. 74
Operating expenses	10, 151. 11
Cost of road	83, 303.95
Cost per mile	3, 786. 54
Equipment	2,475.00

# Carthage Railroad Company.

#### OFFICERS.

Title.	Name.	Location of Office.
President	J.C.Black	Carthage, N. C.
Secretary	W. J. Adams	Carthage, N.C.
Auditor	W.C.Petty, Jr	Carthage, N. C.
General Manager	W. C. Petty, Lessee	Carthage, N. C.

### PROPERTY OPERATED.

Carthage Railroad-from Cameron to Hallison (miles)	18, 50
--	--------

### CAPITAL STOCK.

Common-number of shares authorized	10,000
Par value of shares	\$25.00
Total par value authorized	250,000,00
Total amount issued and outstanding	:6, 050. 00
Capital stock per mile	8, 575. 60

### CURRENT ASSETS AND LIABILITIES.

Assets-cash	\$6,805.39
-------------	------------

## COST OF ROAD AND EQUIPMENT.

Equipment	\$11,000.00
Construction	68,400.00
Construction and equipment per mile	4, 275. 67

#### OPERATING EXPENSES.

Maintenance of way and structures	\$3,766.87
Maintenance of equipment	946.87
Conducting transportation	7, 392.44
General expenses	1,805.00
Total	13,911.28

### N. C. CORPORATION COMMISSION.

Gross earnings from operation	\$26, 128.45	
Less operating expenses	12,467.66	
Income from operation		\$13,660.79
DEDUCTIONS FROM INCOME-		
Interest	300.00	
Rents paid for lease of road	I, 440. 00	
Taxes	463. 20	
Insurance	66.00	
Total deductions from income		2, 269. 20
Net income		11, 391.59
Surplus from operations of year ending June 30, 1900		6, 805. 39

#### INCOME ACCOUNT.

RENTALS PAID.

Name of road-Carthage Railroad

\$1,440.00

## Moore County Railroad Company.

OFFI	CERS.
------	-------

Title.	Name.	Location of Office.
Chairman of the Board	J. Rowlands	Aberdeen, N.C.
President	L. D. Hagan	St. Johnsburg, Vt.
Vice-President	Tiomthy Bost	Glasgow, U. K.
Treasurer and General Manager	W. B. Eckhout	Aberdeen, N. C.
Auditor	R. McLean	Baltimore, Md.
Freight and Passenger Agent	J. Rowlands	Aberdeen, N.C.

#### PROPERTY OPERATED.

Moore County Railroad, from Aberdeen to Craigrownie, N. C., 12. 50 miles.

#### CAPITAL STOCK.

Common-number of shares authorized	20,000.00
Par value of shares	\$50.00
Total par value authorized	1,000,000.00
Total amount issued and outstanding	38.800.00
Total cash realized	38,800.00
Issued for cash-common-total number of shares issued and outstanding	776
Cost of construction and equipment	52,800.00

## INCOME ACCOUNT.

Gross earnings	\$9,964.07	
Operating expenses	10, 497. 73	
Deficit		\$533.66
Taxes		165.20
Deficit		698.86
Surplus June 30, 1899		14, 148. 20
Surplus June 30, 1900		13, 449. 34

## Northampton and Hertford Railroad Company.

Title.	Name.	Location of Office.
President		Newark, N. J.
Attorney	W. W. Peebles & Son	Jackson, N. C.
Auditor	Geo. H. Clark, Jr	Newark, N. J.
Secretary and Treasurer	P. Meisel, Jr	Richmond, Va
General Manager	F. Kell	Gumberry, N.C.

#### OFFICERS.

#### PROPERTY OPERATED.

From Gumberry, N.C., to Jackson, N.C. (miles) 9.

#### CAPITAL STOCK.

Capital stock—common-number shares authorized	250
Par value of shares	\$100.00
Total par value authorized	25,000.00
Total amount issued and outstanding	25,000.00
Capital stock per mile	2, 777. 77

## CURRENT ASSETS AND LIABILITIES.

Due from individuals

\$4,936.30

## COST OF ROAD AND EQUIPMENT.

Equipment	\$5,100.00
Construction	25, 011. 23
Total	30, 111. 23
Gross earnings	8, 070. 84
Operating expenses	6, 420.45
Income from operation	1,650.39
Taxes	208.48
Net income	1,441.91
Surplus June 30, 1899	8,605.62
Surplus June 30, 1900	10,047.53

## Norfolk and Southern Railroad Company.

Name of Director.	Post-office Address.	Date of Expiration of Term.
John Carstensen	New York, N. Y	March 7, 1901.
Alfred Skitt	New York, N. Y	March 7, 1901.
E. V. W. Rossiter	New York, N. Y	March 7,1901.
Walter S. Johnston	New York, N. Y	March 7, 1901.
Henry Sampson	New York, N.Y	March 7, 1901.
Chauncey M.Depew	New York, N.Y	March 7, 1901.
Charles F.Cox	New York, N. Y	March 7, 1901.
Geo. R. Turnbull	New York, N.Y	March 7, 1901.
Alexander J. Cassatt	Philadelphia, Pa	March 7, 1901.

#### DIRECTORS.

Title.	Name.	Location of Office.
President	John Carstensen	New York, N.Y.
Vice-President	Alfred Skitt	New York, N.Y.
Secretary	Clarence Morgan	New York, N.Y.
Treasurer	Clarence Morgan	New York, N.Y.
Attorney or General Counsel	Wm. H. White	Norfolk, Va.
Attorneys	Pruden & Pruden	Edenton, N. C.
Auditor	Geo. M. Glazier	Norfolk, Va.
General Manager	Morris K. King	Norfolk, Va.
General Superintendent	W. W. King	Norfolk, Va.
Division Superintendent	A. M. Hawkins	Belhaven, N. C.
Division Superintendent	B. P. Holland	Norfolk, Va.
Superintendent Motive Power	H. Roberts	Berkley, Va.
General Freight Agent	H.C.Hudgins	Norfolk, Va.
General Passenger Agent	H.C. Hudgins	Norfolk, Va.

## OFFICERS.

### PROPERTY OPERATED.

1

NAME.	TERMINA	Miles of Line for Each Road	Miles of Liue for Each Class of	
Constant of the second	From—	To—	Named	Roads Named.
Norfolk and Southern Railroad Company—				
A	Berkley, Va	Edenton, N. C	76.00	
A	Mackey's Ferry, N. C	Belhaven, N. C	29 <b>.</b> 80	
A	Norfolk, Va	Virginia Beach, Va-	* 18.86	
A	Hempsville, Va	Munden Point, Va	22.14	146.80

### PROPERTY OPERATED-Continued.

NAME OF ALL COAL, BRIDGE, CANAL, OR OTHER PROPERTIES, THE EARNINGS AND EXPENSES OF WHICH AFFECT THE GENERAL BALANCE SHEET.

Name.	Character of Business.	Title.	State or Territory.
Steamer Neuse	Freight and Passenger Traffic,	Owned	North Carolina.
Steamer Plymouth	do	Owned	North Carolina.
Steamer M. E. Dickerman	do	Owned	North Carolina.
Steamer N. L. Wagner	do	Owned	North Carolina.
Steamer Haven Belle	do	Owned	North Carolina.
Steamer Comet	do	Owned	North Carolina.
Steamer Undine	do	Owned	North Carolina.
Steamer C.W. Pettit	do	Owned	North Carolina.
Steamer Lucy	do	Owned	North Carolina.
Steamer Thos. Newton	do	Owned	North Carolina.
Steamer Harbinger	do	Owned	North Carolina,
Steamer Jno, W. Garrett	Transfer ferry	Owned	North Carolina.
3 tugs			
16 car floats, lighters, etc	Freight	Owned	North Carolina.

CAPITAL STOCK.

DESCRIPTION	Number of Shares Authorized.	Value of	Total Par Value Authorized	Total Amount Issued and Outstand-	CLARED	NDS DE- DURING CAR.
	Authorized.	Shares.	Authorized	ing.	Rate.	Amount
Capital stock—Common	20,000	\$100.00	\$2,000,000	\$2,000,000	4 p'r ct.	\$80,000
Total	20,000		2,000,000	2,000,000		80,000

MANNER <sup>®</sup> OF PAYMENT FOR CAPITAL STOCK.	Total Number Shares Issued and Outstanding.	Total Cash Realized.	
Issued for cash—common	594.90	\$23, 796.00	
Issued for reorganization-common	18, 530. 10	1,853,010.00	
Issued for purchase of Albemarle and Pantego Railroad	875.00	87,500.00	
Total	20,000.00	1,964,306.00	

### NORFOLK AND SOUTHERN RAILROAD COMPANY.

CLASS OF BOND OR OBLIGATION.	Date of Issue.	When	Amount of Authorized Issue Per Mile of Road.	Amount Issued.	Amount Outstanding.	Cash realized on Amount Issued.
First Moitgage	June 1,'91	May 1,'41	].	\$750,000.00	\$750,000.00	\$745,050.00
First mortgage	Feb 6, '99	May 1,'41	\$10,000.00	80,000.00	80,000.00	88,000.00
First mortgage	Jan. 26, '00	May 1,'41	J	520,000.00	520,000.00	
TOTAL-						
Mortgage bonds			10,000.00	1, 350, 000. 00	1, 350, 000, 00	833, 050.00
Grand total			10,000.00	1, 350, 000.00	1, 350, 000.00	833,050.00

### FUNDED DEBT.

## MORTGAGE BONDS, MISCELLANEOUS OBLIGATIONS, AND INCOME BONDS.

	INTEREST.					
CLASS OF BOND OR OBLIGATION.		When Payable.	Amount Accrued Dur- ing Year.	Amount Paid During Year.		
First mortgage	5	May and Nov.	\$37,500.00	)		
First mortgage	5	May and Nov.	4,000.00	\$54, 500.00		
First mortgage	5	May and Nov.	16, 74 3. 05	]		
TOTAL-						
Mortgage bouds			58, 243.05	54, 500.00		
Grand total			58,243.05	54, 500.00		

### RECAPITULATION OF FUNDED DEBT.

			INTEREST.		
CLASS OF DEBT.	Amount Issued.	Amount Outstanding.	Amount Ac- crued During Year.	Amount Paid During Year.	
Mortgage bonds	\$1,350,000.00	\$1, 350, 000. 00	\$58, 243. 05	\$54, 500. 00	
Total	1,350,000.00	1,350,000.00	58, 243.05	34,500.00	

### N. C. CORPORATION COMMISSION.

### CURRENT ASSETS AND LIABILITIES.

ASSETS.	
Cash	\$47, 318. 22
Due from agents	20, 894.77
Due from solvent companies and individuals	73,993.75
Net traffic balances due from other companies	60, 789. 16
Total-cash and current assets	202, 995. 90
LIABILITIES.	
Loans and bills payable	31, 785. 25
Audited vouchers and accounts)	
Wages and salaries	117, 277.70
Total current liabilities	149,062.95
Balance-cash assets	53, 932. 95
Total	202, 995. 90

Materials and supplies on hand, \$29,627.47.

#### RECAPITULATION.

#### A. FOR MILEAGE OWNED.

ACCOUNT	Total	Apportion- ment to	AMOUNT PER MILE OF LINE.		
ACCOUNT.	Amount Out- standing.	Railroads.	Miles.	Amount.	
Capital stock	\$2,000,000.00		146.80		
Bonds	1, 350, 000. 00				
Total	3, 350, 000. 00		146.80		

#### B. FOR MILEAGE OPERATED.

NAME OF ROAD.	Capital Stock.	Funded Debt.	Total.	AMOUNT PER MILE OF LINE.		
				Miles	Amount.	
Norfolk and Southern R. R. Co.	\$2,000,000.00	\$1,350,000.00	\$3,350,000.00	146.80	\$22, 820. 16	
Grand total	2,000,000.00	1,350,000.00	3, 350, 000.00	146.80	22, 820. 16	

COST OF ROAD, EQUIPMENT, AND PERMANENT IMPROVEMENTS.

Item	Expenditures During Year, Not Included in Operating Ex- penses, Charged to Construction or Equipment.	Total Cost to June 30,1899.	Total Cost to June 30, 1900.	Cost Per Mile.
CONSTRUCTION-				
Real estate	\$8,116.60			
Docks and wharves	41, 261. 29			
Total construction	49,377.89			
EQUIPMENT-				
Locomotives	9,012.96			
Floating equipment	43,530.01			
Norfolk, Virginia Beach and South- ern R. R. and equipment	520,000.00			
Total equipment	572, 542.97			
Total construction	49,377.89			
Total cost construction, equip- ment, etc.	621,920.86	\$2,931,723.96	\$3, 553, 644.82	\$23, 526. 19

#### INCOME ACCOUNT.

Gross earnings from operation	\$629, 488. 26	
Less operating expenses	409,656.25	
Income from operation		\$219,832.01
Miscellaneous income—less expenses	9, 516.83	
Income from other sources		9,516.83
Total income		229, 348.84
DEDUCTIONS FROM INCOME-		
Interest on funded debt accrued	58,243.05	
Interest on interest-bearing current liabilities accrued, not other- wise provided for	11,406.56	
Taxes	19, 420. 16	
Total deductions from income		89,069.77
Net income		140, 279.07
Dividends, 4 per cent, common stock	80,000.00	
Total		80,000.00
Surplus from operations of year ending June 30, 1900		60,279.07
Surplus on June 30, 1899 [from "General Balance Sheet," 1899 Re- port]		219, 403.13
Additions for year	9,345.14	
Deductions for year	7,079.58	
Tota1		2, 265. 56
Surplus on June 30, 1900 [for entry on "General Balance Sheet"]		281,947.76

Item.	Total Receipts,	Deductions, Account of Repayments, etc.	Actual Earnings.
PASSENGER-			and first a
Passenger revenue	\$111,082.69		
Less repayments—	120.00		A LIVE STATE
Tickets redeemed			and the second second
Excess fares refunded	}	\$108.77	
Other repayments			
Total deductions		108.77	
Total passenger revenue			\$110,973.92
Mail			11, 876. 89
Express			3,768.50
Extra baggage and storage			767.32
Other items			1,355.80
Total passenger earnings			128,742.43
FREIGHT-			
Preight revenue	455, 684. 59		
Less repayments -			
Overcharge to shippers)			
Other repayments		5,945.35	
Total deductions		5,945.35	
Total freight revenue			449, 739. 24
Terminal	- 7, 549. 43	1	
Lighterage	- 33, 304. 73		
Coal sales	7, 399. 21		
Total			48, 253. 37
Total freight earnings			497,992.61
Total passenger and freight earnings			626, 735.04
OTHER EARNINGS FROM OPERATION-	A State and	in a sure way i	
Telegraph companies			631.57
Other sources			2, 121.65.
Total other earnings			2, 752. 22
Total gross earnings from operation—en- tire line			629, 488. 26.

### EARNINGS FROM OPERATION-Entire Line.

### OPERATING EXPENSES.

	Item.	Amount.
RECAPITULATION OF EXPENSES-	-ENTIRE LINE.	
Maintenance of way and stru	uctures	\$94,883.62
Maintenance of equipment		
Conducting transportation		216, 424. 43
General expenses		38, 620. 92
Grand total		409, 656. 25
Percentage of expenses to eas	nings—entire line	65.08

## RENTALS PAID.

## B. RENTS PAID FOR LEASE OF TRACKS, YARDS AND TERMINALS.

Designation of Property.	Situation of Property Leased.	Name of Company Own- ing Property Leased.	Item.	Total.
TERMINALS Norfolk and Western Rail- way Co-Depots, tracks and bridge by agree- ment, no lease. Total	Norfolk, Va	Norfolk and Western Railway Co.	\$4,280.53	\$4,280.53

### N. C. CORPORATION COMMISSION

JUNE 30, 1899.	. YEAR ENDING JUNE 30,			0, 1900.
Total.	ASSETS.	Total.	Increase.	Uecrease.
\$2,931,723.96	{Cost of road} Cost of equipment}	\$3, 553, 644. 82	\$621,920.86	
6, 200, 00	Stocks owned	6, 200.00		
159, 810.80	Cash and current assets	202,995.90	43, 185. 10	
	OTHER ASSETS.			
23, 185. 21	Materials and supplies	29, 627. 47	6, 442. 26	
3, 120, 919. 97	Grand total	3, 792, 468. 19	671, 548. 22	
	LIABILITIES.			
2,000,000.00	Capital stock	2,000,000.00		
.830,000.00	Funded debt	1,350,000.00	520,000.00	
63, 516.84	Current liabilities	149,062.95	85, 546. 11	
	Accrued interest on funded debt not yet payable	11,250.00	11,250.00	
8,000.00	Premium on bonds			8,000.00
	Accrued general interest not yet pay- able	207.48	207.48	
219, 403. 13	Profit at d loss	281,947.76	62, 544. 63	
3, 120, 919.97	Grand total	3,792,468.19	671, 548. 22	8,000.00

## COMPARATIVE GENERAL BALANCE SHEET.

### TRAFFIC AND MILEAGE STATISTICS-Entire Line.

Item.	Column for No. Passen- gers, Ton- nage, Car Mileage, No. Cars, etc,	Columns and	for Re Rates	
Passenger Traffic—		Dollars.	Cents	Mills.
Number of passengers carried earning revenue	194, 161			
Number of passengers carried one mile	4,421,997			
Number of passengers carried one mile per mile of road	30,123			
Average distance carried	22.77			
Total passenger revenue		110,973	92	
Average amount received from each passenger			57	156
Average receipts per passenger per mile			02	510
Total passenger earnings		128,742	43	
Passenger earnings per mile of road		876	99	
Passenger earnings per train mile			91	409

## NORFOLK AND SOUTHERN RAILROAD COMPANY. 259

## TRAFFIC AND MILEAGE STATISTICS-Entire Line. - Continued.

Column for Number Passengers, Tonnage, Car Mileage, Number of Cars etc.		Columns for Revenue and Rates.		
FREIGHT TRAFFIC—		Dollars.	Cents	Mills.
Number of tons carried of freight earning revenue	443, 232			
Number of tons carried one mile	25, 451, 601			
Number of tons carried one mile per mile of road	173, 376			
Average distance haul of one ton	57.42			
Total freight revenue		449,739	24	
Average amount received for each ton of freight		I	OI	468
Average receipts per ton per mile			OI	767
Total freight earnings		497,992	61	
Freight earnings per mile of road		3,392	32	
Freight earnings per train mile		3	74	707
TOTAL TRAFFIC-				
Gross earnings from operation		629,488	26	
Gross earnings from operation per mile of road		4,288	06	
Gross earnings from operation per train mile		. 2	51	628
Operating expenses		409,656	25	
Operating expenses per mile of road	·	2,790	57	
Operating expenses per train mile		. I	63	7.54
Income from operation		219,832	01	
Income from operation per mile of road		1,497	49	
CAR MILEAGE, ETC-				
Mileage of passenger cars	411,076		1	
Average number of passenger cars in train	2, 42			
Average number of passengers in train	31			
Mileage of loaded freight cars—north or east	1, 242, 579			
CAR MILEAGE, ETC.				
Mileage of loaded freight cars - south or west	623, 485			
Mileage of empty freight cars—north or east	57,328			
Mileage of empty freight cars—s outh or west	688, 188			
Average number of freight cars in traiu	19.65		-	
Average number of loaded cars in train	14.04			
Average number of empty cars in train	5.61			
Average number of tons of freight in train	191.51			
Average number of tons of freight in each loaded car	13.64			
Average mileage operated during year	146.80		-	

Commodity	Freight Originating on this Road.	Freight Re- ceived from Connecting Roads and Other Carriers.	Total Freight Tonnage.	
PRODUCTS OF AGRICULTURE-	Whole Tons.	Whole Tons.	Whole Tons	Per Cent.
Grain			6,027	1.36
Other mill products			1,110	. 25
Нау			1,631	• 37
Tobacco			29	.01
Cotton			8,508	I.92
Fruit and vegetables			31,143	7.03
Peanuts			8, 305	1.87
PRODUCTS OF ANIMALS-		S. S. Margaria		
Live stock			442	. 10
Dressed meats			160	. 04
Other packing-house products			565	.13
Poultry, game and fish			14,491	3.27
PRODUCTS OF FOREST-				
Lumber			156, 350	35.27
Logs			77, 313	17.44
Wood, shingles, staves, etc			21,094	4.76
MANUFACTURES-				
Petroleum and other oils			506	.11
Naval stores			1,888	.42
Other castings and machinery			8, 764	1.98
Fertilizer			13, 812	3. 12
Merchandise			91,091	20.55
Total tonnage—entire line			443.232	100.00

## FREIGHT TRAFFIC MOVEMENT.

## Norfolk and Western Railway Company.

Title.	Name.	Location of Office
Chairman of the Board	F. J. Kimball	New York.
President	Henry Fink	New York.
Secretary	A. J.Hemphill	New York.
Treasurer	William G. Macdowell	Roanoke, Va.
General Solicitor	Joseph I. Doran	Philadelphia, Pa.
Attorney, or General Counsel	Victor Morairetz	New York
Comptroller	M.C. Jameson	Roanoke, Va.
Auditor	Joseph W.Coxe	Roanoke,Va.
Assistant Auditor	Walter Macdowell	Roanoke, Va.
General Manager	L. E. Johnson	Roanoke, Va.
Geveral Agent	N. M. Osborne	Norfolk, Va.
General Superintendent	James C. Cassell	Roanoke, Va.
Eng. Maintenance of Way	Charles S. Churchill	Roanoke, Va
Division Superintendent	E. L. DuBarry, Norfolk Division	Crewe, Va.
Division Superintendent	Theo. Low, Shenandoah Division	Roanoke, Va.
Division Superintendent	J. W. Cook, Radford Division	Roanoke, Va
Division Superintendent	N. D. Maher, Pocahontas Division	Bluefield, W. Va.
Division Superintendent	V. A. Riton, Scioto Valley Division	Kenova, W. Va.
Superintendent of Telegraph	W.C. Walstrum	Roanoke, Va.
General Freight Agent	T.S.Davant	Roanoke, Va.
Assistant General Freight Agent	O. Howard Royer	Roanoke, Va.
General Passenger Agent	W. B. Berill	Roanoke, Va.
General Ticket Agent	W. B. Berill	Roanoke, Va.
Assistant General Ticket Agent	W.B.Berill	Roanoke, Va.

## OFFICERS.

#### PROPERTY OPERATED-North Carolina.

	TERMI	INALS.	Miles of Line for
NAME.	From—	To—	Each Class of Roads Named.
Norfolk and Western Railway—			
Roanoke and Southern Division	Winston	Virginia State Line	1
Lynchburg and Durham Division_	Durham	Virginia State Line	89.52
Total			89.52

## PROPERTY OPERATED.

	TERMINALS		Miles of Line for	Miles of Line for	
NAME.	From-	To—		Each Class of Roads Named.	
Norfolk and Western Railroad—		Ne Z			
I A	Lambert's Point	Bristol	412.32		
	Lynchburg	Durham	115.43		
	Hagerstown	Roanoke	238.11		
	Roanoke	Winston-Salem	121.30		
	Radford	Columbus	405.38		
	North Carolina Jct_	New Ridge	45.19		
т В	Graham	Norton	100,40	1,438.13	
1 D	Petersburg	City Point	10,00		
	Glade Spring	Saltville	9.50		
	Line of Road	Industries	97.02	116.52	
Total				1,554.65	

#### RECAPITULATION.

#### A. FOR MILEAGE OWNED.

- Jahren il in Som	Total	Apportion-	AMOUNT PER MILE OF LINE.		
ACCOUNT.	Amount Outstanding.	ment to Railroads.	Miles.	Amount.	
Capital stock	\$89,000,000.00	\$89,000,000.00	1, 554.65	\$57, 248.00	
Bonds	49, 102, 500. 00	49, 102, 500.00	1, 554.65	31, 584.00	
Equipment trust obligations	290, 000, 00	290,000.00	1, 554.65	. 186.00	
Tota1	138,392,500.00	138, 392, 500.00	1,554.65	89, 018. 00	

### NORFOLK AND WESTERN RAILWAY COMPANY.

## RECAPITULATION-Continued.

B. FOR MILEAGE OPERATED.

NAME OF ROAD.	Capital Stock	Funded Debt.	Total.	AMOUNT PER MILE OF LINE.	
				Miles.	Amount.
Norfolk & Western Ry_ Grand total	\$89, 000, 000. 00 89, 000, 000. 00		\$138, 392, 500, 00 138, 39 <b>2,</b> 500, 00	1, 554. 65 1,554. 65	\$89,018.00 89,018.00

## COST OF ROAD, EQUIPMENT AND PERMANENT IMPROVEMENTS.

	EXPENDITURES DURING YEAR.		
Item.	Included in Operating Expenses.	Charged to In- come Account as Permanent Improvements	Charged to Construction or Equipment.
EQUIPMENT-			
Locomotives	\$72,400.00		\$28,712.55
Båggage, express and postal cars	5, 300.00		
Freight cars	378, 989.00		1,158,656.98
Other cars of all classes	9,698.00		9, 141.65
Air-brakes			1,726.57
Automatic couplers	79, 575. 05		
Total equipment	545, 962. 05		1,198,237.75
Total construction		\$14,695.06	859,122.71
Grand total cost construction, equipment, etc.	545,962.05	14,695.06	2,057,360.46
Item.	Total Cost to June 30,1899.	Total Cost to June 30, 1900.	Cost Per Mile.
EQUIPMENT-			
Total equipment	\$9,919,017.15	\$11, 117, 254.90	\$7,150.97
Total construction	124,718,639.28	125, 577, 761.99	80,775.58
Grand total cost construction, equipment, etc	134,637,656.43	136, 695, 016. 89	87,926.55
Total cost construction, equipment, etc.—State of North Carolina		2,968,979.78	• 33, 165. 55

### INCOME ACCOUNT-Entire Line.

Gross earnings from operation	\$14,091,004.93	10.00
Less operating expenses		
Income from operation		
Dividends on stocks owned	11,256.00	
Miscellaneous income-less expenses	62,306.41	
Income from other sources		73,562.41
Total income		6,051,399.48
DEDUCTIONS FROM INCOME-		
Interest on funded debt accrued	2, 273, 639. 22	
Taxes		
Permanent improvements	14,695.06	
Other deductions, advances to subsidiary companies	1,520.12	
Total deductions from income		2,677,782.22
Net income		3,373,617.26
Dividends, 4 per cent, preferred stock	909,748.00	
Total		909, 748.00
Surplus from operations of year ending June 30, 1900		2, 463, 869. 26
Surplus on June 30, 1899 [from "General Balance Sheet" 1899 Re- port]		1, 303, 501. 88
Deductions for year		1,955,930.00
Surplus on June 30, 1900 [for entry on "General Balance Sheet"]		1,811,441.14

.

Item.	Total Receipts.	Deductions, Account of Repayments, etc.	Actual Earnings.
Passenger-			
Passenger revenue	\$37, 201. 45		
Total deductions		\$745.63	
Total passenger revenue			\$36,455.82
Mail			5,664.42
Express			1, 252, 24
Total passenger earnings			43.372.48
FREIGHT-			
Freight revenue	203, 536, 52		
Total deductions		2,767.26	
Total freight revenue			200, 769. 26
Total freight earnings			200, 769. 26
Total passenger and freight earnings			244, 141, 74
OTHER EARNINGS FROM OPERATION-			
Rents not otherwise provided for		102.21	
Other sources		61.02	
Total other earnings			163 23
Total gross earnings from operation-N.C			244, 304. 97
Total gross earnings from operation—entire line			14,091,004.93

### EARNINGS FROM OPERATION-North Carolina.

### STOCKS OWNED.

### A. RAILWAY STOCKS.

Name.	Total Par Value.	Valuation.
Adjustment preferred stock	\$252,600,00	\$252,600.00
Common stock	1, 530, 800. 00	1,530,800.00
Southwestern and Atlantic Railroad	6,200.00	6,200.00
Tota1	1,789,600.00	1,789,600.00

Name.	Total Par Value.	Rate Per Cent.	Income or Dividend Received	Valuation.
Pocahontas Coal Company	\$59,850.00			\$44, 887. 50
Old Dominion Steamship Company	187, 600. 00	6	\$11,256.00	131, 320.00
Virginia Company	100,000.00			25,000.00
Sundry stocks	1,813.00			695.00
Total	349, 263.00		11, 256.00	201,902.50
Grand total—A and B	2, 138, 863.00		11, 256.00	1,991,502.50

### STOCKS OWNED-Continued.

# B. OTHER STOCKS.

### BONDS OWNED.

### A. RAILWAY BONDS.

Name.	Total Par Value	Valuation.
First consolidated mortgage	\$923, 750, 00	\$923,700.00
Tota1	923, 750.00	923, 700. 00
B. OTHER BONDS.		
Name.	Total Par Value.	Valuation.

Virginia Company—first mortgage	\$130,000.00	\$130,000.00
Total	130,000.00	130,000.00
Grand total—A and B	1, 053, 750.00	1, 053, 700.00

## OPERATING EXPENSES

Item	Amount.
RECAPITULATION OF EXPENSES-ENTIRE LINE-	
Maintenance of way and structures	\$1, 558, 803. 43
Maintenance of equipment	2,034,383.10
Conducjing transportation	4, 210, 174, 45
General expenses	309, 806.88
Grand total	8, 113, 167. 86
Percentage of expenses to earnings-entire line	57.58
OPERATING EXPENSES-NORTH CAROLINA-	
Maintenance of way and structures	50, 201.40
Maintenance of equipment	36, 388. 31
Conducting transportation	74, 348, 43
General expenses	4,682.49
Tota1	165, 620. 63
Percentage of expenses to earnings-North Carolina	67.79

#### RENTALS PAID.

1

### B. RENTS PAID FOR LEASE OF TRACKS, YARDS AND TERMINALS.

Designation of Property.	Situation of Property Leased.	Name of Company Owning Property Leased.	Item.	Total.
TRACKS-	Columbus, O	B. and O. and P. C. C. and St. L. Rwy.	\$1,200.00	
		C. A. and C. Rwy	250.00	
Total			0	\$1,450.00
YARDS-	Norfolk, Va	M. and M. Transpt. Co	250.00	
Total				250.00
TERMINALS-	Hagerstown, Md	C. V. R. R	1,485.07	
Total				1,485.07
Grand total				3, 185. 07

JUNE 30, 1899.		YEAR ENDING JUNE 30, 1900.			
Total.	ASSETS.	Total.	Increase.	Decrease.	
\$124, 718, 639.28	Cost of road	\$125, 577, 761.99	\$859, 122. 71		
9,919,017.15	Cost of equipment	11, 117, 254.90	1, 198, 237. 75		
1,985,702.50	Stocks owned	1,991,502.50	5,800.00		
1,056,700.00	Bonds owned	1,053,700.90		\$3,000.00	
3,095,074.22	Cash and current assets	2, 817, 882, 19		277, 192.03	
122	OTHER ASSETS.	2 2 1			
747, 574- 49	Materials and supplies	1,420,683.74	673, 109. 25		
141,522,707.64	Grand total	143,978,785.32	2,456,077.68	280, 192.03	
	LIABILITIES.				
89,000,000.00	Capital stock	89,000,000.00			
49,111,800.00	Funded debt	49, 392, 500.00	280, 700. oð		
1,607,498.26	Current liabilities	3, 257, 553. 35	1,650,055.09		
499, 907. 50	Accrued interest on funded debt not yet payable	517, 290.83	17, 383.33		
1,303,501.88	Profit and loss	1,811,441.14	507, 939. 26		
141, 522, 707.64	Grand total	143,978,785 32	2, 456, 077. 68		

## COMPARATIVE GENERAL BALANCE SHEET.

## NORFOLK AND WESTERN RAILWAY COMPANY.

~

Item.	Column for Number Passengers, Tonnage, Car Mileage, Number of Cars, etc	Columns for Revenue and Rates.		
PASSENGER TRAFFIC-		Dollars.	Cents	Mills.
Number of passengers carried earning revenue	69,753			
Number of passengers carried one mile	1,410,759			
Number of passengers carried one mile per mile of road	15,759			
Average distance carried—miles	20, 23			
Total passenger revenue		36,455	82	
Average amount received from each passenger			52	264
Average receipts per passenger per mile			02	584
Total passenger earnings		43, 372	48	
Passenger earnings per mile of road		484	50	
Passenger earnings per train mile		-	53	353
FREIGHT TRAFFIC-				
Number of tons carried of freight earning revenue	671,599			
Number of tons carried one mile	28,245,718			
Number of tons carried one mile per mile of road	315, 524			
Average distance haul of one ton	42.06			
Total freight revenue		200,769	26	
Average amount received for each ton of freight		2	29	۶94
Average receipts per ton per mile			00	712
Total freight earnings		200, 769	26	,
Freight earnings per mile of road		2, 242	73	
Freight earnings per train mile		-,,- t	43	883
Total Traffic—			43	003
Gross earnings from operation		244, 304	97	
Gross earnings from operation per mile of road		244, 304	06	
Gross earnings from operation per train mile		2,709	10	
Operating expenses		165,620		630
Operating expenses per mile of road			63	
Operating expenses per train mile		1,850	10	
		-0 60.	74	999
Income from operation per wile of read		78,684	34	
Income from operation per mile of road		878	96	
CAR MILEAGE, ETC				•
Mileage of passenger cars Average number of passenger cars in train				

## TRAFFIC AND MILEAGE STATISTICS .- North Carolina.

## N. C. CORPORATION COMMISSION.

.

Item	Column for Number Passengers, Tonnage,Car Mileage, Number of Cars, etc.	Columus and	for Re Rates.	
CAR MILEAGE ETC Continued.	The second second	Dollars.	Cents	Mills.
Average number of passengers in train	17			
Mileage of loaded freight cars-north or east	1, 788, 377			Yes .
Mileage of loaded freight cars—south or west $\int$	1,700,377			
Mileage of empty freight cars—north or east	1, 282, 566		-	E. F.
Mileage of empty freight cars south or west	1, 282, 500			
Average number of freight cars in train	22, 01			
Average number of loaded cars in train	12,82			
Average number of empty cars in train	9.19			
Average number of tons of freight in train	202.42		·	
Average number of tons of freight in each loaded car	15.85			
Average mileage operated during year	89.52			
TRAIN MILEAGE-		- in the	1	
Mileage of revenue passenger trains	81,294			
Mileage of locomotives employed in ''helping'' passenger trains	623			
Percentage of "helping" to revenue train mileage	0.77			
Mileage of revenue freight trains	139, 537			
Mileage of locomotives employed in "helping" mixed and freight trains	100,093			
Percentage of "helping" to revenue train mileage	71.73			
Total revenue train mileage	220, 831			
Mileage of non-revenue trains	9,214			

### TRAFFIC AND MILEAGE STATISTICS - Continued.

## NORFOLK AND WESTERN RAILWAY COMPANY. 271

Commodity.	Freight Originating on this Road.	Freight Re- ceived from Connecting Roads and Other Carriers.	Total Fre Tonnag	ight ge.
PRODUCTS OF AGRICULTURE—	Whole Tons.	Whole Tons.	Whole Tons.	Per Cent.
Grain	87,224	193,005	280, 229	2,60
Flour	33,154	73, 428	106, 582	• 99
Other mill products	25,092	25,930	51,022	•47
Hay	21,300	58,043	79,343	• 74
Tobacco	40, 764	26,824	67,588	.63
Cotton	302	17,056	17,358	.16
Fruit and vegetables	55,015	39, 149	94, 164	.87
PRODUCTS OF ANIMALS-				
Live stock	39,822	11,472	51, 294	.48
Dressed meats	. 127	5,683	5,810	.05
Other packing-house products	6,676	47,422	54,098	.50
Poultry, game and fish	247	1,709	1,956	.02
Wool	657	3,735	4,392	.04
Hides and leather	6,808	15,216	22,024	.20
PRODUCTS OF MINES-				-
Anthracite coal	2, 179	55,025	57, 504	• 53
Bituminous coal	4,432,467	45,065	4,477,532	41.52
Coke	1,505,207	6,838	1,512,045	14.02
Ores	600,796	278, 565	879, 361	8.15
Stone, sand and other like articles	434,830	196,941	631,771	5.86
PRODUCTS OF FOREST-				
Lumber	717, 220	237,860	955,080	8.86
MANUFACTURES-				1 × 1
Petroleum and other oils	5,113	24,642	29,755	. 28
Sugar	4, 281	43,813	48,094	• 45
Naval stores	. 154	722	876	.01
Iron, pig and bloom	353,027	80,628	433,655	4.02
Iron and steel rails	2, 147	27, 111	29, 258	. 27
Other castings and machinery	39, 599	92, 128	131,727	1.22
Bar and sheet metal	. 32,917	39, 176	72,093	.67
Cement, brick and lime	119,969	49, 203	169, 172	1.57
Agricultural implements	1,493	5, 205	6,698	. 06
Wagons, carriages, tools, etc	4,614	6,090	10, 704	. 10
Wines, liquors and beers	7, 177	9,766	16,943	.16

### FREIGHT TRAFFIC MOVEMENT.

Commodity.	Freight Originating on this Road.	Freight Re- ceived from Connecting Roads and Other Carriers.	Total Freight Tonnage.	
MANUFACTURES-Continued.	Whole Tons.	Whole Tons.	Whole Tons.	Per Cent.
Household goods and furniture	7,659	10, 104	17,766	. 17
Merchandise	95,600	221,703	317, 303	2.94
Miscellaneous: Other commodities not men- tioned above	51, 159	a8,865	150,024	1.39
Total tonnage—entire line	8, 735, 096	2,048, 125	10, 783, 221	100.00
Total tonnage—North Carolina			671, 599	6.23

FREIGHT TRAFFIC MOVEMENT-Continued.

### MILEAGE OF LINE OWNED BY STATES.

		RESENTED AL STOCK.	Total	Total New Line RAILS.		otal Construct	New Line Construct	LS.
STATE OR TERRITORY.		Owned	ed During Year.	Iron.	Steel.			
Virginia	956.48	79.01	1,035.49	1.72	9.66	1,025.83		
West Virginia	240.75	33.76	274.51			274.51		
Maryland	15.58		15.58			15.58.		
North Carolina	87.34	2.18	89.52	2.18		89.52		
Kentucky	. 29		. 29			. 29		
Ohio	137.69	1.57	139.26			139.26		
Total mileage owned (single track)	1,438.13	116.52	1,554.65	3.90	9.66	1,544.99		

## Raleigh and Cape Fear Railway Company.

### DIRECTORS.

Names of Directors.	Post-office Address.
John A. Mills	Raleigh, N. C.
T. B. Upchurch	Raeford, N.C.
W. J. Upchurch	Raeford, N. C.
F.T.Ricks	Raleigh, N. C.
K. B. Johnson	Raleigh, N. C.
J.R.Chamberlain	Raleigh, N.C.
F. O. Morning	Raleigh, N. C.

### OFFICERS

Title.	Name.	Location of Office.
President and General Manager	John A. Mills	Raeford, N. C.
Vice-President	T.B. Upchurch	Raleigh, N.C.
Attorney	R.N.Simms	Raleigh, N. C.
Secretary and Treasurer	F.T.Ricks	Raleigh, N. C.

### PROPERTY OPERATED.

Raleigh and Cape Fear-Caraleigh Mills to Sippahaw (miles)	19.00
Southern Railway - Raleigh to Caraleigh Mills (miles)	1,80
Total	20, 80
· · · · · · · · · · · · · · · · · · ·	20100

### CAPITAL STOCK.

Capital stock	\$40,000.00
Funded debt	60,000.00
Cash realized on same	33, 150.00

### N. C. CORPORATION COMMISSION.

#### CURRENT ASSETS.

Cash	\$900. 00
Due from agents	1, 000. 00
Cost of road	\$85,000,00

### INCOME ACCOUNT.

Gross earnings from operation	\$27, 238.98	
Less operating expenses	11,257.00	
Income from operation		\$15,981.98
Taxes	321.34	
Permanent improvements	2,000.00	

### EARNINGS FROM OPERATION.

Passenger earnings	\$1, 565. 25
Freight earnings	22, 673. 77
Total freight and passenger earnings	27,238.98

### RENTS PAID.

## Red Springs and Bowmore Railroad Company.

#### OFFICERS.

Title.	Name.	Location of Office.
President	W. F. Williams	Red Springs.
Secretary and Treasurer	J. G. Williams	Red Springs

#### PROPERTY OPERATED.

Red Springs to Wagram and branches\_\_\_\_\_\_21 miles. 15 miles of the road is in Robeson County and 6 miles in Sectland County. The road is owned and operated by the Red Springs Lumber Company. Operated principally for hauling logs by and for owners.

#### LINVILLE RIVER RAILWAY COMPANY.

## Lawndale Railroad.

Road operated—Shelby to Lawndale (miles)	9
H F. Schenck, PresidentLawndale, N. C.	

This road is owned by the Cleveland Cotton Mills, and is used mainly for transporting the freight of this company.

## Linville River Railway Company.

Title.	Name.	Location of Office.
President		
Secretary	and a second	Columbus, Ohio.
Superintendent Chief Engineer		Saginaw.

### OFFICERS.

#### ROAD OPERATED.

From Cra	nberry	to Saginaw-narro	w gauge	(miles	)		13
----------	--------	------------------	---------	--------	---	--	----

#### CAPITAL STOCK.

Capital stock	\$60,000.00
Funded debt	60,000.00
Gross earnings	6,418.41
Operating expenses	7, 304. 15
	1

Principally hauling lumber for owners.

## Suffolk and Carolina Railway Company.

Title.	Name.	Location of Office.
Chairman of the Board	Wiliiam H. Bosley	Baltimore, Md.
President	William H. Bosley	Baltimore, Md
First Vice-President	Charles H. Tilghman	Baltimore, Md.
Second Vice-President	J. H. Coltman	Baltimore, Md.
Secretary	John S. Fittings	Baltimore, Md.
Treasurer	William B.Oliver	Baltimore, Md.
General Solicitor	A. H. Taylor	Baltimore, Md.
Attorney, or General Counsel	E.E. Holland	Suffolk, Va.
Attorney, or General Counsel	L. L. Smith	Gatesville, N. C.
Auditor	C. L. Hutchins	suffolk, Va.
General Manager	George L. Barton	Suffolk, Va.
General Superintendent	H. P. Brooks	Suffolk, Va.

### OFFICERS.

### PROPERTY OPERATED-North Carolina.

	TERM	Miles of Line for	Miles of Line for	
NAME.	From—	To—	Each Road Named.	Each Class of Roads Named
Suffolk and Carolina Railway Co Total	Brinkley, Va	Montrose, N. C		25
Total			25	25.

### SUFFOLK AND CAROLINA RAILWAY COMPANY.

### CURRENT ASSETS AND LIABILITIES.

ASSETS.	
Cash	\$12,980.01
Bills receivable	8, 584.22
Due from agents	1,470.59
Due from solvent companies and individuals	28, 336. 09
Net traffic balances due from other companies	250, 11
Total—cash and current assets	51,621.02
LIABILITIES.	
Loaus and bills payable	3, 737. 22
Audited vouchers and accounts	3, 226. 33
Wages and salaries	1,798.86
Matured interest coupons unpaid (including coupons due July 1)	700.00
Total-current liabilities	9,462.41
Balance—cash assets	42, 158. 61
Total	51, 621. 02

Materials and supplies on hand, \$2,273.41.

# RECAPITULATION

Α.	FOR	MIL	EAGE	OWNED.
----	-----	-----	------	--------

	Total Amount	Apportion-	AMOUNT PER MILE OF LINE.		
ACCOUNT.	Outstanding.	ment to Railroads.	Miles	Amount.	
Capital stock	\$400,000.00	\$400,000.00	39.00	\$10, 256.00	
Bonds	140,000.00	140,000.00	39.00	3, 590. 00	
Total	540,000.00	540,000.00	39.00	13, 846.00	

### B. FOR MILEAGE OPERATED.

NAME OF ROAD.	Capital Stock,	Funded Debt.	Total.	AMOUNT PER MILE OF LINE.	
· · · · · · · · · · · · · · · · · · ·	Stock. Debt.			Miles.	Amount.
Suffolk and Carolina Rwy Co	\$400,000.00 400,000.00	\$140,000.00 140,000.00	\$540,000.00	<u>39.00</u> 39.00	\$13, 846.00 13, 846.00

Item.	Expenditures During Year Charged to Construction or Equipment.	Total Cost to June 30, 1899.	Total Cost to June 30, 1900.	Cost Per Mile.
Equipment-				
Locomotives	\$701.69			
Freight cars	1, 403. 38			
Total equipment	2,105.07	\$63,363.14	\$65, 468. 21	\$1,678.67
Total construction		443, 193. 70	443, 193. 70	11, 363. 94
Grand total cost construction, equipment, etc	2,105.07	506, 556. <sup>8</sup> 4	508,661.91	13,042.61
Total cost construction, equip ment, etc—State of N. C	1, 349. 40	324, 715. 92	326, 065. 32	13, 042. 61

### COST OF ROAD, EQUIPMENT AND PERMANENT IMPROVEMENTS.

## INCOME ACCOUNT.

Gross earnings from operation	\$70, 295. 72	
Less operating expenses	35, 318. 57	
Income from operation		
Miscellaneous income—less expenses	887.35	
Income from other sources		887.35
Total income		35,864.50
DEDUCTIONS FROM INCOME-		
Interest on funded debt accrued	8,400.00	
Taxes	1,227.12	
Total deductions from income		9,627.12
Net income		26,237.38
Dividends, 2½ per cent, common stock	10,000.00	
Total		10,000.00
Surplus from operations of year ending June 30, 1900		16, 237. 38
Surplus on June 30, 1899, [from "General Balance Sheet." 1899 Report ]		67, 369.81
Surplus on June 30, 1900, [for entry on "General Balance Sheet."]		83,607.19

## SUFFOLK AND CAROLINA RAILWAY COMPANY.

8

. Item.	Total Receipts.	Deductions, Account of Repayments, etc	Actual Earnings.
PASSENGER-			
Passenger revenue	\$3,895.87		
Total passenger revenue			\$3, 895.87
Mail	961.50		961.50
Total passenger earnings			4,857.37
FREIGHT-			
Freight revenue	36, 070. 07		
Total freight revenue			36, 970. 07
Total freight earnings			36,070.07
Total passenger and freight earnings			40, 927. 44
OTHER EARNINGS FROM OPERATION-			
Switching charges-balance	4, 133.92		
Total other earnings			4, 133.92
Total gross earnings from operation—North Carolina			45,061.36
Total gross earnings from operation—entire line			70, 295. 72

### EARNINGS FROM OPERATION.

## OPERATING EXPENSES.

1

RECAPITULATION OF EXPENSES-ENTIRE LINE-	
Maintenance of way and structures	\$10, 159.25
Maintenance of equipment	3,755.13
Conducting transportation	15, 896. 30
General expenses	5, 507.89
Grand total	35, 318. 57
Percentage of expenses to earnings—entire line	50. 24
OPERATING EXPENSES-STATE OF NORTH CAROLINA-	
Maintenance of way and structures	7, 512. 34
Maintenance of equipment	2,407.13
Conducting transportation	10, 189. 94
General expenses	3, 530. 70
Total	23,640.11
Percentage of expenses to earnings-North Carolina	52.46

UNE 30,1899.		YEAR ENDING JUNE 30, 1900.	
Total.	ASSETS.	Total.	Increase.
\$443, 193. 70	Cost of road	<b>\$</b> 443, <b>1</b> 93. 70	
63, 363. 14	Cost of equipment	65, 468.21	\$2,105.07
63, 286. 60	Other permanent investments	70, 513.26	7, 226.66
44, 774.61	Cash and current assets	51,621.02	6, 846. 41
	OTHER ASSETS.		
1,683.54	Materials and supplies	2, 273. 41	589.8
616, 301. 59	Grand total	633,069.60	16, 768.01
	LIABILITIES.		
400,000.00	Capital stock	400,000.00	
140,000.00	Funded aebt	140,000.00	
8,931.78	Current liabilities	9,462.41	530.63
67, 369.81	Profit and loss	83, 607. 19	
616, 301. 59	Grand total	633, 069. 60	530.63

### COMPARATIVE GENERAL BALANCE SHEET.

## South Carolina and Georgia Extension Railroad Company.

### OFFICERS.

Title.	Name.	Location of Office.
President	Samuel Hunt	Cincinnati, O.
Vice-President	G.G. Haven, Jr	New York.
Secretary and Treasurer	C. D. Chapman	New York.
General Counsel {	Hornblower Byrne Viiller & Potter	New York.
Auditor	W. D. Gray	Cincinnati, O.
General Manager	Samuel Hunt	Cincinnati, O.
Superintendent	A. Tripp	Blacksburg, S. C.
General Freight and Passenger Agent	S. B. Lumpkin	Blacksburg, S. C.

### PROPERTY OPERATED.

Marion, N. C., to State Line, S. C. (miles)	64.15
Entire line—Marion, N. C , to Camden, S. C. (miles)	171.30
Blacksburg, S. C., to Gaffney, S. C. (miles)	10.50

## CAPITAL STOCK.

Capital Stock	\$500, 000. 00
Capital stock pet mile	2,750.00
Funded debt	1,092,000.00
Funded debt per mile	6,007.00
Construction and equipment	1, 592, 000. 00
Construction and equipment—North Carolina	561,976 <b>.0</b> 0

### INCOME ACCOUNT.

.

1

Gross earnings from operation	\$248, 176.25	
Operating expenses	197,382.41	
Income from operation		\$50, 793. 84
DEDUCTIONS FROM INCOME-	1	
Interest	49, 140.00	
Taxes	14, 768. 51	
Total deductions from income		63,908.51
Deficit	13, 114. 67	
Deficit June 30, 1899	6,329.41	
Deficit June 30, 1900		19, 444. 08
Earnings-North Carolina	49, 400, 94	
Operating expenses-North Carolina	39,081.71	
Income from operation		10,319.23

## Transylvania Railroad Company.

#### Title. Location of Office. Name. President\_\_\_\_ W. P. Potter .... Pittsburgh, Pa. First Vice-President\_\_\_\_\_ I. P. H. Cunningham ..... Pittsburgh, Pa. Secretary\_\_\_\_\_ C. H. Stolzenback\_\_\_\_\_ Pittsburgh, Pa. Attorney \_\_\_\_\_ Stone & Potter\_\_\_\_\_ Pittsburgh, Pa. Auditor\_\_\_\_ Pittsburgh, Pa. E. B.Alsop General Manager\_\_\_\_\_ J. F. Hays\_\_\_\_\_ Brevard, N.C. Chief Engineer \_\_\_\_\_ T. S. Boswell\_\_\_\_\_ Brevard, N.C. Brevard, N.C. Freight Agent\_\_\_\_\_ A. K. Orr\_\_\_\_\_

### OFFICERS.

### PROPERTY OPERATED.

Hendersonville to Brevard (miles)*	21.60
Capital stock	\$320,000.00
Funded debt	160,000.00

#### \* Extension of 10 miles will be in operation by October.

## CURRENT ASSETS AND LIABILITIES.

ASSETS	æ
Cash	\$1, 142.21
Bills receivable	53, 800 <b>. 0</b> 0
Due from agents	225 <b>.</b> 14
Due from solvent companies	246.83
Due from other companies	256, 89
Total cash and current assets	55, 671.07
LIABILITIES	
Audited vouchers and accounts	398.93
Wages and salaries	297.39
Balance cash assets	54,975.35
Tota1	55, 671.07
	55,0/1.0/

## INCOME ACCOUNT.

.

Gross earnings	\$16, 506.97
Operating expenses	7,972.84
Income from operatiou	8,534.13
Taxes	535.20

## Wellington and Powellsville Railroad Company.

### OFFICERS.

Title.	Name.	Location of Office.
President	J. W. Branning	Edenton, N.C.
Secretary and Treasurer	Horton Corwin, Jr	
Superintendent	C.E. Branning	Ahoskie, N.C.
Freight and Passenger Agent	M.C. Hinshaw	Windsor, N.C.

### PROPERTY OPERATED.

Windsor, N. C., to Ahoskie, N. C., (miles)	24
Capital stock	\$90,000.00
Cost of road and equipment	162, 695.93
Gross earnings	21, 765. 47
Operating expenses	22, 185. 70

## · Wilmington Seacoast Railroad Company.

.

Names of Directors.	Post-office Address.	Date of Expiration of Term.
George R. French	Wilmington, N.C	j
George L. Morton	Wilmington, N.C	
Norwood Huske	Wilmington, N.C	First Tuesday in
Oscar Pearsall	Wilmington, N. C	February, 1901.
C. W. Worth	Wilmington, N. C	
J.W.Norwood	Wilmington, N. C	J

### DIRECTORS.

### WILMINGTON SEACOAST RAILROAD COMPANY.

#### OFFICERS.

Title.	Name.	Location of Office.
President	George R.French	Wilmington, N.C.
Vice-President	George L. Morton	Wilmington, N. C
Secretary and Treasurer	Robert S Collins, Acting	Wilmington, N.C.
Attorney, or General Counsel	E. K. Bryan	Wilmington, N. C.
Auditor	Oscar Pearsall	Wilmington, N.C.
General Superintendent	R. O. Grant	Wilmington, N.C.
Traffic Manager	E.S. Latimer	Wilmington, N.C.
General Freight and Passenger Agent	J.H.Chadbourn, Jr	Wilmington, N. C.

### PROPERTY OPERATED.

From Wilmington to Ocean\_\_\_\_\_\_ 11.81 miles.

### CAPITAL STOCK.

Number of shares authorized—common	1,500
Par value of sbares	\$100.00
Total par value authorized	150,000.00
Total amount issued and outstanding	150,000.00
Capital stock per mile	12,701.00

## 1 FUNDED DEBT.

#### MORTGAGE BONDS.

Class of bond or obligation-6 per cent, 20 years.	
Date (f issue, October 1, 1891. When due, 1911.	
Amount of authorized issue	\$50,000.00
Amount issued and outstanding	50,000.00
Funded debt per mile	4, 234.00
Rate of interest, 6 per cent, payable April and October	
Amount of interest paid during year	1,410.00

### COST OF ROAD, EQUIPMENT, AND PERMANENT IMPROVEMENT.

Total cost of construction to June 30, 1900	\$133,616.55
Total cost equipment to June 30, 1900	27, 297. 71
Total cost of construction per mile	11, 313. 84.

285

### CURRENT ASSETS AND LIABILITIES.

\$1,045.64
452.25
6, 645. 13
4, 786. 35
1,410.00

## INCOME ACCOUNT.

Gross earnings from operation	\$17,656.46	
Less operating expenses	17,933.60	
Deficit		\$277.16
DEDUCTIONS FROM INCOME-		
Interest on funded debt acc: ued	2,820.00	
Interest on interest-bearing current liabilities accrued	180.00	
Interest on real estate mortgages	100.00	
Taxes	546.86	
Total deductions from income		3,646.86
Deficit	3,924.02	
Deficit from operations of year ending June 30, 1900		3,924.02
Deficit on June 30, 1899, [from "General Balance Sheet," 1899 Report]		26 826 10
		36,806.19
Deficit on June 30, 1900, [for entry on "General Balance Sheet."]		40, 730. 21

### EARNINGS FROM OPERATION.

Total passenger revenue		\$13,735.12
Mail	\$389.64	
Other items	5.75	395-39
Total passenger earnings		14, 130.51
Total freight earnings		3, 525. 95
Total passenger and freight earnings		17,656.46

## Winton Railroad & Lumber Company.

### OFFICERS.

Title.	Name.	Location of Office,
President	P.D. Camp	Franklin, Va.
Secretary	George Cowper	Winton, N. C.
Treasurer	5 1	Franklin, Va.
Attorney	George Cowper	Winton, N.C.

#### PROPERTY OPERATED.

St. John's, N. C., to Winton, N. C — main line (miles)	15
Sidings	7
Capital stock	\$30,000.00
Funded debt	30,000.00
Cost of road	45, 000. 00
Cost of equipment	10,000.00
Gross earnings	23, 238, 71
Operating expenses	16, 833. 48
Income from operation	6, 405. 23
Cost of construction per mile	2,250.00
Cost of construction and equipment per mile	2, 750. 00

## Warrenton Railroad Company.

Title.	Name.	Location of Office.	
President	W. J. White	Warrenton, N. C.	
Secretary and Treasurer	James M. Gardner	Warrenton, N.C.	
General Manager	0. P. Shell	Warrenton, N.C.	

## OFFICERS.

### PROPERTY OPERATED

Warrenton to Warren Plains (miles)	3.
Capital stock	\$12,300.00
Funded debt	6,000.00
Cost of road	14,375.00
Cost of equipment	5, 925.00
Gross earnings	4,540.00
Operating expenses	3, 043. 00

# SEABOARD AIR-LINE SYSTEM.

### LINES CONTROLLED AND OPERATED IN NORTH CAROLINA.

Name.	Miles.
Carolina Central Railroad	273. 43
Durham and Northern Railway	41.40
Georgia, Carolina and Northern Railway	14.30
Pittsboro Railroad	11.20
Raleigh and Augusta Air-Line Railroad	106.73
Raleigh and Gaston Railroad	96.20
Roanoke Rapids Branch	2. 54
Louisburg Railroad	10.00
Roanoke and Tar River Railroad	32.30
Seaboard and Roanoke Railroad	18.40
Palmetto Railroad	7.00
Wilmington Railway Bridge Company	2.40
Total length of all lines, Seaboard Air-Line System, in North Carolina	615.90

## Carolina Central Railroad Company.

## PROPERTY OPERATED.

	TERMINALS.		Miles of Line for	
NAME.	From-	To-		Class f Roads Named.
<b>C. C. R. R.</b> Co{		Hilton, N. C} Rutherfordton, N. C		264.63
Wilmington Ry. Bridge Co	Navassa, N.C	Hilton, N.C		2.40
Henrietta branch	Ellenboro, N. C	Henrietta, N. C		6.40
Total				273.43

CAPITA	L ST	OCK.
--------	------	------

	Number of	hares of Shares Value		Total Amount		DS DECLAR- ING YEAR.
DESCRIPTION.	Authorized.		Issued and Outstanding,	Rate Per Cent	Amount.	
Capital stock - common _	15,000	\$100.00	\$1, 500, 000.00	\$1,500,000.00		
preferred_	5,000	100.00	500,000,00	500,000.00		
Tota1	<b>2</b> 0,000	100.00	2,000,000.00	2,000,000.00		

Manner of Payment for Capital Stock	Number of Shares Is-ued During Year.	Cash Realized on Amount Issued Our- ing Year.	Total Number Sh+res Issued and Outstanding.	Total Cash Realized.
Issued for construction-common			12,000	\$1,200,000.00
Issued for reorganization-common	3,000		3,000	
preferred	5,000	l	5,000	
Total	8,000		20,000	1,200,000.00

### CAROLINA CENTRAL RAILROAD COMPANY.

#### FUNDED DEBT.

### MORTGAGE BONDS, MISCELLANEOUS OBLIGATIONS, AND INCOME BONDS.

CLASS OF BOND OR OBLIGATION.	Date of Issue.	WHE.		int of orized we	Amount Issued.	Amount Outstanding.	Cash Real- ized on Amount issued.
First mortgage	Jan 1899	1949	\$3,000	, 000. 00	\$3,000,000.0	\$3,000,000.00	
					3	NTEREST.	
CLASS OF BOND OR OBLIGATION.		Rate Per Cent.	When Payable.	Amount Accrued Dur ing Year.	Amount Paid Dur- ing Year.		
First mortgage			0.	4	Jan. & July	\$120,000.00	\$120,000.0

#### RECAPITULATION OF FUNDED DEBT.

			INTEREST.		
CLASS OF DEBT.	Amount I-sued	Amount Outstanding.	Amount Accrued Dur- ing Year.	Amount Paid During Year.	
Mortgage bonds	\$3,000,000.00	\$3,000,000.00	\$120,000.00	\$120,000.00	
Total	3,000,000.00	3,000,000.00	120,000,00	120,000.00	

### CURRENT ASSETS AND LIABILITIES.

ASSETS.	Amount:
Due from agents	\$13, 202. 27
Bills receivable	3, 297.00
Due from solvent companies and individuals	55,691.82
Other cath assets	3,738.55
Total-cash and current assets	75, 929. 64
Balance-current liabilities	67, 181.47
Total	143, 111. 11
LIABILITIES	
Audited vouchers and accounts*	9,556.11
wages and salaries	15, 089.67
Matured interest	60,000.00
Miscellaneous	58, 465. 33
Total-current liab lities	143, 111. 11

Materials and supplies on hand, \$37,483.86.

### N. C. CORPORATION COMMISSION.

#### RECAPITULATION.

#### FOR MILEAGE OWNED.

ACCOUNT.	Total Amount	Apportion- ment to	AMOUNT PER MILE OF LINE.		
	Outstanding.	Railroads.	Miles.	Amount.	
Capital stock	\$2.000,000.00	\$2,000,000.00	271.03	\$-, 379.00	
Bonds	3,000,000.00	3,000,000.00	271.03	11,069.00	
Total	5,000,000.00	5,000,000.00	271.03	18, 448.00	

## COST OF ROAD, EQUIPMENT, AND PERMANENT IMPROVEMENTS

	YEAR, NOT	RES DURING INCLUDED IN EXPENSES			
ІТЕМ.	Charged to Income Account as Permanent Improve- ments	Charged to Construction or Equipment.	Total Cost to June 30, 1900.	Total Cost to June 30, 1899.	Cost Per Mile.
Total equipment		\$20, 122. 07	\$149,957.04	\$170,079.11	\$553.29
Total construction		23.50	4, 846, 329.65	4, 846, 306. 15	17, 881.07
Grand total cost construction, equip- ment, etc		20, 098. 57	4,996,286.69	5,016,385.26	18,434.36

### INCOME ACCOUNT.

Gross earnings from operation	\$785,657.09	
Less operating expenses	569,674.41	
Income from operation		\$215, 982. 68
Miscellaneous income-less expenses	1,967.47	
Income from other sources		1,967.47
Total income		217, 950. 15
DEDUCTIONS FROM INCOME-		
Interest on funded debt accrued	120,000.00	
Interest on interest-bearing current liabilities	5, 702. 19	
Taxes	19, 343.83	
Other deductions	6, 173. 50	
Total deductions from income		151,219.52
Net income		66, 730. 63.
Surplus from operations of year ending June 30, 1900		66, 730. 63
Deficit on June 30, 1899, [from "General Balance Sheet," 1899 Report]		82,324.45
Additions for year		21, 285. 13.
Deductions for year		3, 469. 03
Deficit on June 30, 1900, [for entry on "General Balauce Sheet "]		33, 407. 92

## CAROLINA CENTRAL RAILROAD COMPANY.

### MISCELLANEOUS INCOME.

Item.	Gross Income.	Net Miscellaneous Income.
Outside rents	\$592.01	
Interest received	1, 375. 46	
Total	1,967.47	1,967.47

Item.	Total Receipts.	Deductions, Account of Repayments, etc,	Actual Earnings.
PASSENGER—			
Passenger revenue	\$179, 416. 11		
Less repayments-			
Tickets redeemed	1, 367. 45		
Excess fares refunded	429.90		
Total deductions	· · · · · · · · · · · · · · · · · · ·	\$1,797.35	
Total passenger revenue			\$177,618.76
Mail			26, 186. 76
Express			15, 358. 56
Extra baggage and storage			2, 566. 00
Other items			317.65
Total passenger earnings			222,047.73
FREIGHT-			
Freight revenue	557, 818.09		
Less repayments—			
Overcharge to shippers	3, 470. 57		
Other repayments	6, 742. 80		
Total deductions		10, 213.37	
Total freight revenue			547,604.72
Other items			7,866.95
Total freight earnings			555, 471.67
Total passenger and freight earnings			777, 519. 40
OTHER EARNINGS FROM OPERATION-			
Telegraph companies			2,412.48
Rents not otherwise provided for			5, 155. 36
Other sources			569.85
Total other earnings			8, 137.69
Total gross earnings from operation—N.C			785,657.09
Gross earnings from operation—entire line			785,657.09

### EARNINGS FROM OPERATION-State of North Carolina.

### N. C. CORPORATION COMMISSION.

### OPERATING EXPENSES.

Item.	Amount.
RECAPITULATION OF EXPENSES-	· · · · · · · · · · · · · · · · · · ·
Maintenance of way and structures	\$133,010.50
Maintenance of equipment	55, 802.87
Conducting transportation	349, 581.67
General expenses	31, 279. 37
Grand total	569, 674. 41
Percentage of expenses to earnings—North Carolina	72.51

JUNE 30, 1899		YEAR F	INDING JUNE 30	. 1900.
Item.	ASSETS.	Item.	Increase	Decrease
\$4, 846, 306.15	Cost of road	\$4,846,329.65	\$23.50	
170, 079. 11	Cost of equipment	149,957.04		\$20,122.07
	Stocks owned	1.00	1,00	
	Other permanent improvements	108, 500.00	108, 500, 00	
65, 959. 16	Cash and current assets	75,929.64	9,970.48	
	OTHER ASSETS.		where the state of the state	
11,267.04	Materials and supplies	37,483.86	26,216.82	
82, 324. 45	Profit and loss	33, 409.92		48,914.53
5, 175, 935. 91	Grand total	5, 251, 611. 11	75, 675. 20	
0	LIABILITIES.			a state of the sta
2,000,000.00	Capital stock	2,000,000.00		
3,000,000.00	Funded debt	3,000,000.00		
175,935.91	Current liabilities	143, 111. 11		32, 824. 80
	Consolidated mortgage bonds of Wil- mington Railway Bridge Co	108, 500.00	108, 500.00	
5, 175, 925.91	Grand total	5,251,611.11	75,675.20	

-

## COMPARATIVE GENERAL BALANCE SHEET.

FREIGHT IRAFFIC MOVEMENT—North Carolina.						
Commodity.	Freight Origin≭ting on this Road.	Freight Received from Con- necting Roads and other Carriers.	Tota Freight To	al onnage.		
PRODUCTS OF AGRICULTURE-	Whole Tons	Whole Tons.	Whole Tons.	Per Cent.		
Grain	316	24,004	24, 320	3.64		
Flour	257	14,940	15, 197	2.28		
Нау	139	4,721	4,860	.73		
Tubacco	1,268	2,350	3,618	• 54		
Cotton	12, 512	26,858	39, 370	5.90		
Fruit and vegetables	452	<b>I</b> , 542	<b>1</b> , 994	. 30		
PRODUCTS OF ANIMALS-				1. C.		
Live stock	138	1,316	1,454	. 22		
Other packing house products	232	5, 363	5,595	. 84		
Poultry, game and fish	100	149	249	. 04		
Wool	51	242	293	.04		
Hides and leather	- 95	707	802	.12		
PRODUCTS OF MINES-						
Bituminous coal		23, 246	23, 246	3.48		
Coke		14	14			
Ores	18	13	31			
Stone, sand and other like articles	629	4,718	5, 347	. 80		
PRODUCTS OF FOREST-	· un un · relation					
Lumber	72,013	64, 728	136, 741	20. 50		
MANUFACTURES-						
Petroleum and other oils	2,488	8,566	11,054	1.66		
Sugar	179	2,043	2, 222	.32		
Naval stores	4,377	802	5,179	.78		
Iron, pig and bloom		29,688	29,688	4-44		
Iron and s'eel rails		74	74	.01		
Other castings and machinery	269	6, 373	6,642	1.00		
Bar and sheet metal	257	1,063	1, 320	. 20		
Cement, brick and lime	1,630	4, 882	6, 512	• 98		
Agricultural implements	56	255	311	. 05		
Wagons, carriages, tools, etc	102	735	837	. 12		
Wines, liquors and beers	225	1,524	1,749	. 26		
Household goods and furniture	264	1,110	1,374	. 20		
Cotton factory products	17,544	24,690	42, 234	6. 32		
MERCHANDISE-			a content and			
Merchandise	67,688	110,795	178,483	26.75		

### FREIGHT TRAFFIC MOVEMENT-North Carolina.

Commodity.	Freight Originating on this Road.	Freight Received from Con- necting Roads and Other Carriers.	Total Freight Tonnage.	
MISCELLANEOUS-	Whole Tons.	Whole Tons.	Whole Tons.	Per Cent.
Other commodities not mentioned above	51,632	64, 736	116, 368	17.48
Total tonnage—North Carolina	234,931	432, 247	667, 178	100.00
Total tonnage—entire line	234, 931	432, 247	667.178	100,00

### FREIGHT TRAFFIC MOVEMENT-North Carolina-Continued.

## TRAFFIC AND MILEAGE STATISTICS-North Carolina.

Item.	Column for Number Passengers, Tonnage, Car Mileage, Number Cars, etc.	Columns for Revenue and Rates.		
PASSENGER TRAFFIC-		Dollars.	Cents	Mills.
Number of passengers carried earning revenue	239, 312			
Number of passengers carried one mile	8,005,811			
Number of passengers carried one mile per mile of road	292, 792			
Average distance carried—miles	33, 453			
Total passenger revenue		177, 618	76	
Average amount received from each passenger			74	321
Average receipts per passenger per mile			02	206
Total passenger earnings		222,047	73	
Passenger earnings per mile of road		8	12	083
Passenger earnings per train mile			83	158
FREIGHT TRAFFIC-				And the second
Number of tons carried of freight earning revenue	667, 178			
Number of tons carried one mile	42, 706, 203			
Number of tons carried one mile per mile of road	156, 186			
Average distance haul of one ton-miles	64.01			
Total freight revenue		547,604	72	
Average amount received for each ton of freight			82	077
Average receipts per ton per mile			OI	282
Total freight earnings		555,471	67	
Freight earnings per mile of road		2,031	49	497
Freight earnings per train mile		I	77	493

## CAROLINA CENTRAL RAILROAD COMPANY.

## TRAFFIC AND MILEAGE STATISTICS-Continued.

Item.	Column for Number Passengers, Tonnage.Car Mileage. Number of Cars, etc.	Columns and	for Re Rates	
TOTAL TRAFFIC-		Dollars	Cents	Mills.
Gross earnings from operation		785,657	09	
Gross earnings from operation per mile of road		2,873	33	902
Gross earnings from operation per train mile			- 36	651
Operating expenses		569,674	41	
Operating expenses per mile of road		2,083	43	784
Operating expenses per train mile			99	085
Income from operation		215,982	68	
Income from operation per mile of road		789	90	118
CAR MILEAGE, ETC				_
Mileage of passenger cars	1,332,755			
Average number of passenger cars in train	. 05			
Mileage of loaded freight cars—north or east	1,698,528			
Mileage of loaded freight cars—south or west	2, 111, 827			
Mileage of empty freight cars—north or east	693, 273			
Mileage of empty freight cars—south or west	291, 154			
Average number of freight cars in train	22.70			
Average number of loaded cars in train	17.50			
Average number of empty cars in train	5.20			
Average number of tons of freight in train	218.00			
Average number of tons of freight in each loaded car	11.60			
Average mileage operated during year				
TRAIN MILEAGE-			-	
Mileage of passenger trains	261,980			
Mileage of mixed trains	5,042			
Mileage of freight trains	307,912			
Total train mileage	574,934			

.

## Georgia Carolina and Northern Railway Company.

### OFFICERS.

Title.	Name.	Location of Office.	
Chairman of the Board	R. F. Hoke	Raleigh, N. C.	
President	R. F. Hoke	Raleigh, N.C.	
First Vice-President	J.S. Williams	Baltimore, Md.	
Secretary	J.M.Sherwood	Portsmouth, Va.	
Treasurer		Portsmonth, V1.	

### PROPERTY LEASED.

From Monroe, N. C., to Atlanta, Ga., 266. 10 miles. 14. 30 miles in North Carolina

### CAPITAL STOCK.

Number of Shares Authorized.	Par Value of Shares.	Total Par Value Authorized	Total Amount Issued and Outstanding.
17, 500	\$100.00	\$1,750,000.00	\$1, 111, 400. 00 500, 000. 00
17,500	100.00	1, 750, 000. 00	1,611,400.00
	Shares Authorized 17, 500	Shares     Par Value of Shares.       Authorized     Shares.       17, 500     \$100.00	Shares Authorized.     Par Value of Shares.     Par Value Authorized       17, 500     \$100.00     \$1,750,000.00

Manner of Payment for Capital Stock	Total Number Stares Issued and Outstanding,	Total Cash Realized.
Issued for cash—common	11, 114	\$535, 400.00
preferred	5,000	500,000.00
Tot£1	16, 111	1,035,400.00

### FUNDED DEBT.

First mortgage bonds-amount issued-date July, 1889-due 1929	\$5,360,000.00
Amount outstanding	5, 360, 000.00
Interest at 5 per cent-amount accrued and paid during year	268,000,00

and the second se	Total	Apportion-	AMOUNT PER MILE OF LINE.		
ACCOUNT.	Amount Outstanding.	ment to Railroads.	Miles.	Amount.	
Capital stock	\$1,611,400.00	\$1,611,400.00	266.10	\$6,056.00	
Bonds	5,360,000.00	5, 60,000.00	266, 10	20, 143. 00	
Total	6,971,400.00	6, 971, 400. co	266 10	26, 199. 00	

#### RECAPITULATION.

### CURRENT ASSETS AND LIABILITIES.

ASSETS.	
Due from solvent companies	\$153, 531. 51
LIABILITIES.	
Miscellaneous	2,028.56
Ba'ance-cash assets	151,502.95

## COST OF ROAD, EQUIPMENT, AND PERMANENT IMPROVEMENTS.

1

Item.	Expenditures During Year Charge to Construction or Equipment.	Total Cost to June 30, 1899.	Total Cost to June 30, 1900.	Cost Per Mile.
EQUIPMENT-				
Dep. in Equipment	\$56, 151. 16			
Total equipment	56, 151.16	\$145,477.58	\$89, 326.42	\$335.69
Total construction	12, 446. 78	6, 371, 935. 54	6,384,432.32	23,992.61
Grand total cost construction, equip- ment, etc	43,654.38	6, 517, 413. 12	6, 473, 758. 74	24, 328. 30

### N. C. CORPORATION COMMISSION.

## INCOME ACCOUNT.

Income from lease of road	\$372,589.14	
Miscellaneous income—less expenses	1,115.71	
Income from other sources		\$1, 115.71
Total income		373, 704. 85
DEDUCTIONS FROM INCOME-		
Salaries and maintenance of organization	627.00	
Interest on funded debt accrued	268,000.00	
Total deductions from income		268,627.00
Net income		105, 077.85
Surplus from operations of year ending June 30, 1900		105,077.85
Deficit on June 30, 1899, [from "General Balance Sheet," 1899 Report]		395, 305. 28
Additions for year		56, 151. 16
Deductions for year		240. 26
Deficit on June 30, 1900, [for entry on "General Balance Sheet "]		346,138.33

### COMPARATIVE GENERAL BALANCE SHEET.

JUNE 30, 1899.		YEAR ENDING JUNE 30, 1900.		
Item.	ASSETS.	Item	Increase.	Decrease.
\$6, 371, 935. 54	Cost of road	\$6, 384, 432. 32	\$12, 496. 78	
145, 477. 58	Cost of equipment	89,326.42		\$56, 151. 16
60,950.44	Cash and current assets	153,531.51	92, 581.07	
395, 305. 28	Profit and loss	346,138.33		49, 166.95
6,973,668.84	Grand total	6,973,428.58		240. 26
	LIABILITIES.			to and
1,611,400.00	Capital stock	1,611,400.00		
5,360,000.00	Funded debt	5, 360, 000. 00		
2,268.84	Current liabilities	2,028.58		240. 26
6, 973, 668.84	Grand total	6,973,428.58		240, 26

# Georgia, Carolina and Northern Railway Company— Continued.

# Lessee's Report of Operations. PROPERTY OPERATED.

	TERM	Miles of Line for Each Road Named.	
NAME	From- To-		
Seaboard Air-Line Belt Railroad	Belt Junction, Ga	Wando, Ga	8, 10-
L. and L. Railroad	Loganville	Lawrenceville	10. 33
Georgia, Carolina and Northern Railway	Monroe, N.C	Inman Park, Ga	266, 10
Western and Atlantic Railroad	Wando, Ga	Union Pass. Station. Atlanta, Ga.	3.
Total			287.53

14.30 miles in North Carolina.

### CURRENT ASSETS AND LIABILITIES.

ASSETS.	Amount.
Due from agents	\$15, 240. 16
Due from solvent companies and individuals	157, 310, 76
Net traffic balances due from other companies	21, 241. 37
Other cash assets	3, 093. 31
Total-cash and current assets	196, 885. 60-
Balance - current liabilities	25, 190, 83
Total	222,076.43
LIABILITIES.	
Audited vouchers and accounts	24, 423. 72
Wages and salaries	24.610.14
Miscellaneous	173,042.57
Total-current liabilities	222, 076.43
Total	222, 076. 43

Materials and supplies on hand, \$25, 190.83.

Item.	Total Receipts	Deductions, Account of Repayments, etc.	Actual Earnings.
Passenger—			
Passenger revenue	\$230, 587. 05		
Less repayments—			
Tickets redeemed	827.49		
Excess fares refunded	1, 828. 07		
Total deductions		\$2,655.56	
Total passenger revenue			\$227,931.49
Mail			38, 902. 88
Express			13,869.18
Extra baggage and storage			2,016 31
Other items			482.29
Total passenger earnings			283,202.15
FREIGHT-		- I.	
Freight revenue	827, 473. 63		
Overcharge to shippers	8, 423. 49		
Total deductions		8,423.49	
Total freight revenue			819,030.14
Other items			127.95
Total freightearnings			819, 173.09
Total passenger and freight earnings			1, 102, 375. 24
OTHER EARNINGS FROM OPERATION-			
Telegraph companies			998.49
Rents not otherwise provided for			2, 715.56
Other sources			418.34
Total other earnings			4, 132.39
Total gross earnings from operation—N. C			54,993.43
Total gross earnings from operation—entire line			1, 106, 507. 63

#### EARNINGS FROM OPERATION-North Carolina.

1 1 yes -

# GEORGIA, CAROLINA AND NORTHERN RAILWAY.

LANDBODY CALL CONTRACT

the second second second

### INCOME ACCOUNT.

Gross earnings from operation	\$1, 106, 507.63	
Less operating expenses	887, 738. 10	
Income from operation		\$218, 769. 53
Miscellaneous income—less expenses	1,018.85	
Income from other sources		1,018.85
Total income		219, 788.38
DEDUCTIONS FROM INCOME-		
Taxes	44, 698, 47	
Permanent improvements-one half net balance paid S. & R	87, 544.95	
Other deductions-one-half net balance paid R. & G	87, 544.96	
Total deductions from income		219, 788. 38

#### OPERATING EXPENSES.

RECAPITULATION OF EXPENSES-	
Maintenance of way and structures	\$172,908.59
Maintenance of equipment	
Conducting transportation	635, 271.83
General expenses	36, 147. 37
Grand total	887,738.10
Percentage of expenses to earnings-entire line	80, 22
OPERATING EXPENSES-STATE OF NORTH CAROLINA-	1999
Maintenance of way and structures	8, 593. 56
Maintenance of equipment	2, 157. 49
Conducting transportation	31,567.15
General expenses	1, 776. 74
To'al	44, 114. 94
Percentage of operating expenses to earnings-North Carolina	80. 22

Designation of Property.	Situation of Property Leased.	Name of Company Owning Property Leased.	Total.
TRACKS-			
Trackage rights for Pass. trains.	Wanda, Ga., to Union Pas- senger Station, Atlanta.	N. S. and St. L. Rwy, les- sees W. and A	\$5,000.00
Total			5,000.00-
YARDS-			
Passenger Depot	Atlanta, Ga	N.C.and St. L. Rwy	7, 500.00
Total			7, 500.00
Grand total rents			12, 500.00
		•	

#### RENTALS PAID.

#### TRAFFIC AND MILEAGE STATISTICS .- North Carolina.

Item.	Column for Number Passengers, Tonnage, Car Mileage, Number of Cars, etc	Columns for Reve and Rates.		
PASSENGER TRAFFIC-		Dollars.	Cents	Mills.
Number of passengers carried earning revenue	165, 805			
Number of passengers carried one mile	10,537,328			
Number of passengers carried one mile per mile of road	370, 342			
Average distance carried—miles	63, 553			
Total passenger revenue		227, 931	49	
Average amount received from each passenger		I	37	470
Average receipts per passenger per mile			02	163
Total passenger earnings		283, 202	15	
Passenger earnings per mile of road		9	95	333
Passenger earnings per train mile			64	474
FREIGHT TRAFFIC-				
Number of tons carried of freight earning revenue	573,942			
Number of tons carried one mile	91,693,642			
Number of tons carried one mile per mile of road	318,901			
Average distance haul of one ton	159.76			
Total freight revenue		819,050	14	
Average amount received for each ton of freight		I	40	963
Average receipts per ton per mile			00	893
Total freight earnings		819, 173	09	
Freight earnings per mile of road		2, 849	34	855.
Freight earnings per train mile		τ	52	911

# GEORGIA, CAROLINA AND NORTHERN RAILWAY.

Item	Column for Number Passengers, Tonnage,Car Mileage, Number of Cars, etc.	Columns for Rev and Rates.			
TOTAL TRAFFIC-		Dollars.	Cents	Mills.	
Gross earnings from operation		1, 106, 507	63		
Gross earnings from operation per mile of road		3, 848	32	062	
Gross earnings from operation per train mile		I	14	964	
Operating expenses		887,624	55		
Operating expenses per mile of road		3, 087	06	761	
Operating expenses per train mile			92	222	
Income from operation		218, 883	<b>o</b> 8		
Income from operation per mile of road		761	25	301	
CAR MILEAGE, ETC					
Mileage of passenger cars	2,104,248				
Average number of passenger cars in train	- 5				
Mileage of loaded freight cars-north or east	4, 721, 958				
Mileage of loaded freight cars—south or west	2, 585, 737				
Mileage of empty freight cars—north or east	185,900				
Mileage of empty freight cars - south or west	2,021,845				
Average number of freight cars in train	21,3				
Average number of loaded cars in train	15.7				
Average number of empty cars in train	5.6				
Average number of tons of freight in train	235				
Average number of tons of freight in each loaded car	14.1				

# TRAFFIC AND MILEAGE STATISTICS-Continued.

Commodity.	Freight Originating on this Road.	Freight Received from Con- necting Roads and Other Carriers.	Tota Freight T	l onnage.
PRODUCTS OF AGRICULTURE-	Whole Tons.	Whole Tons.	Whole Tons.	Per Cent.
Grain	3,074	32, 571	35,645	6.21
Flour	898	19,424	20, 322	3.54
Hay	73	6, 040	6, 113	1.07
Tobacco	63	2, 542	2,605	• 45
Cotton	19,669	17,211	36,880	6.43
Fruit and vegetables	314	2,456	2,770	.48
PRODUCTS OF ANIMALS-				
Live stock	2,400	2, 531	4,931	. 86
Other packing-house products	369	16, 266	16,635	2.90
Poultry, game and fish	29	153	. 182	.03
Wool	26	221	247	.04
Hides and leather	89	914	1,003	. 17
PRODUCTS OF MINES -				
Bituminous coal	2,896	18,444	21, 340	3.72
Ores		II	II	
Stone, sand and other like articles	3,807	2,997	6,804	I. 19
PRODUCTS OF FOREST-				
Lumber	34, 259	43,052	77, 311	13.47
MANUFACTURES-				0 11
Petroleum and other oils	3,146	6, 212	9, 358	1.63
Sugar	542	3, 230	3,772	.66
Naval stores		495	496	.09
Iron, pig and bloom		29,767	29, 767	5. 19
Other castings and machinery	1,483	4,457	5,940	1.03
Bar and sheet metal	127	1, 155	1, 282	. 22
Cement, brick and lime	5.591	5, 526	11, 117	1.94
Agricultural implements	146	141	287	. 05
Wagons, carriages. tools, etc	300	606	906	. 16
Wines, liquors and beers	749	2,779	3,528	.61
Household goods and furniture	1, 184	434	1,618	.01
Cotton factory products	5,419	31, 542	36,961	6.44
MERCHANDISE-	5,7-7	5-7540	30,901	0.44
Merchandise	10,412	124, 738	1 1 1 1 1 2	

# FREIGHT TRAFFIC MOVEMENT-North Carolina.

Commodity.	Freight Originating on this Road.	Freight Received from Con- necting Roads and Other Carriers.	Tota Freight To	
MISCELLANEOUS-	Whole Tons.	Whole Tons.	Whole Tons.	Per Cent.
Other commodities not mentioned above	42,727	58, 234	100, 961	17.59
Total tonnage—North Carolina	7, 563	23, 487	31,050	5.41
Total tonnage—entire line	139, 792	434, 150	573,942	100,00

#### FREIGHT TRAFFIC MOVEMENT-Continued.

# Durham and Northern Railway Company.

### PROPERTY OPERATED.

Durham, N. C, to Henderson, N. C. (miles)------ 41.40

# CAPITAL STOCK

Number of shares authorized	5,000
Total par value authorized	\$500, 000. 00
Amount issued and outstanding	290, 100 <mark>.</mark> 00
Capital stock per mile	7,007.00

2 per cent dividend declared during year.

#### FUNDED DEBT.

First mortgage bonds-issued 1888-due 1928.	
Amount issued	\$150,000.00
Cash realized	145, 264. 52
Rate of interest 6 per cent, payable May aud November.	
Funded debt per mile	3, 623.00

1

# COST OF ROAD, EQUIPMENT AND PERMANENT IMPROVEMENTS.

	\$23, 227.91
Total cost construction	425, 096.63
Total cost construction, equipment, etc	448,324.54
Cost per mile	10, 829. 09

#### CURRENT ASSETS AND LIABILITIES.

ASSETS	
Due from agents	\$2,499.95
Due from solvent companies and individuals	51, 512.48
Total assets	54,012.43
LIABILITIES.	
Audited vouchers and accounts	1,684.66
Wages and salaries	2, 636.60
Net traffic balances due to other companies	5,034.31
Miscellaneous	3, 999- 37
Balance—cash assets	40,657.49
Total	54,012.43

### INCOME ACCOUNT-Entire Line.

Gross earnings from operation	\$110,488.03	
Less operating expenses	72,761.17	
Income from operation		\$37, 726.86
Miscellaneous income—less expenses	490.55	
Income from other sources		490.55
Total income		38, 217. 41
DEDUCTIONS FROM INCOME-		
Interest on funded debt accrued	9,000.00	
Interest on interest-bearing current liabilities accrued, not other- wise provided for	23. 16	
Taxes	1,859.37	
Other deductions, loss in fuel	83.72	
Total deductions from income		10,966.25
Net income		27, 251. 16
Surplus from operations of year ending June 30, 1900		27, 251. 16
Surplus on June 30, 1899 [from "General Balance Sheet" 1899 Re- port]		26, 274.82
Additions for year		366.05
Deductions for year		4, 743. 29
Surplus on June 30, 1900 [for entry on "General Balance Sheet"]		49, 148.74

Item.	Total Receipts.	Deductions, Account of Repayments, etc.	Actual Earnings.
PASSENGER-			
Passenger revenue	\$10, 806.40		
Less repayments—			
Tickets redeemed		\$13.55	
Excess fares refunded		6.75	
Total deductions		20.30	
Total passenger revenue			\$10,786.10
Mail			1,987.48
Express			763. 25
Extra baggage and storage			88.71
Other items			27.12
Total passenger earnings			13,652.66
FREIGHT-			
Freight revenue	95, 773. 40		
Less repayments—			
Overcharge to shippers	408.82		
Other repayments	1, 754. 19		
Total deductions		2, 163.01	
Total freight revenue			93, 610 <b>.</b> 39
Other items			217.37
Total freight earnings			93, 827. 76
Total passenger and freight earnings			107, 480. 42
OTHER EARNINGS FROM OPERATION-			
Switching charges			2, 322, 38
Telegraph companies			51.23
Rents not otherwise provided for			600,00
Other sources			34.00
Total other earnings			3,007.61
Total gross earnings from operation—entire line			110, 488. 03

# EARNINGS FROM OPERATION --- North Carolina.

# OPERATING EXPENSES.

Item.	Amount.
RECAPITULATION OF EXPENSES-	
Maintenance of way and structures	\$16, 395. 56
Maintenance of equipment	7, 596. 13
Conducting transportation	46, 151. 50
General expenses	2,617.98
Grand total	72,761.17
Percentage of operating expenses to earnings-entire line	65.80

# COMPARATIVE GENERAL BALANCE SHEET.

JUNE 30, 1899.	ASSETS.	YEAR I	ENDING JUNE 3	0, 1300.
Item.	ASSEIS.	Item.	Increase.	Decrease.
\$415, 750. 44	Cost of road	\$425, 096. 63	\$9, 346. 19	
26, 312. 56	Cost of equipment	23, 227.91		\$3, 084.65
44, 361. 31	Cash and current assets	54,012.43	9,651.12	
	OTHER ASSETS			States and
1, 3 <b>12.</b> 50	Materials and supplies	1,766.71	454.21	
487, 736. 81	Grand total	504, 103. 68	16, 366. 87	
	LIABILITIES.			
290, 100.00	Capital stock	290, 100.00		
1 50, 000.00	Funded debt	150,000.00		
21, 361. 99	Current liabilities	13, 354.94		8,007.05
	Accrued interest on funded debt not yet payable	1, 500. 00	1,500.00	
26, 274.82	Profit and loss	49, 148. 74	22, 873.92	
487, 736.81	Grand total	504, 103, 68	16,366.87	

# DURHAM AND NORTHERN RAILWAY COMPANY.

# TRAFFIC, AND MILEAGE STATISTICS-North Carolina.

PASSENGER TRAFFIC— Number of passengers carried earning revenue Number of passengers carried one mile Number of passengers carried one mile per mile of road Average distance carried (miles) Total passenger revenue	16,789 381,608	Dollars.	Cents	
Number of passengers carried one mile Number of passengers carried one mile per mile of road Average distance carried (miles)			Contro	Mills.
Number of passengers carried one mile per mile of road Average distance carried (miles)	381,608			
Average distance carried (miles)				
	119, 752			
Total passenger revenue	22,729			
		10, 786	10	
Average amount received from each passenger			64	245
Average receipts per passenger per mile			2	826
Total passenger earnings		13,652	66	
Passenger earnings per mile of road		3	29	774
Passenger earnings per train mile			24	070
FREIGHT TRAFFIC-				
Number of tons carried of freight earning revenue	1 18, 235			
Number of tons carried one mile				
Number of tons carried one mile per mile of road	113,421			
Average distance haul of one ton	39.71			
Total freight revenue	55.7-	93,610	39	
Average amount received for each ton of freight		55,010	79	181
Average receipts per ton per mile			01	993
Total freight earnings		93,827	76	99.
Freight earnings per mile of road		2, 266		10
Freight earnings per train mile		2,200	37	
Total Traffic—		1	10	054
Gross earnings from operation				
Gross earnings from operation per mile of road		110,488	03	
Gross earnings from operation per mile of road		2,668	79	299
		I	22	425
Operating expenses	•	72, 761	17	
Operating expenses per mile of road		1,757	51	618
Operating expenses per train mile			80	622
Income from operation		37,726	86	
Income from operation per mile of road		911	27	681
CAR MILEAGE, ETC-				
Mileage of passenger cars	97,052			
Average number of passenger cars in train	3		}	
Mileage of loaded freight cars—north or east Mileage of loaded freight cars—south or west	267, 127			

Item.	Column for Number Passengers, Tonnage, Car Mileage, Number of Cars, etc.	Columns for Revenue and Rates.			
CAR MILEAGE, ETCContinued.	South Mago	Dollars.	Cents	Mills.	
Mileage of empty freight cars—north or east	43,066				
Mileage of empty freight cars—south or west	122, 563				
Average number of freight cars in train	10.30				
Average number of loaded cars in train	7.30				
Average number of empty cars in train	3.00				
Average number of tons of freight in train	96.00				
Average number of tons of freight in each loaded car	13.20				
TRAIN MILEAGE-					
Mileage of passenger trains	5, 371				
Mileage of mixed trains	51,332				
Mileage of freight trains	33, 546				
Total train mileage	90, 249				

# TRAFFIC AND MILEAGE STATISTICS-Continued.

Commodity.	Freight Originating on this Road.	Freight Re- ceived from Connecting Roads and Other Carriers.	Total Fre Tonnag	
PRODUCTS OF AGRICULTURE-	Whole Tons.	Whole Tons.	Whole Tons.	Per Cent.
Grain	153	7,927	8,080	6.83
Flour	92	9, 149	9, 241	7.82
Hay	53	2,144	2,197	1.86
Tobacco	12,496	5, 337	17,833	15.08
Cotton	34	1,953	1,987	1.68
Fruit and vegetables	99	88	187	. 16
Sumac	3		3	
PRODUCTS OF ANIMALS-				
Live stock	40	127	167	. 14
Other packing-house products	81	1, 168	1,249	1.06
Poultry, game and fish		41	41	. 03
Wool		15	15	.01
Hides and leather	36	36	72	. 06
PRODUCTS OF MINES-				
Bituminous coal		37, 052	37,052	31.34
Stone, sand and other like articles	IO	188	198	. 17
PRODUCTS OF FOREST-				
Lumber	2,073	10,929	13,002	11.00
MANUFACTURES-	1			
Petroleum and other oils	17	301	318	. 27
Sugar	29	162	191	. 17
Naval stores		28	28	.02
Other castings and machinery	274	1, 172	1,446	1.22
Bar and sheet metal	48	328	376	. 32
Cement, brick and lime	94	1,099	1, 193	1.00
Agricultural implements	10	78	88	.07
Wagons, carriages, tools, etc	29	242	271	. 23
Wines, liquors and beers	43	329	372	.32
Household goods and furniture	106	105	211	. 18
Cotton factory products	1,411	501	1,912	1.62
Merchandise	1, 193	16, 177	17, 370	14.69
Miscellaneous: Other commodities not men-				
tioned above	584	2, 551	3, 135	2.65
Total tonnage–North Carolina	19,008	99, 227	118,235	100.00
Total tonnage—entire line	19,008	99, 227	118, 235	100.00

### FREIGHT TRAFFIC MANAGEMENT-North Carolina.

# Raleigh and Augusta Air-Line Railroad Company.

# PROPERTY OPERATED.

	TERMI	Miles of Line for	Miles of Line for		
NAME.	From-	To	Each Road Named.	Each Class of Roads Named.	
R. and A. A. L. R. R. Co	Raleigh, N. C	Hamlet, N. C	96.60		
R. and A. A. L. R. R. Co	Hamlet, N. C	Gibson, N.C	10, 13		
			106.73		
Pittsboro Railroad	Moncure, N.C	Pittsboro, N. C	11, 20		
Palmetto Railway	Hamlet, N. C	Cheraw, S. C	18, 20		
Total	,		136.13		

CAPITAL STOCK.

DESCRIPTION.	Number of Par Shares Value of				Total Amount Issued and	DIVIDENDS DE- CLARED DURING YEAR.			
DESCRIPTION.	Authorized.	Shares. Authorize		ed Outstand- ing.		Rate.	Amount		
Capital stock—Common	8, 736	\$100.00	\$873,600 \$87		\$873,600				
Total	8,736	100.00	873,6	00	873,600				
MANNER OF PAYMENT FOR CAPITAL STOCK.					fotal Number Shares Issued Id Outstanding	10	otal Cash Realized.		
Issued for cash-common					8, 73	;6	\$873,600.00		
Total					8,73	,6	873, 606. 00		

MORTGAGE BONDS	, MIS			OUS OBI		ND INCOME B	ONDS.	
	ATTON Aut		ount of		Amount	Cash Real- ized on		
CLASS OF BOND OR OBLIGATION.			Authorized Issue.		Amount Issued.	Outstanding.	Amount Issued.	
First mortgage	1886	1926	5 \$1,000,000		\$1,000,000.00	\$1,000,000.00	\$1,000,000.00	
Total			I,000,000.00		0 1,000,000.00	1,000,000.00	1,000,000.00	
		1			11	TEREST.		
CLASS OF BOND OR OB	LIGAT	ION.		Rate.	When Payable.	Amount Ac- crued During Year.	Amount Paid During Year.	
First mortgage				6	Jan. and July	\$60,000.00	\$60,000.00	
Total						60,000.00	60,000.00	

### FUNDED DEBT.

.

# FUNDED DEBT.

EQUIPMENT TRUST OBLIGATIONS .- A. GENERAL STATEMENT.

Series or Other Designation	Date of Issue.	Term.	Number of Payments.	Equipment Covered.
Series S. A. L. C. T. "A"	March 1,1893	10 years	10	<ul> <li>14 locomotives, 4 first-class passenget cars, 4 passenger and baggage cars,</li> <li>4 mail and express cars, 15 ca- booses, 35 stock, 25 box.</li> </ul>
Series S.A. L. C. T. "B"	April 1, 1895	10 years	10	12 passenger and freight locomotives.
Series S.A.L. C.T."C"	April 1,1896	10 years	IO	12 locomotives, 175 box, 100 flats.
Series S. A. L. C. T. "D"	Nov'r 1,1897	20 years	20	5 freight locomotives, 2 switch loco- motives, 350 box, 150 flats.

#### FUNDED DEBT-Continued.

B. STATEMENT OF AMOUNT.

	DEFERRED PAYMENTS- PRINCIPAL.			DEFERRED PAYMENTS- INTEREST.			
SERIES OR OTHER DESIGNATION.	Original Amount.	Amount Out- standing.	Original Amount.	Amount Accrued During Year.	Amount Paid During Year.	Rate.	
One half Series S.A.L.C.T. "A"	\$125,000.00	\$37, 500.00	\$6, 250.00	\$2, 291.67	\$2, 500.00	5	
One-third Series S. A. L. C. T. "B"	36,666.66	18, 333. 34	1,833,33	1,054.17	1, 100.00	5	
One-third Series S. A. L. C. T. "C"	83, 333. 33	50,000.00	4,166,66	2, 81 <b>2.</b> 49	2,916.66	5	
One-third Series S.A.L.C.T. "D"	100,000.00	90,000.00	5, 000, 00	4, 5 <sup>8</sup> 3. 33	4,625.00	5	
Total	344, 999. 99	195, 833. 34	17, 249.99	10, 741.65	11,141.66		

#### RECAPITULATION OF FUNDED DEBT.

			INTEREST.		
CLASS OF DEBT.	Amount Issued.	Amount Outstanding.	Amount Ac- crued During Year.	Amount Paid During Year.	
Mortgage bonds	\$1,000,000.00	\$1,000,000.00	\$60,000.00	\$60,000.00	
Equipment trust obligations	1,344,999.00	1, 195, 833. 34	10,741.66	11, 141.66	

#### CURRENT ASSETS AND LIABILITIES.

ASSETS.	
Due from agents	\$4,869.78
Due from solvent companies and individuals	173, 811.83
Net traffic balances due from other companies	5,258.03
Total—cash and current assets	183, 939. 64
Balance—current liabilities	315,406.73
Total	499, 346. 37
LIABILITIES.	
Audited vouchers and accounts	451, 440. 33
Wages and salaries	16, 042. 27
Net traffic balances due to other companies	1,863.77
Matured interest	30,000.00
Total current liabilities	499,346.37

Materials and supplies on hand, \$98, 423.39.

REC.	APITI	JLATI	ON.
------	-------	-------	-----

#### A. FOR MILEAGE OWNED.

	Total	Apportion- ment to	AMOUNT PER MILE OF LINE.		
ACCOUNT.	Amount Out standing.	Railroads.	Miles.	Amount.	
Capital stock	\$873,600.00	\$873, 600. 00	106. 73	\$8, 185.00	
Bonds	1,000,000.00	1,000,000.00	106.73	9, 369. 00	
Equipment trust obligations	195,83 .34	195, 833. 34	106. 73	1,835.00	
Total	2,069,433.34	2,069,433.34	106.73	19, 389.00	

#### B. FOR MILEAGE OPERATED.

NAME OF ROAD.	.D. Capital Stock Funded Debt. Total.		AMOUNT PER MILE OF LINE.		
			Miles.	Amount.	
R. and A. A. L. R. R.	\$873, 600.00	\$1,000,000.00	\$1,873,600.00	135. 13	\$13, 763. 00
Grand total	873,600.00	1,000,000.00	1,873,600.00	136.13	13,763.00

#### COST OF ROAD, EQUIPMENT, AND PERMANENT IMPROVEMENTS.

i

Item.	Expenditures During Year, Not Included in Operating Ex- penses,Charged to Construction or Equipment.	Total Cost to June 30, 1899.	Total Cost to June 30, 1900.	Cost Per Mile.
Total equipment	*\$31,704.65	\$51,536.09	\$19,831.44	\$145.67
Total construction	22,858.21	1,939,520.02	1,962,378.23	14, 415. 47
Total cost construction, equip- ment, etc., North Carolina	8,846.44	1,991,056.11	1, 982, 209. 67	14, 561. 14

\* Depreciation.

#### INCOME ACCOUNT.

Gross earnings from operation	\$584,902.13	
Less operating expenses	384, 851.81	
Income from operation		\$200, 050.32
Miscellaneous income—less expenses	1,810.35	
Income from other sources		1,810.35
Total income		201, 860. 67
DEDUCTIONS FROM INCOME-		
Interest on funded debt accrued	60,000.00	
Interest on interest-bearing current liabilities accrued, not other- wise provided for	166.44	
Interest on C. T. bonds	10, 741. 66	
Taxes	13, 012, 05	
Principal paid on C, T	17,250.00	
Other deductions	665.55	
Total deductions from income		101,835.70
Net income		100, 024. 97
Surplus from operations of year ending June 30, 1900		100,024.97
Deficit on June 30, 1899 [from "General Balance Sheet," 1899 Re- port]	0.000 10.0	51, 306.47
Additions for year		3,909.86
Deductions for year	11	35, 490. 91
Surplus on June 30, 1900 [for entry on "General Balance Sheet"]		17, 137.45

•

.

.

Item.	Total Receipts.	Deductions, Account of Repayments, etc.	Actual Earnings.
PASSENGER-			
Passenger revenue	\$108,951.77		
Less repayments—			
Tickets redeemed		\$285.34	
Excess fares refunded		324.64	
Total deductions		609.98	
Total passenger revenue			\$108, 341. 79
Mail			15, 875. 24
Express			7,845.35
Extra baggage and storage			479.26
Other items			168.36
Total passenger earnings			132,710,00
FREIGHT-			
Preight revenue	457, 510. 73		
Less repayments —			
Overcharge to shippers		3, 288.94	
Other repayments		11,637.14	
Total deductions		14,926.08	
Total freight revenue			442, 584.65
Other items - storage			88.20
Total freight earnings			442,672.85
Total passenger and freight earnings			575, 382.85
OTHER EARNINGS FROM OPERATION-	7.		
Hire of equipment—balance	6,958,40		
Telegraph companies	1,891.05		
Rents not otherwise provided for			
Other sources-demurrage	446.50		
Account insurance	. 33		
Total other earnings			9, 519. 28
Total gross earnings from operation—en- tire line			584,902.13

.

# EARNINGS FROM OPERATION-North Carolina.

### N. C. CORPORATION COMMISSION.

#### MISCELLANEOUS INCOME.

Item.	Gross Income.	Net Miscellaneous Income.
Outside rents Interest received	\$1,440.00 370.35	
Tota1		\$1,810.35

#### OPERATING EXPENSES.

Maintenance of way and structures	\$83,803.54
Maintenance of equipment	61, 189.85
Conducting transportation	219, 341.78.
General expenses	20, 514. 64
Grand total	384, 851. 81
Percentage of operating expenses to earnings-entire line	66

JUNE 30, 1899.		YEAR I	ENDING JUNE	30, 1900.
Item.	ASSETS.	Item.	Increase.	Decrease.
\$1,939,520.02	Cost of road	\$1,962,378.23	\$22,858.21	
51, 536.09	Cost of equipment	19,831.44		\$31, 704.6
31,454.24	Other Permanent investments	31,454.24		
71,032.45	Cash and current assets	183, 939. 64	112,907.19	
	OTHER ASSETS-			
78,973.07	Equipment trusts	292, 119. 39	213, 146. 32	
29, 458, 58	Materials and supplies	98, 423. 39	68,964 81	
51, 306. 47	Profit and loss			51, 306. 47
2, 253, 280.92	Grand total	2, 588, 146. 33	334, 865. 41	
	LIABILITIES.			
873,600.00	Capital stock	873, 600.00		
1,000,000.00	Funded debt	1, 195, 833-34	195, 833. 34	
379,680.00	Current liabilities	499, 346. 37	119,665.45	
	Accrued interest on funded debt not yet payable	2,229.17	2, 229. 17	
	Profit and loss	17, 137.45	17, 137. 45	
2,253,280.92	Grand total	2,588,146.33	334, 865. 11	

#### COMPARATIVE GENERAL BALANCE SHEET.

Item.	Column for Number Passengers, Tonnage Car Mileage, Number of Cars, etc	Columns for Revenue and Rates.		
PASSENGER TRAFFIC—		Dollars.	Cents	Mills.
Number of passengers carried earning revenue	131,931			
Number of passengers carried one mile	5,344,843			
Number of passengers carried one mile per mile of road	392,628			
Average distance carried	40.512			
Total passenger revenue		108, 341	79	
Average amount received from each passenger			82	120
Average receipts per passenger per mile			02	027
Total passenger earnings		132, 710	00	
Passenger earnings per mile of road		9	74	876
Passenger earnings per train mile			72	267
FREIGHT TRAFFIC-			10.1	
Number of tons carried of freight earning revenue	663, 306			
Number of tons carried one mile	55, 279, 816			
Number of tons carried one mile per mile of road				
Average distance haul of one ton	83.34			
Total freight 1 evenue		442, 584	65	
Average amount received for each ton of freight			66	. 724
Average receipts per ton per mile			00	806
Total freight earnings	-	442,672	85	
Freight earnings per mile of road		3, 251	83	905
Freight earnings per train mile		I	61	756
TOTAL TRAFFIC-				10-
Gross earnings from operation		655, 158	27	
Gross earnings from operation per mile of road		4,812	73	998
Gross earnings from operation per train mile		1,	53	886
Operating expenses		455,665	89	
Operating expenses per mile of road		3, 347	28	487
Operating expenses per train mile		3, 347	07	028
Income from operation		199, 492	38	025
Income from operation per mile of road		1,465	45	511
CAR MILEAGE, ETC		1,405	43	511
Mileage of passenger cars	947,666			
Average number of passenger (ars in train	5			
221				

#### TRAFFIC AND MILEAGE STATISTICS-North Carolina.

# N. C. CORPORATION COMMISSION

Item.	Colnmn for Number Passengers, Tonnage, Car Mileage, Number of Cars. etc.	Columns for Revenue and Rates.		
CAR MILEAGE, ETCContinued.	and the second	Dollars. Cents	Mills.	
Mileage of loaded freight car - north or east	2,412,738			
Mileage of loaded freight cars—south or west	1,887,823			
Mileage of empty freight cars—north or east	265, 765			
Mileage of empty freight cars-south or west	861,974			
Average number of freight cars in train	24.7			
Average number of loaded cars in train	18.3			
Average number of empty cars in train	6.5			
Average number of tons of freight in train	277			
Average number of tons of freight in each loaded car	13.5			
TRAIN MILEAGE-		- 12 (344)	maria	
Mileage of passenger trains	152,074			
Mileage of mixed trains	30, 540			
Mileage of freight trains	243, 127			
Total train mileage	425, 741			

Commodity	Freight Originating	Freight Re- ceived from Connecting	Tota	
Salatare Germania	on this Road.	Roads and Other Carriers.	Freight To	
PRODUCTS OF AGRICULTURE-	Whole Tons.	Whole Tons.	Whole Tons	Per Cent
Grain	421	20, 428	20,819	3. 14
Flour	174	14,573	14,747	2.22
Нау	. 119	4,939	5,058	.76
Tobacco	80	3,626	3,706	.56
Cotton	- 3, 337	21,137	24,474	3.69
Fruit and vegetables	607	9, 201	9,808	1.48
PRODUCTS OF ANIMALS-				
Live stock	237	1,153	1,390	. 21
Other packing-house products	. 122	6,966	7,088	1.07
Poultry, game and fish	26	120	146	.02
Wool	- 4	210	214	. 03
Hides and leather	. 60	655	715	.1
PRODUCTS OF MINES-				2
Bituminous coal	· · · · · · · · · · · · · · · · · · ·	29, 310	29, 310	4.4
Ores		31	31	
Stone, sand and other like articles	224	4, 768	4,992	- 7:
PRODUCTS OF FOREST-				3
Lumber	50, 694	159,978	210,672	31.70
MANUFACTURES -				
Petroleum and other oils		11,692	11,803	1.78
Sugar	- 154	2, 370	2,524	• 38
Naval stores	2,956	4,459	7,415	I. I:
Iron, pig and bloom		29,716	29,716	4.48
Iron and steel rails		1, 259	1,259	. 19
Other castings and machinery	- 553	6, 522	7,075	1.0
Bar and sheet metal	- 7	1,096	1, 103	. 1
Cement, brick and lime	3,971	2,930	6, 901	I.04
Agricultural implements	20	265	285	.04
Wagons, carriages, tools, etc	46	554	600	
Wines, liquors and beers	- 113	1,394	1,507	. 23
Household goods and turniture	219	1,047	1, 266	. 19
Cotton factory products	- 575	39, 492	40,067	6.02
Merchandise	- 7,950	143,868	151,818	22.89
Miscellaneous: Other commodities not mentioned		60.500	66 pt-	
above	- 3, 172	63, 595	66,767	10.07
Total tonnage-North Carolina	75.952	587, 354	663.306	100.00

0

# FREIGHT TRAFFIC MOVEMENT-North Carolina.

# Raleigh and Gaston Railroad Company.

### DIRECTORS.

Names of Directors.	Post-office Address.	Date of Expiration of Term
E St. John	Portsmouth, Va	) (mme)
J. W. Middendrof	Baltimore, Md	
W. H. Blackford	Baltimore, Md	PROPERTY AND ADDRESS
W. A. Marburg	New York	November 10, 1900.
W. W. Fuller	New York	Lower Destroy shoes
W. C. Stronach	Raleigh, N.C	]

#### OFFICERS.

Title	Name.	Location of Office.
President	J. S. Williams	Richmond, Va.
First Vice-President	E. St. John	Portsmouth, Va.
Secretary	J. M. Sherwood	Portsmouth, Va
Treasurer	J. H. Sharp	Portsmouth, Va.
Attorney, or General Counsel	L. R. Watts	Portsmouth, Va.
Comptroller	W. W. Chamberlaine	Portsmouth, Va.
Auditor-General	J. B. Martin	Portsmouth, Va.
Auditor - Distribution	J. A. Walton	Portsmouth, Va
Auditor - Receipts	J, M. Sherwood	Portsmouth, Va
General Manager	E.St.John	Portsmouth, Va.
Chief Engineer	W. W. Gwathney, Jr	Portsmouth, Va
General Superintendent	V. D. McBee	Portsmouth, Va.
Division Superintendent	T. W. Whisnapt	Portsmouth, Va.
Superintendent of Telegraph	W. F. Williams	Portsmouth, Va.
Traffic Manager	H. W B. Glover	Portsmouth, Va.
General Freight Agent	C. R. Capps	Portsmouth, Va.
Assistant General Freight Agent	R. I. Cheatham	Atlanta, Ga.
General Passenger Agent	L.S. Allen	Portsmouth, Va.

#### RALEIGH AND GASTON RAILROAD COMPANY.

#### PROPERTY OPERATED.

	TERM	Miles of Line for Each	
NAME.	From—	From- To-	
I.A. Raleigh and Gaston R.R.Co	Raleigh	Weldon	96.20
B. Roanoke Rapids Branch	Reanoke Junction	Koanoke Rapids	2.54
4. Louisburg Railroad	Franklinton	Louisburg	10,00
Total			108.74

# CAPITAL STOCK.

Description.	Number of Shares Authorized	Par Value of Shares.	Total Par Value Authorized.	Total Amount Issued and Outstanding
Capital stock-common	15,000	\$100.00	\$1,500,000.00	\$1,500,000.00
Total	15,000	100.00	1,500,000.00	1,500,000.00
Manner of Payment for	Total Number Shares Issued and Outstanding.	Total Cash Realized.		
Issued for reorganization-common	15,000	\$1,500,000.00		
Total	15,000	1,500,000.00		

#### FUNDED DEBT.

#### MORTGAGE BONDS, MISCELLANEOUS OBLIGATIONS AND INCOME BONDS.

Class of Bond or Obligation.	Date of Issue	When Bue.	Amount of Authorized Issue.	Amount Issued.	Amount Outstanding.	Cash Realized on Amount Issued.
First mortgage	1897	1947	\$1,500,000.00	\$1,200,000.00	\$1,200,000.00	\$1, 150, 980.00
First con.mortgag e	1900	1950	5,000,000.00			
Total			6, 500, 000. 00	1, 200, 000. 00	1, 200, 000, 00	1,150,980.00

Terterres.	INTEREST.						
CLASS OF BOND OR OBLIGATION.	Rate.	When Payable	Amount Accrued During Year.	Amount Paıd During Year.			
First mortgage	5	Jan. and July	\$75,000.00	\$75,000.00			
First con. mortgage	5	Jan. and July.					
Total			75,000.00	75,000.00			

#### N. C CORPORATION COMMISSION.

Series or Other Designation.	Date of Issue.	Term, Years.	No. of Pay- ments.	Equipment Covered.
S. A. L. equipment—Series A	Jan. 1, 1890	10	io	11 locomotives, 1 superintendent car, 3 M. B. & Exp , 15 cabooses. 4 second- class passenger, 4 first class passen- ger, 200 box.
S. A. L. equipment—Series B	Jan. 1, 1891	10	10	4 locomotives, 4 freight locomotives, 4 passenger locomotives, 3 passenger cars, 5 first-class passenger, 200 box, 25 coal.
S. A. L. C. TSeries B	April 1, 1895	10		12 passenger and freight locomotives.
S. A. L. C. T.—Series C	April 1, 1896	IO	10	12 locomotives, 175 box, 100 flats.
S. A. L. C. T.—Series D	Nov. 1, 1897	20	20	5 freight locomotives, 2 shifting loco- motives, 350 box, 150 flats.

#### FUNDED DEBT-Continued.

EQUIPMENT TRUST OBLIGATIONS .- A. GENERAL STATEMENT.

B. STATEMNNT OF AMOUNT.

.

	DEFERRED I PRINC		DEFERRED PAYMENTS-INTEREST.				
SERIES OR OTHER DESIGNATION.	Original Amount.			Amount Ac- crued Dur- ing Year.	Amount Paid During Year	Rate.	
1/2 Series A. S.A. L. Eq	\$125,000.00		\$6, 250.00	{\$1,770.84 }	\$625.00	5	
½ Series B.S.A.L.Eq	125,000.00	\$12,500.00	6, 250. 00	<b>11</b> , 770. 04	1, 250.00	5	
1/3 S.A.L.C.T.B	36,666.66	18,333.33	1,833.33	1,054.16	1, 100.00	5	
1/3 S. A. L. C. T. C.	83, 333. 33	50,000.00	4, 166.66	2,812.50	2,916.66	5	
1/3 S.A. L. C. T. D	100,000.00	90,000.00	5,000.00	4, 583. 33	4,625.01	5	
Total	469,999.99	170, 833. 33	23,499.99	10, 220. 83	10, 516 66		

#### RECAPITULATION OF FUNDED DEBT.

The second second second			INTE	REST.
CLASS OF DEBT.	Amount Issued.	Amount Outstanding.	Amount Ac- crued Dur- ing Year.	Amount Paid Dur- ing Year.
Mortgage bonds	\$1,200,000.00	\$1,200,000.00	\$60,000.00	\$60,000.00
Equipment trust obligations	469,999.99	170, 833. 33	10, 220. 83	10, 516.66
Total	1,669,999.99	1, 370, 833. 33	70,220.83	70, 516.66

# CURRENT ASSETS AND LIABILITIES.

ASSETS.	
Cash	\$100,000.00
Bills receivable	34, 891. 30
Due from solvent companies and individuals	1,889,719.15
Net traffic balances due from other companies	66,910.32
Other cash assets (excluding materials and supplies) *	3,068.74
Total-cash and current assets	2,094,589.51
LIABILITIES.	h
Loans and bills payable	100,000.00
Audited vouchers and accounts	1,637,412.99
Wages and salaries	51,114.78
Matured interest coupons unpaid (including coupons due July 1)	30, 000. 00
Total- current licbilities	1,818,527.77
Balance-cash assets	276,061.74
Total	2,094,589.51

\* Materials and supplies on hand, \$287, 234. 70.

#### RECAPITULATION.

١.

#### A. MILEAGE OWNED.

ACCOUNT.	Total Amount	Apportion- ment 10	AMOUNT PER N	AILE OF LINE.
ACCOUNT.	Outstanding.	Railroads.	Miles.	Amount.
Capital Stock	\$1,500,000.00	\$1,500,000.00	98.74	\$15, 191.00
Bonds	I, 200, 000. 00	1,200,000.00	98.74	12, 153.00
Equipment trust obligations	170, 833. 33	170, 833. 33	98.74	1,730.00
Total	2,870,833.33	2,870,833.33	98.74	29, 074. 00

#### B. FOR MILEAGE OPERATED.

NAME OF ROAD	Capital Stock,	Funded Debt.	Total.		PER MILE LINE.
n en des	Stock.	Debi.		Miles	Amount,
Raleigh and Gaston	\$1,500,000.00	\$1, 200, 000. 00	\$2,700,000.00	108.74	\$24,830.00

Item.	Expenditures During Year, Not Included in Operating Expenses, Charged to Construction or Equipment.	Total Cost to June 30, 1899.	Total Cost to June 30, 1900.	Cost Per Mile.
CONSTRUCTION-				instruction of the
Track-laying, surfacing and sidings	\$5, 264.01			
Telegraph lines	1, 379. 31			
Fuel stations	178.89			
Total construction	6,822.21	\$1,575,840.99	\$1,582,663.20	
EQUIPMENT-				
Equipment inc. as per inventory	202, 726.82			
Total equipment	202,726.82	94, 388.09	297, 114.91	\$3,009.06
Total construction	6, 822. 21	1, 575, 840.99	1,582,663.20	16, 028. 59
Grand total cost construction, equipment, etc	209, 549. 03	1,670,229.08	1,879,778.11	19, 037. 65

# COST OF ROAD, EQUIPMENT, AND PERMANENT IMPROVEMENTS.

# INCOME ACCOUNT.

Less operating expenses       435, 013, 12         Income from operation       \$391, 468, 30         Miscellaneous income—less expenses       101, 764, 77         Income from other sources       101, 764, 77         Total income       493, 233, 07         DEDUCTIONS FROM INCOME—       60, 000, 00         Interest on funded debt       60, 000, 00         Interest on interest-bearing current liabilities       16, 157, 56         Interest on C. T. bonds       102, 220, 83         Rents paid for lease of road       186, 294, 57         Taxes       23, 771, 69         Loss on fuel       1, 146, 60         Premium on C. T. bonds       23, 500, 00         Total deductions from income       321, 091, 25         Net income       172, 141, 82         Surplus from operations of year ending June 30, 1900       172, 141, 82         Surplus on June 39, 1899 [from ' General Balance Sheet,'' 1899 Re       1, 141, 350, 30		1	
Income from operation       \$391, 468, 30         Miscellaneous income—less expenses       101, 764, 77         Income from other sources       101, 764, 77         Total income       493, 233, 07         DEDUCTIONS FROM INCOME—       60, 000, 00         Interest on funded debt       60, 000, 00         Interest on interest-bearing current liabilities       16, 157, 56         Interest on C. T. bonds       10, 220, 83         Rents paid for lease of road       186, 294, 57         Taxes       23, 771, 69         Loss on fuel       1, 146, 60         Premium on C. T. bonds       23, 500, 00         Total deductions from income       321, 091, 25         Net income       172, 141, 82         Surplus from operations of year ending June 30, 1900       172, 141, 820, 30         Surplus on June 39, 1899 [from ' General Balance Sheet,'' 1899 Report]       1, 141, 350, 30	Gross earnings from operation	\$826, 481. 42	
Miscellaneous income—less expenses       101, 764.77         Income from other sources       101, 764.77         Total income       493, 233.07         DEDUCTIONS FROM INCOME—       60, 000.00         Interest on funded debt       60, 000.00         Interest on interest-bearing current liabilities       16, 157.56         Interest on C. T. bonds       10, 220.83         Rents paid for lease of road       186,294.57         Taxes       23,771.69         Loss on fuel       1, 146.60         Premium on C. T. bonds       23,500.00         Total deductions from income       321,091.25         Net income       172, 141.82         Surplus from operations of year ending June 30, 1900       172, 141.82         Surplus on June 39, 1899 [from ' General Balance Sheet,'' 1899 Report]       1, 141, 350. 30	Less operating expenses	435,013.12	
Income from other sources       101,764.77         Total income       493,233.07         DEDUCTIONS FROM INCOME       60,000.00         Interest on funded debt       60,000.00         Interest on interest-bearing current liabilities       16,157.56         Interest on C. T. bonds       10,220.83         Rents paid for lease of road       186,294.57         Taxes       23,771.69         Loss on fuel       1,146.60         Premium on C. T. bonds       23,500.00         Total deductions from income       321,091.35         Net income       172,141.82         Surplus from operations of year ending June 30,1900       172,141.82         Surplus on June 39, 1899 [from ' General Balance Sheet," 1899 Report]       1,141,350.30	Income from operation		\$391, 468. 30
Total income	Miscellaneous income—less expenses	101, 764. 77	
DEDUCTIONS FROM INCOME—       60,000.00         Interest on funded debt	Income from other sources		101,764.77
Interest on funded debt       60,000.00         Interest on interest-bearing current liabilities       16,157.56         Interest on C. T. bonds       10, 220.83         Rents paid for lease of road       186,294.57         Taxes       23,771.69         Loss on fuel       1, 146.60         Premium on C. T. bonds       23,500.00         Total deductions from income       321,091.25         Net income       172,141.82         Surplus from operations of year ending June 30, 1900       172,141.82         Surplus on June 39, 1899 [from ' General Balance Sheet," 1899 Report]       1, 141, 350.30	Total income		493,233.07
Interest on interest-bearing current liabilities       16, 157.56         Interest on C. T. bonds       10, 220.83         Rents paid for lease of road       186, 294.57         Taxes       23, 771.69         Loss on fuel       1, 146.60         Premium on C. T. bonds       23, 500.00         Total deductions from income       321, 091.25         Net income       172, 141.82         Surplus from operations of year ending June 30, 1900       172, 141.82         Surplus on June 39, 1899 [from ' General Balance Sheet,'' 1899 Report]       1, 141, 350.30	DEDUCTIONS FROM INCOME-		
Interest on C. T. bonds	Interest on funded debt	60,000.00 -	
Rents paid for lease of road       186,294.57         Taxes       23,771.69         Loss on fuel       1,146.60         Premium on C. T. bonds       23,500.00         Total deductions from income       23,500.00         Surplus from operations of year ending June 30,1900       172,141.82         Surplus on June 39, 1899 [from ' General Balance Sheet,'' 1899 Report]       1,141,350.30	Interest on interest-bearing current liabilities	16, 157.56	
Taxes       23, 771.69         Loss on fuel       1, 146.60         Premium on C. T. bonds       23, 500.00         Total deductions from income       23, 500.00         Net income       321, 091.35         Surplus from operations of year ending June 30, 1900       172, 141.82         Surplus on June 39, 1899 [from ' General Balance Sheet," 1899 Report]       1, 141, 350.30	Interest on C. T. bonds	10, 220. 83 -	
Loss on fuel	Rents paid for lease of road	186,294.57	
Premium on C. T. bonds	Taxes	23,771.69 -	
Total deductions from income	Loss on fuel	1, 146.60	<u></u>
Net income         172, 141.82           Surplus from operations of year ending June 30, 1900         172, 141.82           Surplus on June 39, 1899 [from ' General Balance Sheet,'' 1899 Report]         1, 141, 350. 30	Premium on C. T. bonds	23, 500, 00 -	10000000
Surplus from operations of year ending June 30, 1900         172, 141.82           Surplus on June 39, 1899 [from ' General Balance Sheet,'' 1899 Report]         1, 141, 350.30	Total deductions from income		321,091.25
Surplus on June 39, 1899 [from ' General Balance Sheet,'' 1899 Re port] I, 141, 350. 30	Net income		172, 141.82
port] I, 141, 350. 30	Surplus from operations of year ending June 30, 1900		172, 141.82
	Surplus on June 39, 1899 [from ' General Balance Sheet," 1899 Report]		1, 141, 350. 30
Additions for year 214, 012, 15	Additions for year		214,012.15
Deductions for year	Deductions for year		51, 566. 15
Surplus on June 30, 1900 [for entry on "General Balance Sheet"] I, 475, 938, 12	Surplus on June 30, 1900 [for entry on "General Balance Sheet"]		1, 475, 938. 12

Item.	Total Receipts.	Deductions, Account of Repayments, etc.	Actual Earnings.
PASSENGER-	(		
Passenger revenue	\$148,645.03		
Less repayments -			
Tickets redeemed	699.60		
Excess fares refunded	431.18		
Total deductions		\$1,130.78	
Total passenger revenue			\$147, 514. 25
Mail			15,556.36
Express			10, 625. 77
Extra baggage and storage			1,457.55
Other items			282.48
Total passenger earnings			175,436.41
FREIGHT-			
Freight revenue	577, 731.40		
Less repayments -	the second second	and a second of	
Overcharge to shippers		3, 114.87	
Other repayments		25,939.06	
Total deductions		29,053.93	
Total freight revenue			548, 677. 47
Other items			596. 50
Total freight earnings			549, 273.97
Total passenger and freight earnings			724, 710. 38
OTHER EARNINGS FROM OPERATION-	Sugar manager	a most ment of	inter service
Car niileage-balance			30,971.61
Hire of equipment-balance			63, 181, 20
Telegraph companies			1,417.47
Rents not otherwise provided for	1.2 2 1 0		5, 573.43
Other sources			3.33
Demurrage			624.00
Total other earnings			101, 771.04
Total gross earnings from operation—entire line			826,481.42

# EARNINGS FROM OPERATION-State of North Carolina.

### N. C. CORPORATION COMMISSION.

STOCKS	OWNED.
--------	--------

Name.	Total Par Value.	Valuation.
Carolina Southern Railway		\$3,000.00
Subscription to C. A. and C. Railway	\$15,000.00	15,000.00
Southern investment account	1, 500.00	1,500.00
Georgia, Carolina and Northern-common	1,074,000.00	591, 510.00
Georgia, Carolina and Northern-preferred	500,000.00	350,000.00
Raleigh and Augusta Air-Line Railroad Company	820, 900.00	163, 604. 50
Durham and Northern Railroad Company	150,000.00	150,000.00
Seaboard Air Line Belt Railroad	49, 100.00	49, 380.00
Carolina Central Railroad-preferred	246,000.00	80, 418. 70
Carolina Central Railroad-common	964,000.00	67,353.00
Raleigh and Gaston Railroad Company	50,000.00	10,000.00
Total		1, 481; 766.20

#### BONDS OWNED.

	Name.	Total Par Value.	Valuation.
In Treasury-	The second s	. Salar all souther	a despired
Raleigh and Gas	ton 1st construction mortgage bonds	\$5,000,000.00	\$5,000,000.00

# MISCELLANEOUS INCOME.

Item.	Gross Income.
Outside rents	\$2,375.00
Interest received	11,844.81
One-half receipts from leases Georgia, Carolina and Northern	87, 544. 96
Total	101, 764. 77

#### OPERATING EXPENSES.

RECAPITULATION OF EXPENSES-	
Maintenance of way and structures	\$56, 287. 28
Maintenance of equipment	144, 393. 74
Conducting transportation	203, 778. 36
General expenses	30, 353. 74
Grand total	435, 013. 12
Percentage of operating expenses to earnings—entire line	52.60

#### RENTALS PAID

#### A. RENTS PAID FOR LEASE OF ROAD.

Name of Road.	Cash,
G. C and N Railway Company	\$186, 294.57

#### B RENTS PAID FOR LEASE OF TRACKS, YARDS AND TERMINALS.

Designation of Property.	Situation of Property Leased	Name of Company Owning Property Leased.	Item.
TERMINALS-	Raleigh	N.C. R. R. Co	\$454.76
Total rents-B			454.76

#### COMPARATIVE GENERAL BALANCE SHEET.

JUNE 30, 1899.		YEAR ENDING JUNE 30, 1900.		0, 1900.
Item	ASSETS.	Item.	Increase	Decrease.
\$1,575,840.99	Cost of road	\$1, 582, 663. 20	\$6, 822.21	
94, 388. 09	Cost of equipment	297, 114.91	202, 726.82	
10,000.00	Stocks owned	1,481,7660	1, 471, 766. 20	
	Bonds owned	5,000,000 00	5,000,000.00	
78, 398. 17	Other permanent investments	66,165.05		\$12,233.12
2, 106, 094. 67	Cash and current assets	2,094,58,.51		11, 505. 16
	OTHER ASSETS.	ba ann am an an air	•	
166, 869.95	Equipment trusts	357, 421. 90	190, 551. 95	
75, 868. 13	Materials and supplies	287, 234. 70	211, 366. 57	
4, 107, 460. 00	Grand total	11, 166, 955.47	7,059,495.47	
	LIABILITIES.		Content States and	
1,500,000.00	Capital stock	1, 500, 000. 00		
1,200,000.00	Funded debt	6, 370, 833. 33	5, 170, 833. 33	
266, 109. 70	Current liabilities	1, 818, 527. 77	1, 552. 418.07	
	Accrued interest on funded debt not yet payable	1,656.25	1,656.25	
1,141,350.30	Profit and loss	1, 475, 938. 12	334, 587. 82	
4, 107, 460.00	Grand total	11, 166, 955. 47	7, 059, 495. 47	

Item.	Column for Number Passengers, Tonnage, Car Mileage, Number of Cars, etc.	Columns for Revenue and Rates.		
Passenger Traffic—	in the second	Dollars.	Cents	Mills
Number of passengers carried earning revenue	158,825			
Number of passengers carried one mile	6, 753, 184			
Number of passengers carried one mile per mile of road	621,040			
Average distance carried	42,520			
Total passenger revenue		147,514	25	
Average amount received from each passenger			92	878
Average receipts per passenger per mile		· · · · · · · · · · · · · · · · · · ·	2	18
Total passenger earnings		175,436	41	
Passenger earnings per mile of road		16	13	357
Passenger earnings per train mile	1. 1. 1. 1. 1. 1. 1. 1. 1. 1. 1. 1. 1. 1	10	96	776
FREIGHT TRAFFIC-			90	110
Number of tons carried of freight earning revenue				
Number of tons carried one mile	T. S. S. S. S. S. S.			
Number of tons carried one mile per mile of road				
Average distance haul of one ton				
Total freight revenue		548,677	47	
Average amount received for each ton of freight			76	563
Average receipts per ton per mile			00	710
Total freight earnings		549, 273	97	
Freight earnings per mile of road		5,051	25	961
Freight earnings per train mile		2	41	995
TOTAL TRAFFIC-	no i introint			
Gross earnings from operation		839,007	75	
Gross earnings from operation per mile of road		7, 715	74	167
Gross earnings from operation per train mile		2	22	733
Operating expenses		447, 541	45	
Operating expenses per mile of road		4, 115	70	213
Operating expenses per train mile		I	18	809
Income from operation		391,468	30	
Income from operation per mile of road		3,600	03	954
CAR MILEAGE, ETC-				-
Mileage of passenger cars	. 907, 266			
Average number of passenger cars in train	5			
Mileage of loaded freight cars - north or east	the lower wards		6. M. C.	
Mileage of loaded freight cars—south or west	Intel Inc			90.8

TRAFFIC AND MILEAGE STATISTICS-State of North Carolina.

Item.	Column for Number Passengers, Tonnage.Car Mileage Number of Cars, etc	and Rates.			
CAR MILEAGE, ETCContinued.		Dollars	Cents	Mills.	
Mileage of empty freight cars - north or east	211,551				
Mileage of empty freight cars—south or west	803, 784				
Average number of freight cars in train	28.05				
Average number of loaded cars in train	22.07				
Average number of empty cars in train	5.08				
Average number of tons of freight in train	325.00				
Average number of tons of freight in each loaded car	13.09				
TRAIN MILEAGE-					
Mileage of passenger trains	149,711				
Mileage of mixed trains	12,560				
Mileage of freight trains	214,417				
Total train mileage	376,688				

#### TRAFFIC AND MILEAGE STATISTICS-Continued.

#### FREIGHT TRAFFIC MOVEMENT.

Commodity.		Freight Originating on this Road.	Freight Received from Connect- ing Roads and other Carriers.	Total Freight	Tonnage.
PR	ODUCTS OF AGRICULTURE-	Whole Tons.	Whole Tons.	Whole Tons.	Per Cent.
	Grain	770	20, 475	21,:45	2.96
	Flour	187	18, 563	18,750	2.62
	Hay	112	4, 127	4, 239	. 59
	Tobacco	5,626	12,666	18, 292	2.55
	Cotton	5,088	21, 340	26, 428	3.69
	Fruit and vegetables	361	9, 272	9,633	1.34
	Sumac	298	3	301	.04
Pr	ODUCTS OF ANIMALS-				
	Live stock	400	1,913	2,313	. 32
	Other packing-house products	218	9,075	9,293	1.03
	Poultry, game and fish	56	345	401	. 05
	Wool	47	219	266	. 04
	Hides and leather	146	646	792	. 10

Commodity.	Fr⊷ight Originating on this Road.	Freight Received from Connect- ing Roads and other Carriers	Total Freight Tonnag	
	Whole Tons	Whole Tons.	Whole Tons.	Per Cent.
PRODUCTS OF MINES-		Sec.	and generating the	Han Minker
Bituminous coal	83	43,078	43,161	6.02
Ores		28	28	
Stone, sand, and other like articles	10, 371	5, 597	15,968	2. 23
PRODUCTS OF FOREST-		and served boots	nation indiana a	and which a
Lumber	16,535	170, 895	187, 430	26.15
MANUFACTURES-		In all sold sold	an scaldare i	Personal All
Petroleum and other oils	2, 202	13,045	15, 247	2.13
Sugar	179	2,735	2,914	.42
Naval stores		6,620	6,620	.92
Iron, pig and bloom	22	29, 728	29,750	4.15
Iron and steel rails		1,688	1,688	.24
Other castings and machinery	235	7,630	7,865	I. 10
Bar and sheet metal	218	ľ, 291	1,509	. 22
Cement, brick, and lime	1,688	3, 276	4,964	.69
Agricultural implements	61	252	313	.04
Wagons, carriages, tools, etc	97	398	495	.07
Wines, liquors and beer	674	1, 264	1,938	. 27
Household goods and furniture	421	944	1,3'5	. 19
Cotton factory products	5, 258	41,798	47,036	6.57
Merchandise	4,560	155,643	160, 203	22.36
M1SCELLANEOUS-	and the second second			
Other commodities not mentioned above_	9, 343	66, 823	;6, 166	10.63
Total tonnage—North Carolina	65, 256	651,377	716,633	100.00
Total tonnage - entire line	65, 256	651, 377	716, 6,3	100.00

#### FREIGHT TRAFFIC MOVEMENT-Continued

\_\_\_\_\_

1

# Seaboard and Roanoke Railroad Company.

#### DIRECTORS.

Names of Directors.	Post-office Address.	Date of Expiration of Term.
R.C. Hoffman	Baltimore	]
J. W. Middendorf	Baltimore	
Charles Chauncey	Philadelphia	October 2, 1900.
John Gill, Jr	Baltimore	
J. H. Dooley	Richmond	J

#### OFFICERS.

Title	Name.	Location of Office
Chairman of the Board	J. S. Williams	Richmond, Va.
President	J.S. Williams	Richmond, Va.
First Vice-President	E.St. John	Portsmouth, Va
Secretary	W.W.Chamberlaine	Portsmouth, Va.
Treasurer	J. H. Sharp	Portsmouth, Va.
Attorney, or General Counsel	L. R. Watts	Portsmouth, Va.
Comptroller	W. W. Chamberlaine	Portsmouth, Va.
Auditor-General	J. B. Martin	Portsmouth, Va.
Auditor-Disbursing	J. A. Walton	Portsmouth, Va.
Auditor-Receipts	J. M. Sherwood	Portsmouth, Va.
General Manager	E.St. John	Portsmouth, Va
Chief Engineer	W. W. Gwathney, Jr	Portsmouth, Va.
General Superintendent	V. E. McBee	Portsmouth, Va
Division Superintendent	T.W.Whisnant	Portsmouth, Va
Superintendent of Telegraph	W. F. Williams	Portsmouth, Va
Traffic Manager	H. W. B. Glover	Portsmouth, Va.
General Freight Agent	C. R. Capps	Portsmouth, Va.
Assistant General Freight Agent	R. I. Cheatham	Atlanta, Ga.
General Passenger Agent	L. S. Allen	Portsmouth, Va.

### PROPERTY OPERATED.

TERMINALS.				Miles of Line for Each	
NAME.	From— To—		Each Road Named.	Class of Roads Named.	
1A. Seaboard & Roanoke R.R.Co	Portsmouth, Va	Weldon	78.6		
1B. Seaboard & Roanoke R R Co	Boykins, Va	State Line	2.7	81.30	
3. Roanoke & Tar River R. R	State Line	Lewiston	32.3	32.30	
Total				113.60	

CAPITAL STOCK.

	Number of Shares	Par Value	Total Par Value	Total Amount	DIVIDENDS DECLAR- ED DURING YEAR.	
DESCRIPTION.	Authorized	of Shares.	Authorized.	Issued and Outstanding.	Rate Per Cent.	Amount.
Capital stock-common -	11,442	\$100.00	\$1,500,000.00	\$1,144,200.00		
preferred_	2,000	100.00	200, 000. 00	200,000.00	7	\$14,000.00
second preferred_	44.2	100.00	90,000.00	44,200,00	7	3,094.00
Total	13,884	100,00	1,790,000.00	1, 388, 400.00		17,094.00

Manner of Payment for Capital Stock	Number of Shares Issued During Year.	Cash Realized on Amount Issued Dur- ing Year.	Total Number Shares Issued and Outstanding.	Total Cash Realized.
Issued for cash—common			5, 295	• \$517,000.00
Issued for bonds-common			6, 147	t 606, 450.00
preferred			2,442	t 244, 200. 00·
Total			13, 884	1, 367, 650.00

\* Entered on books as subscription.

† Issued in settlement of bonds.

## SEABOARD AND ROANOKE RAILROAD COMPANY.

TIME.					Cash Real-	
CLASS OF BOND OR OBLIGATION.	Date of Issue.	When Due.	Amount of Authorized Issued.		Amount Outstanding.	ized on Amount Issued.
First mortgage Total—	1886	1926	\$2, 500, 000. 00	\$2,500,000.00	\$2,500,000.00	\$2, 561, 183.12
Mortgage bonds Miscellaneous obligat'ns. Grand total			2, 500, 000. 00 690, 000. 00 3, 190,000. 00	2, 50, 000, 00 690, 000.00 3, 190,000.00	2, 500, 000, 00 690, 000, 00 3, 190, 000, 00	2,561,183.12 690,000.00 3,251,183.12

## FUNDED DEBT.

## MORTGAGE BONDS, MISCELLANEOUS OBLIGATIONS, AND INCOME BONDS. \_\_\_\_\_

1

INTEREST.

CLASS OF BOND OR OBLIGATION.	Rate Per Cent.	When Payable.	Amount Accrued Dur ing Year.	Amount Paid Dur- ing Year.	
First mortgage	5	Jan. & July	\$125,000.00	\$125,000.00	
TOTAL-	-		-		
Mortgage bonds			125,000.00	125,000.00	
Miscellaneous obligations	6	Feb. & Aug.	41,400.00	41,400.00	
Grand total			166,400.00	166, 400.00	

## EQUIPMENT TRUST OBLIGATIONS -A. GENERAL STATEMENT.

Series or Other Designation.	Date of Issue.	ı Term.	Number of Payments.	Equipment Covered.
S. A. L. Eq. Asso , Series A	Jan. 1, 1890	10 years	10	11 locomotives, 1 superintendent car, 5 B. M. & Exp., 15 cabooses, 5 second- class passenger and express, 4 first- class passenger, 200 box.
S. A. L. Eq. Asso,, Series B	Jan. 1, 1891	io yeais	10	4 shifting locomotives, 4 freight loco- motives, 4 passenger locomotives, 3 passenger cars, 5 first-class passen- ger cars, 200 box, 25 coal.
S. A. L. Car Trust, A	Mar. 1, 1893	10 years	10	14 locomotives, 1 first-class passenger car, 4 passenger and baggage, 4 mail and express, 15 cabooses, 35 stock, 25 box.
S. A. L. Car Trust, B	April 1, 1895	10 years	IO	12 passenger and freight locomotives.
S. A. L. Car Tiust, C	April 1, 1896	10 years	10	12 locomotives, 175 box cars, 100 flats.
S. A. L. Car Trust, D	Nov. 1, 1897	20 years	20	5 freight locomotives, 2 shifting loco- motives, 350 box, 150 flats.

337

## FUNDED DEBT-Continued.

B. STATEMENT OF AMOUNT

	DEFERRED PAVMENTS- PRINCIPAL.		DEFERRED PAYMENTS- INTEREST.			
SERIES OR OTHER DESIGNATION.	Original Amounl.	Amount Outstanding	Original Amount.	Amount Accrued During Year	Amount Paid During Year.	Rate, Per Cent.
½ int. in S.A.L. Eq ,Series A	\$125,000.00		\$6, 250.00	10	\$625.00	5
½ int. in S. A. L. Eq , Series B	125,000.00	\$12,500.00	6, 250. 00	\$1,770.83	1, 250.00	5
½ int.in S.A.L.C.T., Series A	125,000.00	37, 500.00	6, 250. 00	2,291.66	2,500.00	5
1/3 int.in S. A. L. C. T , Series B	36,666.66	18, 33 1. 35	1,833.33	1,054.17	1,100.00	5
1/3 int. in S. A. L. C. T., Series C	83, 333. 33	50,000.00	4, 165.66	2,812.51	2,916.68	5
⅓ int. in S. A. L. C. T , Series D	100,000.00	90,000.00	5,000.00	4.583.34	4,625.00	5
Total	594,999,99	208, 333.35	29,749.99	12, 512. 51	13,016.68	

## RECAPITULATION OF FUNDED DEBT.

			INTEREST.		
CLASS OF DEBT.	Amount Issued.	Amount Outstanding.	Amount Accrued Dur- ing Year.	Amount Paid During Year.	
Mortgage bonds	\$2, 500, 000.00	\$2, 500, 000.00	\$125,000.00	\$125,000.00	
Miscellaneous obligations	690,000.00	690, 000. 00	41,400.00	41,400.00	
Equipment trust obligations	594,999.99	208, 333. 33	12,512.51	13, 016. 18	
Total	3, 784, 999. 99	3, 398, 333. 33	178,912.51	179, 416. 18	

## CURRENT ASSETS AND LIABILITIES.

ASSETS.	Amount.
Cash	\$166, 500.00
Bills receivable	34, 891. 32
Due from agents	34, 268. 79
Due from solvent companies and individuals	798,611.72
Net traffic balances due from other companies	30, 046. 07
Other cash assets	1,601.08
Total—cash and current assets	1,065,918.98
LIABILITIES	
Loans and bills payable	43, 166.67
Audited vouchers and accounts	18,673.35
Wages and salaries	10,330.93
Matured interest coupons unpaid	62, 500.00
Miscellaneous	428, 442.81
Total-current liab lities	563, 113. 76
Balance-cash assets	502, 805. 22
Total	1,065,918.98

Materials and supplies on hand, \$28,003.39.

## RECAPITULATION.

## A. FOR MILEAGE OWNED.

	Total Anlount	Apportion- ment to	AMOUNT PER MILE OF LINE.		
ACCOUNT.	Outstanding.	Railroads.	Miles.	Amount.	
Capital stock	\$1.388,400.00	\$1,388,400.00	81.3	\$1-,077.00	
Bonds	3, 190, 000. 00	3, 190, 000. 00	81.3	39, 237.00	
Eq ipment trust obligations	208, 333. 35	208, 333 35	81.3	2, 563.00	
Total	4,786,733.35	4, 786, 733. 35	81.3	58, 877.00	

## B. FOR MILEAGE OPERATED.

NAME OF ROAD.	Capital Stock.	Funded Debt.	Total.	AMOUNT PER MILE OF LINE.		
				Miles.	Amount.	
Seaboard & Roanoke R. R. Co	\$1,388,400.00	\$3, 190, 000. 00	\$1, 578, 400.00	81.3	\$56, 314.00	
Roanoke & Tar River R. R. Co_	51,500 00	260,000.00	311, 500.00	32.3	9,644.00	
Total	1, 439, 900. 00	3,450,000.00	4,889,900.00	113.6	65,958.00	

339

.

Item.	Expenditures During Year Charged to Construction or Equipment.	Total Cost to June 30, 1899.	Total Cost to June 30, 1900.	Cost Per Mile.
CONSTRUCTION-		4.0		
Engineering		\$34, 318.98		
Right-of-way and station grounds		122, 575.00		
Real estate	\$3,800.00	402.473.20		
Grading		450,531.13		
Bridges, trestles and culverts		245, 733. 56		
Ties		60,579.51		
Rails		370, 247. 39		
Track fastenings		587.30		
Frogs and switches		700. 10		
Track-laying and surfacing		2, 235. 48		
Fencing right-of-way	3, 351.63			
Telegraph lines		7,890.82		
Station buildings and fixtures		260, 396. 45		
Shops, rovnd-houses and turn-tables	14, 330. 33	35,980.61		
Shop machinery and tools		2, 573. 13		
Storage warehouses		18, 568.85		
Docks and wharves	78.13	174, 271.68		
Electric light plants		1,567.55		
Miscellaneous structures	1, 736. 81	662, 710. 62		
Interest and discount		36,000.00		
Total construction	23, 296.90	2, 889, 941.36	\$2,913,238.26	\$35,833.00
Total equipment	*60.600			
		305,962.99	245, 311.98	3,017.30
Total construction	23, 296.90	2,889,941.36	2,913,238.26	35, 833. 06
Grand total cost construction, equip- ment, etc	37, 354. 11	3, 195, 901. 35	3, 158, 550. 24	38, 850. 42

## COST OF ROAD, EQUIPMENT, AND PERMANENT IMPROVEMENTS.

\* Deduction.

## INCOME ACCOUNT - Entire Line.

Gross earnings from operation	\$1,124,277.78	
Less operating expenses	731.895.72	
Income from operation		\$392, 382.06
Dividends on stocks owned	26, 053. 00	
Interest on bonds owned	39, 062. 50	
Miscellaneous income-less expenses	103, 531. 55	
Income from other sources		168, 647. 05
Total income		561,029.11
DEDUCTIONS FROM INCOME-		
Interest on funded debt accrued	166, 400.00	
Interest on interest-bearing current liabilities	4,381.98	
Rents paid for lease of road	202, 544. 57	
Taxes	30, 568. 32	
Other deductions	43, 361. 79	
Total deductions from income		447, 256. 66
Net income		113,772.45
Dividends, 7 per cent-preferred stock	17,094.00	
Total		17, 094. 00
Surplus from operations of year ending June 30, 1900		96, 678. 45
Surplus on June 30, 1899, [from "General Balance Sheet," 1899 Report]		1, 360, 294. 33
Additions for year		18, 539. 41
Deductions for year		157,673.11
Surplus on June 30, 1900, [for entry on "General Balance Sheet "]		1,317,839.08

Item.	Total Receipts.	Deductions, Account of Repayments, etc.	Actual Earnings.
PASSENGER-			
Passenger revenue	\$117, 546. 71		
Less repayments-			
Tickets redeemed	731.23		
Excess fares refunded	316.15		
Other payments	60.00		
Total deductions		\$1, 107. 38	
Total passenger revenue			\$116, 439. 3
Mail			10, 712.6
Express			7, 614.8
Extra baggage and storage			919. 2
Other items			229.30
Total passenger earnings			135,915.4
REIGHT-			
Freight revenue	857, 466. 41		
Less repayments-			
Overcharge to shippers	5, 516.46		
Total deductions		5, 516.46	
Total freight revenue			851,949.9
Other items			79.6
Total freight earnings			852,029.6
Total passenger and freight earnings			987, 945. 10
THER EARNINGS FROM OPERATION-		=	
Switching charges-balance			3, 284.7
Car mileage-balance			45, 512. 5
Hire of equipment—balance			50,984.20
Telegraph companies			1, 251. 5
Rents from tracks, yards and terminals			5,632.0
Rents not otherwise provided for			27, 199. 9
Other sources			2,467.48
Total other earnings			136, 332.6
Total gross earnings from operation—N.C			501, 427.8
Gross earnings from operation—entire line		-	I, 124, 277. 78

## EARNINGS FROM OPERATION-State of North Carolina.

# SEABOARD AND ROANOKE RAILROAD COMPANY. 343

## STOCKS OWNED.

## A. RAILWAY STOCKS.

Name.	Total Par Value	Income or D vidends Received.	Valuation.
S.and R.R.Co	\$300.00		\$300.00
Carolina Southern Railway	3,000.00		3,000.00
Southeastern and Atlantic	6, 200, 00		6, 200. 00
R.F.and P.R.R. (division obligation)		\$49.00	
Total	9, 500. 00	49.00	9,500.00

## B. OTHER STOCKS

Name.	Total Par Value.	Rate.	Income or Dividend Received.	Valuation.
Baltimore Steam Packet Company	\$152,000.00	6	\$9, 1 20. 00	\$304,000.00
Old Dominion Steamship Company	187,600.00	6	16,884.00	221,870.00
Total	339, 600. 00		26,004.00	525, 870.00
Grand total—A and B	349, 100.00		25, 053, 00	535, 370. 00

## BONDS 'OWNED.

## A. RAILWAY BONDS.

Name.	Total Par Value.	Rate.	Income or Interest Received.	Valuation.
Seaboard Air Line Belt Railroad bonds	\$600,0C0.00	5	\$30,000.00	\$510,625.00
Southbound Railroad bonds	725,000.00		9,062.50	725,000.00
Total	1,325,000.00		39,062.50	1,235,625.00

## B. OTHER BONDS.

Name	Total Par Value.	Valuation.
National Con. Compress	\$750.00	\$800.00
Total	750.00	800.00
Grand total—A and B	1,325,750.00	1, 236, 425.00

Designation of Property.	Situation of Property Leased.	Name of Company Owning Property Leased.	Total.
TRACKS-			
Total rents received	Garys, N.C., to Weldon, N.C.		\$5,632.08

## RENTALS RECEIVED.

## MISCELLANEOUS INCOME.

Item.	Gross Income.	Net Miscellaneous Income.
Outside rents	\$4, 693. 20	\$4,693.20
Interest received	11, 293.40	11, 293.40
One-half profit lessees G., C. and N. Rwy. account	87,544.95	87, 544.95
Total	103, 531. 55	103, 531.55

## OPERATING EXPENSES.

RECAPITULATION OF EXPENSES-	
Maintenance of way and structures	\$125, 632. 84
Maintenance of equipment	191, 533. 01
Conducting transportation	362, 802. 19
General expenses	51,927.68
Grand total	731,895.72
Percentage of expenses to earnings—entire line	65 <b>.</b> I
OPERATING EXPENSES-STATE OF NORTH CAROLINA-	
Maintenance of way and structures	56, 032. 25
Maintenance of equipment	85, 432. 72
Conducting transportation	161,809.78
General expenses	23, 157. 74
Total	326, 425. 49
Percentage of operating expenses to earnings-North Carolina	65 <b>.</b> I

0

## RENTALS PAID.

## A. RENTS PAID FOR LEASE OF ROAD.

Name of Road.	Cash.
Roanoke and Tar River R.R	\$16, 250.00
Georgia, Carolina and Northern Railway	186, 294. 57
Total rents—A	202, 544. 57

## B. RENTS PAID FOR LEASE OF TRACKS, YARDS AND TERMINALS.

Designation of Property.	Situation of Property Leased.	Name of Company Own- ing Property Leased.	Item.
TRACKS-			
Cranford Street	Portsmouth, Va	City of Portsmouth	\$2,600.00
North Street	Portsmouth, Va.	City of Portsmouth	215.00
Total			2,815.00
TERMINALS-			
Offices	Various	Various	2,000.04
Total			2,000.04
Grand total rents-B			4,815.04

COMPARATIVE (	GENERAL	BALANCE	SHEET.
---------------	---------	---------	--------

JUNE 30, 1899.	internet with internet days	YEAR E	ENDING JUNE 30	, 1900.
Item.	ASSETS.	Item.	Increase	Decrease.
\$2,889,941.36	Cost of road	\$2,913, 238. 26	\$23, 296.90	
305, 962. 99	Cost of equipment	245, 311.98		\$60,651.01
1,608,765.00	Stocks owned	535, 370, 00		1,073,395.00
511,425.00	Bonds owned	1, 236, 425.00	725, 000. 00	
46, 495. 69	Other permanent investments	46,495.69		
	75 new box cars	48, 750.00	48,750.00	
	75 new flat cars	50,625.00	50,625.00	
	General investment account	19, 946. 30	19,946.30	
471,066.62	Cash and current assets	1, 065, 918, 98	594, 852. 36	
	OTHER ASSETS.			
<b>218,064.</b> 10	Equipment trusts	454, 505.68	236,441.30	
31,685.45	Materials and supplies	28, 003, 29		3,682.06
25,377.14	Rails rented out	25, 377, 14		
6, 108, 783. 65	Grand total	6,669,967.42	561, 183. 77	
	LIABILITIES.			
1,388,400.00	Capital stock	1, 388, 400.00		
3, 190, 000. 00	Funded debt	3, 398, 333. 35	208, 333. 35	
170,089.32	Current liabilities	563, 113. 76	393, 024.44	
	Accrued interest on funded debt not yet payable.	2, 281. 25	2, 281. 25	
1, 360, 294. 33	Profit and loss	1,317,839.08		42, 455. 25
6, 108, 783.65	Grand total	6,669,967.42	561, 183. 77	

Item.	Column for Number Passengers, Tonnage, Car Mileage, Number Cars, etc.	Columns for Revenu and Rates.		
PASSENGER TRAFFIC-		Dollars.	Cents	Mills.
Number of passengers carried earning revenue	155, 703			
Number of passengers carried one mile	5, 631,977			
Number of passengers carried one mile per mile of road	495,773			
Average distance carried—miles	36, 125			
Total passenger revenue		116,439	33	
Average amount received from each passenger			74	670
Average receipts per passenger per mile			02	067
Total passenger earnings		135,915	48	
Passenger earnings per mile of road		11	96	439
Passenger earnings per train mile			85	578
FREIGHT TRAFFIC-				
Number of tons carried of freight earning revenue	856,012			
Number of tons carried one mile	60,102,974			
Number of tons carried one mile per mile of road	529,075			
Average distance haul of one ton-miles	70.09			
Total freight revenue		851, 949	95	
Average amount received for each ton of freight			99	525
Average receipts per ton per mile			01	417
Total freight earnings		852,029	62	
Freight earnings per mile of road		7,500	26	007
Freight earnings per train mile		4	34	472
TOTAL TRAFFIC-				
Gross earnings from operation		1,156,992	40	
Gross earnings from operation per mile of road		<b>10, 1</b> 84	79	225
Gross earnings from operation per train mile		3	60	372
Operating expenses		764,610	34	
Operating expenses per mile of road		6,730	72	482
Operating expenses per train mile		2	38	155
Income from operation		<b>392, 3</b> 82	06	
Income from operation per mile of road		3,454	06	742
CAR MILEAGE, ETC				
Mileage of passenger cars	694,440			
Average number of passenger cars in train	5			
Mileage of loaded freight cars—north or east	2, 599, 781			1
Mileage of loaded freight cars—south or west	1, 335, 688			

## TRAFFIC AND MILEAGE STATISTICS-Entire Line.

Item.		Column for Number Passengers, Tonnage, Car Mileage, Number of Cars, etc	Columns for Revenue and Rates.		
-CA	R MILEAGE, ETCContinued.		Dollars.	Cents	Mills.
	Mileage of empty freight cars-north or east	49,068			
	Mileage of empty freight cars-south or west	1, 243, 735			
	Average number of freight cars in train	37.08			
	Average number of loaded cars in train	26.03			
	Average number of empty cars in train	11.05			
	Average number of tons of freight in train	427.00			
	Average number of tons of freight in each loaded car	15.07			
TR	AIN MILEAGE-				
	Mileage of passenger trains	127, 250			
	Mileage of mixed trains	31, 559			
	Mileage of freight trains	162, 246			
	Total train mileage	321,055			

## TRAFFIC AND MILEAGE STATISTICS. -Continued.

## FREIGHT TRAFFIC MOVEMENT.

1

Commodity.	Freight Originating on this Road.	Freight Received from Con- necting Roads and other Carriers.	Total Freight Tonnage.	
PRODUCTS OF AGRICULTURE-	Whole Tons	Whole Tons.	Whole Tons	Per Cent.
Grain	I, 438	2,730	4, 168	.47
Flour	2, 779	4,955	7,734	.90
Hay	1, 116	98 <b>0</b>	2,096	. 25
Tobacco	161	11,890	12,051	I. 41
Cotton	2, 249	21,970	24, 219	2.83
Fruit and vegetables	1,502	1,075	2, 577	.30
Sumac		40	40	
PRODUCTS OF ANIMALS-				
Live stock	1,200	615	1,815	.21
Other packing house products	1,058	887	1,945	. 23
Poultry, game and fish	258	405	663	.08
Wool	5	233	238	. 02
Hides and leather	. 157	706	863	. 10 -
PRODUCTS OF MINES-				
Bituminous coal	5,979	3, 902	9,881	1.16
Coke		174	174	.02
Ores		30	30	
Stone, sand and other like articles		15, 432	15, 432	1.80-
PRODUCTS OF FOREST-				
L,umber	297, 963	157, 198	455, 163	53. 17
MANUFACTURES-				
Petroleum and other oils	853	13, 331	14, 184	1.66
Sugar	1,517	545	2,062	. 24
Naval stores		6, 288	6, 288	•74
Iron, pig and bloom		29,792	29, 792	.3.48
Iron and steel rails		327	327	.04
Other castings and machinery	497	6, 183	6,680	• 79 •
Bar and sheet metal	149	572	721	.09-
Cement, brick and lime	2,934	1, 245	4,179	. 48 -
Agricultural implements	87	91	178	.02
Wagous, carriages, tools, etc	126	151	277	.03
Wines, liquors and beers	389	1, 1 : 1	1,500	· 17-
Household goods and furniture	207	886	1,093	. 13
Cotton factory products	639	47, 375	. 48,014	3.61
MERCHANDISE-	· · · · · · · · · · · · · · · · · · ·			
Merchandise	50,081	74,9'5	124,986	14.60

.

Commodity.	Freight Originating on this Road.	Freight Received from Con- necting Roads and Other Carriers.	Tota Freight To	
MISCELLANEOUS-	Whole Tons.	Whole Tons.	Whole Tons.	Per Cent.
Other commodities not mentioned above	43.437	33, 205	76, 642	8.95
Total tonnage—North Carolina	188, 386	198, 531	386.917	45.20
Total tonnage—entire line	416,783	439, 229	856, 012	100.00

## FREIGHT TRAFFIC MOVEMENT-Continued.

-

## MILEAGE.

## B. MILEAGE OF LINE OPERATED BY STATES.

	LINE REPRESENTED BY CAPIFAL STOCK.		Line Operated	Total	RAILS.
SEATE OR TERRITORY.	Main Line.	Branches and Spurs.	Ünder Lease.	Mileage Operated.	Steel.
North Carolina	18.40		32.30	50.70	50.70
Virginia	60, 20	2.70		62.90	62.90
Total mileage operated (single track)	78.70	2.70	32.30	113.60	113.60

## C. MILEAGE OF LINE OWNED BY STATES.

	LINE REPRESENTED BY CAPITAL STOCK.		Total	RAILS.
STATE OR TERRITORY.	Main Line.	Branches and Spurs	Mileage Owned.	Steel.
North Carolina	18.40		18. 40	18.40
Virginia	60, 20	2.70	62.90	62.90
Total mileage owned (single track)	78.60	2.70	81.30	81.30

# STREET RAILWAY COMPANIES.

# Asheville and Biltmore Street Railway and Transportation Company.

## DIRECTORS.

Name	Post-office Address.
W. F. Weaver	Asheville, N.C.
T. F. Davidson	Asheville, N. C.
H. B. Williamson	Asheville, N. C.
J. H. Lange	Asheville, N.C.

## OFFICERS.

Title.	Name.	Post-office Address.
President	W. F. Weaver	Asheville, N.C.
Secretary and Treasurer	W. B. Williamson	Asheville, N. C.
Superintendent	C. E. Wadden	Asheville, N. C.

## PROPERTY OPERATED.

Through Asheville, Victoria and Kenilworth.	
Length of main track (miles)	31/2
Sidings and switches	1/8
Total mileage, including sidings and switches	35/8
Mileage within corporate limits	23/8
Mileage outside corporate limits	11/4
System of electric motive power in use-overhead trolley.	
Motive power-electricity.	

# N C. CORPORATION COMMISSION.

## CAPITAL STOCK.

Capital stock authorized	\$100,000.00
Capital stock issued and outstanding	25,000.00
Number of shares issued and outstanding	250
Number of stockholders	. 6

## FUNDED DEBT.

Description.	Amount.
First mortgage bonds, 6 per cent	\$35,000.00:

## GENERAL EXHIBIT FOR THE YEAR.

Gross income from operation	\$16, 790. 58	
Operating expenses	8,807.62	
Net income from operation		\$7, 982. 96
MISCELLANEOUS INCOME		
Gross income above operating expenses		7, 982.96
DEDUCTIONS FROM INCOME-		
General expense account, \$1,560. 12		
Repairs, \$2, 335. 74	3, 795. 80	
Interest on funded debt	2, 285. 72	
Taxes	431.06	
Total deductions from income		6,512.64
Net income		1,476.32
Surplus for year ending June 30, 1899		780.65
Total surplus for year ending June 30, 1900		2, 250.97

## EQUIPMENT OWNED.

Box passenger cars equipped for the electric power	1 . L 4
Open passenger cars equipped for the electric power	3
Total passenger cars-all kinds	7
Trailers	autority B
Electric motors	6
direct is more than the second s	

## VOLUME OF TRAFFIC.

Number of passengers carried during year	335, 811
Number of passengers carried per mile of track operated	95, 946
Number of car miles run	91,980

## ACCIDENTS TO PERSONS.

Lujured	
(Mortorman, leg broken in collision May 11, 1900).	

# Asheville Street Railroad Company.

## DIRECTORS.

N	ame.	Address.
W. A. White		New York City.
A. M. White		New York City.
Frank Lyman		New York City.
W. H. Male		New York City.
J.E. Rankin		Asheville, N. C.
F.A.Sandley		Asheville, N. C.

## OFFICERS.

Title.	Name.	Address.
President	J. E. Rankin	Asheville, N.C.
Secretary	White	New York City.
Treasurer	Frank Lyman	New York City.
Superintendent	R. J. Sherrill	Asheville, N. C.

2--23

ĩ

## N. C. CORPORATION COMMISSION.

## PROPERTY OPERATED.

Town of Asheville.	No
Total mileage, including sidings and switches	61/2
Mileage within corporate limits	53/4
Mileage outside corporate limits	. 3⁄4

## GENERAL EXHIBIT FOR THE YEAR.

Gross income from operations	\$45, 548. 38	
Operating expenses	44,423.04	
Net income from operation		\$1, 125. 34

## EARNINGS AND EXPENSES OF OPERATION.

EARNINGS FROM OPERATION-		
Receipts from passengers carried	\$38, 788. 10	
Receipts from express	1,200.00	
Receipts from sale of current	3, 214.68	
Receipts from advertising in cars	240.00	
Miscellaneous receipts	2, 105.69	
Gross income from operation		\$45, 548. 38
MAINTENANCE OF ROADWAY AND BUILDINGS-		and the second
General expenses	15, 379. 09	
Transportation	18, 845. 87	
Maintenance of way and buildings	5, 474. 21	
Maintenance of equipment	4, 723.87	
Total operating expenses		44, 423. 04

## EQUIPMENT OWNED.

Box passenger cars equipped for the electric power	7
Open passenger cars equipped for the electric power	1
Total passenger cars, all kinds	15
Trailers	2

## INTER-MONTANE ELECTRIC RAILWAY COMPANY.

## VOLUME OF TRAFFIC.

Number of passengers carried during year	775, 762
Number of passengers carried per mile of track operated	119, 348
Number of car miles run	235,612
Average number of persons employed	50
	1

# Inter-Montane Electric Railway Company.

Date of Organization—February 15, 1895. Reference to Charter—General Assembly North Carolina, 1895.

## DIRECTORS.

Name.	Post-office Address.
J. S. Adams	Asheville, N. C.
J. Sneed Adams	Asheville, N.C.
' E, R. Bliss	Chicago,
J. L. McKittrick	Chicago,
George Gillette	Chicago.

## OFFICERS.

Title.	Name.	Post-office Address.
President	J.S.Adams	Asheville, N.C.
Secretary and Treasurer	J.L. McKittrick	Chicago.
Assistant Secretary	J. Sneed Adams	Asheville, N. C.

## PROPERTY OPERATED.

Asheville, N.C., to Pearson's Bridge, Montford.	
Length of main track (miles)	21/2
Total mileage, including sidings and switches	21/2

355

## N. C. CORPORATION COMMISSION.

## CAPITAL STOCK.

Capital stock authorized	\$20,000.00
Capital stock issued and outstanding	20,000.00
Number of shares issued and outstanding	200
Number of stockholders	5

## FUNDED DEBT.

#### DESCRIPTION-

Assumed bonds, secured by deed of trust, covering all rights, privileges and franchises, road bed, rolling stock, equipment, etc.

## GENERAL EXHIBIT FOR THE YEAR.

Gross income from operations	\$8,349.70
Operating expenses	8,349.70

## EARNINGS AND EXPENSES OF OPERATION.

EARNINGS FROM OPERATION-		
Receipts from passengers		\$8, 349.70
Expenses of Operation-		
Salaries of general officers and clerks	\$1,800.00	
General office expenses and supplies	140.00	
Insurance	46.88	
MAINTENANCE OF ROADWAY AND BUILDINGS-		
Repair of road-bed and track	596.61	
Repairs of buildings	50.00	
Repairs of electric line construction	250.00	
Maintenance of equipment.	850.00	
Repairs of cars	600.00	Charles Market
TRANSPORTATION EXPENSES-		
Cost of electric motive power	2, 279. 50	
Wages and compensation of persons employed in conducting transportation.	1,588.40	
Sundries	148.31	
Total operating expenses		\$8, 349. 70

## CHARLOTTE ELECTRIC RAILWAY COMPANY.

## EQUIPMENT OWNED.

	Number.
Box passenger cars equipped for the electric power	2
Open passenger cars equipped for the electric power	2

## VOLUME OF TRAFFIC.

Number of passengers carried during year	173, 128
Number of passengers carried per mile of track operated	69, 251
Number of round trips run	9,859
Number of car miles run	<b>4</b> 9, <b>2</b> 95
Average number of persons employed	. 6

# Charlotte Electric Railway, Light and Power Company.

## DIRECTORS.

Name.	Post-office Address.
E. D. Latta	Charlotte, N. C.
E. B Springs	Charlotte, N. C.
J. L. Chambers	Charlotte, N. C.
M.A.Bland	Charlotte, N. C.
F. B. McDowell	Charlotte, N. C.

## OFFICERS.

Title.	Name.	Post-office Address.
President	E. D. Latta	Charlotte, N. C.
Secretary	J.L. Chambers	Charlotte, N. C.
Treasurer	E. D. Latta	Charlotte, N. C.
Superintendent	F. D. Sampson	Charlotte, N.C.

## PROPERTY OPERATED.

Charlotte, N. C.	
Total mileage, including sidings and switches	71/4
Mileage within corporate limits	31/2
Mileage outside corporate limits	33/4
System of electric motive power in use-General Electric Company.	
Motive power-electricity.	

## CAPITAL STOCK.

Capital stock issued and outstanding	\$60,000.00

## FUNDED DEBT.

Description.	Amount.
Bonds	\$100,000.00

## GENERAL EXHIBIT FOR THE YEAR.

Gross income from operation Operating expenses		
Net income from operation		\$15,995.31
DEDUCTIONS FROM INCOME-	e la ministra	
Interest on funded debt	5,000.00	
Taxes (included in operating expenses)		
Total deductions from income		5,000.00
Net income		10, 995. 31

## CHARLOTTE ELECTRIC RAILWAY COMPANY.

#### EARNINGS FROM OPERATION-Receipts from passengers carried \_\_\_\_\_ \$35, 181. 40 EXPENSES OF OPERATION-Salaries of general officers and clerks\_\_\_\_\_ \$1,381.99 Insurance\_\_\_\_\_ 404.86 MAINTENANCE OF ROADWAY AND BUILDINGS-Repair of road-bed and track\_\_\_\_\_ 486.70 Repairs of electric line construction 947.95 ---TRANSPORTATION EXPENSES-Cost of electric motive power\_\_\_\_\_ 5,927.17 Wages and compensation of persons employed in conducting transportation..... 5,472.63 Other transportation expenses\_\_\_\_\_ 4,564.79 Total operation expenses\_\_\_\_\_ 19, 186.00

## EARNINGS AND EXPENSES OF OPERATION.

## EQUIPMENT OWNED.

Box passenger cars equipped for the electric power	8
Open passenger cars equipped for the electric power	8
Total passenger cars—all kinds	16
Electric motors	32

## VOLUME OF TRAFFIC.

Number of passengers carried during year	788,087
Number of passengers carried per mile of track operated	112,583
Number of round trips run	37,000
Number of car miles run	220,000

## ACCIDENTS TO PERSONS.

(Woman jumped from car, awarded \$2,500 damages).

Injured\_\_\_\_

# Pinehurst Electric Railway Company.

## OFFICERS.

Title.	Name.	Post-office Address.
President	Jas. W. Tufts	Boston, Mass.
Secretary	L. Tufts	Boston, Mass.
Superintendent	C. D. Benbow	Pinehurst, N.C.

## PROPERTY OPERATED.

Pinehurst to Southern Pines and extensions\_\_\_\_\_ 7 miles.

## GENERAL EXHIBIT FOR THE YEAR.

Gross earnings	\$3,986.07	
Operating expenses and maintenance of way	6, 372.22	

## VOLUME OF TRAFFIC.

Number of passengers carried during year	16, 866
Number of round trips	900

# Raleigh Electric Railway Company.

Date of organization, July 9, 1894.

Reference to charter : Sections 697 and 698 of the Code; deed, The Raleigh Electric Company; Acts of Assembly 1881, ch. 83; 1887, ch. 46, and 1889, ch. 160.

## DIRECTORS.

	Name.	Address.
John H. McAden		Charlotte, N.C.
James H. Cutler		Boston, Mass.
Julius Lewis		Raleigh, N. C.
V. E. Turner		Raleigh, N. C.
Alf. A. Thompson		Raleigh, N.C.
A.B. Andrews		Raleigh, N. C.
Wm. J. Andrews		Raleigh, N.C.

## OFFICERS.

Title.	Name.	Address.
President	Wm.J.Andrews	Raleigh, N.C.
Secretary	Chas. C. Johnson	Raleigh, N.C.
Treasurer	F. H. Briggs	Raleigh, N.C.
Superintendent	Chas. C. Johnson	Raleigh, N.C.

## N C. CORPORATION COMMISSION.

## PROPERTY OPERATED.

Raleigh, N. C.	
Total mileage, including sidings and switches (about)	41/2
Mileage within corporate limits	3
Mileage outside corporate limits	11/2
System of electric motive power in use—General Electric Company.	
Motive power-steam.	

## CAPITAL STOCK.

Capital stock authorized	\$75,000.00
Capital stock issued and outstanding	58,800.00
Number of shares issued and outstanding	588
Number of stockholders	18

## FUNDED DEBT.

	Description	Amount.
150 5-30 gold bonds,\$500 each		\$75,000.00

## GENERAL EXHIBIT FOR THE YEAR.

Gross income from operation	\$18,293.52	
Operating expenses	18, 054. 65	
Net income from operation		\$238.87
Surplus for year ending April 30,1900		238.87
Deficiency April 30, 1899		4, 132. 44
Total deficiency June 30, 1900		3, 893. 57

## WILMINGTON STREET RAILWAY COMPANY.

## EARNINGS AND EXPENSES OF OPERATION.

EARNINGS FROM OPERATION-		
Receipts from passengers carried	\$18, 154.07	
Receipts from advertising in cars	139.45	
Gross income from operation		\$18, 293. 5
EXPENSES OF OPERATION-		
Salaries of general officers and clerks	635.89	
General office expenses and supplies	367.19	
Legal expenses	30.00	
Insurance and taxes	516, 58	
Interest and discount	1, 771.14	
MAINTENANCE OF ROADWAY AND BUILDINGS-		
Repair of road bed and track	1,049.54	
Repair of buildings	43.00	
Repairs of electric line construction	247.77	
Maintenance of equipment	442.33	
Repairs of cars	1,112.88	
TRANSPORTATION EXPENSES-		
Care of cars	437.32	
Cost of electric motive power	4,942.21	
Wages and compensation of persons employed in conducting transportation	5, 771. 18	
Damages for injuries to persons	57.06	
Other transportation expenses	630.56	
Total operating expenses		18, 054. 65

## EQUIPMENT OWNED.

Box passenge: cars equipped for the electric power	3
Open passenger cars equipped for the electric power	5
Other passenger cars equipped for the electric power	2
Electric motors	16

## VOLUME OF TRAFFIC.

Number of passengers carried during year, including transfers	489,819
Number of passengers carried per mile of track operated	108,848

# Wilmington Street Railway Company.

## OFFICERS.

Title.	Name.	Address.
President	H. A. Whiting	New York.
Secretary-Treasurer	J.W. Martenis	New York.
Superintendent	A. B. Skelding	Wilmington, N.C.

## PROPERTY OPERATED.

Wilmington, N. C.	-	
Length of main track		4.65
Mileage within corporate limits		4.65

## CAPITAL STOCK.

Capital stock authorized	\$400,000.00
Capital stock issued and outstanding	200,000.00

## GENERAL EXHIBIT FOR THE YEAR.

Gross income from operation	\$47, 145. 35	
Operating expenses year ending April 30, 1900	31, 359. 77	
Net income from operation		\$15, 785. 58
DEDUCTIONS FROM INCOME -		
Interest on funded debt	9, 732. 94	
Taxes	1,650.59	
Total deductions from income		11,383.53
Net income		4,402.05

## EQUIPMENT OWNED.

Box passenger cars equipped for the electric power	5
Open passenger cars equipped for the electric power	7
Total passenger cars, all kinds	12
Trailers	3.

## VOLUME OF TRAFFIC.

Number of passengers carried during year	849, 496-
Average number of persons employed	30-

# Winston-Salem Railway and Electric Company,

## Uate of organization, February 9, 1891.

Reference to charter.—Ratified by special Act of General Assembly of North Carolina Jan. 24, 1891. DIRECTORS.

Name.	Post-office Address.
H, E, Fries	Winston, N.C.
W. A. Whitaker	Winston, N.C.
H. W. Fries	Winston, N.C.
E. E. Gray	Winston, N. C.
J. W. Fries	Winston, N.C.
W. A. Blair	Winston, N.C.
J. C. Bessent	Winston, N.C.
F. C. Brown	Winston, N.C.
J. Jacobs	Winston, N.C.
W. S. Wilson	Winston, N.C.
W.M. Nissen	Winston, N.C
J. A. Vance	Winston, N.C.
Clement Manly	Winston, N. C.
C, B. Watson	Winston, N.C.
R. B. Haines, Jr	Philadelphia, Pa.

## N. C. CORPORATION COMMISSION.

OFFICERS.

Title.	Name.	Post-office Address.
President	H. E. Fries	Winston, N.C.
Secretary	B. J. Pfohl	Winston, N. C.
Treasurer		Winston, N.C.
Manager	F A. Barr	Wins'on, N.C.

## PROPERTY OPERATED.

Winston-Salem, N. C.	
Length of main track (miles)	8,00
Sidings and switches (miles)	. 20
Total mileage, including sidings and switches	8, 20
Mileage within corporate limits	4.07
Mileage outside corporate limits	4. 13
System of electric motive power in use-alternating current for lights and motors.	
Motive power-direct current for street railway.	

## CAPITAL STOCK.

Capital stock authorized	\$230,000.00
Capital stock lssued and outstanding	250, 000, 00
Number of shares issued and outstanding	1,500
Number of stockholders	16

FUNDED DEBT.		
	Description.	Amount.
Forty years, 5 per cent	oonds	\$250,000.00

Gross income from operation	\$38, 783. 14	
Operating expenses	27,828.51	
Net income from operation		\$10,954.63
MISCELLANEOUS INCOME-	and the second second	
Total income from other sources than operation		310.61
Gross income above operating expenses		11, 265. 24
DEDUCTIONS FROM INCOME-		
Interest on funded debt	12,500.00	
Taxes	750.17	
Total deductions from income		13, 250, 17
Deficit		1,984.93
Deficit for year ending June 30, 1900		1,984.93
Deficit for year ending June 30, 1899		24,680.86
Deficit for year ending June 30, 1900		26, 665. 79

## GENERAL EXHIBIT FOR THE YEAR.

## EARNINGS AND EXPENSES OF OPERATION.

EARNINGS FROM OPERATION-		
Receipts from passengers carried	\$17,644.77	
Receipts from freight hauled	1,960.32	
Receipts from electric street lighting	6,674.08	
Receipts from electric lights (residences)	12,410.97	
Receipts from advertising in cars	93.00	
Miscellaneous receipts	310.61	
Gross income from operation		39, 093. 75
EXPENSES OF OPERATION-		
Salaries of general officers and clerks	4,023.67	
General office expenses and supplies	427.85	
Legal expenses	75.00	
Insurance	239.06	
MAINTENANCE OF ROADWAY AND BUILDINGS-		
Repair of road-bed and track	480.36	
Repairs of electric line construction	1,009.01	
Maintenance of equipment	2, 294. 60	
Repairs of cars	2,095.12	
TRANSPORTATION EXPENSES-		a server
Cost of electric motive power	9, 230. 13	
Wages and compensation of persons employed in conducting		
transportation		
Damages for injuries to persons		
Other transportation expenses		
Total operating expenses		27,828.51

## EQUIPMENT OWNED.

Box passenger cars equipped for the electric power	9
Open passenger cars equipped for the electric power	6
Other freight cars equipped for the electric power	2
Total passenger cars-all kinds	17
Trailers	I

# VOLUME OF TRAFFIC.

Number of passengers carried during year	479, 699
Number of passengers carried per mile of track operated	58,000
Number of round trips run	59, 329
Number of car miles run	215, 304
Average number of persons employed	45-

.

ATLANTIC POSTAL TELEGRAPH COMPANY.

# TELEGRAPH COMPANIES.

# Western Union Telegraph Company.

## OFFICERS

.Title.	Name.	Location of Office
President	Thomas Eckert	New York City.
Superintendent Southern Division	J. B. Tree	Richmond, Va.

Date of incorporation, April 2, 1851. Incorporated under act of April 12, 1848, New York Statutes.

## PROPERTY OPERATED.

United States and to Great Britain - poles and cables (miles)		190, 614
Total length of lines		904, 633
Miles of pole-line in North Carolina		3, 177. 05
Miles of wire in excess of one wire		9,854.86
Capital stock	\$97,340,800.00	
Funded debt	1, 190, 500.00	
Gross earnings-North Carolina	136.760.00	
Expenses (including taxes)-North Carolina	121, 147. 22	

# Atlantic Postal Telegraph Cable Company.

# Tit'e Name Location of Office President Albert B. Chandler New York. General Manager William H. Baker New York.

: ----- 24

## OFF:CERS

369

111.1.1

## N. C. CORPORATION COMMISSION.

## PROPERTY OPERATED.

From-	To-
Washington, D. C	Birmingham, A'a.
Raleigh, N. C	Durham, N. C.
Raleigh, N. C	Winston, N.C.
Raleigh, N. C	Concord, N. C.
Raleigh, N. C	Charlotte, N. C
Fayetteville, N. C	
Gibson, N. C	Bennettsville, S. C.
Petersburg, Va	Norfolk, Va.
Augusta, Ga	Savannah, Ga.
Augusta, Ga	Charleston, S. C.
Miles of pole line	539.75
Miles of wire in excess of one wire	
Capital stock	\$50,000.00
Gross earnings-North Carolina	2, 355. 70
Expenses	7, 490. 93

# Carthage Telegraph Company.

## PROPERTY OPERATED.

Cameron to Carthage (miles)		
General ManagerW. C. Petty, Carthage.		

## CAPITAL STOCK.

Capital stock	\$200.0
Cost of line	200.0
Gross earnings	520. 3
Expenses	432.0
Net earnings	88.3

\$

# Pittsboro and Moncure Telegraph Company.

## PROPERTY OPERATED.

Pittsboro to Moncure (miles)		11
0	W. I. London & Son Pitteboro	

## EARNINGS AND EXPENSES.

Gross earnings	\$196,56
Expenses	48.07
Net earnings	148.49

# Louisburg Telegraph Company.

## OFFICERS.

Title.	Name	Location of Office.
President	L. J. Cheatham	Franklinton.
Secretary and Treasurer	E. J. Cheatham	Franklinton.

## PROPERTY OPERATED.

Franklinton to Louisburg (miles)\_\_\_\_\_\_\_\_1°

## EARNINGS AND EXPENSES.

	and the second sec
Gross earnings	\$460.25
Expenses	278. 20
Net earnings	182.05
	1.4

371

# Lenoir and Blowing Rock Telegraph Company.

## OFFICERS.

Title.	Name.	Location of Office.
President	S. F. Harper	Patterson.
General Manager	G. T. Harper	Lenoir.

## PROPERTY OPERATED.

Lenoir to Blowing Rock (miles)\_\_\_\_\_

# Elizabeth City and Norfolk Telegraph Company.

## OFFICERS.

Title.	Name.	Location of Office.
President	Charles Guirkin	Elizabeth City, N. C.
Agent	J. D. Sykes	Elizabeth City, N. C.

## PROPERTY OPERATED.

Edenton to Norfolk (miles)\_\_\_\_\_

## CAPITAL STOCK.

Capital stock	\$3, 200.00
Cost of line	3,200.00
Gross earnings	1,940.00
Expenses	952.50
Net earnings	987.50

22

75

# Wilmington and Southport Telegraph Line.

Owner\_\_\_\_\_ J. T. Harper, Southport, N. C.

#### PROPERTY OPERATED.

30

Wilmington to Southport (n	miles)	
----------------------------	--------	--

.

# EARNINGS AND EXPENSES.

Gross earnings	\$1,181.29
Expenses	693.20
Net earnings	488.09

# Southern Bell Telephone and Telegraph Company.

#### OFFICERS.

Title.	Name.	Location of Office.
President	Edward J. Hall	New York, N.Y.
Secretary and Treasurer	D. I. Carson	New York, N.Y.
General Manager	Charles H. Wilson	New York, N.Y.
Manager Southern Division	M. B. Spiers	Charlotte, N. C.

#### PROPERTY OPERATED.

Capital stock	\$1,000,000.00
Total length of lines (miles)	36,000
Total length of lines-North Carolina	1,350

# The Interstate Telephone and Telegraph Company.

# OFFICERS.

Title.	Name.	Location of Office.
President	L. A. Carr	Durham, N. C.
Treasurer	J. S. Carr	Durham, N.C.
Secretary	W. W. Shaw	Durham, N.C.

# PROPERTY OPERATED.

Capital stock	\$100,000.00
Total length of lines (miles)	105

# Telephone Companies.

Name of Company.	Location of Office.
Albemarle Telephone Company	Albemarle, N. C.
American Telephone and Telegraph Company	New York, N.Y.
Ashboro Telephone Company	Ashboro N.C.
Battleboro Telephone Company	Battleboro, N. C.
Bessemer Telephone Company	Bessemer City, N. C.
Boone and Wilkesboro Telephone Company	Horton, N.C.
Burke County Telephone Company	Morganton, N. C.
Camden Telephone Company	Camden, N. C.
Carolina Telephone and Telegraph Company	Tarboro, N. C.
Catawba Telephone Company	Catawba, N.C.
Concord Telephone Company	Concord, N.C.
Dunn and Lillington Telephone Company	Dunn, N. C.
Edenton Telephoue Company	Edenton, N. C.
Elizabeth City Telephone Company	Elizabeth City, N. C.
Gastonia Telephone Company	Gastonia, N. C.
Greenville Telephone Company	Greenville, N.C.
Henderson Telephone Company	Henderson, N. C.
Interstate Telephone and Telegraph Company	Durham, N.C.
Lexington Telephone Company	Lexington, N.C.
Lumberton Telephone Company	Lumberton, N.C.
Marion Telephone Company	Marion, N.C.
Mebane-Ridgeville Telephone Company	Corbett, N.C.
Mocksville Telephone Company	Mocksville, N. C.
Pamilco and Beaufort Telephone Company	Aurora, N.C.
Pee Dee News Transit Company	Wadesboro, N. C.
Pittsboro and Moncure Telegraph Line	Pittsboro, N. C.
Rutherfordton Telephone Company	Rutherfordton, N.C.
Salisbury Telephone Company	Salisbury, N. C.
Southern Bell Telephone and Telegraph Company	New York, N. Y.

# TELEPHONE COMPANIES-Continued.

Name of Company.	Location of Office.
Statesville Telephone Company	Statesville, N. C.
Thomasville Telephone Company	Thomasville, N. C.
Tyrrell County Telephone Company	Columbia, N. C.
Washington and Hyde County Telephone Company	Pantego, N.C.
Wilkesboro Telephone Company	N. Wilkesboro, N.C.
Wilson and Carolina Telephone and Telegraph Company	Wilson, N. C.
Burlington Telephone Company	Graham, N. C.
Branning Manufacturing Company's Telephone	Edenton, N.C.
Oak Ridge and Stokesdale Telephone Company	Oak Ridge, N.C.
Pinetown Telephone Company	Pinetown, N.C.
Randleman Telephone Company	Randleman, N. C.
Reidsville Telephone Company	Reidsville, N.C.
Rockingham Telephone Company	Rockingham, N.C.

# Refrigerator Companies.

Name of Company.	Location of Office.
American Refrigerator Transit Company	St. Louis, Mo.
Anglo-American Refrigerator Car Company	Chicago, Ill.
Merchant's Dispatch Transportation Company	New York, N.Y.
Union Refrigerator Transit Company	St. Louis, Mo.
Cudahy Packing Company	South Omaha, Neb.
Plankinton Packing Company	Milwaukee, Wis.

# The Pullman Company.

#### OFFICERS.

Title.	Name.	Location of Office.
President	Robert T. Lincoln	Chicago, Il!.
Secretary	A.S. Weisenheimer	Chicago, Ill.
General Counsel	John S. Runnels	Chicago, Ill.
Assistant Counsel	L. E. McPherson	Chicago, Ili.
Capital stock		\$19, 299. 800
Total length of line over which ca	rs are run (miles)	
Length of line in North Carolina (	miles)	1, 27

# Southern Express Company.

# OFFICERS.

Title.	Name.	Location of Office.
Vice-President and General Manager	M. J. O'Brien	New York.
Vice-President	M. F. Plant	New York.
Traffic Manager	С. І. Цоор	Chattanooga, Tenn.
Superintendent Atlantic Division	W. J. Croswell	Charlotte, N.C.
Superintendent Piedmont Division	O. M. Sadler	Charlotte, N. C.

# EARNINGS-North Carolina.

Receipts	\$138,453.22	
Less railroad companies charges	62, 303. 95	<u>B </u>
Share of charges		\$76, 149. 27
Expenses		67, 759.49
Income from operation		8, 389.78

Name of Bank.	Location.	President.	Cashier.	Capital Stock.
STATE BANKS				
Bank of Alamance	Graham.	E. M. Armfield	Charles A. Scott	\$5,000.00
Bank of Chapel Hill	Chapel Hill	J.S. Carr	S. T. Peace	2,500.00
Bank of Edenton	Edenton	Julian Wood	George P. Folk	25,000.00
Bank of Enfield	Enfield	Geo.B.Curtis	W. H. McDonald	7, 500.00
Bank of Fayetteville	Fayetteville	H. W. Lilly	J.C. Haigh	184, 200.00
Bank of Fremont	Fremont	J. T. Hooks	Cutlar Lee	12,500.00
Bank of Granville	Oxford	E.T. White	H.G.Cooper	30,000.00
Bank of Greene*	Snow Hill	George W.Sugg_	J.A. Canfield	
Bank of Greenville	Green ville	R. L. Davis	James L. Little	25,000.00
Bank of Kinston	Kinston	E. F. Cox	R.C.Strong	21,000.00
Bank of Laurinburg	Laurinburg	A. L. James	Thos. J. Gill	20,000 00
Bank of Leaksville	Leaksville	W.R.Walker	A.E. Millner	10,000.00
Bank of Littleton	Littleton	J. H. Harrison	W.L. Powell	6,975.00
Bank of Lumberton	Lumberton	A. W. McLean	C. B. Townsend	20,000.00
Bank of Madison	Madlson	J. M. Galloway	J.O. Ragsdale	10,000.00
Bank of Maxton	Maxton	W. J. Edwards	T.O. Evans	20,000.00
Bank of Mooresville	Mooresville	S.C Rankin	Clarence McNeely _	15,000.00
Bank of Mount Olive	Mcunt Olive	Н. Ј. Роре	M.T. Brezeale	12,500.00
Bank of Murphy	Murphy	R.H.Hyatt	W.C.Kenyon	10,000.00
Bank of North Wilkesbore	N'rth Wilkesboro_	J.E. Finley	R. W. Gwynn	20, 000. 00
Bank of Pee Dee	Rockingham	T.C. Leak	W. L. Parsons	24, 950. 00
Bank of Plymouth	Plymouth	W. T. Old	Clarence Latham	12, 500.00
Bank of Randleman	Randleman	S. Bryant	J. H. Cole	4, 225.00
Bank of Randolph	Asheboro	O. R. Cox	W. J. Armfield, Jr	16,000.00
Bank of Reidsville	Reidsville	P. B. Johnson	C. N. Evans	50,000.00
Bank of Rocky Mount	Rocky Mount	Thos. H. Battle	L. F. Tillery	25,000.00
Bank of Sampson*	Clinton	L. A. Bethune		15,000.00
Bank of Smithfield	Smithfield	Allen K. Smith	Jno. O. Ellington	25,000.00
Bank of Springhope	Springhope	J. C. Braswell	J.S.Gorham	10,000.00
Bank of Tarboro	Tai boro	J. L. Shackleford _	Jo. J. Green	60, 000. 00
Bank of Thomasville	Thomasville	E. M. Armfield	J. L. Armfield	6, 500.00

# Banks, Officers, and Capital Stock.

378

\* Proposed.

# BANKS, OFFICERS, AND CAPITAL STOCK-Continued.

	,			
Name of Bank.	Location.	President.	Cashier.	Capital Stock.
STATE BANKS.				7.1
Bank of Washington	Washington	Seth Bridgman	Thos. J. Latham	\$5,000.00
Bank of Wayne	Goldsboro	E. B. Borden	W. E. Borden	125,000.00
Bank of Waynesville	Waynesville	Alden Howell	T. C. Skinner	40,000.00
Bank of Weldon	Weldon	W. E. Daniel	W.R.Smith	10,000.00
Battery Park Bank	Asheville	J. P. Sawyer	J.E. Rankin	100,000.00
Brevard Banking Company	Brevard	T. D. England	J. W. McMinn	15,000.00
Burlington Banking Co	Burlington	J.A. Davidson	J. C. Staley	10,000.00
Chatham, Moore and Har- nett Bank	Sanford	W. J. Edwards	S.P.Hatch.	15,000.00
Citizens Bank	Elizabeth City	O. M. Mullan	M. R. Griffin	25,000.00
Citizens Bank	Henderson	J.B.Owen	W. A. Hunt	45,000.00
Citizens Bank	New Bern	T.A.Green	H.M.Groves	50,000.00
Citizens Bank	Reidsville	H. R. Scott	L.R. Watt	50,000.00
Commercial Bank	Marion	W. A. Conley	George I. White	10, 000. 00
Commercial and Farmers Bank.	Raleigh	J.J. Thomas	B. S. Jerman	100,000.00
Davis & Wiley Bank	Salisbury	Theo. F. Kluttz	0. D. Davis	60,000.00
Farmers and Merchants Bank	Louisburg	Wm. Bailey	W. J. Byerly	20,000.00
Farmers and Merchants Bank	New Bern	L. F. Cutler	T. W. Dewey	75, 000. 00
Fidelity Bank	Durham	B. N. Duke	John F. Wiley	100,000.00
Greensboro Loan and Trust Company.	Greensboro	J. W. Fry	W. E. Allen	10,000.00
Merchants and Planters Bank	Milton	J.A. Hurdle	R. L. Walker	3, 700. 00
Morehead Banking Co	Durham	Q. E. Rauls	E. C. Murray	158,000.00
Mutual Aid Banking Co	New Bern	C.C Roach	John H. Fisher	780.92
Pamlico Banking and Insur- ance Company.	Tarboro	H. L. Staton	Job Cobb	33,396.00
Peoples Bank	Monroe	O.P. Heath	W. C. Wolfe	41, 100.00
Peoples Bank	Roxboro	J. A. Long	J.S. Bradsher	40,000.00
Pilot Bank and Trust Co	Pilot Mountain	G. O. Key	J. A. Stone	16,000.00
Planters Bank	Rocky Mount	J.C.Braswell	W. P. Hamilton	25,000.00
Southern Loan and Trust Co	Greensboro	E.P. Wharton	R.G. Vaughan	25, 000. 00
State Bank of Commerce	Hendersonville	Geo. H. P. Cole	J. A. Maddrey	30,000.00
Wachovia Loan and Trust Co-	Winston	F. H. Fries	H. F. Shaffner	200,000.00
PRIVATE BANKS.		and the second		
Bank of Carthage	Carthage	J. O. Black	Wm. Hayes	10,000.00
Bank of Dunn'	Dunn	L. J. Best	J. W. Purdie	125,000.00
Bank of Lenoir	Lenoir	G. W. F. Harper	J.H Beall	10,000.00
Bank of Lincolnton	Lincolnton		W. E. Grigg	8,000.00
Dank of Lincolnton	Ameomeom			0,000.00

# BANKS, QFFICERS AND CAPITAL STOCK-Continued.


Name of Bank.	Location.	President.	Cashier.	Capital Stock.
PRIVATE BANKS.				as press.
Bank of Red Springs	Red Springs	W. H. McDonald_		\$15,000.00
Bank of Rutherfordton	Putherfordton	D. F. Morrow	W.H. Morrow	10,000.00
Bank of Youngsville	Youngsville	J.B Perry	W.G.Riddick	4,000.00
Blanton, B. & Co., Bankers	Shelby	Chas. C. Blanton		25,000.00
Branch Banking Co	Wilson	H.G.Connor	J.C Hales	50,000.00
Buchanan, S. H., Banker	Jonesboro	S. H. Buchanan		15,000.00
Clayton Banking Co	Clayton	Ashley Horne	C. M. Thomas	10,000.00
Commercial Bank	Lenoir	T. J. Lutz	Otis P. Lutz	10,000.00
Commercial Bank	Rutherfordton	T. B. Twitty	J. F. Flock	9,684.58
Dime Bank	Kinston	Chas, F. Dunn		
Elm City Bank	Elm City	John L. Bailey	E. O. McGowan	10,000.00
Finch, Richardson & Co., Bankers.	Spring Hope			
Gardner & Jeffress, Bankers	Warrenton		J. M. Gardner:	10,000.00
Gastonia Banking Co	Gastonia		Jno. F. Love	20,000.00
Geyer, Charles T. & Sons, Bankers.	Southern Pines	Russell E. Geyer	Wm. T. Geyer	1,000.00
Gillam & Lyon, Bankers	Windsor			4,000.00
Hertford Banking Co	Hertford	J.Elmer White	·	3,000.00
Kings Mountain Bank	Kings Mountain_	F. Dilling	L. R. Hagood	5,000.00
Loftin, S. H., Banker	Kinston	S. H. Loftin	H.C.V. Peebles	
Merchants and Farmers Bank	Dunn	E.F. Young	V.L.Stephens	20,500.00
Rouse Bros	LaGrange		Jas. E. Carraway	4, 500.00
Scotland Neck Bank	Scotland Neck	A. McDowell	Frank P. Shields	5,000.00
Shuford's Bank	Newton	A. A. Shuford	A. H. Crowell	12,000.00
SAVINGS BANKS				
Cabarrus Savings Bank	Concord and Al- bemarle	D. F. Cannon	James C. Gibson	25, 000.00
Citizens' Savings Bank	Durham	J. S. Carr	W. H. Oakey	20, 432. 97
Guardian Security, Trust and Deposit Co	Wilmington	H.C.McQueen	F.W:Dick	29, 375. 00
Mechanics Dime Savings Bank.	Raleigh	Chas. E. Johnson.	B. R. Lacy	15,000.00
People's Five-Cent Savings Bank.	Greensboro	J. W. Scott	James A. Hodgin	
Piedmont Savings Bank	Winston	D. H. King	L. W. Pegram	5,000.00
Raleigh Savings Bank	Raleigh	John T. Pullen	James O. Litchford_	15,000.00
Salisbury Savings Bank	Salisbury	Lee S.Overman	W.F.Snider	35,000.00
Wilmington Savings and Trust Co	Wilmington	J.W. Norwood	C.E. Taylor, Jr	25,000.00

# Employees and Daily Average Compensation.

	Stati	on Agents		r Station Men.	En	iginemen.	Fi	iremen.	Cor	nductors.	Tr	Other ainmen	Ma	chinists	Ca	rpenters	sh	opmen		station premau	Tr	Other ackmen.	Swit	tch, Flag, atchmen	Tel Opt	egraph trators.	Emp	her do <b>yees</b> ,	
Name of Road.	No.	Average Wages	No	Average Wages,	No.	Average Wages.	No.	Average Wages.	No	Average Wages,	No	Average Wages.	No.	Average Wages,	No.	Average Wages,	No	Average Wages,	No.	Average Wages.	No	Average Wages.	No	Average Wages.	No	Average Wages,	No.	Average Wages,	Total.
Atlantic Coast Line Railroad	242	\$1.37	649	\$1.31	189	\$4.07	198	\$1.25	126	\$2.76	372	\$1.09	94	\$2.46	265	\$1.57	463	\$1.18	195	\$1.27	1,248	\$0.74	117	\$1.04	99	\$1.79	99	\$1.75	4, 300
Southern Railroad System in North Carolina	- 165	1.33	555	• 93	- 154	4,12	157	2, 38	119	3.46	369	1.29	72	2.55	207	1.39	230	1 79	176	1.27	935	77	144	1.45	139	1.69	261	• 97	3.68
SEABOARD AIR-LINE SYSTEM-																			1 -										
Carolina Central	35	1.39	61	1.05	25	3. 26	26	1.10	16	2.42	48	• 77			31	-51		**********	- 30		130		40		29	1.03	29	1,03	
Durham and Northern	4	1.95	8	,87	5	3.47	6	1.01	4	1.79	- 9	- 74							- 5	1.16	23	.60	8	.88		****		****	7
Georgia, Carolina and Northern													·						•								-		2
Raleigh and Gaston	23	1.49	59	• 57	22	3.24	23	1.04	15	1.99	46	. 81	75	2.54			273	1.63			143			,80	19	1,03		1.31	
Raleigh and Angusta	21	1.33	50	- 57	26	3+ 39	27	1,10	22	2.40	46	. 7			- 27	. 52			- 26							. 93		• 70	
Seaboard and Rosnoke	27	1.29	35	. 86	24	3-49	23	• 97	12	2.17	41	. 90			15	1.29			- 15	1.35	93	. 92	49	1.16	27	1.08	213	1.55	3, 14
IISCELLANEOUS ROADS-			1																										
Aberdeen and Rockfish	. 2	1.53			2		2		г		6		2						- 3		15							******	- 3
Aberdeen and Ashboro	12	1, 20			6	2.65	6	1.35	6	2,15	15	1.00	2	2,75	2	2.00	4	1, 50		1.30	1	. 75					5	1.00	
Atlantic and North Carolina	18	. 84	17	. 89	7	2.93	7	.83	4	2,00	9	.67	4	2.25	18	1.42	38	.96	9	1	45			.83	3	• 78	42	,80	
Ra'eigh and Cape Fear	5	53			- 1	1.92	1	1.00	1	.92	3	. 64							- 2	1.35	10	.73							-
Carthage	3		I		. 1		.1		1		3								- 2		. 12		- 1			*****			-
Cashie and Chowan			. 1		- 1		1										1										25		
Carolina and Northwestern	9	1.32	11	- 53	7	2.71	7	1.38	6	2.48	15	. 75	2	3 - 25	4	1.48	12	. 83	3 10		-			.76		1.50	11	. 65	
Egypt	1	1.40			1	1.35	1	.90			1	.65			- 2	1.16			- 1	1.32	4	.65	1	.83					
Durham and Charlotte																												*********	
Transylvania Railway	5	. 46	9	- 34	1	1.72	1	• 75	1	1,60	3	. 60															2	. 12	1
Caldwell and Northern					. 1	2.44	I	1, 16			- 3	-75	1	1, 22	- 1	- 95			1	1 1.44	4	4 .65					******		-
Atlanta, Knoxville and Northern																•••										****		**********	
Northampton and Hertford		. 96			. 1	1.50	I	.75	1	1.91	1	• 75							1	1.50							90	1.4	
Norfolk and Southern	34	1.15	46	1.28	16	2. 19	17	1.00	9	2.10	27	1.04	38	1.83	54	4 1.52	56	1.1.	4 21	1 1.54	8	7	15	5 1.37	5	1.45	90	1.4	1 3
New Hanover Transit Company			-																								22	1.3	
Norfolk and Western	18	1.37	17	. 88	33	3 97	38	1,98	16	3.73	28	2, 16	i	-			_ 10	1, 2,	5 11						1 .	1, 39	22	1.3	
Cape Fear and Northern	3	.71	1	- 75	2	2 2.61	2	. 75	1	1.92	2	• 75							3	2 1.34									
Moore County		• 33			- 2	1.87	2	. 75			- 8	. 70								1.25	1	5 • 70							
Red Springs and Bowmore																													
Suffolk and Carolina	8	. 77	2	1,06	3	3 2.75	3	1.00	3	1.79	4	1.00	1	2.25	5   3	2 2.00	3	1.0	•	3 1.75	21	o . 80		4 • 9;					
Warrenton		1.92	1	. 58	1	1.92	1	. 58																					
Wellington and Powelisville	3	. 77				1.50	2	1.00	2	1.50	3	, 85	5 1	2.88	3		5			2 1.25									
Wilmington Seacoast	1		2		- 1		- 1		- 1		- 1					1				1	-	4							
Winton																										. 55	11	.7	7
Sonth Carolina and Georgia		.78	3 4	.41		5 3.10	2	1.19	2	2, 50	4	1.03	3 2	2.43	3 1:	2 1.4	3 3	1.3	7	9 1.58	2	1 .68	5	2 .6		- 55			1,1
															1														

otal number of employees	12,891
ess employces on lines (in proportion to mileage) extending beyond the limits of the State	2,282
Tatal number amployees in North Catolina	10.609

Total number employees in North Carolina



Reports of the Condition of the State, Private and Savings Banks, at the Close of Business on September 5, 1900, as Appears from the Reports Filed in the Office of the Com-Mission.

#### BANK OF ALAMANCE, GRAHAM.

#### E. M. ARMFIELD, President.

#### CHAS. A. SCOTT, Cashier.

RESOURCES.		LIABILITIES.	
Loans and discounts Overdrafts United States bonds on hand North Carolina State bonds	5.12	Dividends unpaid	250 <b>. 06</b> 254. 62
All other stocks, bonds and mortgages_ Premium on bonds		Notes and bills rediscounted Bills payable	
Banking house, furniture and fixtures_ All other real estate owned Demand loans	580.00	Time certificates of deposit Deposits subject to check	28, 854.09
Due from banks and bankers Cash items	8,725.38 355.07	Due to banks and bankers Cashier's checks outstanding	130.90
Gold coin Silver coin, including all minor coin	1,000.00	Certified checks	
National bank notes and other U.S.	1,042.92		
notes Revenue stamps	2, 150.00		
Total	34, 589.66	Total	34, 589.66

# BANK OF CHAPEL HILL.

J.S. CARR, President.

JULIAN WOOD, President.

#### S.T. PEACE, Cashier.

RESOURCES.		LIABILITIES.	
Loans and discounts	\$14, 234.99	Capital stock paid in	\$2, 500.00
OverdraftsUnited States bonds			323.03
North Carolina State bonds All other stocks, bonds and mortgages_		Dividends unpaid Notes and bills rediscounted	
Premium on bonds		Bills payable	
Banking house, furniture and fixtures_ All other real estate owned		Time certificates of deposit Deposits subject to check	20, 474.40
Demand loans Due from banks and bankers	7, 301. 37	Due to banks and bankers	
Cash items Gold coin	1, 187. 70	Cashier's checks outstanding	441.98
Silver coin, including all minor coin currency		certified encers	
National bank notes and other U.S. notes			
Revenue stamps			
Total	23, 739. 41	Total	23, 739. 41

#### BANK OF EDENTON.

#### GEO. P. FOLK, Cashier

RESOURCES. Loans and discounts Overdraits. United states bonds North Carolina State bonds All other stocks, bonds and mortgages. Premium on bonds	1,000.00 16,500.00 500.00	LIABILITIES. Capital stock paid in Surplus fund Undivided profits Dividends unpaid Notes and bills rediscounted Bills payable	1,233.24
Banking house, furniture and fixtures_ All other real estate owned Demand loans		Time certificates of deposit Deposits subject to check Demand certificates of deposit	83,866.23
Due from banks and bankers Cash items		Due to banks and bankers Cashier's checks outstanding Certified checks	235.72
National bank notes and other U.S.	2,712.56		
notes Revenue stamps	4, 149.00		
Total	117, 484. 41	Total	117, 484. 41

#### BANK OF ENFIELD.

#### GEORGE B. CURTIS, President.

#### W. H. MCDONALD, Cashier.

RESOURCES.		LIABILITIES.	
Loans and discounts Overdrafts	\$55, 153.31 95.15	Capital stock paid in	\$7, 500. 00
United States bonds North Carolina State bonds		Undivided profits	3, 420. 88
All other stocks, bonds and mortgages. Premium on bonds	2,000.00	Notes and bills rediscounted	
Banking house, furniture and fixtures. All other real estate owned	333.81	Bills payable Time certificates of d posit Deposits subject to check	58, 501, 42
Demand loans Due from banks and bankers	7, 200. 88	Deposits subject to check Demand certificates of deposit Due to banks and bankers	
Cash items Gold coin	915.61 1,895.00	Cashier's checks outstanding	606, 69
Silver coin, including all minor coin currency	610, 23		
notes Revenue stamps	1,614.00 211.00	and the second of the	
Total	70,028.99	Total	70, 028, 99

#### BANK OF FAYETTEVILLE.

H. W. LILLY, President.

#### J.C. HAIGH, Cashier.

RESOURCES. Loans and discounts Overdrafts United States bonds North Carolina State bonds All other stocks, bonds and mortgages	3,000.00 18,627.16	LIABILITIES. Capital stock paid in Surplus fund Undivided profits Dividends unpaid Notes and bills rediscounted	12,621.71
Premium on bonds Banking house, furniture and fixtures All other real estate owned Demand loans Due f om banks and bankers Cash items Gold coin Silver coin, including all minor coin	495.00 9,050.00 11,033.47 74,179.90 1 055.25 8,477.50	Bills payable	194, 196. 91 1, 840. 15 796. 68
currency National bank notes and other U.S. notes Revenue stamps Total	5, 352. 50 12, 914. 00  393, 655. 45		

# BANK OF GRANVILLE, OXFORD.

#### E. T. WHITE, President.

#### H.G. COOPER, Cashier.

RESOURCES.		LIABILITIES.	
Loans and discounts Overdrafts United States bonds North Carolina State bonds	\$105,460 09 3,561.03	Capital stock paid in Surplus fund Ur divided profits Dividends unpaid	\$30,000.00 12,250.00 16,779.79
All other stocks, bonds and mortgages_	37,043.64	Notes and bills rediscounted	
Premium on bonds Banking house, furniture and fixtures_ All other real estate owned	404.82	Bills payable Time certificates of deposit Deposits subject to check	107, 976. 60
Demand loans Due from banks and bankers	10, 342.33	Demand certificates of deposit Due to banks and bankers	539.19
Cash items Gold coin	12,785.06	Cashier's checks outstanding Certified checks	1,95:.41
Silver coin, including all minor coin currency	te innet	30 BLC-8	
National bank notes and other U.S. notes			
Revenue stamps		Annual state of the second state of the	87 - 42 - 48 M N
Total	169, 496. 99	Total	169, 496, 99

# BANK OF GREENVILLE.

#### R. L. DAVIS, President.

#### JAS. L. LITTLE, Cashier.

RESOURCES.		LIABILITIES.	
Loans and discounts Overdrafts United States bonds North Carolina State bonds Ali other stocks, bonds and mortgages.		Capital stock paid in Surplus fund Undivided profits Dividends unpaid Notes and bills rediscounted	\$25,000.00 5,000.00 395.43
Premium on bouds		Bills payable Time certificates of deposit	27, 500.00
All other real estate owned Demand loans		Deposits subject to check Demand certificates of deposit	130, 271. 88
Due from banks and bankers Cash items Gold coin Silver coin, including all minor coin currency National bank notes and other U.S. notes	22, 707.44 .9, 606.90 252.50 638.46	Due to banks and bankers Cashier's checks outstanding Cert fied checks	25.67 266.83
Revenue stamps	132.88		
Total	188, 459. 81	Total	188, 459. 81

#### BANK OF KINSTON.

E. F. Cox, President.

R. C. STRONG, Cashier.

RESOURCES		LIABILITIES.	
Loans and discounts Overdrafts United States bonds	2,105.35	Capital stock paid in Surplus fund Undivided profits	\$21,000.00 7,875.00 5,727.30
North Carolina State bonds All other stocks, bonds and mortgages_ Premium on bonds Banking house, furniture and fixtures_	1,100.00	Dividends unpaid Notes and bills rediscounted Bills payable	6, 300, 00 10, 000, 00
All other real estate owned Demand loans	4,218.23	Time certificates of deposit Deposits subject to check Demand certificates of deposit	84,663.00
Due from banks and bankers Cash items Gold coin	12, 051, 62 228, 79 3, 005, 00	Due to banks and bankers Cashier's checks outstanding Certified checks	6, 299. 89 5, 522. 11
Silver coin, including all minor coin currency National bank notes and other U.S.	734.71		
Revenue stamps	6,6:1.00		
Total	147, 387. 30	Total	147,387.30

# BANK OF LAURINBURG.

#### A. L JAMES, President.

T. J GILL, Cashier

RESOURCES.		LIABILITIES.	
Loans and discounts Overdrafts United states bonds on hand North Carolina state bonds All other stocks, bonds and martgages. Premium on bonds. Banking house, furniture and fixtures. All other real estate owned Demand loans Due from banks and bankers Cash items Gold coin Silver coin, including all minor coin currency.	2, 571.85	Capital stock paid in Surplus fund Undivided profits Dividends unpaid Notes and bills rediscounted Bills payable Time certificates of deposit Deposits subject to check	40, 01 0. 00 156, 196. 30
National bank notes and other U. S notes Revenue stamps Total	2, 444. 00 238. 20 231, 779. 33	Total	231, 779. 33

# BANK OF LEAKSVILLE.

#### W. R. WALKER, President.

#### A. E. MILLNER, Cashier.

RESOURCES.		LIABILITIES.	
Loans and discounts Overdrafts United States bonds on hand North Carolina State bonds All other stocks, bonds and mortgages.	267.86	Capital stock paid in Surplus fund Undivided profits Dividends unpaid Notes, and bills rediscounted	\$10,000.00 1,000.00 823.50
Premium on bonds Banking house, furniture and fixtures_ All other real estate owned Demand loans Due from banks and bankers	385.00 185.00	Bills payable Time certificates of deposit Deposits subject to check Demand certificates of deposit Due to banks and bankers	20, 176. 11 24, 836. 33
Due from banks and bankers Cash items Gold coin Silver coin, including all minor coin currency	12, 496, 82 2, 648, 50 312, 35	Cashier's checks outstanding Certified checks	1.00 40.00
National bank notes and other U S notes	791.00		- 1
Total	56, 876. 94	Total	56,876.94

### BANK OF LEXINGTON.

G. W. MONTCASTLE, President.

	RESOURCES.		LIABILITIES	
	d discounts		Capital stock paid in Surplus fund	\$30, 000. 00
United St	ates bonds on hand rolina State bonds		Undivided profits Dividends unpaid	9,017.43
*All other	stocks, bonds and mortgages.	75.00	Notes and bills rediscounted Bills payable	
Banking	house, furniture and fixtures_ real estate owned	1,990.24	Time certificates of deposit Deposits subject to check	
Demand	loans		Demand certificates of deposit Due to banks and bankers	58, 562. 95
Cash iten	18	467.20	Cashier's checks outstanding	2,015.83 889.48
Silver coi	n, including all minor coin	2,790.00	Certified checks	
National	bank notes and other U.S.	1,217.88		
	stamps	5,126.00 180,00		
To	tal	178,932.73	Total	178,932.73
		1		

#### BANK OF LITTLETON.

#### J. H. HARRISON, President.

#### W. L. POWELL, Cashier.

RESOURCES.		LIABILITIES.	
Loans and discounts	\$14,424.45	Capital stock paid in	\$6,975.00
Overdrafts United States bonds on hand	958.27	Surplus fund Undivided profits	317.77
North Carolina State bonds		Dividends unpaid	517.77
All other stocks, bonds and mortgages.		Notes and bills rediscounted	
Premium on bonds Banking house, furniture and fixtures_	371.35		
All other real estate owned		Deposit subject to check	19,742 95
Demand loans Due from banks and bankers		Demand certificates of deposit Due to banks and bankers	
Cash items	6,468.89 62.50	Cashier's checks outstanding	
Gold coin	1,000.00	Certified checks	-41.73
Silver coin, including all minor coin			
National bank notes and other U. S.	1,707.99	The second real and the second real second	
notes	2,184.00		
Revenue stamps			
Total	27,177.45	Total	27, 177. 45
	1	and the second second second second second	

2-25

#### BANK OF LUMBERTON.

#### A. W. MCLEAN, President.

#### C. B. TOWNSEND, Cashier.

RESOURCES. Loans and discounts Overdrafts United States bonds on hand North Carolina State bonds All other stocks, bonds and mortgages_ Premium on bonds Banking house, furniture and fixtures. All other real estate owned Demand loans Demand loans Due from banks and bankers Gold coin Silver coin, including all minor coin currency National bank notes and other U. S. notes Revenue stamps	2, 340. 29 	Dividends unpaid Notes and bills rediscounted	98, 325 <b>. 79</b>
Total	127,822.73	Total	127, 822. 73

### BANK OF MADISON.

#### J. M. GALLOWAY, President.

W. J. EDWARDS, President.

#### J. O. RAGSDALE, Cashier.

RESOURCES.	\$24, 832. 76	LIABILITIES. Capital stock paid in	\$10,000.00
Overdrafts United States bonds North Carolina State bonds All other stocks, bonds and mortgages_		Dividends unpaid Notes and bills rediscounted	1,009.26
Premium on bonds Banking house, furniture and fixtures_ All other real estate owned Demand loans	1,275.64	Bills payable Time certificates of deposit Deposits subject to check Demand certificates of deposit	4, 765.00
Due from banks and bankers Cash items Gold coin	7,768.61	Due to banks and bankers Cashier's checks outstanding Certified checks	246. 78 163. 38
Silver coin, including all minor coin currency	623.02 2,610.00		
Revenue stamps Total		Total	39, 232. 49

# BANK OF MAXTON.

4

#### T. O. EVANS, Cashier.

RESOURCES.		LIABILITIES.	
Loans and discounts		Capital stock paid in Surplus fund	
United States bonds on hand North Carolina State bonds		Undivided profits	39.98
All other stocks, bonds and mortgages_		Notes and bills rediscounted	
Premium on bonds Banking house, furniture and fixtures_	812.04		
All other real estate owned Demand loans	11,000.00	Demand certificates of deposit Due to banks and bankers	
Due from banks and bankers Cash items		Cashier's checks outstanding	218.85
Gold coin	4, 643. 59		
Revenue stamps Current	10.00 22.20		
Total	47, 080. 47	Total	47, 080. 47

# 386

### REPORT ON CONDITION OF STATE BANKS.

#### BANK OF MURPHY.

#### R.H. HYATT, President.

#### W.C.KENYON. Cashier.

Resources.		Liabilities.	
Loans and discounts	\$27,619.84	Capital stock	\$10,000.00
Overdrafts	413.42	Surplus fund	
United States bonds North Carolina State bonds		Undivided profits Dividends unpaid	755.26
All other stocks, bonds and mortgages.	3,000.00	Notes and bills rediscounted	
Premium on bonds		Bills payable	
Banking house, furniture and fixtures_	850.00	Time certificates of deposit	
All other real estate owned		Deposits subject to check	
Demand loans		Demand certificates of deposit	2, 167. 70
Due from banks and bankers	17, 573. 55	Due to banks and bankers	
Cash items Gold coin	343.44	Cashier's cheeks outstanding	83.85
Silver coin, including all minor coin	545.00	Certified checks	
currency	1,004.37		
National bank notes and other U.S.	,		
notes	4, 132.00		
Revenue stamps			
Total	55, 481.62	Total	55, 481, 62
A Otalissississississississississississississ	33,401.02	1 Vta1=	33,401.02

#### BANK OF NORTH WILKESBORO.

J.E. FINLEY, President.

#### R. W. GWYN, Cashier.

RESOURCES.		LIABILITIES.	
Loans and discounts	\$81,749.06	Capital stock paid in	\$20,000.00
Overdrafts	237.60	Surplus fund	1,700.00
United States bonds North Carolina State bonds		Undivided profits	829.10
All other stocks, bonds and mortgages_	2,000.00	Dividends unpaid Notes and bills rediscounted	
Premium on bonds	2,000.00	Bills payable	
Banking house, furniture and fixtures_	4,900.00	Time certificates of deposit	19, 548.99
All other real estate owned		Deposits subject to check	71,977.35
Demand loans	180.00	Demand certificates of deposit	
Due from banks and bankers	21,268.34	Due to banks and bankers	2, 176. 44
Cash items	409.78	Cashier's checks outstanding	
Gold coin Silver coin, including all minor coin	3,680.00	Certified checks	
currency	489.10		
National bank notes and other U.S.	409.10		
notes	1,318.00		
Revenue stamps			
Total	116, 231. 88	Total	116, 231. 88

# BANK OF PEE DEE, ROCKINGHAM.

· T. C. LEAK, President.

#### W. L. PARSONS, Cashier.

RESOURCES.	-	LIABILITIES.	
Loans and discounts Overdrafts United States bonds North Carolina State bonds All other stocks, bonds and mortgages.	\$148, 890. 65 6, 825. 10 	Capital stock paid in Surplus fund Undivided profits Dividends unpaid* Notes and bills rediscounted	\$24,950.00 15,000.00 5,513.64 35.00
Premium on bonds Banking house, furniture and fixtures. All other real estate owned Demand loans Due from banks and bankers		Bills payable Time certificates of deposit Deposits subject to check Demand certificates of deposit Due to banks and bankers	15, 307. 93 194, 530. 08 138. 84
Cash items. Gold coin. Silver coin, including all minor coin currency. National bank notes and other U.S.	12, 500.00	Cashier's checks outstanding Certified checks	τ, 550. 84
Revenue stamps	11, 500.00 141.00		
Tota1	257, 026. 33	Total	257, 026. 33

# BANK OF RANDLEMAN.

#### S. BRYANT, President.

#### J. H. COLE, Cashier

RESOURCES.	1	LIABILITIES.	
Loans and discounts Overdrafts	\$3,833.80	Capital stock paid in	\$4, 225.00
United States bonds North Carolina State bonds		Dividends unpaid	1 54.89
All other stocks, bonds and mortgages_ Premium on bonds		Bills payable	
Banking house, furniture and fixtures_ All other real estate owned		Time certificates of deposit Deposits subject to check	8,060,12
Demand loans Due from banks and bankets Cash items	7,031.46	Demand certificates of dcposit Due to banks and bankers Cashier's checks outstanding	371.97
Gold coin Silver coin, including all minor coin	1, 503. 52	Certified checks	263.80
currency		and the second second second second	
notesRevenue stamps	13.00	the state have been been been been been been been be	
Expense account	275.20	errore errore	Sea on a sea Se
Total	13,075.78	Tota1	13,075.78

# BANK OF RANDOLPH, ASHEBORO.

#### O. R. Cox, President

# W. J. ARMFIELD. Cashier.

RESOURCES.		LIABILITIES.	
Loans and discounts		Capital stock paid in	
Overdrafts		Surplus fund	8,000-00
United States bonds		Undivided profits	262.08
North Carolina State bonds		Dividends unpaid Notes and bills rediscounted	
All other stocks, bonds and mortgages_ Premium on bonds		Roles and bills rediscounted	
Banking house, furniture and fixtures.		Bills payable Time certificates of deposit	
All other real estate owned	1,011.99	Deposits subject to check	102 800 78
Demand loans		Demand certificates of deposit	103,000.70
Due from banks and bankers	15, 622, 23	Due to banks and bankers	
Cash items	197.80	Cashier's checks outstanding	176.76
Gold coin	332.50	Certified checks	
Silver coin, including all minor coin	and the state of the		100 00 00 00 00 100 100 100 100 100 100
currency	1,246.97	the second of the second of the second of the	and the second
National bank notes and other U.S.			
notes	4,901.00	and the second second second second	
Revenue stamps	21.95		
Sight bills	143.52		
Total	128, 239.62	Total	128, 239. 62

#### BANK OF REIDSVILLE.

#### P. B. JOHNSTON, President.

#### C. N. EVANS, Cashier.

RESOURCES.		LIABILITIES	
Loans and discounts Overdrafts		Capital stock paid in Surplus fund	\$50, 000. 00
United States bonds North Carolina State bonds		Undivided profits Dividends unpaid	5, 070. 79
All other stocks, bonds and mortgages_		Notes and bills rediscounted	
Premium on bonds Banking house, furniture and fixtures_	9,175.81	Bills payable Time certificates of deposit	9, 500. 00 27, 506. 34
All other real estate owned Demand loans		Deposits subject to check Demand certificates of deposit	
Due from banks and bankers Cash items	4, 830. 92 2, 185. 84	Due to banks and bankers Cashier's checks outstanding	114.59
Gold coin, Silver coin, including all minor coin	777.00	Certified checks	100.00
currency National bank notes and other U.S.	659.99	the second s	
notes, Revenue stamps	2,6c4.00	The second second second second	
Total	154,412.67	Tota1	154,412.67

#### BANK OF ROCKY MOUNT.

THOMAS H. BATTLE, President.

.

#### L.F.TILLERY, Cashier.

RESOURCES.		LIABILITIES.	
Loans and discounts Overdrafts	\$119,799.69	Capital stock paid in Surplus fund	
United States bonds North Carolina State bonds		Undivided profits Dividends unpaid Notes and bills rediscounted	8,645,39
All other stocks, bonds and mortgages_ Premiums on bonds		Bills payable	
Banking house, furniture and fixtures_ All other real estate owned		l'ime certificates of deposit Deposits subject to check	144.407.64
Demand loans Due from banks and bankers Cash items	29, 418. 24	Demand certificates of deposit Due to banks and bankers Cashier's checks outstanding	
Gold coin Silver coin, including all minor coin	4,955-93 4,731-50	Certified checks	202.95
currency National bank notes and other U. S.	2,085.48		
notes Revenue stamps			
Tota1	178,355.98	Total	178, 355.98

### BANK OF SMITHFIELD.

#### ALLEN K. SMITH, President.

#### JOHN O. ELLINGTON, Cashier.

RESOURCES.		LIABILITIES.	a mail and
Loans and discounts Overdrafts	\$67, 244. 73	Capital stock paid in Surplus fund	\$25,000.00
United States bonds North Carolina State bonds All other stocks, bonds and mortgages_		Undivided profits Dividends unpaid	2,079.43
Premium on bonds Banking house, furniture and fixtures,			5,000,00
All other real estate owned		Deposits subject to check Demand certificates of deposit	67,926.34
Due from banks and bankers Cash items	11,761.06 902.30	Due to banks and bankers Cashier's checks outstanding	
Gold coin Silver coin, including all minor coin	2,900.00	Certified checks	
National bank notes and other U.S. notes	1,440.31 5,288.00		
Revenue stamps		in the second	
Total	100, 365. 77	Tota1	100, 365. 77

#### BANK OF SPRING HOPE.

#### J. C. BRASWELL, President.

# J.S. GORHAM, Cashier.

A second second	LIABILITIES.	
\$25, 536.06	Capital stock paid in	\$10,000.00
	Undivided profits Dividends unpaid	414.8T
	Bills payable	7,000.00
	Deposits subject to check	5,010.00 14,628.82
9, 231. 28 323. 51	Due to banks and bankers Cashier's checks outstanding	2, 182.41 30.00
1,377.50	Certified checks	
1, 2/1, 00		
39, 266. 04	Total	39, 266.04
	02 781.64 9,231.28 323.51 1,377.50 745.03 1,271.00	\$25, 536.06       Capital stock paid in

#### BANK OF TARBORO.

J. L. SHACKLEFORD, President.

# Jo. J. GREEN, Cashier.

RESOURCES.	and a set	LIABILITIES.	
Loans and discouuts	\$97,150.74	Capital stock paid in	\$60,000.00
Overdrafts United States bonds on hand		Surplus fund	5, 521.09
North Carolina State bonds		Undivided profits Dividends unpaid	
All other stocks, bonds and mortgages.		Notes and bills rediscounted	
Premium on bonds		Bills payable	
Banking house, furniture and fixtures_		Time certificates of deposit	7,600.00
All other real estate owned	2,066.41	Deposits subject to check Demand certificates of deposit	61, 830. 39
Due from banks and bankers	15,950.30	Due to banks and bankers	
Cash items	708.81	Cashier's checks outstanding	
Gold coin		Certified checks	
Silver coin, including all minor coin	0		
currency National bank notes and other U. S	890.22		
notes	6,200.00		
Miscellaneous	28, 626, 92		
Total	154,951.48	Total	154,951.48

# BANK OF THOMASVILLE.

E. M. ARMFIELD, President.

#### J. L. ARMFIELD, Cashier.

RESOURCES.	and the second sec	LIABILITIES.	
Loans and discounts		Capital stock paid in	\$6, 500.00
Overdrafts United States bonds on hand		Surplus fund Undivided profits	859.94
		Dividends unpaid	059-94
All other stocks, bonds and mortgages.		Notes and bills rediscounted	
Premium on bonds			
Banking house, furniture and fixtures_	600.00	Time certificates of deposit	
All other real estate owned		Deposits subject to check	43, 649. 25
Demand loans		Demand certificates of deposit	
Due from banks and bankers		Due to banks and bankers	
Cash items	208.80	Cashier's checks outstanding	
Gold coin Silver coin, including all minor coin	797.50	Certified checks	
currency	534.31		
National bank notes and other U.S.	534.51		
notes	1, 122.00		
Revenue stamps			
Total	52, 496. 82	Total	52, 496.82

#### BANK OF WASHINGTON.

#### SETH BRIDGMAN, President

#### THOS. J. LATHAM, Cashier.

RESOURCES.	Terrore and	LIABILITIES.	
Loans and discounts Overdrafts United States bonds on hand North Carolina State bonds All other stocks, bonds and mortgages. Fremum on bonds Banking house, furniture and fixtures. All other real estate owned Demand loans Due from banks and bankers Cash items Gold coin Silver coin, including all minor coin currency National bank notes and other U. S. notes	8,000.00 6,070.81	Capital stock paid in Surplus fund Undivided profits Notes and bills rediscounted Bills payable Time certificates of deposit Deposits subject to check Demand certificates of deposit Due to banks and bankers Cashier's checks outstanding Certified checks	2,188,12 6,00 
Revenue stamps Total		Total	169, 011. 26

#### BANK OF WAYNE, GOLDSBORO.

#### E. B. BORDEN, President.

#### W. E. BORDEN, Cashier.

Overdrafts         United States bonds         North Carolina State bonds         All other stocks, bonds and mortgages         Premium on bonds         Banking house, furniture and fixtures.         All other real estate owned         Demand loans         Due from banks and bankers         Cash items         Gold coin         Silver coin, including all minor coin         currency         National bank notes and other U.S.         notes		LIABILITIES. Capital stock paid in Surplus fund Undivided profits Dividends up paid Notes and bills rediscounted Bills payable Time ceriificates of deposit Deposits subject to check Demand ceriificates of deposit Due to banks and bankers Cashier's checks outstanding Certified checks	\$125,000.00 40,000.00 17,513.39 459.00 8,000.00 17,323.12 210,155.52 41,019.51
10tal	459, 470. 54	1 ota1	459,470.54

#### BANK OF WAYNESVILLE.

ALDEN HOWELL, President.

#### T.C. SKINNER, Cashier.

RESOURCES,		LIABILITIES.	
Loans and discounts Overdrafts United States bonds North Carolina State bonds	1,872.39	Capital stock paid in Surplus fund Undivided profits Dividends unpaid	1, 343, 31
All other stocks, bonds and mortgages_ Premium on bonds		Notes and bills rediscounted Bills payable	5,340.00
Banking house, furniture and fixtures_ All other real estate owned Demand loans	4,411.32	Time certificates of deposit Deposits subject to check Demand certificates of deposit	63, 763. 91 15, 533. 30
Due from banks and bankers Cash items Gold coin		Due to banks and bankers Cashier's checks outstanding Certified checks	1,091.87 160.68 70.03
Silver coin, including all minor coin currency	498.05		70.03
National bank notes and other U.S. notes Revenue stamps	4,902.00 73.97		
Total	137, 303. 10	Tota1	137,303.10

#### BANK OF WELDON.

#### W. E. DANIEL, President.

#### W. R. SMITH, Cashier.

RESOURCES.		LIABILITIES.	
Loans and discounts Overdrafts United States bonds North Carolina State bonds	\$72,870.44 687.82 2,400.00 15,000.00	Capital stock paid in Surplus fund Undivided profits Dividends unpaid	1, 269.90
All other stocks, bonds and mortgages. Premium on bonds		Notes and bills rediscounted Bills payable	
Banking house, furniture and fixtures. All other real estate owned	500.00	Time certificates of deposit Deposits subject to check	
Demand loans Due from banks and bankers		Demand certificates of deposit Due to banks and bankers	
Cash items		Cashier's checks outstanding	
Gold coin Silver coin, including all minor coin currency	1, 569.00	Certified checks	
National bank notes and other U.S. notes Revenue stamps	7,807.83		
Total	132, 315. 14	Total	132, 315. 14

.

# BATTERY PARK BANK, ASHEVILLE.

#### JAS. P. SAWYER, President.

#### J. E. RANKIN, Cashier.

RESOURCES.		LIABILITIES.	
	\$408, 708. 50	Capital stock paid in	\$100,000.00
Overdrafts	4,649.33	Surplus fund Undivided profits	18 014 88
United States bonds North Carolina State bonds		Dividends unpaid	
All other stocks, bonds and mortgages_ Premium on bonds	1,126.00	Dividends unpaid Notes and bills rediscounted Bills payable	
Banking house, furniture and fixtures_	17,457.76	Time certificates of deposit	
All other real estate owned	12,735.02	Deposits subject to check	607,891.05
Demand loans Due from banks and bankers	195,844.41	Demand certificates of deposit Due to banks and bankers	8 172 21
Cash items		Cashier's checks outstanding	
Gold coin	11,615.00	Certified checks	
Silver coin, including all minor coin currency	9, 500. 14	and the second s	
notes	52,958.00		
Other sources	5,643.21		
Tota1	749, 278. 24	Total	749, 278. 24

#### BREVARD BANKING COMPANY.

T. D. ENGLAND, President.

J. W. MCMINN, Cashier.

RESOURCES.	•	LIABILITIES.	
Loans and discounts Overdrafts		Capital stock paid in Surplus fund	\$15,000.00
United States bonds North Carolina State bonds		Undivided profits	612.63
All other stocks, bonds and mortgages. Premium on bonds		Dividends unpaid Notes and bills rediscounted Bills payable	
Banking house, furniture and fixtures_	318.56	Time certificates of deposit	
All other real estate owned Demand loans	1,025.00	Deposits subject to check Demand certificates of deposit	
Due from banks and bankers	16, 594. 37	Due to banks and bankers	
Cash items Gold coin	564.00 1,400.00	Cashier's checks outstanding Certified checks	
Silver coin, including all minor coin currency	<b>498.5</b> 8	and set and a loss	
National bank notes and other U.S. notes	3,841.00		
Revenue stamps			
Total	42,855.19	Total	42, 855. 19

#### BURLINGTON BANKING COMPANY.

J. A. DAVIDSON, President.

J.C. STALEY, Cashier.

RESOURCES.		LIABILITIES.	
Loans and discounts Overdrafts United States bonds on hand North Carolina State bonds All other stocks, bonds and mortgages_		Capital stock paid in Surplus fund Undivided profits Dividends unpaid Notes and bills rediscounted	\$10,000.00 1,500.00 797.95
Premium on bonds		Bills payable Time certificates of deposit	5,000.00
Banking house, furniture and fixtures. All other real estate owned Demand loaps		Deposits subject to check Demand certificates of deposit	48, 197. 77
Due from banks and bankers	23,091.81	Due to banks and bankers	
Cash items Gold coin Silver coin, including all minor coin	1,092.22 52.50	Cashier's checks outstanding Certified checks	9, 732. 74
currency National bank notes and other U.S.	1,407.06	1 a standard and articles in	
Revenue stamps	2, 827.00		
Total	75, 228.46	Total	75, 228.46

#### CHATHAM, MOORE AND HARNET BANK, SANFORD.

W. J. EDWARDS, President.

S. P. HATCH, Cashier.

RESOURCES.	1	LIABILITIES.	
Loans and discountsOverdrafts Overdrafts United States bonds on hand North Carolina State bonds	\$39, 718. 56 322. 37	Capital stock paid in Surplus tund Undivided profits Dividends unpaid	\$15, 000, 00 635, 32 172, 92
All other stocks, bonds and mortgages. Premium on bonds Banking house, furniture and fixtures_	1,047.00	Dividends unpaid Notes and bills rediscounted Bills payable Time certificates of deposit	
All other real estate owned Demand loans Due from banks and bankers	6, 704. 59 5, 300. 00 13, 382. 80	Deposits subject to check Demand certificates of deposit Due to banks and bankers	49,607.29
Cash items		Cashier's checks outstanding Certified checks	1,259.46
Silver coin, including all minor coin currency	3, 230. 95		
Revenue stamps			
Total	70,268.20	Total	70, 268. 20

### CITIZENS BANK OF ELIZABETH CITY.

O. M'MULLAN, President.

M. R. GRIFFIN, Cashier.

RESOURCES.		LIABILITIES.	
Loans and discountsOverdrafts Overdrafts United States bonds on hand North Carolina State bonds		Capital stock paid in Surplus fund Undivided prcfits Dividends uppaid	1,000.00
All other stocks. bonds and mortgages, Premium on bonds	4,990.07	Dividends unpaid Notes and bills rediscounted Bills payable	
Banking house, furniture and fixtures. All other real estate owned Demand loans		Time certificates of deposit Deposits subject to check Demand certificates of deposit	102, 158. 36
Due from banks and bankers Cash items Gold coin	22, 246. 16	Due to banks and bankers Cashier's checks outstanding Certified checks	13.14
Silver coin, including all minor coin currency	1,094.81		30.00
National bank notes and other U. S. notes Revenue stamps	8,115.00		
Total	129,223.44	Total	129, 223. 44

#### CITIZENS BANK, HENDERSON.

#### J. B. OWEN, President.

W.A.HUNT, Cashier.

RESOURCES.		LIABILITIES.	
Loans and discounts Overdrafts United States bonds on hand North Carolina State bonds All other stocks, bonds and mortgages.		Capital stock Surplus fund Undivided profits Dividends unpaid Notes and bills rediscounted	3,993.11
Premium on bonds Banking house, furniture and fixtures_ All other real estate owned Demand loans	1, 846. 36	Bills payable Time certificates of deposit Deposits subject to check Demand certificates of deposit	245, 339.96
Due from banks and bankers Cash items Gold coin Silver coin, including all minor coin	125, 321. 36	Due to banks and bankers Cashier's checks outstanding Certified checks	518.76 103.52
currency National bank notes and other U.S. notes Revenue stamps	1,364.02 11,176.00 136.39		
Due from U.S. Mint Total	100.00 304,955.35	Total	304, 955 <b>. 3</b> 5

#### CITIZENS BANK, NEW BERN.

#### T.A. GREEN, President.

#### H.M.GROVES, Cashier.

RESOURCES.		LIABILITIES.	
Loans and discounts	\$113, 581.95	Capital stock paid in Surplus fund	\$50,000.00
United States bonds		Undivided profits	6,000.00 9,654.55
North Carolina State bonds All other stocks, bonds and mortgages.		Dividends unpaid Notes and bills rediscounted	
Premium on bonds	5, 525, 00	Bills payable	15,000.00
Banking house, furniture and fixtures_ All other real estate owned	6,934.00 2,936.03	Time certificates of deposit Deposits subject to check	25, 267.94
Demand loans		Demand certificates of deposit	72,271.33
Due from banks and bankers Cash items	41,093.38 1,115.93	Due to banks and bankers Cashier's checks outstanding	2, 228.15
Gold coin	1, 124.00	Certified checks	409.70
Silver coin, including all minor coin currency	1,570.65		
National bank notes and other U.S.	1,370.03	the set of the second sec	
notes Revenue stamps	4,042.00		
Total	180, 831.71	Total	180, 831.71

# CITIZENS BANK, REIDSVILLE.

H. R. SCOTT, President.

R. L. WATT, Cashier.

RESOURCES.		LIABILITIES.	
Loans and discounts Overdrafts		Capital stock paid in Surplus fund	\$50,000.00
United States bonds North Carolina State bonds		Undivided profits Dividends unpaid	47,352.02
All other stocks, bonds and mortgages_ Premium on bonds			3,000.00
Banking house, furniture and fixtures_ All other real estate owned		Time certificates of deposit Deposits subject to check	25, 799.85
Demand loans Due from banks and bankers	3,000,00	Demand certificates of deposit Due to banks and bankers	
Cash items Gold coin	599•37 1,850.00	Cashier's checks outstanding Certified checks	33.44
Silver coin, including all minor coin currency	1, 132, 21		
National bank notes and other U.S. notes	3,719.00	- The second second second second	
Revenue stamps			
Total	200, 276. 39	Total	200, 276. 39

#### COMMERCIAL BANK, MARION.

#### W.A.CONLEY, President.

#### GEO. I. WHITE, Cashier.

RESOURCES.		LIABILITIES	
Loans and discounts		Capital stock paid in	
Overdrafts	1,003.30	Surplus fund	\$10,000.00
United States bonds North Carolina State bonds		Undivided profits	4,400.00
North Carolina State bonds		Dividends unpaid	1,701.09
All other stocks, bonds and mortgages.		Notes and bills rediscounted	
Premium on bonds		Bills payable	
Banking house, furniture and fixtures_		Time certificates of deposit	
All other real estate owned		Deposits subject to check	
Demand loans Due from banks and bankers		Demand certificates of deposit Due to banks and bankers	
Cash items		Cashier's checks outstanding	
Gold coin	I,000.00	Certified checks	
Silver coin, including all minor coin	1,000.00		
currency	925. 23		
National bank notes and other U.S.	923.23	and the second se	
notes	2,500.00	and the second se	
Revenue stamps			
		and the second se	
Tota1	62,074.44	Total	62,074.44

#### COMMERCIAL AND FARMERS BANK, RALEIGH.

#### J. J. THOMAS, President.

#### B.S. JERMAN, Cashier,

RESOURCES.	1	LIABILITIES.	
Loans and discounts Overdrafts United States bonds North Carolina State bonds		Capital stock paid in Surplus fund Undivided profits Dividends unpaid	\$100,000.00 20,000.00 18,779.85
All other stocks, bonds and mortgages_ Premium on bonds		Notes and bills rediscounted Bills payable	14,000.00
Banking house, furniture and fixtures. All other real estate owned Demand loans	13,998.31 9,420.97	Time certificates of deposit Deposits subject to check Demand certificates of deposit	376, 045. 10
Due from banks and bankers Cash items Gold coin Silver coin, including all minor coin	86, 226 80 5, 282.46 11, 837.50	Due to banks and bankers Cashier's checks outstanding Certified checks	33,643.83 1,795.61
currency National bank notes and other U.S.	2, 795. 25		
Revenue stamps	12,009.00		
Total	564, 264, 39	Total	564, 264. 39

#### DAVIS & WILEY BANK, SALISBURY.

THEO. F. KLUTTZ, President.

O. D. DAVIS, Cashier.

RESOURCES.		LIABILITIES.	
Loans and discounts Overdrafts United States bonds North Carolina State bonds	7, 595. 71	Capital stock paid in Surplus fund Undivided profits Dividends unpaid	\$60,000,00 15,000,00 2,325.95
All other stocks, bonds and mortgages_ Premium on bonds	15,000.00	Notes and bills rediscounted Bills payable	
Banking house, furniture and fixtures. All other real estate owued Demand loans	3,000.00	Time certificates of deposit Deposits subject to check Demand certificates of deposit	153, 641.14
Due from banks and bankers Cash items Gold coin	18,707.77 3,687.36	Cashier's checks outstanding Certified checks	5,015.41 14,278.81
Silver coin, including all minor coin currency	10, 220.00 3,636.47	Certified checks	
National bank notes and other U.S. notes Revenue stamps	17,760.00		
Total	250, 261, 31	Total	250, 261. 31

#### FARMERS AND MERCHANTS BANK, LOUISBURG.

WM. BAILEY, President.

### W. J. BYERLY, Cashier.

RESOURCES.	-	LIABILITIES	
Loans and discounts	\$85,666.62	Capital stock paid in	\$20,000.00
Overdrafts United States bonds	1,843.85	Surplus fund Undivided profits	4,625.64
North Carolina State bonds	3,000.00	Dividends unpaid	4,025.04
All other stocks, bonds and mortgages_	3, 168. 55	Notes and bills rediscounted	
Premium on bonds Banking house, furniture and fixtures_	410.00	Bills payable Time certificates of deposit	33, 500, 00 5, 837, 91
All other real estate owned		Deposits subject to check	41,257.98
Demand loans Due from banks and bankers	2, 542. 27	Demand certificates of deposit Due to banks and bankers	
Cash items	880.01	Cashier's checks outstanding	30.92
Gold coin Silver coin, including all minor coin	262,50	Certified checks	
currency	2,318.46		
National bank notes and other U.S.	2 000 00		
notes Revenue stamps	2,000.00		
		17-4-3	
Total	105, 252.45	Total	105, 252. 45

# FARMERS AND MERCHANTS BANK, NEW BERN.

#### L. F. CUTLER, President.

T. W. DEWEY, Cashier.

RESOURCES.	San Carlos and	LIABILITIES.	
	\$138, 295.45	Capital stock paid in	\$75,000.00
Overdrafts United States bonds on hand	5, 555.16	Surplus fund	10,000.00
North Carolina State bonds	2,150.00	Undivided profits Dividends unpaid	1,004.90
All other stocks, bonds and mortgages_	606.39	Notes and bills rediscounted	
Premium on bonds		Bills pavable	
Banking house, furniture and fixtures_		Time certificates of deposit	
All other real estate owned		Deposits subject to check	135, 510.71
Demand loans		Demand certificates of deposit Due to banks and bankers	462.30
Due from banks and bankers		Due to banks and bankers	5,591.96
Cash items		Cashier's checks outstanding	
Gold coin	2,140.00	Certified checks	
Silver coin, including all minor coin			
currency	1,724.41		
National bank notes and other U.S.			
notes	14,173.00		
Revenue stamps			
	0 (	173 · · · ·	
Total	228, 169. 95	Total	228, 169.95

#### FIDELITY BANK, DURHAM.

B. N. DUKE, President.

#### JNO. F. WILEY, Cashier.

RESOURCES.		LIABILITIES.	Course and
Loans and discounts Overdrafts United States bonds on hand North Carolina State bonds All other stocks, bonds and mortgages. Premium on bonds Banking house, furniture and fixtures. All other real estate owned Demand loans Demand loans Oen banks and bankers Cash items Gold coin Silver coin, including all minor coin currency National bank notes and other U. S. notes	98, 462. 50 2, 000. 00 3, 595. 00 2, 000. 00 68, 023, 32	Capital stock paid in Surplus fund Dividends unpaid Notes and bills rediscounted Bills payable Time certificates of deposit Deposits subject to check Demand certificates of deposit Due to banks and bankers Cashier's checks outstanding Certified checks	50,000.00 14,266,51 467.00 
Total	787, 156. 78	Total	787,156.78

#### GREENSBORO LOAN AND TRUST COMPANY.

#### J. W. FRY, President.

#### W. E. ALLEN, Cashier.

RESOURCES.		LIABILITIES.	
Loans and discounts Overdrafts North Carolina State bonds North Carolina State bonds All other stocks, bonds and mortgages_ Premium on bonds Banking house, furniture and fixtures. All other real estate owned Demand loans Due from banks and bankers Cash items Gold coin Silver coin, including all minor coin currency National bank notes and other U. S. notes	10,000.00	Capital stock paid in	1, 590. 23
Total	306, 632. 84	Total	306, 632.84

#### MERCHANTS AND PLANTERS BANK, MILTON.

J.A. HURDLE, Acting President.

R.L. WALKER, Cashier,

RESOURCES.		LIABILITIES.	
Loans and discounts	\$22,418.60	Capital stock paid in	\$3, 700.00
United States bonds on hand North Carolina State bonds All other stocks, bonds and mortgages_		Undivided profits Dividends unpaid Notes and bills rediscounted	1,288.37 125.00 1,610.00
Premium on bonds Banking house, furniture and fixtures_	471.55	Bills payable Time certificates of deposit	8, 574. 27
All other real estate owned Demand loans Due from banks and bankers		Deposits subject to check Demand certificates of deposit Due to banks and bankers	10, 006. 96 416. 75
Cash items Gold coin	96.40 400.00	Cashier's checks outstanding Certified checks	165.00
Silver coin, including all minor coin currency	368.30		
notes Revenue stamps	1, 153.00		
Total	25, 886.35	Total	25,886.35

# MOREHEAD BANKING COMPANY, DURHAM.

Q. E. RAWLS, President

E.C. MURRAY, Cashier.

RESOURCES.		LIABILITIES.	
	\$196, 704.42	Capital stock paid in	\$158,000.00
Overdrafts		Surplus fund	20,000.00
United States bonds		Undivided profits	21,913.67
North Carolina State bonds		Dividends unpaid Notes and bills rediscounted	201.00
All other stocks, bonds and mortgages_ Premium on bonds	28,000.00	Bills payable	
Banking house, furniture and fixtures_	12,082.00	Time certificates of deposit	26, 446. 18
All other real estate owned	4, 202. 05	Deposits subject to check	65, 624. 80
Demand loans	4,819.00	Demand certificates of deposit	03, 024: 00
Due from banks and bankers	17, 389.09	Due to banks and bankers	5,025.99
Cash items	30. 11	Cashier's checks outstanding	1, 167. 71
Gold coin	1,885.00	Certified checks	
Silver coin, including all minor coin			
National bank notes and other U.S.	2,414.16		
notes	9,003.00		
Burlington	20,665.23		
Revenue stamps	126.00		
Total	298, 379. 35	Total	298,379.35

# MUTUAL AID BANKING COMPANY, NEW BERN.

C.C.ROACH, President

JOHN H. FISHER, Cashier.

RESOURCES		LIABILITIES.	
Loans and discounts		Capital stock paid in	\$780.92
Overdrafts United States bonds			596.23
North Carolina State bonds All other stocks, bonds and mortgages_		Dividends unpaid Notes and bills rediscounted	
Premium on bonds		Bills payable	185.00
Banking house, furniture and fixtures. All other real estate owned Demand loans	250.00	Deposits subject to check	1, 362.60 1, 020.93
Due from banks and bankers	60.25	Demand certificates of deposit Due to banks and bankers	
Cash items Gold coin Silver coin, including all minor coin	95.00	Cashier's checks outstanding Certified checks	
currency	200,91	and a second second second	
notes	590.00	and solor had specified and	
Current expenses	620, 52		
Total	3,945.68	Total	3,945.68

# PAMLICO INSURANCE AND BANKING COMPANY, TARBORO.

#### H. L. STATON, President,

#### JOB COBB, Cashier.

RESOURCES.	Second 1	LIABILITIES.	
Loans and discount s Overdrafts United States bonds	3.513.15	Capital stock paid in Surplus fund Undivided profits	\$33,960.00 29,229.37
North Carolina State bonds All other stocks, bonds and mortgages_		Notes and bills rediscounted	
Premium on bonds Banking house, furniture and fixtures_ All other real estate owned Demand loans	10, 386. 53	Bills payable Time certificates of deposit Deposits subject to check Demand certificates of deposit	20.000.00 51,541.75 95,304.41
Due from banks and bankers Cash items Gold coin	28, 346. 81	Due to banks and bankers	8,388.84 85.14
Silver coin, including all minor coin currency	1,841.60		
Revenue stamps	7,056.00		
Total	238,509.51	Total	238, 509. 51

#### PEOPLES BANK OF MONROE.

#### O. P. HEATH, President.

#### W.C. WOLFE, Cashier.

RESOURCES.	10000 V	LIABILITIES.	
Loans and discounts	17, 796. 50 3, 625. 00 1, 676. 05 4, 414. 76 5, 000. 00 5, 781. 48 6, 000. 00	Capital stock paid in Surplus fund Dividends unpaid Notes and bills rediscounted Bills payable Time certificates of deposit Deposits subject to check Demaid certificates of deposit Demaid certificates of deposit Cashier's checks outstanding Certified checks	000
Revenue stamps Total	231.95	Tota1	164,836.09

#### PEOPLES BANK, ROXBORO.

#### J.A. LONG, President.

#### J.S. BRADSHER, Cashier.

RESOURCES.		LIABILITIES.	
Loans and discounts Overdrafts United States bonds	\$90, 378. 25 2, 934. 38	Capital stock paid in Surplus fund Undivided profits	\$40,000.00 4,000.00 4,793-35
North Carolina State bonds All other stocks, bonds and mortgages. Premium on bonds Banking house, furniture and fixtures. All other real estate owned Demand loans Due from banks and bankers	12,000.00 800.00 3,348.50 2,750.00 17,925.94	Dividends unpaid Notes and bills rediscounted Bills payable Time certificates of deposit Deposits subject to check Demand certificates of deposit Due to banks and bankers	8, 200. 00 10,000. 00 13,101.63 61,464.51 596.63 60,68
Cash items	672.02 2, 740.00 3, 5 <b>60.</b> 71	Cashier's checks outstanding Certified checks	00.08
notesRevenue stamps	5, 107.00		
Total	142,216.80	Total	142, 216, 80

#### PILOT BANK AND TRUST COMPANY, PILOT MOUNTAIN.

#### G O. KEY, President.

J. A. STONE, Cashier.

RESOURCES.		LIABILITIES Capital stock paid in Surplus fund	\$16,000.00
Overdrafts		Undivided profits Dividends unpaid Notes and bills rediscounted	1,479.40
Premium on bonds Banking house, furniture and fixtures All other real estate owned Demand loans	621.04	Deposits subject to check Demand certificates of deposit	6, 000. 00 6, 227. 04 3, 155. 22
Due from banks and bankers Cash items	309.22 462.50	Due to banks and bankers Cashier's checks outstanding Certified checks	7.00
currency National bank notes and other U.S. notes Revenue stamps	664.43 715.00 6.15		
Total		Total	33, 900. 00

# PLANTERS BANK, ROCKY MOUNT.

#### J. C. BRASWELL, President.

#### W. P. HAMILTON, Cashier.

Overdrafts United States bonds on hand North Carolina State bonds	784.93	Dividends unpaid	\$25,000.00 2,500.00 1,657.69
All other stocks, bonds and mortgages_ Premium on bonds Banking house, furniture and fixtures_ All other real estate owned Demand loans Due from banks and bankers Cash items Gold coin Silver coin, including all minor coin currefcy	2, 112. 72	Notes and bills rediscounted Bills payable Time certificates of deposit Deposits subject to check	10, 000, 00 64, 306, 23 2, 502, 82 551, 50
National bank notes and other U. S. notes	10, 133.00  106, 518.24	Total	106, 518. 24

# SOUTHERN LOAN AND TRUST COMPANY, GREENSBORO.

E. P. WHARTON, President.

R.G. VAUGHAN, Cashier.

RESOURCES.		LIABILITIES.	
	\$216, 536.03	Capital stock paid in	\$25,000.00
Overdrafts	1,175.35	Surplus fund	45,000.00
United States bonds on hand		Undivided profits	21, 590. 53
North Carolina State bonds		Dividends unpaid	
All other stocks, bonds and mortgages_	1, 380.40	Notes and bills rediscounted	8,948.96
Premium on bonds		Bills payable	20,000.00
Banking house, furniture and fixtures.		Time certificates of deposits	
All other real estate owned	24,910.00	Deposits subject to check	127, 246. 07
Demand loans	4,712.81	Demand certificates of deposit	4,813.58
Due from banks and bankers	36,329.56	Due to banks and bankers	5-7
Cash items	3, 165.63	Cashier's checks outstanding	317.99
Gold coin	1,875.00	Certified checks	
Silver coin, including all minor coin			a section of the section of the
currency	1,630.70		
National bank notes and other U. S		and the second	1
notes	7, 334.00		
Revenue stamps			
Total	303, 101. 84	Total	303, 101.84
			0-0, 101104

#### STATE BANK OF COMMERCE, HENDERSONVILLE.

#### GEO. H. P. COLE, President.

#### J.A. MADDREY, Cashier.

RESOURCES. Loans and discounts Overdrafts United States bonds on hand North Carolina State bonds All other stocks, bonds and mortgages. Premium on bonds Banking house, furniture and fixtures. All other real estate owned Demand loans Due from banks and bankers Cash items Gold coin Silver coin, including all minor coin currency National bank notes and other U. S notes Revenue stamps	7, 500, 00 221, 37 2, 100, 00 1, 696, 62 5, 149, 00	LIABILITIES. Capital stock paid in Surplus fund Undivided profits Dividends unpaid Notes and bills redisconnted Bills payable Time certificates of deposit Deposits subject to check Demand certificates of deposit Due to banks and bankers Cashier's checks outstanding Certified checks	4, 010, 28 60, 334, 60
Total	97,218.51	Total	97, 218. 51

#### WACHOVIA LOAN AND TRUST COMPANY, WINSTON-SALEM.

•

F. H. FRIES, President.

H. F. SHAFFNER, Cashier.

11 1 1 1 1 1 1 1 1 1 1 1 1 1 1 1 1 1 1			
RESOURCES.		LIABILITIES.	
Overdrafts		Capital stock paid in Surplus fund	\$200,000.00
United States bonds on hand North Carolina State bonds	37,600.00	Undivided profits Dividends unpaid	
All other stocks, bonds and mortgages_ Premium on bonds		Notes and bills rediscounted Bills payable	
Banking house, furniture and fixtures_ All other real estate owned Demand loans	25, 000. 00 403. 00	Time certificates of deposit Deposits subject to check Demand certificates of deposit	83, 848.71 453, 891, 17
Due from banks and bankers Cash items Gold coin	47, 173.32 2, 226.06 44, 702.50	Due to banks and bankers Cashier's checks outstanding Certified checks	994.66 4,531.74
Silver coin, including all minor coin currency	2,829.55	Deposits in trust	318,998.96
Invested trust assets	10,709.00 269,489.24	A R Rollin ban were and	
Total	1,095 926 84	Total	1, 095, 926. 84

#### BANK OF B. BLANTON & CO., SHELBY

CHAS. C. BLANTON, President.

1

RESOURCES.		LIABILITIES.	
Loans and discounts Overdrafts United States bonds on hand North Carolina State bonds	54.44	Capital stock paid in Surplus fund Undivided profits Dividends unpaid	\$25, 000. 00 10, 000. 00 2, 793. 80
All other stocks, bonds and mortgages. Premium on bonds. Banking house, furniture and fixtures. All other real estate owned Demand loans. Due from banks and bankers	I, 150.00 I, 997.14 I, 350.00	Notes and bills redisconnted Bills payable Time certificates of deposit Deposits subject to check Due Banks and bankers	20,000.00 10,000.00 70,665.67 104,128.71
Cash items Gold coin Silver ccin, including all minor coin	33, 880. 07 4, 100. 00	Cashier's checks outstanding Certified checks	2,066.54
currency National bank notes and other U. S. notes	1, 483. 88 13, 158. 00	and the second fire polyhers and the second	
Revenue stamps Total	244, 654. 72	Total	244, 654. 72

# BANKING HOUSE OF S. H. BUCHANAN, JONESBORO.

S. H. BUCHANAN, President.

#### S. H. BUCHANAN, Cashier.

\$16,030.20	Capital stock paid in	
	Undivided profits	
	Dividends unpaid	
	Time certificates of deposit	
	Deposits subject to check	26,978.60
6, 190, 60	Due to banks and bankers	
	Cashier's checks outstanding	2, 122.40
1,640.00	Certified checks	
1,060.20		
11,240.00		
44, 101.00	Total	44, 101.00
	4, 940, 00 3, 000.00 6, 190.60 1, 640.00	4,940,00       Suiplus fund

# BANK OF CARTHAGE.

J.C. BLACK, President.

#### WILLIAM HAYES, Cashier.

RESOURCES.		LIABILITIES.	
Loans and discounts Overdrafts	1.675.25	Capital stock paid in Surplus fund	
United States bonds North Carolina State bonds		Undivided profits	1, 286.04
All other stocks, bonds and mortgages_ Premium on bonds		Notes and bills rediscounted Bills payable	
Banking house, furniture and fixtures_ All other real estate owned		Time certificates of deposit Deposits subject to check	1,160,00
Demand loans Due from banks and bankers	6, 553. 29	Demand certificates of deposit Due to banks and bankers	, ,
Cash items Gold coin,,	130.00	Cashier's checks outstanding Certified checks	160.84
Silver coin, including all minor coin currency National bank notes and other U.S.	1, 520. 64		
notes Revenue stamps	I, 000.00		
Total	34,593 01	Total	34,593.01

# BANK OF DUNN.

#### J.W. PURDIE, Cashier.

RESOURCES. Loans and discounts	2, 500. 00 7, 000. 00 859. 78 3, 018. 71	Dividends unpaid Notes and bils rediscounted Bills payable Time certificates of deposit Deposits subject to check	387.45 8,000.00 1,000.00 12,298.81 
notesStamp account	30,00		
Total	34, 427.78	Total	34, 427. 7

2 ----- 26

L. J. BEST, President.

401

# BANKING HOUSE OF GARDNER & JEFFRESS, WARRENTON.

J. M, GARDNER. Cashier.

RESOURCES.		LIABILITIES.	
Loans and discounts Overdrafts	0 000 45	Capital stock paid in Surplus fund	\$10,000.00
United States bonds North Carolina State bonds All other stocks, bonds and mortgages_ Premium on bonds		Dividends unpaid	- 6, 776. 40
Banking house, furniture and fixtures. All other real estate owned	500.00	Time certificates of deposit	
Demand loans Due from banks and bankers Cash ite ms	26, 300.00 8, 397.57 794.72 1, 045.00 864.51 3, 811.00	Deposits subject to check Demand certificates of deposit Due to banks and bankers Cashier's checks outstanding Certified checks	
Total	75, 209.48	Total,	- 75, 209.48

#### BANK OF LENOIR.

G. W. F. HARPER, President.

#### J. H. BEALL, Cashier.

RESOURCES.		LIABILITIES	
Loans and discounts Overdrafts	\$55, 380, 52 144. 09	Capital stock paid in Surplus fund	\$10,000.00
United States bonds North Carolina State bonds		Undivided profits	7. 153.04
All other stocks, bonds and mortgages_		Dividends unpaid Notes and bills rediscounted	
Premium on bonds Banking house, furniture and fixtures.	450.00	Bills payable Time certificates of deposit	
All other real estate owned		Deposits subject to check Demand certificates of deposit	64, 639,06
Due from banks and bankers Cash items	17, 053. 64	Due to banks and bankers Cashier's checks outstanding	
Silver coin, including all minor coin	1, 800.00	Certified checks	
currency National bank notes and other U.S.	1,864.75		
notes Revenue stamps	1, 750.00		
		and the second se	
Total	85,743.00	Total	85,743.00

#### BANK OF LINCOLNTON.

#### B. F. GRIGG, Manager.

#### W. E. GRIGG, Cashier.

RESOURCES.		LIABILITIES.	
Loans and discounts Overdrafts United States bonds on hand North Carolina State bonds All other stocks, bonds and mortgages_	199.23 7,500.00	Capital stock paid in surplus fund Undivided profits Dividends unpaid Notes and bills rediscounted	
Premium on bonds Banking house, furniture and fixtures All other real estate owned Demand loans Due from banks aud bankers Cash items	100.65 6, 302.24 9,497.19	Bills payable Time certificates of deposit Deposits subject to check Demand certificates of deposit Due to banks and bankers Cashier's checks outstanding	500.00 23,802.59 6,848.31 384.52 142.90
Go'd com- Silver coin, including all minor coin	3, 200.00	Certified checks	
currency National bank not s and other U.S.	1,023.52		
notes Revenue stamps	1,940.00 113.50		
Total	41, 502.56	Total	41, 502.56

# BANK OF S. H. LOFTIN, KINSTON.

#### S. H. LOFTIN, President.

#### H.C.V.PEEBLES, Cashier.

RESOURCES.		LIABILITIES.	
Loans and discounts Overdrafts United states bonds on hand	\$88,674.34 25,879.91	Capital stock paid in Surp'us fund Undivided profits	\$45,408.93
All other stocks, bonds and mortgages_ Premium on bonds		Dividends unpaid Notes and bills rediscounted Bills payable	26,668,00
Banking house, furniture and fixtures All other real estate owned Demand loans		Time certificates of deposit Deposits subject to check Demand certificates of deposit	76,692.42
Due from banks and bankers Cash items Gold coin	32, 527, 50 173, 23 500, 00	Due to banks a d bankers Cashier's checks outstanding Certified checks	
Silver coin, including all minor coin currency National bank notes and other U. S	124.69		
notes Expenses	2,236.00 2,200.00		
Total	184,950.67	Total	184,950.67

#### BANK OF MARTIN COUNTY, WILLIAMSTON.

J. G. GODARD, Cashier.

RESOURCES.		LIABILITIES.	
Loans and discounts Overdrafts	\$9, 579. 15	Capital stock paid in Surplus fund	\$5,000.00
United States bonds on hand North Carolina State bonds	500.00	Undivided profits Dividends unpaid	108.05
All other stocks, bouds and mortgages_ Premium on bouds		Notes and bills rediscounted: Bills payable	
Banking house, furniture and fixture All other real estate owned		Time certificates of deposit Deposits subject to check	1,975.00
Demand loans Due from banks and bankers Cash items Gold coin	4,831.77	Demand certificates of deposit Due to banks and bankers Cashier's checks outstanding Certified checks	
Silver coin, including all minor coin currency			
National bank notes and other U.S. notes	3, 167 99		
Tota1	19, 118.79	Total	19, 118. 79

# BANK OF RUTHERFORDTON.

#### D. F. MORROW, President.

M. H. MORROW, Cashier.

RESOURCES.		LIABILITIES.	
Loans and discounts Ove draits United States bonds on hand All other stocks, bonds and mortgages. Premium on b ords Banking house, furniture and fixtures. All other rea estate owned Demand boans Due from banks and bankers Gold coin Silver coin, including all minor coin currency. National bank notes and other U. S. notes Other resources Stocks unpaid	850.00 5,000.00 2,013.67 1,791.79	Capital stock paid in	368.49 5, coo. oo 3, rog. 14 10, 810.39
Total	29,194.02	Total	29,194.02

#### BANK OF YOUNGSVILLE.

#### J. B. PERRY, President.

#### W.G. RIDDICK, Cashier.

RESOURCES.		LIABILITIES.	
Loans and discounts Overdrafts	\$8,060.98 249.11	Capital stock paid in Surplus fund	\$4,000.00
Overdrafts United States bonds on hand North Carolina State bonds All other stocks, bonds and mortgag s_		Undivided profits Dividends unpaid Notes and bills rediscounted	148.15 18.00
Banking house, furniture and fixtures_		Bills payab e Time certificates of deposit	2,000.00
All other real estate owned Demand loans		Deposits subject to check Demand certificates of deposit	4,557.32
Due from banks and bankers Cash items Gold coin Silver coin, including all minor coin	30. 18 534. 10 67. 50	Due to banks and bankers Cashier's checks outstanding Certified checks	1, 706.97 2.50
currency National bank notes and other U. S.	285.07		
notes Revenue stamps	1,756.00		
Total	12,432.94	Tota1	12, 432.94

# BRANCH BANKING COMPANY, WILSON.

H.G. CONNOR. President.

ASHLEY HORNE, President.

#### J.C. HALES, Cashier.

RESOURCES.		LIABILITIES	
Loans and discounts Overdrafts United States bonds on hand North Car lina State bonds	5,275.78	Capital stock paid in Surplus fund Undivided profits Dividends unpaid	\$50,000,00 12,500.00 9,213.95
All other stocks, bonds and mortgages. Premium on bonds. Banking honse, furniture and fixtures. All oth-r real estate owned	7, 549. 80	Notes and bills rediscounted Bills payable Time certificates of deposits Deposits subject to check	37,000.00 31,306.38 118,137.61
Demand loans Due from banks and bankers Cash items Gold coin Silver coin, including all minor coin	15,674.85 10,407.60 1,891.14 2,060.00	Demand certificates of deposit Due to banks and bankers Cashier's checks outstanding Certified checks	1, 792.09
currency National bank notes and other U.S. notes	888, 15 6, 375, 00		
Revenue stamps Total		Total	259,950.03

# CLAYTON BANKING COMPANY.

#### C. M. THOMAS, Cashier.

RESOURCES.		LIABILITIES.	
Loans and discounts Overdrafts		Capital stock paid in Surplus fund	\$10,000.00
United States bouds		Dividends unpaid	815.55
All other stocks, bonds and mortgages_ Premium on bonds		Notes and bills rediscounted Bills payable	5, 500, 00
Banking house, furniture and fixtures_ All other real estate owned	2 703.48	Time certificates of deposit Deposits subject to check	21,815.30
Demand loans Due from banks and bankers	1,000.co 5,637.43	Demand certificates of deposit Due to banks and bankers	
Cash items Gold coin	35.72 55.00	Cashier's checks outstanding Certified checks	
silver coiu, including all minor coin currency	801.01		
National bank notes and other U.S. notes	1, 209. CO		
Revenue stamps		Total	38, 158. 15
Total	38, 158. 15	10ta1	30, 150, 15

#### COMMERCIAL BANK OF LENOIR.

#### T. J. LUTZ, President

#### OTIS P.LUTZ, Cashier.

RESOURCES.		LIABILITIES.	
Loans and discounts		Capital stock paid in	\$10,000.00
Overdrafts United States bonds	13.54	Surplus fund Undivided profits	
North Carolina State bonds		Dividends unpaid	
All other stocks, bonds and mortgages_		Notes and bills rediscounted	
Premium on bonds		Bills payable	
Banking house, furniture and fixtures.	4, 250. 80	Time certificates of deposit Deposits subject to check	
Demand loans		Demand certificat s of deposit	6, 179. 93
Due from banks and bankers	I. 327.61	Demand certificates of deposit Due to banks and bankers	
Cash items		Cashier's checks outstanding	
Gold coin	500.00	Certified checks	
Silver coin, including all minor coin			
currency National bank no es and other U.S.	551.57		
notes	1,000.00		
Revenue stamps			
Total	17,031.58	Total	17,031.58

# COMMERCIAL BANK OF RUTHERFORDTON.

DR. T. B. TWITTY, President.

J. F. FLACK, Cashier.

RESOURCES.		LIABILITIES.	
Loans and discounts Overdrafts		Capital stock paid in Surplus fund	\$9, 684. 58
United States bonds North Carolina State bonds		Undivided profits Dividends unpaid	412.82
All other stocks, bonds and mortgages_ Premium on bonds		Notes and bills rediscounted Bills payable	
Banking house, furniture and fixtures. All other real estate owned		Time certific tes of deposit Deposits subject to check	10. 370.62
Demand loans Due from banks and bankers		Demand certificates of deposit Due to banks and bankers	
Cash items Go'd coin Silver coin, including all minor coin	11.41 445.00	Cashier's checks outstanding Certified checks	493.90
currency National bank notes and other U.S.	180, 18		
notes Revenue stamps	255.00 49.50		
Tota1	20,961,92	Total	20,961.92

# DIME BANK, KINSTON.

CHAS. F. DUNN, Proprietor. -

1

RELOURCES.		LIABILITIES.	
Loans and discounts Overdrafts Unit-d States bonds North Carolina State bonds		Capital stock paid in Surplus fund Undivided profits Dividends unpaid	\$ 10, 947.30
All other stocks, bonds and mortgages_		Notes and bills rediscounted	
Premium on bonds Banking house, furniture and fixtures		B lls payable Time certificates of deposit	4, 500. 00
All other real estate owned	12,000.00	Deposits subject to check Demand certificates of deposit	4,402,52
Due from banks and bankers	575 • 59	Due to banks and bankers Cashier's checks outstanding	159.47 18,80
Gold coin		Certified checks	
Silver coin, including all minor coin currency National Bank notes and other U.S. notes	300, 72		
Personal property	I, 000.00		
Total	20,028.09	Total	20,028.09

#### ELM CITY BANK.

#### JNO. L. BAILEY, President.

#### E.O. McGowan, Cashier.

RESOURCES.		LIABILITIES.	
Loans and discounts	\$19,462.21	Capital stock paid in	\$10,000.00
OverdraftsUnited States bonds	256.98	Surplus fund Undivided profits	
North Carolina State bonds		Dividends unpaid	1,039.4/
All other stocks, bonds and mortgages_		Notes and bills rediscounted	
Premium on b mds		Bills payab'e	
Banking house, furniture and fixtures.	2,084.90	Time certificates of deposit	5,677.10
All other real estate owned Demand loans		Deposits subject to check	11,636.05
Due from banks and bankers	3,302.88	Demand certificates of deposit Due to banks and bankers	
Cash items		Cashier's checks outstanding	1. 25
Gold coin	600.00	Certified checks	
Silver coin, including all minor coin			
National bank notes and other U.S.	557.70		and days
notes	1.800.00		
Revenue stamps			
Total	28, 353. 87	Total	28, 353. 87

#### GASTONIA BANKING COMPANY.

JNO. F. LOVE, Cashier.

RESOURCES.		LIABILITIES.	
Loans and discounts Overdrafts United States bonds on hand North Caroling State bouds	2,81	Capital stock paid in Surplus fund Undivided profits Dividends napaid	\$20,000.00 43,000.00 4,799.00
All other stocks, bonds and mortgages. Premium on bonds		Notes and bills rediscounted Bills payable	40,000.00
Banking house, furniture and fixtures. All other real estate owned Demand loans Due from banks and bankets	4, 142, 60 25, 585, 86 7, 513, 61	Time certificates of deposit Deposits subject to check Demand certificates of deposit Due to banks and bankers	88,128,80 184,138.61 9,188,84
Cash items Gold coin Silver coin, including all minor coin	12, 501. 74 2, 804. 31	Cashier's checks outstanding Certified checks	2, 206. 1
National bank notes and other U.S.	913.61	State State Land State State	
Revenue stamps	5, 347. 00		
Total	391,461.60	Total	391,461.60

#### CHARLES T. GEYER & SONS, BANKERS, SOUTHERN PINES.

RUSSELL E. GEVER, Member.

WILLIAM T. GEVER, Member.

RESOURCES.		LIABILITIES.	
Loans and discounts		Capital stock paid in	\$1,000.00
Overdrafts United State bonds on hand		Surplus fund Undivided profits	97.24
Nor h Carolina State bonds All other stocks, b mds and mortgages_		Dividends unpaid Notes and bitts rediscounted	800.00
Premium on bonds Banking house, furniture and fixtures_		Bills payable Time certificates of dep sit	
All other real estate owned Demand loans		Deposits subject to check Demand certificates of depos t	
Due to banks and bankers Cash items	1,108.65	Due to banks and bankers Cashier's checks outstanding	
Gold coinSilver coins	82.50	Certified checks	
currency	194.54	and the second se	
National bank notes and other U.S. notes	1,195.00		
Revenue stamps	44.32		
Total	6, 399. 04	Tota1	6,399.04

## REPORT ON CONDITION OF STATE BANKS.

#### GILLAM & LYON, BANKERS, WINDSOR.

RESOURCES.	1	LIABILITIES.	
Loans and discounts Overdrafts United States bonds on hand North Caroluna State bonds		Capital stock paid in Surplus find Undivided profits Dividends unpaid	\$4,000.00 6,000.00 3,525.50
All other stocks, bonds and mortgages Premium on bonds	1,248,03	Notes and bills rediscounted Bills payable	4,500.00
Banking house, furniture and fixtures. All other real estate owned Demand leans	4,550.00 6,200.00	Time certificates of deposit Deposits subject to check Demand certificates of deposit	25,650.00
Due from banks and bankers Cash items	4,849.08	Due to banks and bankers Cashier's checks outstanding	
Gold coin Silver coin, including all minor coin	125.00	Certified checks	
currency	1,248.50		
notes Revenue stamps	6, 538.00		
Total	83,950.70	Total	83,950.70

#### HERTFORD BANKING COMPANY.

J. ELMER WHITE, President.

RESOURCES.		LIABILITIES.	
Loans and discounts Overdrafts United States bonds on hand	2,968.83	Capital stock paid in Surplus fund Undivi ed profits D vidend s unpaid	2,000.00
North Caro ina State bonds All other stocks, bonds and mortgages_ Premium on bonds	1,650.00	Notes and bills rediscounted	
Banking house, furniture and fixtures. All other real estate owned	1,300.00	Time certificates of deposit Deposits subject to check	26, 647, 96
Demand loans Due fr m banks and bankers Cash icens Gold coin	6,928.58	Deinand cerififi ates of deposit Due to banks and bankers Cashier's checks outstanding Certified checks	761.49
Silver coin, including all minor coin entrency National bank notes and other U. S.	936.15		
notes Revenue stamps	1,027.00		
Total	32, 409. 45	Total	32, 409. 45

#### KINGS MOUNTAIN BANK.

#### F, DILLING, Presidevt.

•

#### L.R. HAGOOD, Cashier.

RESOURCES.		LIABILITIES.	
Loans and discounts Overdrafts	107.48	Capital stock paid in Surplus fund	
United States bonds North Carolina State bonds		Undivided profits	326, 50
All other stocks, bonds and mortgages_		Notes and bills rediscounted	
Premium on bonds Banking house, furniture and fixtures_	300.00	Time certificates of deposit	
All other real estate owned Demand loans		Deposits subj- ct to check Demand certificates of deposit	43,187.90
Due from banks and bankers Cash items	27,735.09	Due to banks and barkers	
Gold coin Silver coin, including all minor coin	1,000.00	Cashier's checks outstanding Certified checks	
currency National bank notes and other U. S.	1,349.66		
notes			
Total		Total	
10ta/	40, 514.40	1 0ta1	48, 514.40

## MERCHANTS AND FARMERS BANK, DUNN.

#### E. F. YOUNG, President.

#### V. L. STEPHENS, Cashier.

RESOURCES.		LIABILITIES.	
Loans and discounts		Capital stock paig in Surplus fund	\$20, 500.00
United States bonds on hand North Carolina State bonds		Undivided profits Dividends unpaid	1, 149. 54
All other stocks, bonds and mortgages_ Premium on bonds		Notes and bills rediscounted Bills payable	9,000.00
Banking house, furniture and fixtures_ All other real estate owned		Time certificates of deposit Deposits subject to check	1,030.00
Demand loans		Demand certificates of deposit	22, 235. 23
Due from banks and bankers Cash items Gold coin		Due to banks and bankers Cashier's checks outstanding Certified checks	321.24 382.99
Silver coin, including all minor coin currency			
National bask notes and other U.S.	0.061.50		
Revenue stamps and stationery	2, 364. 52 233. 45		
Total	54,619.00	Total	54,619.00

#### ROUSE BROS., BANKERS, LaGRANGE.

JAS. E. CARRAWAY, Chief Clerk.

RESOURCES.		LIABILITIES	
Loans and discounts		Capital stock paid in Surplus_fund	
United States bouds on hand North Carolina State bonds		Undivided profits Dividends unpaid	
All other stocks, bonds and mortgages_ Premium on bonds		Notes and bills rediscounted Bills payable	
Banking house, furniture and fixtures_ All other real estate owned	250.00		
Demand loans Due from banks and bankers	5,699.20	Demand certificates of deposit	
Cash items		Cashier's checks outstanding	
Silver coin, including all minor coin	666.97	Certified energy	
currency National bank notes and other U.S notes	1,000.00		
Current expenses, less undivided profits	1,000,00		
Tot: 1	11,094.27	Total	11,094.27

#### SCOTLAND NECK BANK.

#### A. MCDOWELL, President.

## FRANK P. SHIELDS, Cashier.

RESOURCES.	1	LIABILITIES.	
Loans and discounts Overdraits United states b.nds North Carolina state bouds All other stocks, bonds and morgages_ Premium on bonds		Capital stock paid in Surp'us fund Undivided profits Dividends unpaid Notes and bills rediscounted Bills payable	\$5,000.00 5,000.00 1,627.63 4,020.17
Banking house, furniture and fixtures. All other real estate owned Demand loans	868.06		5,986.23 32,817.51
Due from banks and bankers Cash itens Gold coin Siver coin, including all minor coin	9,935.04 486.18 500.00	Due to banks and bankers. Cashier's checks outstanding Certified checks	1, 203. 12 384. 16
Currency National bank notes and other U.S. notes Revenue stamps	1,000.00 3,697.06 261.00		
Total	56,038.82	Total	56,038.82

#### SHUFORD'S BANK, NEWTON.

#### A. A. SHUFORD, President.

#### A. H. CROWELL, Cashier.

RESOURCES.		LIABILITIES.	
Loans and discounts	\$57, 215. 50	Capital stock paid in	\$12,000.00
Overdrafts United States bonds on hand		Surplus fund Undivided profits Dividends unpaid	600.00 5,540.05
North Carolina State bonds All other stocks, bonds and mortgages_		Dividends unpaid Notes and bills rediscounted	
Premium on bonds Banking house, furniture and fixtures_		Bills pavable	
All other real estate owned	3, 283.35	Deposits -ubject to check	54,980.88
Demand loans Due from banks and bankers	15, 306.67	Demand certificates of d posit Due to banks and bankers	4,808.10
Cash items Gold coin	696.00 1,840.00	Cashier's checks outstanding Certified checks	458.54
Silver coin, including all minor coin currency	1,936.46		
National bank notes and other U.S.			
notes Revenue stamps	4,518.00 261.70		
Total	90, 275.83	Total	90, 275. 83

#### CABARRUS SAVINGS BANK, CONCORD AND ALBEMARLE.

D. F. CANNON, President.

JAMES C. GIBSON, Cashier.

RESOURCES.		LIABILITIES.	
Loans and discounts Overdrafts	1.703.38	Capital stock paid in Surplus fund	\$25,000.00 12,500.00
North Carolina State bonds		Dividends unpaid	8,432.25
All other stocks, bonds and mortgages_ Premium on bouds Banking house, furniture and fixtures_		N tes and bills rediscounted Bills payable Time certificates of deposit	37,572.88
All other real estate owned Demand loans		Deposits subject to check Demand ceruficates of deposit	157, 201. 38
Due from banks and bankers Cash items		Due to banks and bankers Cashier's checks outstandiug	1,361.95 844.21
Gold coin Silver coin, including all minor coin	6,872.50	Certified checks Savings department	5,870.97
National bank notes and other U.S. notes	4, 730. 19		
Revenue stamps			
Total	248,783.64	Total	248, 783.64

## CITIZENS SAVINGS BANK, DURHAM.

#### J. S. CARR, President.

#### W. H. OAKEY, Cashier.

RESOURCES		LIABILITIES	
Loans and discounts Overdrafts	\$35, 811.44	Capital stock paid in Surplus fund	\$20, 432. 97
United States bonds on hand North Carolina State bonds		Undivided profits Dividends unpaid	1,412.48
All other stocks, bonds and mortgages_ Premium on bonds		Notes and bills rediscounted Bills payable	
Banking house, furniture and fixtures_ All other real estate owned	0	Time certificates of d-posit Deposits subject to check	19, 499. 00
Demand loans Due from banks and bankers	4,745.17	Demand certificates of deposit Due to banks and bankers	
Cash items Gold coin Silver coin, including all minor coin	1,267.70 80.00	Cashier's checks outstanding Certified checks	9.70
currency National bank notes and other U.S.	114.18		
notes Expense account	283.00 1,670.76		
Tota1	44, 237.69	Total	41, 237.69

#### GUARDIAN SECURITY, TRUST AND DEPOSIT CO., WILMINGTON.

#### H. C. MCQUEEN, President.

#### F. W. DICK, Cashier.

RESOURCES.		LIABILITIES.	
Loans and discounts	\$128,501.07	Capital stock paid in Surplus fund	\$29, 375.00
United States bonds on hand		Undivided profits Dividends unpaid	2, 288.32
All other stocks, bonds and mortgages_ Premium on bonds		Notes and bills rediscounted Bills payable	
Banking house, furniture and fixtures_ All other real estate owned		Time certificates of deposit	
Demand loans Due from banks and bankers	7,900.00	Demand certificates of deposit Due to banks and bankers	4.500.00
Cash items Gold coin		Cashier's checks outstanding Certified checks	
Silver coin, including all minor coin currency	15.61		
National bank notes and other U. S notes	5,002.00		
Revenue stamps			
Tota1	162, 184.49	Total	162, 184.49

## MECHANICS AND DIME SAVINGS BANK, RALEIGH.

CHAS. E. JOHNSON, President.

B. L. LACEY, Cashier.

RESOURCES.		LIABILITIES.	
Loans and discounts Overdrafts	\$104,974.68	Capital stock paid in Surplus fund	\$15,000.00
United States bonds North Carolina State bonds		Undivided profits	1, 798.89
All other stocks, bonds and mortgages Premium on bonds	1,500.00		
Banking house, furniture and fixtures_ All other real estate owned		Time certificates of deposit	
Demand loans Due from banks and bankers		Demand certificates of deposit Due to banks and bankers	
Cash items Gold coin		Cashier's checks outstanding Certified checks	
Silver coin, including all minor ccin currency	161.39		C. Standard
Auxiliary banks	1,548.00 250.00		a distance
Total	137, 295. 76	Total	137, 295. 76
	1		

## PEOPLE'S FIVE CENTS SAVINGS BANK, GREENSBORO.

#### J. W. SCOTT, President.

JAMES A. HODGIN, Cashier.

RESOURCES.		LIABILITIES.	
Overdrafts         Unit4d States bonds         North Carolina State bonds         All other stocks, bonds and mortgages         Premium on bonds         Banking house, furniture and fixtures         All other real estate owned         Demand loa 's         Due from banks and bankers         Cash items         Gold coin         Silver coin, including all minor coin         currency         National bank notes and other U.S.         notes         Revenue stamps		Deposits sul ject to check Demand certificates of deposit Due to banks and bankers Cashier's checks outstanding Certified checks	159, 085. <b>6</b> 7
Total	165, 128, 16	Tota1	165, 128. 16

## PIEDMONT SAVINGS BANK, WINSTON.

#### D. H. KING, President.

#### L. W. PEGRAM, Cashier.

RESOURCES.		LIABILITIES.	
Loans and discounts		Capital stock paid in Surplus fund	\$5,000.00
United States bonds		Undivided profits	373.17
All other stocks, bonds and mortgages. Premium on bonds		Notes and bills rediscounted Bills payable	2,465.72
Banking house, furniture and fixtures. All other real estate owned	225.00	Time certificates of deposit Deposits subject to check	
Demand loans		Demand certificates of deposit	
Due from banks and bankers Cash items	187.37	Due to banks and bankers Cashier's checks outstanding	
Gold coin Silver coin, including all minor coin	87.50	Certified checks	
National bank notes and other U.S.	310.39		
notes Revenue stamps	600,00		
Total	13, 303.66	Total	13, 303. 66

#### RALEIGH SAVINGS BANK.

#### JNO. T. PULLEN, President.

#### JAS. O. LITCHFORD, Cashier.

RESOURCES.		LIABILITIES.	
Overdrafts United States bonds on hand		Capital stock paid in Surplus fund Undivided profits	\$15,000.00 13,000.00 2,666.00
North Carolina State bonds All other stocks, bonds and mortgages_ Premium on bonds	4,000.00	Dividends unpaid Notes and bills rediscounted Bills payat le	
Banking house, furniture and fixtures. All other real estate owned Demand loans	2,300.00	Time certificates of deposit Deposits subject to check Demand certificates of deposit	349,090,52
Due from banks and bankers Cash it-ms Gold com	66,008.93	Due to banks and bankers	
Silver coin, including all minor coin currency National bank notes and other U. S	15.57	Reserve interest	2, 594. 92
Revenue stamps	200,00		
Total	382, 351.44	Total	382, 351. 44

#### SALISBURY SAVINGS BANK.

#### LEE S. OVERMAN, President.

#### W.F. SNIDER, Cashier.

RESOURCES.	30	LIABILITIES.	
Loans and discounts Overdrafts		Capital stock paid in	\$35,000.00
United States bonds on hand		Undivided profits	619.75
North Carolina State bonds All other stocks, bonds and mortgages_		Dividends unpaid Notes and bills rediscounted	435.00
Premium on bonds		Bi is payable	
Banking house, furniture and fixtures_		Time certificates of deposit	0
All other real estate owned	5,000.00	Deposits subject to check Demand certificates of deposit	
Due from banks and bankers	31, 397.82	Due to banks and bankers	
Cash items Gold coin	865.21	Cashier's checks outstanding Certified checks	1,243.02
Silver coin, including all minor coin	1, 306.00	Certified checks	
curtency	687.68		
National bank notes and other U.S. notes Revenue stamps	3, 582.00		
Tota1		Total	124, 579. 88

## WILMINGTON SAVINGS AND TRUST COMPANY.

#### J. W. NORWOOD, President.

## C. E. TAYLOR, JR., Cashier.

RESOURCES.		LIABILITIES.	
Loans and discounts Overdrafts	\$680, 638. 79	Capital stock paid in Surplus fund	\$25,000.00
United States bonds on hand		L'ndivided profits	26. 120. 02
North Carolina State bonds All other stocks, bonds and mortgages_ Premium on bonds		Bills payable	
Banking house, furniture and fixtures_ All other real estate owned	200.00	1 ime certificates of deposit 1 eposits subject to check	
Demand loans		Demand certificates of deposit	
Due from banks and bankers Cash items		Due to banks and bankers Cashier's checks outstanding	
Gold coin		Certified checks	
Silver coin, including all minor coin currency	949.56		
National bank notes and other U. S. notes			
Revenue stamps			
Total	806,003.66	Total	806, 003. 66
			<u></u>

## Summary of the Reports of the Condition of the State, Private and Savings Banks of North Carolina at the Close of Business on Sept. 5, 1900.

#### STATE BANKS.

RESOURCES.		LIABILITIES.	
Loans and discounts Overdrafts	22, 400,00 107, 508,95 303,266,95 4,805,00 154,195,14 80,687,85 166,417,25 178,764,70 1,677,477,37 121,807,82 199,786,95 104,609,45 366,391,83	Capital stock Surplus fund Undivided profits Dividends unpaid Notes rediscounted Bills payable Time deposits Deposits subject to check Demand certificates Due to banks Cashiers' checks Certified checks Miscellaneous	\$2, 242, 390.92 391, 360.78 338, 298.03 1, 995.00 115, 912.93 253, 685.00 429, 618.14 5, 908.900.29 323, 652.65 186, 659.32 56, 841.27 603.25 318, 598.96
Total	10,568,916.54	Total	10, 568, 916. 54

#### PRIVATE BANKS.

RESOURCES.		LIABILITIES.	
Loans and discounts Overdratts		Capital stock	\$274, 184. 58
United States bonds	500.00	Undivided profits	48,393.90
North Carolina State bonds	8,200,00	Dividends unpaid	18.00
All other stocks, bonds and mortgages	189, 307.99	Notes rediscounted	78, 320. 17
Premium on bonds	450.00	Bills payable	98,668.00
Banking houses	33, 883. 84	Time deposits	238, 432. 26
Furniture and fixtures	16,897.63	Deposits subject to check	1,003,672.55
All other real estate	81, 290.95	Demand certificates	22,686.57
Demand loans	79,003.72	Due to banks	52,093.13
Due from banks	231,733.41	Cashiers' checks	12, 249. 33
Cash items	14, 629. 20		Y.
Gold coin Silver coin	23, 34.3. 71		
National bank notes	19, 752. 48 74, 416, 58		
Miscellaneous	6, 315.91		
miscenancous	0, 515.41		
Total	1,965,174.72	Total	1,965,174.72

## N. C. CORPORATION COMMISSION.

#### SAVINGS BANKS.

RESOURCES. Loans and discounts Overdrafts United States bonds North Carolina State bonds All other stocks, bonds and mottgages Premium on bonds Banking houses Furniture and fixtures All other real estate Demand Ioans Cash items Gold coin Silver coin National bank notes Miscellaneous	3, 300, 00 47, 515, 00 52, 750, 00 4,000, 00 25, 060, 36 5, 839, 02	LIABILITIES, Capital stock	\$169, 807, 97 27, 930, 17 47, 650, 21 435, 00 2, 465, 72 37, 572, 88 19, 499, 00 1, 762, 882, 66 4, 500, 00 1, 361, 95 2, c96, 93 8, 465, 89
Total	2,083.868.38	Total	2,083,868.38

#### STATE, PRIVATE AND SAVINGS BANKS.

Overdrafts United States bonds	26, 200, 00 163, 223, 95 545, 324, 94	LIABILITIES. Capital stock Surplus fund Undivided profits Dividends unpaid Notes rediscounted	2,448.00
Premium on bonds Banking houses Furniture and fixtures All other real estate Demand loans Due from banks Cash it ms Gold coin	213, 139. 34 103, 424. 50 198, 008. 20 265, 668. 42 2, 242, 632. 83 140, 699. 05 236, 489. 66	Bills payable Time_deposits Deposits subject to check Demand_certificates Due to banks Cashiers' checks Certified checks Miscellaneous	687,549.40 8,674,655.50 350,8 9.22 240,114.40 71,187.53
Silver coin Nationa! bank notes Misceilaneous Total	462, 243.41	Total	14,617,959.64

	GUNTINIONS WANT AND BUILDING		وليتعلق متريم والمعطية متحمد والمتعامل والمعامل والمعارفة والمعاملة
Name of Association.	Home Office.	President.	Secretary.
Anson Building and Loan Association	Wadesboro, N. C.	W. J. McLendon.	Thos. A. Marshall.
Cabarrus County Building and Loan Association	Concord, N. C.	W. R. Odell	L. D. Coltrane.
Charlotte Building and Loan Association	Charlotte, N. C	J.H. VanNess	E. L. Martin.
Citizens Building and Loan Association	Lenoir, N. C	M. E. Sheil	H.C.Mar
Citizens Building and Loan Association	Rutherfordton, N. C	K J. Carpenter	A.L.Grayson.
Citizens Building and Loan Association	Wilmington, N. C	W. H. Chadbourn	John D. Bellamy, Jr
Clarendon Savings and Loan Association	Wilmington, N. C	D.C. Love	S. P. Collier.
Columbian Building and Loan Association	Richmond, Va	J.B Pace	I. D. Aylett.
Concord Perpetual Building and Loan Association	Concord, N. C.	Robt. S. Young, M. D	H.I. Woodhouse
Cooperative Building and Loan Association	Wilmington, N. C	William A. Johnson	Thos N. Wright.
Edgecombe Homestead and Loan Association	Tarboro, N. C.	M. L. Hussey	M.A.Curtis
First Building and Loan Association	Hickory, N. C	G. H. Geitner	A. A. Yoder.
First Building and Loan Association	Statesville, N. C	J.C. Irvin	L. Harrill.
Maxton Building and Loan Association	Maxton, N. C	Dr. J. D. Croom	W.B. Hasker.
Mechanics and Investors Union	Raleigh, N. C	John C. Drewry	George Allen.
Mechanics Home Association	Wilmington, N. C	Nathaniel Jacobi	W. M. Cumming.
Mechanics Perpetual Building and Loan Association	Charlotte, N. C	S. Wittkowsky	R. E. Cochrane.
Metropolitan Trust Company	Wilmington, N. C	J. E. Taylor	Wm. W. Howe.
Mutual Building and Loan Association	Charlotte, N. C	R. M. Brown	A.G. Brenizer.
National Railway Building and Loan Association	Atlanta, Ga		
New Bern Building and Loan Association	New Bern, N. C.	C. F. Foy	J. R. B. Carraway.
North Carolina Home and Building Association	Wilmington, N. C	C. W Yates	Frank H. Stedman.
Old Dominion Building and Loan Association	Richmond, Va		

BUILDING AND LOAN ASSOCIATIONS.

BUILDING AND LOAN ASSOCIATIONS.

σ	
e	
<b>_</b>	
فيها	
•	
8	
~	
<b>Y</b>	
1	
1	
00	
12	
-	
0	
ASSOCIATION	
<b>H</b>	
-	
-	
-	
23	
ā	
~	
03	
0	
~	
-	
8	
-	
-	
0	
H	
LOAN	
0	
-	
2	
-	
AND	
- ch	
~	
4	
H	
0	
BUILDING	
-	
m	

Name of Association.	Home Office	President.	Secretary.
Peoples Perpetual Building and Loan Association	Wilmington, N. C T. R. Mask		J. E. Taylor.
Peoples Building and Loan Association	High Point, N.C	E.M. Armfield	J.A.Lindsay.
Perpetual Building and Loan Association	Monroe, N. C	J. R. English	W.C. Wolfe.
Perpetual Building and Lot.n Association	Salisbury, N. C	W. L. Kluttz	Rev. P. J. Murdock
Second High Point Building and Loan Association High Point, N. C	High Point, N. C.		W. J. Bradshaw.
United Banking and Trust Company	Richmond, Va		
Wilmington Homestead and Loan Association	Wilmington, N. C	J. C. Stevenson	C, C, Brown.
Wilson Home and Loan Association	Wilson, N. C.	W. P. Wooten	Ernest Deans.
Winston-Salem Building and Loan Association	Winston, N. C	J.C. Buxton	G. A. Follin.

2
NS
0
RS0
2
PE
PH
-
B
H
so.
SL
NTS
A
B
B
B
B
A

		-								
2—	PASSE	PASSENGERS.	EMPLOYES.	OYES.	TRESP	TRESPASSING.	NOT TRES	NOT TRESPASSING.	TOTAL.	AL.
NAME.	Killed.	Injured.	Killed.	Injured.	Killed	Injured.	Killed.	Injured.	Killed.	Injured
2.2 Atlantic Coast Line Railroad		61	2	109	6	24	I	. 5	12	157
SOUTHERN RAILWAY-										
Atlantic and Yadkin		I	г .	3	2				3	4
Atlanta and Charlotte Air-Line		I		15	I	4		2	I	22
Asheville and Spartanburg		I	2	12	3	4			4	11
High Point, Randleman. Ashboro and Southern		I		2						3
North Carolina	- I	12	4	185	14	17	I	8	20	218
Southern Railway		37	12	349	IO	18	I	IO	23	414
State University				2			I		I	2
Yadkin Railroad				3		I				4
North Carolina Midland				15						15
CEADADD ATE-I INF	I	53	19	582	29	44	3	20	52	669
Carolina Central	I	8		34	-	0		I	2	39
Durham and Northern				3						3
Raleigh and Gaston		3	I	7	I				2	6
Raleigh and Augusta			I	21	3	3			4	24
Georgia, Carolina and Northern	-	2	I	14	3		I		5	16
	2	9	3	78	7	5	I	-	13	06

## ACCIDENTS TO PERSONS.

ъ
Continued.
-
9
+
-
- 2
~~
0
- 1
- m
04
z
-
0
n
PERSONS
<b>F</b> -1
_
-
5
9
E-
02
<b>H</b>
-
24
<b>r</b> -1
-
0
-
ACCIDENTS
53
<u> </u>
•

	PASSE	PASSENGERS.	EMPI	EMPLOYES.	TRESP/	TRESPASSINO.	NOT TRES	NOT TRESPASSING.	TOT	TOTAL.
NAME.	Killed.	Injured.	Killed.	Killed. Injured. Killed. Injured. Killed. Injured. Killed. Injured. Killed. Injured.	Killed.	Injured.	Killed.	Injured.	Killed.	Injured.
MISCELLANEOUS			-							
Aberdeen and Ashboro			Ι	8					I	2
Cape Fear and Northern				I			1			I
Durham and Charlotte		6								
Caldwell and Northern					I				I	
Norfolk and Southern			I	II				I	I	12
Norfolk and Western		I	I	21	ю.	I		I	9	24
Transylvania		3	I	I					I	. 4
Total		7	4	36	9	I		2	IO	46
Grand tutal	3	85	28	805	51	74	5	28	87	665

:	
<	
1	
<b>E</b>	
1	
-	
0	
~	
-	
25	
-	
H	
2	
8	
0	
$\simeq$	
A	
-NORTH CAROLIN	
1	
CO	
Etc -	
-	
FUNDED DEBT	
ŝ	
9	
0	
H	
0	
r-1	
9	
1	
-	
P	
Cz.	
-	
M	
-	
0	
0	
<b>E</b>	
10	
01	
H	
-	
-	
5	
H	
<b>P</b> -1	
-	
$\mathbf{O}$	
, CAPITAL STOCK,	
-	
A	
-	
-	
0	
22	
Fe.	
-	
0	
COF ROAD.	
COST	
in	
õ	
2	
0	

Name of Road.	Cost of Road	Ca pital Stock.	Funded Debt.	Capital Stock Per Mile.	Funded Debt Per Mile
Atlantic Coast Line Railroad.	\$31, 787, 894.00	\$20, 256,959.00	\$14, 434, 297. <b>00</b>	\$20,032.00	\$14, 274.00
SOUTHERN RAILWAY SYSTEM-					
*Southern Railway (owned lines)	25,871,213.00	27, 504, 252.00	16,485,434.00	46. 600. 00	27,931.00
Leased or otherwise controlled as follows:					
‡ Atlanta and Charlotte Air-Line	1, 153, 148.00	272,260.00	880, 904.00	6, 339.00	20, 510. 00
t Asheville and Spartanburg	562, 143.00	328,579.00	312,951.00	7,842.00	7,469.00
High Point, Randleman, Ashboro and Southern	654, 582.00	250, 000, 00	402,000.00	9,328.00	15,000.00
North Carolina	4, 575, 627.00	4,000,000.00		17,893.00	
State University	31,659.00	31,300.00		3, 069. 00	
Yadkin	1,250,468.00	625,000,00	615,000.00	15, 244.00	15,000.00
Atlantic and Yadkin	2, 500, 000. 00	1,000,000.00	1, 500, 000, 00	6,016.00	9,024.00
North and South Carolina	50,000.00	50,000.00		10, 822, 00	
North Carolina Midland	1,744,135.00	924,000.00	801,000.00	17, 232.00	. 14,940.00
‡ Dauville and Western	140, 341.00	35, 528, 00	101,400.00	4,441.00	12,675.00
Total	38, 933, 316, 00	35, 020, 919. 00	21,098,689.00		
SEABOARD AIR-LINE SYSTEM-					
Carolina Central	4, 996, 286.00	2,000,000.00	3,000,000.00	7,379.00	11,069.60
Durham and Northern	448, 324.00	290, 100. 00	150,000.00	7,007.00	3, 623.00
tGeorgia, Carolina and Northern	347,894.00	86, 600.00	288,030.00	6, 056. 00	20, 143.00
Raleigh and Augusta	1,982,209.00	873,600.00	1,000,000,00	8, 185.00	9, 369. 00
Raleigh and Gaston	1,879,778.00	1, 500, 000. 00	1,200,000.00	15, 191.00	12, 153.00
Roanoke and Tar River	266, 203.00	51,500.00	260, 000. 00	1,594.00	8, 050.00
‡Seaboard and Roanoke	I,444,548.00	314,216.00	721,960.00	17.077.00	39, 237. 00

COST OF ROAD, CAPITAL STOCK, ETC.

COLL OF MORE, CALLER STORE FORED BERT, BULL, MARIN CANVILLE		0 TTTWOW	WITTOWN.		
Name of Road.	Cost of Road.	Capital Stock.	Funded Debt.	Capital Stock Per Mile	Funded Debt Per Mile.
SEABOARD AIR-LINE SYSTEM-Continued. ‡ Palmetto	\$113, 244 30	\$115, 381.00		\$16,483.00	
Wilmington Railway Bridge Company	257, 000, 00	40,000.00	\$217,000.00	16, 666. 00	\$90,416.00
Total	11, 735, 486.00	5,271,397.00	6, 836, 990. 00		
MISCELLANEOUS-					
Aberdeen and Ashboro	372, 774.00	250, 000. 00	88, 696. 00	3, 267.00	1, 159.00
Aberdeen and Rockfish	124, 686. 00	100,000,00		2, 597.00	
Atlantic and North Carolina	2, 177, 027, 00	1, 797, 200.00	325,000.00	18,918.00	3,421.00
t Atlanta, Knoxville and Northern	318, 278, 00'	173,606.00	144,672.00	13,152.00	10,960.00
Caldwell and Northern	85, 240.00	89,000.00		8,396.00	
Carolina Northern	130,000,00	500,000.00	130, 000, 00	33,333,00	8, 666. 00
Carolina and Northwestern	74,822.00	232, 155.00	247,806.00	3, 211.00	3,413.00
Cape Fear and Northern	111,469.00	100,000.00		5,000.00	
Durham and Charlotte	83, 303.00				
‡ East Tennessee and Western North Carolina Raitroad	73,963.00	48,570.00	24,195.00	16, 190.00	8, 065. 00
Egypt	252, 133, 00	125,000.00	108,000.00	15, 625. 00	13, 500, 00
Cashie and Chowan	68, 003. 00	100,000.00		5, 263.00	
Linville River	50, 000, 00				
Lawndale	49, 782.00				
Moore County.	52, 800.00	38, 800, 00		3, 104,00	
New Hanover Transit Company.	5, 000, 00				
Northampton and Hertferd	30, 111, 00	25,000.00		2,777.00	
‡ Norfolk and Western	2,968,979.00	5, 117, 840.00	2,827,399.00	57, 248.00	31, 584, 00

COST OF ROAD, CAPITAL STOCK, FUNDED DEBT, Etc.-NORTH CAROLINA.

420

#### N. C. CORPORATION COMMISSION.

Raleigh and Cape Feat	85,000.00	40, 000. 00	60,000.00	2,000.00	3,000.00
Red Springs and Bowmore	38,000.00				
South Carolina and Georgia	561, 976.00	176, 412.00	385, 349. 00	2, 750, 00	6,007.00
‡ Suffolk and Carolina	326, c65. 00	256, 410.00	89, 743.00	10, 256. 00	3, 589. 00
Warrenton	14, 375.00	12, 300. 00	6, 000. 00	4,100.00	2,000.00
Wellington and Powellsville	162,695.00	90,000.00		4, 500.00	
Wilmington Seacoast	160,914.00	150, 000.00	50,000.00	12, 701.00	4, 234.00
Winton		30,000.00	30, 000, 00	2,000.00	2,000.00
Transylvania		320,000,00	160, 000, 00		
Carthage	79,400.00	16,050.00		8, 575.00	
ț Norfolk and Southern	1,959,010.00	1, 134, 470. 00	765, 750. 00	13, 624.00	9, 196. 00
Total	10, 415, 802.00	10,922,813.00	5,442,610.00		
Grand lotal	92, 872. 498. 00	92,872.498.00 71,472,088.00	47,812,586.00		

\*Mileage basis. On basis of mileage, inc. uding outstanding securities and of leasehold estates the amount per mi'e would be as follows: Capital stock \$29,640; funded debt, \$22,020. ‡ Mileage basis.

## COST OF ROAD, CAPITAL STOCK, ETC.

	RECAPITULA	TION OF EAR	NINGS, ETC-	RECAPITULATION OF EARNINGS, ETC-NORTH CARULINA.	ULINA.		
Name of Road.	Gross Farn- ings from Operation.	Operating Expenses.	Income from Operation.	Income from Other Sources.	Gross Income—all Sources.	Earnings from Opera- tion per Mile of Road.	Operating Expenses per Mile of Road.
ATLANTIC COAST LINE RAILROAD	\$3, 763, 025.80	\$2, 138, 552. 74	\$1,624,473.06		\$1,624,473.06	\$3, 721.00	\$2, 114.00
SOUTHERN RAILROAD SYSTEM-							
Southern Railway (owned lines)	3, 148, 726. 64	1,872,920.35	I, 275, 806. 29		1, 275, 806. 29	4,429.00	2, 721.00
Leased or otherwise controlled, as follows :				1			
Asheville and Spartanburg	206, 286. 00	178, 459. 01	27, 826.99		27, 826.99	4,923.00	4, 259.00
Atlanta and Charlotte Air-Line	421,796.03	286, 177.94	135, 618, 09		135, 618. 09	9,772.00	6, 630. 00
Atlantic and Yadkin	264,669.19	172, 409. 38	92, 259. 81		92, 259. 81	1, 592.00	1, 037. 00
Danville and Western	11,484.78	8, 455. 19	3, 029.59		3,029.59	1,435.00	1, 056. 00
High Point, Randleman, Ashboro and South eru	71, 393.90	42, 220.88	29, 173, 02		29, 173. 02	2,667.00	1,575.00
North Carolina	2,429.854,59	1, 652, 304.59	777, 550.00		777, 550.00	10,869.00	8, 391.00
North Carolina Midland	189, 034. 25	114,356.20	74, 678. 05		74, 678. 05	3, 525.00	2, 132.00
State University	14,308.15	13, 880. 81	427.34		427.34	1,400.00	1, 358.00
Yadkin	77, 381.76	51, 100. 19	26, 281.57		26, 281.57	1,890.00	1,246.00
Total	6, 869, 449. 93	4,418,904.92	2,450,545.01		2, 450, 545, 01		
SEABOARD AIR-LINE-							
Carolina Central	75, 657. 09	569, 674.41	215, 982.68	1,967.47	217,950.15	2,873.00	2,083.00
Durham and Northern	110,488.03	72, 761.17	37, 726.86	490.55	38, 217.41	2, 668, 00	1,757.00
Georgia, Carolina and Northern	54, 993.43	44,114.94	10, 878.49		10, 878.49	3,848.00	3, 087. 00
Raleigh and Augusta	584, 902. 13	384, 851. 81	200, 050. 32	1,810.35	201,860.67	4,812.00	3, 347.00
Raleigh and Gaston	826,481.42	435, 013. 12	391,468.30	101,764.77	493, 233. 07	7, 715.00	4, 115.00

RECAPITULATION OF EARNINGS, ETC-NORTH CARULINA.

422

## N. C. CORPORATION COMMISSION.

Seaboard and Roanoke (including R and T. R. Railroad)	501,427.89	326, 425. 49	175,002.40	75, 267. 19	250, 269. 59	10, 184.00	6, 730.00
Total	2, 863, 949 99	I, 832, 840.94	1, 031, 109. 05	181,300.33	1, 212, 409.38		
MISCELLANEOUS-							
Aberdeen and Ashboro	145,961.09	84,461.98	61,499.11		61, 499. 11	1, 997. 00	I, I04.00
Aberdeen and Rockfish	32,728.46	17,710.95	15,017.51		15,017.51	850.00	460.00
Atlanta, Knoxville and Northern	5,081.27	18,801.06	13, 719, 794		13, 719. 79		
Atlantic and North Carolina	215,735.66	137, 822. 59	77.913.07		77,913.07	2,270.00	1,450.00
Caldwell and Northern	8,819.76	8, 254.92	564.84		564.84	832.00	778.00
Cape Fear and Northern	25,922.80	11,727.79	14,195.01		14,195.01	1, 296.00	586.00
Carolina and Northwestern	98, 093. 92	64, 923. 75	33,170,17		33,170.17	1,345.00	900.00
Carthage	26,128.45	12,467.66	13,660.79		13,660.79	1,421.00	752.00
Durham and Charlotte	10, 832. 74	10, 151. 11	681.63		681.63	492.00	461.00
East Tennessee and Western North Carolina.	7,910.37	5, 279.85	2, 630: 52		2, 630. 52	2, 636. 00	1,759.00
Rgypt	8, 927. 15	5, 567.43	3, 359.72		3, 359.72	1, 115.00	697.00
Linville River	6,418.41	7,304,15	885.744		885.74d	534.00	608.00
Moore County	9,964.07	10,497.73	533.664		533.664	00 • 262	839.00
Norfolk and Southern	357,061.76	232, 323. 30	1 24, 738.46		124,738.46	4, 288.00	2, 790.00
Norfolk and Western	244, 304.97	165, 620. 63	78,684.34		78,684.34	2,709.00	1,850.00
Northampton and Hertford	8, 070.84	6, 420. 45	1, 650. 39		1, 650. 39	896.00	713.00
Raleigh and Cape Fear	27, 238.98	11, 257.00	15,981,98		15,981.98	1,433.00	592.00
Red Springs and Bowmore	6, 035. 00	5, 300, 00	735.00		735.00		
South Carolina and Georgia	49,400.94	39, 081. 71	10, 319. 23		IO, 319. 23	770.00	609.00
Suffolk and Carolina	45, 061.36	23, 640. 11	21,421.25		21, 421. 25	1,802.00	905.00
Transylvania	16, 506. 97	7,972.84	8, 534. 13		8, 534. 13	764.00	369.00
Warrenton	4,540.94	3, 043.55	I, 497. 39		1,497.39	1,513.00	1,014.00

-
_
z
5
0
62
CAROLIMA
•
2
-
-
E.
-
1.1
H
0
10
, ETC-NORTH
1
75
2
-
Œ
20
rh.
2
z
H
1-2
F.
~
-
4
E
F
OF EARNINGS,
0
1
-
0
H
FH.
-
4
H
H
2
H
H
2
2
4
RECAPIFULATION
ω
HA.


424

Operating Expenses per Mile of Road.		\$924.00	1,518.00	1, 122.00		
Harnugs from Opera- tion per Mile of Road.		\$906.00	1,495.00	1,549.00		
Gross Income—all Sources.		\$420.230	277.164	6, 405. 23	476,823.21	5, 764, 250.66
Income from Other Sources.				6,405.23		5,582,950.33 181.300.33 5,764,250.66
Income from Operation.		\$420.23d	277.164	6, 405. 23	476, 823. 21	
Operating Expenses.		\$22, 185.70	17,933,60	16, 833.48	946, 583.34	14, 919, 832.27 9, 336, 881.94
Gross Earn- ings from Operation.		\$21, 765.47	17,656.46	23, 238.71	I.423,406.55	14, 919, 832.27
Name of Road.	MISCELLANEOUS ROADS-Continued.	Wellington and Powellsville	Wilmington Sea Coast	Winton	Total	Grand total

## N. C. CORPORATION COMMISSION.

#### RECEIPTS AND DISBURSEMENTS-BUILDING AND LOAN COMPANIES AND BANKS.

	Received.	Disbursed.
Received license tax and fees building and loan companies	\$159.00	
Paid to State Treasurer		\$159.00
Received from banks, examination fees, balance 1899	210.00	
Received from bank examination fees, 1900	1,700.00	
Paid examiners		1,910.00
Total	\$2,069.00	\$2,069.00



## GENERAL INDEX.

## NDEX TO COMPLAINTS AND DECISIONS, SEE PAGE 431.

-----

	Page.
ActCorporation Commission (Part 1)	1
Supplementary Acts, etc	
Aberdeen and Ashboro Railroad-assessment of (Part 2)	
report of (Part 2)	212
tariff (Part 1)	64-67
Aberoeen and Rock Fish Railroad—assessment of (Part 2)	
report of (Part 2)	215
tariff (Part 1)	63
Accidents (2)	
Albemarle and Chesapeake Canal-assessment of (Part 2)	90
Assessment-of steamboat and canal companies (Part 2)	90
Assessment-of express companies (Part 2)	74
of Pullman Car Company (Part 2)	77
railroads (Part 2)	2
by counties (Part 2)	42
by towns (Part 2)	59
of telegraph companies (Part 2)	79
telephone companies (Part 2)	93-95
Asheville and Spartanburg Railroad-assessment of (Part 2)	3
report of (Part 2)	160
tariff (Part 1)	55
Atlanta, Knoxville and Northern Railroad-assessment of (Part 2)	5
tarifi (Part 1)	73
report (Part 2)	225
Atlantic Coast Line Railroad Company-assessment of (Part 2)	2
reports (Part 2)	98
tarifí (Part 1)	51
Atlantic and North Carolina Railroad—assessment of (Part 2)	5
report of (Part 2)	217
tarifí (Part 1)	
Atlanta and Charlotte Air Line Railroad-assessment of (Part 2)	3
$r \in port of (Part 2) \dots$	152
tariff (Part 1)	
Atlantic and Yadkin (Part 2) report	
Banks (Part 2)	78-382
Building and loan companies (Part 2)	415

## N. C. CORPORATION COMMISSION.

	Page.
Corporation Commission—Act creating (Part 1)	. 1
Caldwell and Northern Railroad-assessment of (Part 2)	
report of (Part 2)	
tariff (Part 1)	
Cape Fear and Northern Railroad—assessment of (Part 2)	
report of (Part 2)	227
tariff (Part 1)	81-
Canal companies—assessment of (Part 2)	
Capital stock, funded debt, etc. (Part 2)	419
Carolina Central Railroad-assessment of (Part 2)	
report of (Part 2)	290
Carthage Railroad—assessment of (Part 2)	
report of (Part 2)	247
tariff (Part 1)	72
Cashie and Chowan Railroad-assessment of (Part 2)	5
report of (Part 2)	226
Charlotte, Columbia and Augusta Railroad-assessment of (Part 2)	. 3
report included in Southern Railway report.	
Carolina and Northwestern Railroad-assessment of (Part 2)	
report of (Part 2)	235
tariff (Part 1)	71
Carolina Northern (Part 1)	75
report of (Part 2)	244
Circulars—issue by the Commission (Part 1)	146
Counties-assessment of railroads in (Part 2)	
Complaints, Decisions, etc. (Part 1)	
Danville and Western Railroad—assessment of (Part 2)	
report of (Part 2)	
Durham and Charlotte Railroad—assessment of (Part 2)	
tariff (Part 1)	
report of (Part 2)	
Durham and Northern Railroad—assessment of (Part 2)	
report of (Part 2)	
Earnings—recapitulation of (Part 2)	
East Carolina tariff (Part 1)	
Report (Part 2)	
East Tennessee and Western North Carolina Railroad—assessment of	
(Part 2)	
report of (Part 2)	
Egypt Railway—assessment of (Part 2)	
report of (Part 2)	
tariff (Part 1)	
Express Company, Southern—tariff (Part 1)	
Fertilizer rates (Part 1)	
Freight tariff (Part 1)	
rules governing (Part 1)	
Georgia, Carolina and Northern Railroad—assessment of (Part 2) report of (Part 2)	
tariff (Part 1)	60
Lain (1 ait 1)	00

## GENERAL INDEX.


	Page.
High Point, Randleman, Ashboro and Southern Railroad-assessment of	
(Part 2)	3
report of (Part 2)	173
tariff (Part 1)	55
Interstate Telephone Company (Part 2)	375
Lawndale Railroad—assessment (Part 1)	5
report (Part 2)	275
Linville River Railroad—assessment (Part 1)	5
report (Part 2)	275
Louisburg Railroad—assessment of (Part 2)	4
report of included in Raleigh and Gaston.	
Moore County Railroad—assessment of (Part 2)	5
report of (Part 2)	248
tariff (Part 1)	78
	5
New Hanover Transit Company—assessment of (Part 2)	5
Norfolk and Southern Railroad—assessment of (Part 2)	
report of (Part 2)	250
tariff (Part 1)	73
North Carolina Railroad—assessment of (Part 2)	3
report of (Part 2)	180
North Carolina Midland—assessment of (Part 2)	3
report of (Part 2)	190
North and South Carolina (Part 2)	211
Norfolk and Western-assessment of (Part 2)	5
report of (Part 2)	261
tariff (Part 1)	76-77
Northampton and Hertford Railroad—assessment of (Part 2)	5
report of (Part 2)	249
tariff (Part 1)	75
Oxford and Clarksville Railroad—assessment of (Part 2)	3
Oxford and Henderson Railroad—assessment of (Part 2)	3
report of included in Southern Railway report.	
Palmetto Railroad—assessment of (Part 2)	4
Passenger tariff (Part 1)	47
rules governing (Part 1)	36
Petersburg Railroad—assessment of (Part 2)	2
Piedmont Railroad—assessment of (Part 2)	3
report of included in Southern Railway report.	
Pittsboro Railroad—assessment of (Part 2)	4
report of included in R. and A. report.	
Postal Telegraph Cable Company.	
assessment of by counties (Part 2)	7-88
officers (Part 2)	309
Pullman's Palace Car Company—assessment of (Part 2)	7-77
officers	377
Railroads—assessment of (Part 2)	2
assessment of by counties (Part 2)	42
by towns (Part 2)	59
tariffs of (Part 1)	50

## N. C. CORPORATION COMMISSION.

	Page.
Raleigh and Cape Fear-assessment of (Part 2)	5
tariff (Part 1)	80-84
report of (Part 2)	273
Raleigh and Augusta Air Line Railroad Company-assessment of (Part 2)	4
report of (Part 2)	314
tariff (Part 1)	59
Raleigh and Gaston Railroad—assessment of (Part 2)	4
report of (Part 2)	324
Refrigerator Companies—assessment	7-97
officers	376
Red Springs and Bowmore-assessment of (Part 2)	5
report of (Part 2)	274
Reports and Decisions (Part 1)	103
Roanoke and Tar River Railroad—assessment of (Part 2)	4
report of (Part 2) included in S. and R.	
Rules of Practice (Part 1)	34
Rules Governing Freight and Passenger (Part 1)	
Seaboard and Roanoke Railroad—assessment of (Part 2)	4
report of (Part 2)	-
Seaboard Air Line System—assessment of (Part 2)	
report of (Part 2)	
tariff (Part 1)	
Southern Railway—assessment of (Part 2)	
report of (Part 2)	
tariff (Part 1)	
Southern Express Company.	00
assessment of (Part 2)	75
tariff (Part 1)	
officers	
Southern Bell Telephone and Telegraph Company-assessment of (Part 2)	
offices (Part 2)	
South Carolina and Georgia—assessment of (Part 2)	
South Carolina and Georgia—report of (Part 2)	
tariff (Part 1)	
State University Railroad—assessment of (Part 2)	
report of (Part 2)	
Steamboat and Canal Companies—assessment of (Part 2)	
Street Railway Companies (Part 2)	
Suffolk and Carolina Railroad—assessment of (Part 2)	
report of (Part 2)	
tariff (Part 1)	
Table—Recapitulation of earnings (Part 2)	
Table—Capital stock, funded debt, etc., (Part 2)	
Table—Employees	
Table—Accidents	

# North Carolina, State Library

	Page.
Tariff (Part 1)	50
freight tariffs (Part 1)	46
relation of to Railroad Companies (Part 1)	50
Passenger tariff (Part 1)	47
Express Company tariff (Part 1)	
Telegraph tariff (Part 1)	47
Fertilizer tariff (Part 1)	
Molasses tariff (Part 1)	49
Fire wood (Part 1)	49
Cotton seed (Part 1)	48
Telephone Companies—assessment	-93-95
offices (Part 2)	
Telegraph Companies—assessment of (Part 2)	79
tariff (Part 1)	47
officers (Part 2)	
Towns-Railroads and assessments (Part 2)	59
Transylvania Railroad Company—assessment of (Part 2)	6
report of (Part 2)	
tariff (Part 1)	69
Warrenton Railroad—assessment of (Part 2)	6
report of (Part 2)	288
tariff (Part 1)	79
Wellington and Powellsville Railroad—assessment of (Part 2)	
report of (Part 2)	
Western North Carolina Railroad—assessment of (Part 2)	3
report of (Part 2) included in Southern Railway.	
Wilmington, Chadbourn and Conway Railroad-assessment of (Part 2)	6
Western Union Telegraph Company-assessment of (Part 2)	
tariff of (Part 1)	
officers (Part 2)	
Wilmington, Columbia and Augusta Railroad-assessment of (Part 2)	
report of (see A. C. L. of S. C.)	
Wilmington, New Bern and Norfolk Railroad-assessment of (Part 2)	
report included in Atlantic Coast Line Railroad Company.	
Wilmington and Weldon Railroad—assessment of (Part 2)	2
report of (Part 2) included in Atlantic Coast Line.	
tariff (Part 1) included in Atlantic Coast Line.	
Wilmington Railway Bridge Company—assessment of (Part 2)	4
Wilson and Fayetteville Branch—assessment of (Part 2)	
report of included in Atlantic Coast Line Railroad Company.	
Wilmington Seacoast Railroad—assessment of (Part 2)	6
report of (Part 2)	
tariff (Part 1)	
Winton Railroad—assessment of (Part 2)	
report of (Part 2)	
Yadkin Railroad—assessment of (Part 2)	
report of (Part 2)	
tariff (Part 1) (see Southern Kailway).	



# INDEX TO COMPLAINTS.

I	Page.
Atlantic Coast Line to the Commission	103
Atlantic Coast Line to the Commission	1-115
Aycock, C. P. vs. Norfolk and Southern Railroad Company	104
Assessment of Railroad Property	117
Bushnell, Citizens of vs. Southern Railway	107
Canton, Citizens of vs. Southern Railway	107
Canton, et al., citizens of vs. Southern Railway	108
Cherryville, Citizens of vs. Seaboard Air Line	106
Davis, Miss Maud vs. Atlantic Coast Line	115
Douglass vs. Atlantic and North Carolina Railroad Company	111
Edwards & Broughton vs. Seaboard Air Line	110
Eure, Citizens of vs. Atlantic Coast Line	112
Hillsboro, Citizens of vs. Southern Express Company	109
Iredell County Commissioners of vs. Southern Railway	112
Latta, Wm. L. vs. Atlantic Coast Line	105
Lincolnton, Citizens of vs. Western Union Telegraph Company	113
Mackey's Ferry, Citizens of vs. Norfolk and Southern Railroad Company	110
Manchester, Citizens of vs. Atlantic Coast Line	112
Mount Airy Furniture Company vs. Southern Railway	109
Norfolk and Western Railroad Company To The Commission	105
Red Springs, Citizens of vs. Atlantic Coast Line	114
Seaboard Air Line To The Commission	115
Seaboard Air Line, Commissioners vs	103
Whittier, Citizens of vs. Southern Railway	107
Wilson Oil Company vs. North Carolina Car Service Association	116
Wilson Lumber Company vs. Carolina and N. W. Railroad Company	104
Worth, W. E. vs. Southern Express Company	106
Waynesville, Citizens of vs. Southern Railway	108

