
Historic, Archive Docun

Do not assume content reflects current policies, or practices.





PRICE LIST

off and the future of the Camping State of the State of t

and Gundill - - Frankling

The Mursery Co.

Fresno,

California

INFORMATION FOR PURCHASERS

PACKING CHARGES: We charge for same only to

cover the cost of material used.

PRICES: All prices quoted in this list are for stock at Fresno. Freight and express are to be paid by purchasers.

ERRORS: Errors or complaints must be reported

within ten days of receipt of goods.

QUANTITY RATES: Stocks mentioned in this list will be furnished as follows: 5 of a variety at the 10 rate; 50 at the 100 rate; 300 at the 1000 rate.

GUARANTEE: The Fresno Nursery Company will

exercise care to have all stock true to name, nevertheless it is understood and agreed that should any stock prove untrue to name, the Fresno Nursery Company shall be liable only for the sum paid for the stock which may prove untrue, and shall not be liable in any greater amount.

NUMBER OF TREES OR PLANTS TO AN ACRE

	So	luare
	Me	ethod
6x 6		1210
6x 8		907
6x10		726
6x12		605
8x 8		680
8x10		544
8x12		454
10x10	***	435
10x12	****	363
16x16	****	170
20x20	** * **********************************	109
20x24		90
22x22	****	90
24x24		75
25x25	The second secon	69
30x30		48
35x35	***************************************	35
40x40		27
50x50		18

TERMS AND REMITTANCES

These Prices Supersede All Others

All of our stock is sold for cash, unless other arrangements are made.

On all orders placed in advance we ask that 20 per cent deposit be forwarded with the order and we will then reserve the stock for shipment at any time designated by the customer.

PROTECT YOUR TREES

We are able to supply the Yucca Protectors, in the several sizes, at the following prices:

	,		0 1			
		Weight	Per	Per	Per	Per
Length	Width	Per 100	25	50	100	1000
30 in.	7 in.	22 lb.	\$1.00	\$1.50	\$2.50	\$22.00
24 in.	7 in.	18 lb.	.90	1.25	2.00	19.00
18 in.	7 in.	13 lb.	.80	1.10	1.75	16.00
16 in.	7 in.	12 lb.	.70	1.00	1.50	14.50
14 in.	7 in.	· 10 lb.	.60	.85	1.40	13.00
12 in.	7 in.	9 lb.	.50	.75	1.30	12 .00

Address All Orders To

THE FRESNO NURSERY CO., Inc.

P. O. Box 615-F

Fresno, California

DESCRIPTIVE CATALOGUE

(Without prices) will be mailed to you free upon request.

ALMONDS-On Peach

	Each	10	100	1000
	Rate	Rate	Rate	Rate
4 to 6 ft. (½" up)	\$.50	\$.35	\$.25	\$.20
3 to 4 ft. (3/8" up)	45	.32	$.22\frac{1}{2}$	$.17\frac{1}{2}$
2 to 3 ft. (1/4" up)	40	.30	.20	.15
Drake's Seedling Ne	Plus Ultra	Те	xas Proli	fic
I. X. L. Nor	npareil			

APPLES

222 2 222			
E	ach 10	100	1000
F	late Rate	Rate	Rate
(¾" up)\$.55 \$.40	\$.321/2	\$.271/2
(½" up)	.50 .35	.30	.25
(3/8" up)	.45 .32	$.27\frac{1}{2}$	$.22\frac{1}{2}$
(¼ " up)	.40 .30	.25	.20
Black Rome B	Beauty	Crab Apples	
	(¾" up)\$ (½" up) (¾" up)	Rate Rate (¾" up) \$.55 \$.40 (½" up) .50 .35 (¾" up) .45 .32 (¼" up) .40 .30	Rate Rate Rate Rate (¾" up) \$.55 \$.40 \$.32½ (½" up) .50 .35 .30 (¾" up) .45 .32 .27½ (¼" up) .40 .30 .25

Delicious Early Harvest E. Spitzenberg Gravenstein Jonathan Red Astrachan Red June

Bing


Burbank

Black Tartarian

Stayman Winesap White Astrachan
W. W. Pearmain
Winesap
Winter Banana
Yellow Belleflower

Y. N. Pippin

Martha Red Siberian Yellow Siberian



	APRICOTS-	—On Ap	ricot and	Peach
	Each	10	100	1000
	Rate	Rate	Rate	Rate
4 to 6 ft. (1/4"	up)\$.50	\$.35	\$.25	\$.20
3 to 4 ft. (3/8"		.32	.221/2	
	up)	.00	.20	.15
- 00 0 100 (/4	•			.10
	APRICOTS-	—On My	robolan	
	Each		100	1000
	Rate	Rate	Rate	Rate
4 to 6 ft. (½"	up)\$.50	\$.35	\$.30	\$.25
	up)			
2 to 3 ft. (1/4"	up)	.30	.25	.20
Blenheim	Large Early Mon	ntgamet	Routier	's Peach
Derby Royal	Moorpark	Ü	Royal	
Hemskirke	Newcastle Early		Tilton	
	CHERRIES			
	Each	10	100	1000
	Rate	Rate	Rate	Rate
	up)\$.75	\$.60	\$.50	\$.45
4 to 6 ft. (½"		.55	.45	.40
3 to 4 ft. (%"	up)	.50	.40	.35
2 to 3 ft. (¼"	up)	.45	.35	.30
77.4		_	_	

Early Richmond

English Morello

Chapman

Lambert

Lewelling

Royal Ann

4 to 5 ft. (5%" up 3 to 4 ft. (1½" up 2 to 3 ft. (3%" up Calimyrna	FIGS—(Exce	epting C	apri Figs)	
	Each	10	100	1000
A +- F S+ /5///	Rate	Rate	Rate	Rate
4 to 5 It. (%" up))	ቅ .35	\$.25	\$.20
2 to 3 ft (3/2" ur))	.ə⊿ 30	20	15
Calimyrna.	,,	.50 M	ission (Bl	ack)
Kadota		W	hite Adri	atic
Ca	pri Figs 10c per			
	NECTARIN	ES		
4 to 6 ft. (½" up 3 to 4 ft. (¾" up 2 to 3 ft. (¼" up Advance	Each	10	100	1000
	Rate	Rate	Rate	Rate
4 to 6 ft. (½" up)\$.50	\$.35	\$.30	\$.25
3 to 4 ft. (%" up	.45	.32	.27 1/2	.221/2
2 to 3 ft. (¼" up	.40	.30	.25	.20
New White		SU	anwick	
	DE LOUIDA		ctoria	
4 to 6 ft. (½" up 3 to 4 ft. (%" up 2 to 3 ft. (¼" up Elberta Hauss Cling Lovell	PEACHES-	-Comme	ercial Var	ieties
	Each	10	100	1000
4 to 6 ft (14" un	nate (50	Rate © 25	Rate e os	Rate © 20
3 to 4 ft. (3%" up) .45	φ .55 32	221/6	171%
2 to 3 ft. (1/4" up)40	.30	.20	.15
Elberta	Muir	Pł	nillips Clin	ng
Hauss Cling	Peaks Cling	Se	ellers Orai	nge Cling
Lovell	Palora Cling	Τι	ıscan Clir	ıg
	PEACHES-	-Home	Orchard V	arieties
	Each	10	100	1000
	Rate	Rate	Rate	Rate
4 to 6 ft. (½" up)\$.50	\$.35	\$.30	\$.25
3 to 4 ft. (%" up		.32	.27 1/2	.221/2
Alexander	Halo's Early	.50	.Z5 cKavitt's	Cling
Bilven Late	J. H. Hale	M	avflower	Olling
Blood Cling	Heath Cling	Sa	lway	
D ' D 135				
Briggs Red May	Late Crawford	l Sa	ucer	
Early Crawford	Late Crawford Levy Late Cli	l Sa ng St	ucer rawberry	Free
Early Crawford Foster	Late Crawford Levy Late Cli McDevitt's Cli	l Sa ng St ing St	ucer rawberry rawberry	Free Cling
4 to 6 ft. (½" up 3 to 4 ft. (¾" up 2 to 3 ft. (¼" up Alexander Bilyeu Late Blood Cling Briggs Red May Early Crawford Foster	Late Crawford Levy Late Cli McDevitt's Cli PEARS—on	l Sa ng St ing St Jap and	ucer rawberry rawberry	Free Cling
Early Crawford Foster	Late Crawford Levy Late Cli McDevitt's Cli PEARS—on Each	l Sa ng St ing St Jap and	rawberry rawberry l French	Free Cling
Early Crawford Foster	Late Crawford Levy Late Cli McDevitt's Cli PEARS—On Each Rate	l Sang St ing St Jap and 10 Rate	rawberry rawberry I French 100 Rate	Free Cling 1000 Rate
Early Crawford Foster 6 to 8 ft. (34" up	Late Crawford Levy Late Cli McDevitt's Cli PEARS—on Each Rate	l Sang Sting St Jap and 10 Rate \$.40	rawberry rawberry I French 100 Rate \$.32\frac{1}{2}	Free Cling 1000 Rate \$.27½
Early Crawford Foster 6 to 8 ft. (¾" up 4 to 6 ft. (½" up 3 to 4 ft. (¾" up	Late Crawford Levy Late Cli McDevitt's Cli PEARS—on Each Rate 1)	l Sang St ing St Jap and 10 Rate \$.40 .35	rawberry rawberry l French 100 Rate \$.32½ .30	Free Cling 1000 Rate \$.27½ .25 .22½
Early Crawford Foster 6 to 8 ft. (¾" up 4 to 6 ft. (½" up 3 to 4 ft. (¾" up 2 to 3 ft. (¼" up	Late Crawford Levy Late Cli McDevitt's Cli PEARS—on Each Rate 1)	l Sa ng St ing St Jap and 10 Rate \$.40 .35 .32 .30	nucer rawberry rawberry l French 100 Rate $3.32\frac{1}{2}$.30 .27 $\frac{1}{2}$.25	Free Cling 1000 Rate \$.27½ .25 .22½ .20
Early Crawford Foster 6 to 8 ft. (¾" up 4 to 6 ft. (½" up 3 to 4 ft. (¾" up 2 to 3 ft. (¼" up Bartlett	Late Crawford Levy Late Cli McDevitt's Cli PEARS—on Each Rate 1)\$.55 1)\$.50 1)	I Sang Sting St Jap and 10 Rate \$.40 .35 .32 .30 omice P.	rawberry rawberry rawberry l French 100 Rate \$.32½ .30 .27½ .25 Barry	Free Cling 1000 Rate \$.27½ .25 .22½ .20
Early Crawford Foster 6 to 8 ft. (¾" up 4 to 6 ft. (½" up 3 to 4 ft. (¾" up Bartlett Beurre Bosc	Late Crawford Levy Late Cli McDevitt's Cli PEARS—on Each Rate 1)\$.55 1)\$.50 1)\$.45 1)\$.40 Doyenne du Co Easter Beurre	I Sang St	rawberry rawberry I French 100 Rate \$.32½ .30 .27½ .25 Barry ckel	Free Cling 1000 Rate \$.27½ .25 .22½ .20
Early Crawford Foster 6 to 8 ft. (¾" up 4 to 6 ft. (½" up 3 to 4 ft. (¾" up 2 to 3 ft. (¼" up Bartlett Beurre Bosc Beurre d'Anjou	Late Crawford Levy Late Cli McDevitt's Cli PEARS—On Each Rate 1)\$.55 1)\$.50 1)\$.45 2)\$.40 Doyenne du Co Easter Beurre Glou Morceau	I Sang St ing St Jap and 10 Rate \$.40 .35 .32 .30 pmice P.	rawberry rawberry I French 100 Rate \$.32½ .30 .27½ .25 Barry ckel inter Neli	Free Cling 1000 Rate \$.27½ .25 .22½ .20
6 to 8 ft. (¾" up 4 to 6 ft. (½" up 3 to 4 ft. (¾" up 2 to 3 ft. (¼" up Bartlett Beurre Bosc Beurre d'Anjou Beurre Hardy	Each Rate (1)\$.55 (2)\$.55 (3)\$.45 (4)\$.40 (4) Doyenne du Co (5) Easter Beurre (6) Glou Morceau	10 Rate \$.40 .35 .32 .30 pmice P.	100 Rate \$.32½ .30 .27½ .25 Barry ckel inter Neli	Free Cling 1000 Rate \$.27½ .25 .22½ .20
6 to 8 ft. (¾" up 4 to 6 ft. (½" up 3 to 4 ft. (¾" up 2 to 3 ft. (¼" up Bartlett Beurre Bosc Beurre d'Anjou Beurre Hardy	Each Rate Rate S.55 S.50 S.60 Rate Rate Rate Rate Rate Rate Rate Rate	10 Rate \$.40 .35 .32 .30 pmice P. Se W	100 Rate \$.32½ .30 .27½ .25 Barry ckel inter Neli	1000 Rate \$.27½ .25 .22½ .20
6 to 8 ft. (¾" up 4 to 6 ft. (½" up 3 to 4 ft. (¾" up 2 to 3 ft. (¼" up Bartlett Beurre Bosc Beurre d'Anjou Beurre Hardy	Each Rate Rate S.55 Comparison Rate Rate Rate Rate Rate Rate Rate Rate	Jap and 10 Rate \$.40 .35 .32 .30 pmice P. Se W er tree h	100 Rate \$.32½ .30 .27½ .25 Barry ckel inter Neli	1000 Rate \$.27½ .25 .22½ .20
6 to 8 ft. (¾" up 4 to 6 ft. (½" up 3 to 4 ft. (¾" up 2 to 3 ft. (¼" up Bartlett Beurre Bosc Beurre d'Anjou Beurre Hardy	Each Rate Rate S.55 Comparison Rate Rate Rate Rate Rate Rate Rate Rate	Jap and Rate \$.40 .35 .32 .30 pmice P. Se W er tree h	100 Rate \$.32½ .30 .27½ .25 Barry ckel inter Neli iigher and Peac 100	1000 Rate \$.27½ .25 .22½ .20 s
6 to 8 ft. (¾" up 4 to 6 ft. (½" up 3 to 4 ft. (¾" up 2 to 3 ft. (¼" up Bartlett Beurre Bosc Beurre d'Anjou Beurre Hardy Pears	Each Rate Rate 1\$.55 2\$.55 3	Jap and 10 Rate \$.40 .35 .32 .30 pmice P. Se W er tree h Apricot 10 Rate	100 Rate \$.32½ .30 .27½ .25 Barry ckel inter Neli iigher and Peac 100 Rate	1000 Rate \$.27½ .25 .22½ .20 \$ \$ \$ \$ \$ \$ \$ \$ \$ \$ \$ \$ \$ \$ \$ \$ \$ \$ \$
6 to 8 ft. (¾" up 4 to 6 ft. (½" up 3 to 4 ft. (¾" up 2 to 3 ft. (¼" up Bartlett Beurre Bosc Beurre d'Anjou Beurre Hardy Pears	Each Rate Rate S.55 S.50 S.00 Rate Rate Rate Rate Rate Rate Rate Rate	Jap and Rate \$.40 35 32 30 pmice P. Se W er tree h Apricot 10 Rate \$.40	100 Rate \$.32½ .30 .27½ .25 Barry ckel inter Neli iigher and Peac 100 Rate \$.27½	1000 Rate \$.27½ .25 .22½ .20 s
6 to 8 ft. (¾" up 4 to 6 ft. (½" up 3 to 4 ft. (¾" up 2 to 3 ft. (¼" up Bartlett Beurre Bosc Beurre d'Anjou Beurre Hardy Pears 6 to 8 ft. (¾" up 4 to 6 ft. (½" up 3 to 4 ft. (¾" up	Each Rate Rate S.55 Comparison Rate Rate Rate Rate Rate Rate Rate Rate	Jap and 10 Rate \$.40 .35 .32 .30 pmice P. Se W er tree h Apricot 10 Rate	100 Rate \$.32½ .30 .27½ .25 Barry ckel inter Neli iigher and Peac 100 Rate	1000 Rate \$.27½ .25 .22½ .20 s
6 to 8 ft. (¾" up 4 to 6 ft. (½" up 3 to 4 ft. (¾" up 2 to 3 ft. (¼" up Bartlett Beurre Bosc Beurre d'Anjou Beurre Hardy Pears	Each Rate Rate S.55 Comparison Rate Rate Rate Rate Rate Rate Rate Rate	Jap and 10 Rate \$.40 .35 .30 omice P. Se W er tree h Apricot 10 Rate \$.40 .35	100 Rate \$.32½ .30 .27½ .25 Barry ckel inter Neli iigher and Peac 100 Rate \$.27½ .25	1000 Rate \$.27½ .25 .22½ .20 s
6 to 8 ft. (¾" up 4 to 6 ft. (½" up 3 to 4 ft. (¾" up 2 to 3 ft. (¼" up Bartlett Beurre Bosc Beurre d'Anjou Beurre Hardy Pears 6 to 8 ft. (¾" up 4 to 6 ft. (½" up 3 to 4 ft. (¾" up	Each Rate Rate S.55 S.50 S.00 Rate Rate Rate Rate Rate Rate Rate Rate	Jap and 10 Rate \$.40 .35 .30 omice P. Se W er tree h Apricot 10 Rate \$.40 .35 .32 .30	100 Rate \$.32½ .30 .27½ .25 Barry ckel inter Neli iigher and Peac 100 Rate \$.27½ .25 .22½ .20	1000 Rate \$.27½ .25 .22½ .20 s h 1000 Rate \$.22½ .20 .17½
6 to 8 ft. (¾" up 4 to 6 ft. (½" up 3 to 4 ft. (¾" up 2 to 3 ft. (¼" up Bartlett Beurre Bosc Beurre d'Anjou Beurre Hardy Pears 6 to 8 ft. (¾" up 4 to 6 ft. (½" up 3 to 4 ft. (¾" up	Each Rate Rate S.55 Comparison Rate Rate Rate Rate Rate Rate Rate Rate	Jap and 10 Rate \$.40 .35 .30 omice P. Se W er tree h Apricot 10 Rate \$.40 .35 .32 .30	100 Rate \$.32½ .30 .27½ .25 Barry ckel inter Neli iigher and Peac 100 Rate \$.27½ .25 .22½ .20	1000 Rate \$.27½ .25 .22½ .20 s h 1000 Rate \$.22½ .20 .17½
6 to 8 ft. (¾" up 4 to 6 ft. (½" up 3 to 4 ft. (¾" up 2 to 3 ft. (¼" up Bartlett Beurre Bosc Beurre d'Anjou Beurre Hardy Pears 6 to 8 ft. (¾" up 4 to 6 ft. (½" up 3 to 4 ft. (¾" up 2 to 3 ft. (¼" up	EARL Color Color	Jap and 10 Rate \$.40 .35 .32 .30 omice P. Se W er tree h Apricot 10 Rate \$.40 .35 .32 .30 Myrobo	100 Rate \$.32½ .30 .27½ .25 Barry ckel inter Neli iigher and Peac 100 Rate \$.27½ .25 .22½ .20 lan 100 Rate	1000 Rate \$.27½ .25 .22½ .20 s h 1000 Rate \$.22½ .20 .17½ .15
6 to 8 ft. (¾" up 4 to 6 ft. (½" up 3 to 4 ft. (¾" up 2 to 3 ft. (¼" up Bartlett Beurre Bosc Beurre d'Anjou Beurre Hardy Pears 6 to 8 ft. (¾" up 4 to 6 ft. (¾" up 3 to 4 ft. (¾" up 2 to 3 ft. (¼" up	Each Rate Rate Solution Rate Rate Solution Rate Rate Rate Rate Rate Rate Rate Rate	Jap and 10 10 10 10 10 10 10 10 10 Rate \$.40 10 Rate \$.40 .35 .30 Myrobo 10 Rate \$.40	100 Rate \$.32½ .30 .27½ .25 Barry ckel inter Neli igher and Peac 100 Rate \$.27½ .25 .22½ .20 lan 100 Rate \$.32½	1000 Rate \$.27½ .25 .22½ .20 s h 1000 Rate \$.22½ .15 1000 Rate \$.27½
6 to 8 ft. (¾" up 4 to 6 ft. (½" up 3 to 4 ft. (¾" up 2 to 3 ft. (¼" up Bartlett Beurre Bosc Beurre d'Anjou Beurre Hardy Pears 6 to 8 ft. (¾" up 4 to 6 ft. (¾" up 2 to 3 ft. (¼" up 4 to 6 ft. (¾" up	Each Rate Rate S.55 S.50 S.60 Romer du Co Easter Beurre Glou Morceau Son Quince 5c pe PLUMS—On Each Rate S.55 S.60 PLUMS—On Each Rate Rate S.55 S.60 PLUMS—On Each Rate S.55 S.55 S.55 S.55 S.55	Jap and 10 Rate \$.40 .35 .30 omice P. Se W er tree h Apricot 10 Rate \$.40 .35 .32 .30 Myrobo 10 Rate \$.40 .35	100 Rate \$.32½ .30 .27½ .25 Barry ckel inter Neli iigher and Peac 100 Rate \$.27½ .25 .22½ .20 lan 100 Rate \$.32½ .30	1000 Rate \$.27½ .25 .22½ .20 s h 1000 Rate \$.22½ .15 1000 Rate \$.27½ .25
6 to 8 ft. (¾" up 4 to 6 ft. (½" up 3 to 4 ft. (¾" up 2 to 3 ft. (¼" up Bartlett Beurre Bosc Beurre d'Anjou Beurre Hardy Pears 6 to 8 ft. (¾" up 4 to 6 ft. (½" up 3 to 4 ft. (¾" up 2 to 3 ft. (¼" up 4 to 6 ft. (½" up 3 to 4 ft. (¾" up 4 to 6 ft. (½" up 4 to 6 ft. (½" up 5 to 4 ft. (¾" up 6 to 8 ft. (¾" up 7 to 6 ft. (½" up 8 to 6 ft. (¾" up 9 to 6 ft. (½" up 9 to 6 ft. (¾" up	Each Rate Rate S.55 S.50 S.60 Romer du Co Easter Beurre Glou Morceau Con Quince 5c pe PLUMS—On Each Rate S.55 S.50 S.50 Rate PLUMS—On Each Rate Rate S.55 S.55 S.50 Rate Rate S.55 S.55 Rate Rate Rate Rate Rate Rate Rate Rate	Jap and 10 Rate \$.40 .35 .32 .30 omice P. Se W er tree h Apricot 10 Rate \$.40 .35 .32 .30 Myrobo 10 Rate \$.40 .35 .32 .30	100 Rate \$.32½ .30 .27½ .25 Barry ckel inter Neli iigher and Peac 100 Rate \$.27½ .25 .22½ .20 lan 100 Rate \$.32½ .30 .27½	1000 Rate \$ $.27\frac{1}{2}$ $.25$ $.22\frac{1}{2}$ $.20$ s h 1000 Rate \$ $.22\frac{1}{2}$ $.15$ 1000 Rate \$ $.27\frac{1}{2}$ $.25$ $.22\frac{1}{2}$ $.25$ $.22\frac{1}{2}$ $.25$ $.22\frac{1}{2}$
6 to 8 ft. (¾" up 4 to 6 ft. (½" up 3 to 4 ft. (¾" up 2 to 3 ft. (¼" up Bartlett Beurre Bosc Beurre d'Anjou Beurre Hardy Pears 6 to 8 ft. (¾" up 4 to 6 ft. (½" up 3 to 4 ft. (¾" up 4 to 6 ft. (½" up 3 to 4 ft. (¾" up 4 to 6 ft. (½" up 3 to 4 ft. (¾" up 4 to 6 ft. (½" up 5 to 3 ft. (¼" up 6 to 8 ft. (¾" up 7 to 3 ft. (¼" up 8 to 6 ft. (½" up 9 to 3 ft. (¼" up 9 to 3 ft. (¼" up 9 to 3 ft. (¼" up	Each Rate	Jap and 10 Rate \$.40 .35 .32 .30 omice P. Se W art ree h Apricot 10 Rate \$.40 .35 .32 .30 Myrobo 10 Rate \$.40 .35 .32 .30	100 Rate \$.32½ .30 .27½ .25 Barry ckel inter Neli iigher and Peac 100 Rate \$.27½ .25 .22½ .20 lan 100 Rate \$.32½ .20 .27½ .27½ .20	1000 Rate \$.27½ .25 .22½ .20 s h 1000 Rate \$.22½ .15 1000 Rate \$.27½ .25
6 to 8 ft. (¾" up 4 to 6 ft. (½" up 3 to 4 ft. (¾" up 2 to 3 ft. (¼" up Bartlett Beurre Bosc Beurre d'Anjou Beurre Hardy Pears 6 to 8 ft. (¾" up 4 to 6 ft. (½" up 2 to 3 ft. (¼" up 4 to 6 ft. (¾" up 4 to 6 ft. (¾" up 2 to 3 ft. (¼" up 4 to 6 ft. (¾" up 2 to 3 ft. (¼" up 4 to 6 ft. (¾" up 4 to 6 ft. (¾" up 5 to 4 ft. (¾" up 6 to 8 ft. (¾" up 7 to 4 ft. (¾" up 8 to 4 ft. (¾" up 8 to 4 ft. (¾" up 9 to 3 ft. (¼" up 9 to 3 ft. (¼" up 9 to 3 ft. (¼" up	EARS—On Each Rate 1	Jap and 10 10 10 10 10 10 Rate \$.40 .35 .32 .30 Myrobo 10 Rate \$.40 .35 .32 .30 Sa	100 Rate \$.32½ .30 .27½ .25 Barry ckel inter Neli iigher and Peac 100 Rate \$.27½ .25 .22½ .20 lan 100 Rate \$.32½ .30 .27½ .21½ .25 .22½ .20	1000 Rate \$ $.27\frac{1}{2}$ $.25$ $.22\frac{1}{2}$ $.20$ s h 1000 Rate \$ $.22\frac{1}{2}$ $.15$ 1000 Rate \$ $.27\frac{1}{2}$ $.25$ $.22\frac{1}{2}$ $.25$ $.22\frac{1}{2}$ $.25$ $.22\frac{1}{2}$
6 to 8 ft. (¾" up 4 to 6 ft. (½" up 3 to 4 ft. (¾" up 2 to 3 ft. (¼" up Bartlett Beurre Bosc Beurre d'Anjou Beurre Hardy Pears 6 to 8 ft. (¾" up 4 to 6 ft. (½" up 3 to 4 ft. (¾" up 4 to 6 ft. (½" up 3 to 4 ft. (¾" up 4 to 6 ft. (½" up 3 to 4 ft. (¾" up 4 to 6 ft. (½" up 5 to 3 ft. (¼" up 6 to 8 ft. (¾" up 7 to 3 ft. (¼" up 8 to 6 ft. (½" up 9 to 3 ft. (¼" up 9 to 3 ft. (¼" up 9 to 3 ft. (¼" up	Each Rate	Jap and 10 Rate \$.40 .35 .30 Dmice P. Se W er tree h Apricot 10 Rate \$.40 .35 .32 .30 Myrobo 10 Rate \$.40 .35 .32 .30 Sa Sa Sa	100 Rate \$.32½ .30 .27½ .25 Barry ckel inter Neli iigher and Peac 100 Rate \$.27½ .25 .22½ .20 lan 100 Rate \$.32½ .20 .27½ .27½ .20	1000 Rate \$ $.27\frac{1}{2}$ $.25$ $.22\frac{1}{2}$ $.20$ s h 1000 Rate \$ $.22\frac{1}{2}$ $.15$ 1000 Rate \$ $.27\frac{1}{2}$ $.25$ $.22\frac{1}{2}$ $.25$ $.22\frac{1}{2}$ $.25$ $.22\frac{1}{2}$
6 to 8 ft. (¾" up 4 to 6 ft. (½" up 3 to 4 ft. (¾" up 2 to 3 ft. (¼" up Bartlett Beurre Bosc Beurre d'Anjou Beurre Hardy Pears 6 to 8 ft. (¾" up 4 to 6 ft. (½" up 2 to 3 ft. (¼" up 4 to 6 ft. (½" up 2 to 3 ft. (¼" up 4 to 6 ft. (½" up 2 to 3 ft. (¼" up 4 to 6 ft. (½" up 5 to 4 ft. (¾" up 6 to 8 ft. (¾" up 7 to 3 ft. (¼" up 8 to 4 ft. (¾" up 9 to 3 ft. (¼" up	Each Rate	Jap and 10 Rate \$.40 .35 .32 .30 omice P. Se W art ree h Apricot 10 Rate \$.40 .35 .32 .30 Myrobo 10 Rate \$.40 .35 .32 .30 Sa Sa Sa Si W	100 Rate \$.32½ .30 .27½ .25 Barry ckel inter Neli iigher and Peac 100 Rate \$.27½ .25 .22½ .20 lan 100 Rate \$.32½ .20 lan 100 Rate \$.32½ .20 lan ton Rate \$.32½ .25 nta Rosa tsuma mon ickson	1000 Rate \$ $.27\frac{1}{2}$ $.25$ $.22\frac{1}{2}$ $.20$ s h 1000 Rate \$ $.22\frac{1}{2}$ $.15$ 1000 Rate \$ $.27\frac{1}{2}$ $.25$ $.22\frac{1}{2}$ $.25$ $.22\frac{1}{2}$ $.25$ $.22\frac{1}{2}$
6 to 8 ft. (¾" up 4 to 6 ft. (½" up 3 to 4 ft. (¾" up 2 to 3 ft. (¼" up Bartlett Beurre Bosc Beurre d'Anjou Beurre Hardy Pears 6 to 8 ft. (¾" up 4 to 6 ft. (¾" up 3 to 4 ft. (¾" up 2 to 3 ft. (¼" up 4 to 6 ft. (½" up 3 to 4 ft. (¾" up 4 to 6 ft. (¾" up 4 to 6 ft. (¾" up 5 to 3 ft. (¼" up 8 to 4 ft. (¾" up 9 to 3 ft. (¼" up 9 to 3 ft.	Each Rate	Jap and 10 Rate \$.40 .35 .32 .30 omice P. Se W art ree h Apricot 10 Rate \$.40 .35 .32 .30 Myrobo 10 Rate \$.40 .35 .32 .30 Sa Sa Sa Si W	100 Rate \$.32½ .30 .27½ .25 Barry ckel inter Neli iigher and Peac 100 Rate \$.27½ .20 lan 100 Rate \$.22½ .20 lan 100 Rate \$.32½ .20 lan 100 Rate \$.32½ .25 nta Rosa tsuma mon	1000 Rate \$ $.27\frac{1}{2}$ $.25$ $.22\frac{1}{2}$ $.20$ s h 1000 Rate \$ $.22\frac{1}{2}$ $.15$ 1000 Rate \$ $.27\frac{1}{2}$ $.25$ $.22\frac{1}{2}$ $.25$ $.22\frac{1}{2}$ $.25$ $.22\frac{1}{2}$

PRUNES—On Apricot and Peach						
		Е	ach	10	100	1000
			Rate	Rate	Rate	Rate
6 to 8 ft.	(3/4"	up)\$.55	\$.40	\$.271/2	\$.221/2
4 to 6 ft	(1/2"	up)	.50	.35	.25	.20
		up)		.32	$.22\frac{1}{2}$	$.17\frac{1}{2}$
		up)		.30	.20	.15
- 10 0 10.	\ / *	PRUN		n Myrok	oolan	
			ach	10	100	1000
			Rate	Rate	Rate	Rate
6 to 8 ft.	(3/1"	up)\$.55	\$.40	\$.321/2	\$.27½
4 to 6 ft.	(1/2"	up)	.50	.35	.30	.25
		up)		.32	$.27\frac{1}{2}$	$.22\frac{1}{2}$
		up)		.30	.25	.20
		ch Imperia			gar	
French In	aprov	ed Robe de	Sarger	nt Tr	agedy	
Hungaria						



Santa Rosa

POMEGRA	NATES		
Each	10	100	1000
Rate	Rate	Rate	Rate
4 to 6 ft. $(\frac{1}{2}'' \text{ up})$ \$.50	\$.35	\$.30	\$.25
3 to 4 ft. (3/8" up)	.30	.25	.20
2 to 3 ft. (¼" up)	.25	.20	.15
Wonder	ful		
QUINCE			
Each	10	100	1000
Rate	Rate	Rate	Rate
6 to 8 ft. (¾" up)\$.65	\$.50	\$.40	\$.35
4 to 6 ft. $(\frac{1}{2}'' \text{ up})$.45	.35	.30
3 to 4 ft. (%" up)	.40	.30	.25
2 to 3 ft. (¼" up)	.35	.25	.20
Apple or Orange Pineapple	Sn	nyrna	
LOQUATS	-Seedlin	gs	
			Each
3 to 4 ft			\$1.50
2 to 3 ft			1.25
PECANS—	-Seedlings	S	
			Each
3 to 4 ft			\$.75
OLIVES			
		10	
	Rate		Rate
5% to 3/4"		\$.90	\$.80
½ to 5%"		.80	.70
Manzai	nillo		

	WALNUTS	-Grafte	d on Cal	if. Black
		Each		100
		Rate	Rate	Rate
8 to 10 ft. (1" up) 6 to 8 ft. (34" up) 	\$2.00	\$1.75	\$1.50
6 to 8 ft. (¾" ur 4 to 6 ft. (½" ur	0)	1.75	1.50	1.25
3 to 4 ft. (\%" up)) .)	1.50 1.95	$\frac{1.25}{1.00}$	1.00 .75
Eureka Franquette	Mayette Payne's Seed	Pl ling	acentia l	Perfection
	WALNUTS	—Calif.	Black Se	edlings
		Each	10	100
		Rate	Rate	Rate
8 to 10 ft		\$.65	\$.50	\$.40
6 to 8 ft		60	.45	.35
4 to 6 ft	· · · · · · · · · · · · · · · · · · ·	55	.40	.30
CI	TRUS F	RUIT	'S	
			Each	
1/ +0 5/ "			Rate	Rate
½ to 5%"	••••••		\$1.50	\$1.25
Eureka Lemon Marsh's Seedless I Dancy Tangerine	Rul	by Blood	Orange	
Marsh's Seedless I	Pomelo Sat	suma Or	ange	
Lime	w a	shington encia Or	navei C	range
Lime	v ai	encia Oi	ange	
G	RAPE V	IND	3	
TARIF	AND SHIPPII	NG VAR	IFTIES	
				1000
No. 1	\$ 95	\$1.50	\$5.00	\$40.00
No. 2	.20	1.00	3.50	25.00
Cornichon	Flome Telsers	3.1.	ala ca	20.00
Emperor	Flame Tokay Fresno Beaut	V	araga	
13mperor	Tresno Beaut,	J		
	WINE VARI			
No. 1 No. 2	Each	10	100	1000
No. 1	\$.25	\$1.50	\$6.00	
No. 2		1.00	4.00	35.00
Alicante Bouschet	Mission	Zi	nfandel	
Black Malvoise	Rose of Peru			
Α	MERICAN VA	RIETIES	3	
			Each	10
No. 1			\$.25	\$1.50
Concord		Ni	agara	
	ar	-		
	SPECIA	L		
OLIVET	TE BLANCHE	(Lady	Finger)	
	Each	10	100	1000
No. 1	\$.25	\$1. 50	\$6.00	\$50.00
THE	BERRY	DDI	TTTC	
Int	DEKKI			
G 1 m		Each	10	100
Cory's Thornless B	lackberry	\$.25	\$2.00	\$12.50
Mammoth Blackbe Dewberry			$\frac{1.50}{1.50}$	$10.00 \\ 10.00$
Gooseberry			$\frac{1.50}{2.50}$	20.00
Loganberry			1.50	10.00
Raspberry		20	1.50	10.00
			2.50	20.00
Banner Strawberry	7		.30	2.00
ACDADACTIC		Each	10	100
ASPARAGUSRHUBARB			\$.30	\$ 2.00 15.00
RHUDARB		ф .25	2.00	10.00

ORNAMENTAL DEPARTMENT

DECIDUOUS SHADE TREES

ACER	Mai	ple)
,,,,,,,,,,,,,,,,,,,,,,,,,,,,,,,,,,,,,,,		,

Each	10
6 to 8 ft\$1.50	\$10.00
8 to 10 ft	15.00
BALM OF GILEAD	
Each	10
6 to 8 ft\$.75	\$ 6.00
8 to 10 ft	7.50
10 to 12 ft	10.00 -
ELM (American)	
Each	10
4 to 6 ft\$.75	\$ 6.00
6 to 8 ft	7.50
8 to 10 ft	10.00




Texas Umbrella

SYCAMORE (European)	
6 to 8 ft\$1.25 l	Each
8 to 10 ft	Each
10 to 12 ft	Each
TEXAS UMBRELLA	
4 to 6 ft\$.75 1	
6 to 8 ft	Each
8 to 10 ft	Each
DECIDUOUS SHRUBS	
	100
CALIFORNIA PRIVET (Hedge Plant)— 2 to 3 ft\$.20 \$	15.00
HYDRANGEA\$1.00	Each

EVERGREEN TREES AND SHRUBS

AR	R	าห	V	1 1 /	ΔF

ARBOR VIIAL		
Balled, 1½ to 2 ft	\$1.50	Each
Balled, 2 to 3 ft	2.00	Each
BOXWOOD		
Balled, Cones, Globes, Squares\$2.50 to	\$5.00	Each
	70.00	
COTONEASTER (Red or Yello	w Be	rries)
Balled, 2 to 3 ft	\$1.75	Each
CYPRESS (Arizonica and Italian)		
Each	1	0
Balled, 2 to 3 ft\$1.75	\$1:	5.00
Balled, 3 to 4 ft		
·		



EVONYMOUS (Green, Golden or Silver	Varieg	ated)				
Balled, 1 to 2 ft	\$1.25	Each				
Balled, 2 to 3 ft						
MAHONIA (Oregon Grape)						
Balled, 2 to 3 ft	\$1.50	Each				
NANDINA (White Flowers and Red Berries)						
Balled, 1 to 2 ft	\$1.75	Each				
PYRACANTHA (Evergreen Hawthon	rn)					
Balled, 2 to 3 ft	\$1.50	Each				
SPANISH BROOM						
Potted, 3 to 4 ft	\$1.00	Each				
,						
ROSES						
Price	\$.50	Each				
	,					