

1982 Census of Service Industries

REFERENCE COPY

SC82-A-21

GEOGRAPHIC AREA SERIES

Maryland



The publications
from the 1982 Economic and
Agriculture Censuses are dedicated
to the memory of Shirley Kallek,
Associate Director for Economic Fields.
During her career at the Bureau of the
Census (1955 to 1983), she continually
directed efforts to improve
the timeliness and accuracy of
economic statistics.

1982

Census of Service Industries

SC82-A-21

GEOGRAPHIC AREA SERIES

Maryland

Issued November 1984



U.S. Department of Commerce

Malcolm Baldrige, Secretary Clarence J. Brown, Deputy Secretary Sidney Jones, Under Secretary for Economic Affairs

BUREAU OF THE CENSUS

John G. Keane,

Director



BUREAU OF THE CENSUS John G. Keane, Director C. L. Kincannon, Deputy Director

Charles A. Waite, Associate Director for Economic Fields

John H. Berry, Assistant Director for Economic and Agriculture Censuses

> BUSINESS DIVISION Howard N. Hamilton, Chief

ACKNOWLEDGMENTS—Many persons participated in the various activities of the 1982 Census of Service Industries. Primary direction of the program was performed by Shiriey Kallek, Associate Director for Economic Fields (until May 1983), Charles A. Waite, her successor, and Michael G. Farrell, Assistant Director for Economic and Agriculture Censuses (until August 1984), and John H. Berry, his successor.

This report was prepared in the Business Division under the general direction of Gerald F. Cranford, Chief (until December 1983), and Howard N. Hamilton, his successor. Bobby E. Russell, Assistant Division Chief for Census Programs, was responsible for the overall planning and management of the census of service industries; he also coordinated Business Division's activities with other divisions.

Planning and implementing this report were under the direction of Sidney O. Marcus, Chief, Service Census Branch, with primary staff assistance by Jack B. Moody, Rockwell Livingston, Leatrice D. Hines, Thomas E. Bell, Tom S. Hinman, Kathryn B. Cheza, Helen M. Reilly, and Donna L. Nafzinger. Alvin H. Barten, Chief, Cross Industries Branch, with primary staff assistance by Edward D. Walker, coordinated activities, specifications, and procedures with the other economic censuses. Computer programs were developed under the general supervision of Howard R. Dennis, Assistant Division Chief for Data Processing. William C. Wester, Chief, Census Programming Branch, assisted by Steven G. McCraith, Judith A. McKay, William E. Jagg, and Robert J. Hemmig, was primarily responsible for planning and implementing the programs. The computer programs were developed by Leonard S. Sammarco, Jane M. Jaworski, Ann Chen Liau, Janice S. Farquhar, Donald K. Salzman, and Christina Arledge. Emory G. Fuller and Pearl E. Young were responsible for scheduling and control of computer processing. Quality control and sample design were under the direction of Nash J. Monsour, Assistant Division Chief for Research and Methodology, with primary staff assistance by Joseph K. Garrett, Carl A. Konschnik, and Michael Z. Shimberg. Dorothy J. Reynolds, Assistant Division Chief for Current Programs, provided valuable assistance in coordinating the current survey interface.

Systems and procedures for mailout, receipt, correspondence, data input, industry classification, other clerical processing, administrative record processing, and quality control, along with the associated electronic computer programs, were developed in the Economic Surveys Division, W. Joel Richardson, Chief.

Planning, design, review, and composition of report forms were performed in the Administrative Services Division, Robert L. Kirkland, Chief.

Publication planning, design, editorial review, composition, and printing procurement were performed in the Publications Services Division, Raymond J. Koski, Chief.

Geographic coding procedures and associated computer programs were developed in the Geography Division, Robert W. Marx, Chief.

Mailout preparation and receipt operations, clerical and analytical review activities, data keying, and geocoding review were performed in the Data Preparation Division, Don L. Adams, Chief.

Computer processing was performed in the Computer Services Division, C. Thomas DiNenna, Chief (until February 1984), and John E. Halterman, his successor.

Photocomposition programs for the statistical tables were developed in the Systems Support Division, Larry J. Patin, Chief (until October 1983), and Arnold E. Levin, his successor.

The overall planning and review of the census operations were performed by the staff of the office of the Assistant Director for Economic and Agriculture Censuses.

Special acknowledgment is also due the many businesses whose cooperation has contributed to the publication of these data.

Library of Congress Cataloging in Publication Data

Census of service industries (1982) 1982 census of service industries.

Contents: [1] Geographic area series — [2] Industry series.

Supt. of Doc. no.: C 3.257/3: SC82-A-

1. Service industries - United States - Statistics.

I. United States. Bureau of the Census. II. Title.

HD9981.4.C46 1984

338.4′7′000973

83-600218

For sale by Superintendent of Documents, U.S. Government Printing Office, Washington, D.C. 20402.

INTRODUCTION

ECONOMIC CENSUSES OVER TIME

The early beginnings of America's industrial output were first measured in the United States in the 1810 Decennial Census and again in 1820, when questions on manufacturing were included with those for population. Beginning with the 1840 Decennial Census, there were enumerations of manufactures and mineral industries at 10-year intervals up to and including the year 1900 for manufactures and 1940 for mineral industries. The latter census was again taken for 1954, 1958, 1963, and 1967.

Because of the increasing dominance of manufacturing in the early 20th century, Congress directed that quinquennial censuses of manufactures be taken beginning in 1905. However, from 1919 through 1939, these censuses were conducted every 2 years. The need for warrelated current surveys in the early 1940's postponed the next census of manufactures until 1948 (for 1947). That census was again taken for 1954, 1958, 1963, and 1967.

Retail and wholesale trade data were first collected in 1930, and in 1933 information on selected service industries was added to the data-collection operation. These business censuses, as they were called, were again taken for 1935, 1939 (as part of the 1940 decennial program), 1948, 1954, 1958, 1963, and 1967.

Information on construction industries was first obtained in 1930 and again for 1935 and 1939. Data for the full spectrum of construction industries were not gathered again until 1968 (for 1967).

The need for transportation data to supplement information available from existing governmental or private sources was recognized by Congress in the late 1950's and early 1960's. The census of transportation (consisting of several surveys) was first taken for 1963 and again for 1967.

Since 1967, all of the above censuses have been taken quinquennially as part of the Census Bureau's economic census program. (For the 1977 censuses, the coverage of the service industries was broadened from "selected services" to all services, except religious organizations and private households. A total of 41 additional four-digit standard industrial classifications1 (SIC's) in 7 SIC major groups was added to the scope of the census. While most of the industries included for the first time for 1977 were covered again for 1982, some were not, i.e., hospitals; elementary and secondary schools; colleges, universities, and professional schools; junior colleges and technical institutes; labor unions and similar labor organizations; and political organizations.)

The first manufacturing census for an outlying area was conducted in Puerto Rico for the year 1909. Thereafter, with the exception of 1929, a census was taken at 10-year intervals through 1949. The first censuses of retail trade, wholesale trade, and selected service industries in Puerto Rico were conducted for 1939. These censuses also were taken for the years 1949, 1954, 1958, 1963, and 1967. A census of construction industries was first introduced in Puerto Rico for 1967. These censuses of Puerto Rico have been taken since then for the years 1972, 1977, and 1982.

Censuses of manufactures, retail trade, wholesale trade, and selected service industries were conducted in Guam and the Virgin Islands of the United States for 1958, 1963, 1967, 1972, 1977, and 1982. Censuses of mineral industries were taken in the Virgin Islands of the United States for the years 1958, 1963, and 1967 but not since that time. A census of construction industries was also undertaken in these areas for 1972, 1977, and 1982.

Retail trade, wholesale trade, selected service industries, manufacturing, and construction industries were canvassed for the first time in the Northern Mariana Islands in 1983 (for 1982).

For 1982, the economic censuses and agriculture censuses were conducted concurrently.

USES OF THE ECONOMIC CENSUSES

The economic censuses are the major source for facts about the structure and functioning of the Nation's economy and provide essential information for government, business, industry, and the general public. They provide an important part of the framework for such composite measures as the gross national product, inputoutput measures, indexes of industrial production, and indexes measuring productivity and price levels. Information from the censuses is used to establish sampling frames and as benchmarks for current surveys of business activity, which are essential for measuring short-term economic conditions.

State and local governments use census data to assess business activities within their jurisdictions. The private sector uses the data to forecast general economic conditions; analyze sales performance; lay out sales territories; allocate funds for advertising; decide on locations for new plants, warehouses, or stores; and measure potential markets in terms of size, geographic areas, kinds of business, and kinds of products made or sold.

Following every census, thousands of businesses and other users purchase reports. Likewise, census facts are widely disseminated by trade associations, business journals, and newspapers. Volumes containing census statistics are available in most major public and college libraries. All 1982 data are available on microfiche from the U.S. Government Printing Office and most data on

^{&#}x27;Standard Industrial Classification Manual: 1972. For sale by Superintendent of Documents, U.S. Government Printing Office, Washington, D.C. 20402. Stock No. 041-001-00066-6. 1977 Supplement. Stock No. 003-005-00176-0.

computer tape from the Census Bureau. Finally, the more than 50 State Data Centers also are suppliers of economic census statistics.

AUTHORITY AND SCOPE OF THE ECONOMIC CENSUSES

The economic censuses are required by law under title 13 of the United States Code, sections 131, 191, and 224, which directs that they be taken at 5-year intervals for the years ending in 2 and 7. The 1982 Economic Censuses covered manufacturing, mining, construction industries, retail trade, wholesale trade, service industries, and selected transportation activities. Special programs also cover minority-owned and women-owned businesses. The next economic censuses are scheduled to be taken in 1988 for the year 1987.

CENSUS OF SERVICE INDUSTRIES

The 1982 Census of Service Industries, part of the 1982 Economic Censuses, covered service industries as defined in the Standard Industrial Classification (SIC) Manual,¹ except Hospitals (SIC 806), Elementary and secondary schools (SIC 821), Colleges, universities, professional schools, and junior colleges (SIC 822), Labor unions and similar labor organizations (SIC 863), Political organizations (SIC 865), Religious organizations (SIC 866), Private households (SIC 881), and governmental organizations classified in the covered industries.

Data are presented for establishments in the following classifications:

SIC code	Title
70	Hotels, rooming houses, camps, and other lodging places
72	Personal services
73	Business services
75	Automotive repair, services, and garages
76	Miscellaneous repair services
78, 79	Amusement and recreation services, including motion pictures
80, ex. 806	Health services, except hospitals
81	Legal services
823, 4, 9	Selected educational services
83	Social services
84	Noncommercial museums, art galleries, and botanical and zoological gardens
861, 2, 4, 9	Selected membership organizations
89	Miscellaneous services

This series of reports presents data for service establishments of firms subject to Federal income tax and

(in separate tables) for firms which are exempt from Federal income tax under provisions of section 501 of the Internal Revenue Code. For 1982, only establishments with some payroll during the year are included; for previous census years, all establishments are included. For a more detailed explanation, see appendix A.

Many of the ''kinds of business'' or operation included in this report are not commercial in the sense of a ''forprofit' activity; and the terms used to describe commercial business units often are not descriptive of such services. However, in the aggregate measurement of the production and delivery of goods and services in the economy, an attempt is made to maintain as much conformity of measures as practicable. Therefore, while some of the data measures, concepts, or terms (such as "business," "establishment," and "firm") are not usually associated with many of the noncommercial and professional activities, it must be recognized that they refer to an economic unit, such as a physical location or legal entity, involved in the production or distribution of goods or rendering of services.

The basic tabulations in this report do not include data for establishments which are auxiliary (primary function is providing a service, such as warehouses) to service establishments within the same organization. Data for auxiliaries are presented for selected industrial classifications in tables included in the United States Summary report issued as part of this series. Data for auxiliaries are presented for more detailed industry breakdowns in a subsequent report issued as part of the 1982 Enterprise Statistics reports.

For the 1982 Census of Service Industries, large- and medium-size firms, plus all firms known to operate more than one establishment, were sent questionnaires to be completed and returned to the Bureau by mail. For most very small firms, data from existing administrative records of other Federal agencies were used instead. These records provided basic information on location, kind of business, receipts, payroll, number of employees, and legal form of organization. In addition, more detailed information for selected kinds of business was obtained on the various questionnaires.

Appendix A gives a more detailed explanation of census coverage and methodology.

CENSUS DISCLOSURE RULES

In accordance with Federal law governing census reports, no data are published that would disclose the operations of an individual establishment or business. However, the number of establishments in a kind-of-business classification is not considered a disclosure, so this information may be released even though other information is withheld.

GEOGRAPHIC AREAS COVERED

This report series presents data for the following areas:

- 1. The United States as a whole.
- 2. Each State and the District of Columbia.

¹Standard Industrial Classification Manual: 1972. For sale by Superintendent of Documents, U.S. Government Printing Office, Washington, D.C. 20402. Stock No. 041-001-00066-6. 1977 Supplement, Stock No. 003-005-00176-0.

- 3. Each standard consolidated statistical area (SCSA) defined by the Office of Management and Budget as of January 1, 1982, meeting the criteria published in the 1975 Standard Metropolitan Statistical Areas manual or Federal Register, January 3, 1980, Vol. 45, No. 2.23 An SCSA is an area used to facilitate the presentation and analysis of data for large concentrations of metropolitan populations. It includes two or more contiguous standard metropolitan statistical areas which have a population of at least 1.000,0004 and which meet specific criteria of urban character and of social and economic integration.
- 4. Each standard metropolitan statistical area (SMSA) defined by the Office of Management and Budget as of January 1, 1982, meeting the criteria published in the 1975 Standard Metropolitan Statistical Areas manual or Federal Register, January 3, 1980, Vol. 45, No. 2.3 An SMSA is an integrated economic and social unit with a population nucleus of at least 50,000 inhabitants.4 Each SMSA consists of one or more counties meeting standards of metropolitan character; in New England, cities and towns rather than counties are the component geographic units.
- 5. The area within the State outside standard metropolitan statistical areas.
- 6. Each county or county equivalent. 5 6
- 7. Each municipality of 2,500 inhabitants or more incorporated as a city, borough, village, or town.4 5
 - For the economic censuses, boroughs and census areas in Alaska, boroughs in New York, and towns in New York and Wisconsin are not included in this category.
- 8. Special economic urban areas (SEUA's), which include townships in New Jersey and Pennsylvania and towns in New England with 10,000 inhabitants or more.4

DOLLAR VALUES

All dollar values presented in this report are expressed in current dollars, i.e., 1982 data are expressed in 1982 dollars and 1977 data in 1977 dollars. Consequently, when making comparisons to prior years, users of the data should consider the inflation that has occurred.

RELIABILITY OF DATA

All data compiled in this report originated from either census questionnaires or administrative records of other Federal agencies and, therefore, are not subject to sampling errors. However, the data are subject to nonsampling errors. Nonsampling errors can be attributed to many sources: inability to identify all cases in the actual universe; definition and classification difficulties; differences in the interpretation of questions; errors in recording or coding the data obtained; and other errors of collection, response, coverage, and estimation for missing or misreported data.

The accuracy of these tabulated data is determined by the joint effects of the various nonsampling errors. No direct measurement of these effects has been obtained except for estimation for missing or misreported data; however, precautionary steps were taken in all phases of the collection, processing, and tabulation of the data in an effort to minimize the effects of nonsampling errors.

The Bureau of the Census obtains on computer tape limited information extracted from administrative records of other Federal agencies. This information is used in conjunction with other information available to the Census Bureau to develop estimates for small employers and other establishments for which responses were not received in time for publication. For an indication of the extent that data included in these reports were obtained from the administrative records of other Federal agencies and from estimation, rather than reports directly from respondents, see appendix E. Also, see appendix A for a more detailed explanation of census coverage and methodology.

MICROFICHE AND COMPUTER TAPES

The data in this report series are also available on microfiche and computer tapes. Microfiche reports are sold by the U.S. Government Printing Office. Computer tapes are sold by the Data User Services Division, Customer Services (Tapes), Bureau of the Census, Washington, D.C. 20233.

SPECIAL TABULATIONS

Special tabulations of data collected in the 1982 Census of Service Industries may be obtained, depending on availability of time and personnel, on computer tape or in tabular form. The data will be in summary form and subject to the same rules prohibiting disclosure of confidential information (including name, address, kind of business, or other data for individual business establishments or companies) as are the regular publications.

²Standard Metropolitan Statistical Areas, Revised Edition 1975 (for SMSA's prior to January 3, 1980). For sale by Superintendent of Documents, U.S. Government Printing Office, Washington, D.C. 20402 and Federal Register (for SMSA's since January 3, 1980), Vol. 45, No. 2, pages 956-963. Available from Office of Information and Regulatory Affairs, Office of Management and Budget, Washington, D.C. 20503.

³On June 30, 1983, the Office of Management and Budget announced newly defined metropolitan statistical areas (MSA's), consolidated metropolitan statistical areas (CMSA's), and primary metropolitan statistical areas (PMSA's) into which previously defined SMSA's and SCSA's were restructured. The 1982 Economic Censuses publications do not present data for the newly defined areas. These areas were defined after 1982 publication plans were almost complete. Inclusion of the newly defined areas would have materially delayed the publication of the 1982 Economic Censuses reports. However, limited 1977 data for the new areas will be published in the 1984 edition of the State and Metropolitan Area Data Book, and limited 1982 data will be published in the 1985 edition.

^{*}According to 1980 Census of Population.

⁶Those defined as of January 1, 1982.

See appendix F for Alaska, Louisiana, Maryland, Missouri, Montana, Nevada, Virginia, and District of Columbia county equivalents.

Special tabulations are prepared on a cost basis. A request for a cost estimate, as well as exact specifications on the type and format of the data to be provided, should be directed to the Chief, Business Division, Bureau of the Census, Washington, D.C. 20233.

To discuss a special tabulation before submitting specifications, call 301-763-5282.

ABBREVIATIONS AND SYMBOLS

The following abbreviations and symbols are used in this publication:

- See kind-of-business descriptions in appendix A for treatment of plant outlets.
- Data not provided because establishments without payroll are classified only at a broader kind-of-business level by the Internal Revenue Service.
- Represents zero.

- † † Not available. Data for most establishments without payroll were extracted from information reported by businesses on Internal Revenue Service (IRS) Form 1040, Schedule C. These data could not be published as planned because many businesses were miscoded by IRS into miscellaneous categories rather than being classified in the specific kind of business.
- (D) Withheld to avoid disclosing data for individual companies; data are included in broader kindof-business totals.
- (IC) Independent city. Not available. (NA) (NC) Not comparable. (X) Not applicable.
- Not elsewhere classified. n.e.c.
- Part. pt. Revised.
- SIC Standard Industrial Classification. Standard Consolidated Statistical Area. SCSA Standard Metropolitan Statistical Area. SMSA

Users' Guide for Locating Statistics in This Report by Table Number

Information shown in tables								Table							
information shown in tables	1a	1b	2a	2b	За	3b	4a	4b	5a	5b	6	7	8	9	10
GEOGRAPHIC AREAS					,										
The State	×	Х	Х	×	X	×	×	X					X	×	X
Area of the State not in any SMSA Counties in the State			:						X	X	١X	1X	X ² X	×	²X
DATA ITEMS ³															
Establishments	X	×	x	X			×	×	X	×	×	X	×		
Expenses	X	×	X	X			X X	X	X	×	×	X	×		
including March 12	X	X	×				×	Х	×	×	Х	X	X		
1977 to 1982 comparative statistics (expenses, payroll)				X	X										
Revenue per establishment					X	X X	:		:						
Expenses per employee					X	X X X									
Counties ranked by volume of receipts														X	
receipts															²X

Includes areas with 300 or more service establishments of firms subject to Federal income tax.

Includes places with 2,500 inhabitants or more, according to the 1980 Census of Population.

³See Explanation of Terms, appendix A.

Users' Guide for Locating Statistics in the 1982 Census of Service Industries Reports

Information shown in reports by kind of business or industry category											
		Inform	nation show	n in repor	ts by kind	of business	s or indust	ry categ	ory		
Report and geographic area	Number of estab- lish- ments	Receipts/ Revenue (\$1,000)	Payroll (\$1,000)	Number of employ- ees	Selected ratios	Receipts size and employ- ment size of establish- ments and firms	Concentration ratio of largest firms	Single units and multi- units	Legal form of organi- zation	Selected topics	
GEOGRAPHIC AREA SERIES											
United States State SCSA SMSA County Place	× × × × ×	x x x x x	X X X X X	X X X X X	××						
ESTABLISHMENT AND FIRM SIZE (INCLUDING LEGAL FORM OF ORGANIZATION)							•				
United States	×	X	Х	Х		×	×	×	×		
CAPITAL EXPENDI- TURES, DEPRECI- ABLE ASSETS, AND OPERATING EXPENSES											
United States		×	×						×	×	
HOTELS, MOTELS, AND OTHER LODGING PLACES											
United States State	X X X	X X X	X X	×						×	
MOTION PICTURE INDUSTRY		:									
United States State	X X X	× × ×	×	X X						×	
MISCELLANEOUS SUBJECTS											
United States	X X X	× × ×	× × ×	X X X						X X X	

Maryland

CONTENTS

[Page numbers listed here omit the prefix that appears as part of the number of each page]

Introduction	age III VII VIII 2
TABLES	
1a, Summary Statistics for Firms Subject to Federal Income Tax for the State: 1982 2a. Comparative Statistics for Firms Subject to Federal Income Tax for the State: 1982 2b. Comparative Statistics for Firms Subject to Federal Income Tax for the State: 1982 and 1977 2c. Comparative Statistics for Firms Exempt From Federal Income Tax for the State: 1982 and 1977 3a. Selected Ratios for Firms Subject to Federal Income Tax for the State: 1982 3b. Selected Ratios for Firms Exempt From Federal Income Tax for the State: 1982 4a. Summary Statistics for Firms Subject to Federal Income Tax for Standard Metropolitan Statistical Areas: 1982 4b. Summary Statistics for Firms Exempt From Federal Income Tax for Standard Metropolitan Statistical Areas: 1982 5c. Summary Statistics for Firms Subject to Federal Income Tax for the Area Outside Standard Metropolitan Statistical Areas: 1982 5d. Summary Statistics for Firms Exempt From Federal Income Tax for the Area Outside Standard Metropolitan Statistical Areas: 1982 6d. Summary Statistics for Firms Subject to Federal Income Tax for Counties With 300 Establishments or More: 1982 7d. Summary Statistics for Firms Subject to Federal Income Tax for Places With 300 Establishments or More: 1982 8d. Summary Statistics for Firms Subject to Federal Income Tax for Counties and for Places With 2,500 Inhabitants or More: 1982 9d. Counties Ranked by Volume of Receipts of Firms Subject to Federal Income Tax: 1982 10d. Places With 2,500 Inhabitants or More Ranked by Volume of Receipts of Firms Subject to Federal Income Tax: 1982	3 6 7 10 10 13 13 29 33 35 36 52 61 63 63
APPENDIXES	
A. General Explanation B. General Questions C. Kind-of-Business Titles and Reporting-Form Numbers D. Standard Metropolitan Statistical Areas E. Percent of Receipts/Revenue Based on Administrative Records and Estimation for the State: 1982 F. Geographic Notes	B-1 C-1 D-1 E-1

SUMMARY OF FINDINGS

FIRMS SUBJECT TO FEDERAL INCOME TAX

Data from the 1982 Census of Service Industries show that Maryland's 22,628 service industries establishments of firms with payroll that were subject to Federal income tax had receipts totaling \$8.6 billion and payroll of \$3.4 billion.

For establishments with payroll, receipts of offices of physicians totaled \$960 million, compared to \$516 million in 1977. Other leading service kinds of business in 1982 were engineering, architectural, and surveying services with receipts of \$898 million; computer programming and other software services with \$704 million in receipts; and management, consulting, and public relations services, \$488 million.

Receipts per establishment averaged \$379 thousand in 1982. Facilities management services averaged \$2.8 million per establishment; data processing services, \$2.6 million; computer programming and other software services also with \$2.6 million; and industrial launderers, \$2.0 million.

Receipts per employee averaged \$38 thousand in 1982. Automotive rental and leasing services, without drivers had receipts per employee of \$98 thousand, which contrasts sharply with the \$11 thousand per employee average for help supply services.

There were 228,096 paid employees (full- and parttime) working in service industries in the State as of mid-March 1982. Engineering, architectural, and surveying services had 18,791 employees; offices of physicians, 16,827 employees; and nursing and personal care facilities, 13,915.

Montgomery County led all counties in the State, accounting for 35 percent of the State total for service industries receipts. The city of Baltimore had the largest receipts among the places in the State, with 17 percent of the State total.

ORGANIZATIONS EXEMPT FROM FEDERAL INCOME TAX

Data from the census show that Maryland's 2,580 service industries establishments of firms and other organizations with payroll that were exempt from Federal income tax had revenue totaling \$1.4 billion, expenses of \$1.2 billion, and payroll of \$503 million in 1982.

For establishments in the tax-exempt category, civic, social, and fraternal associations had revenue of \$193 million. Other leading classifications were nursing and personal care facilities with revenue of \$105 million; and outpatient care facilities, \$91 million.

There were 42,959 paid employees (full- and part-time) working in establishments of organizations exempt from Federal income tax as of mid-March 1982. Civic, social, and fraternal associations had 6,352 employees; nursing and personal care facilities, 5,925; and individual and family social services, 3,261.

Table 1a. Summary Statistics for Firms Subject to Federal Income Tax for the State: 1982

		All establishments					Establishments with payroll					
SIC code	Kind of business or operation			Unincor busines opera						Paid employees		
		Number	Receipts (\$1,000)	Individual proprie- torships (number)	Partner- ships (number)	Number	Receipts (\$1,000)	Annual payroll (\$1,000)	First quarter payroll (\$1,000)	for pay period including March 12 (number)		
	Total	Ħ	Ħ	Ħ	Ħ	22 628	8 583 343	3 404 469	804 392	228 096		
70	Hotels, motels, and other lodging places	#	#	#	#	439	361 942	93 187	20 688	12 501		
7011 7011 pt.	Hotels, motor hotels, and motels	#	#	#	# #	375 112	353 777 192 819	91 557 52 669	20 351 12 246	12 323 7 093		
7011 pt. 7011 pt.	Hotels, 25 guestrooms or more Hotels, less than 25 guestrooms Motels, motor hotels, and tourist courts Motels, tourist courts	**	**	**	**	95 17 263	190 721 2 098 160 958	52 359 310 38 888	12 182 64 8 105	7 036 57 5 230		
7011 pt. 7011 pt. 7011 pt.	Motels, tourist courts	# #	#	#	#	235 28	124 714 36 244	29 288 9 600	5 980 2 125	3 850 1 380		
702, 3, 4 703	Other lodging places Trailening parks and camps	# #	#	#	# #	64 35	8 165 6 395	1 630 1 190	337 235	178 103		
7032 7033	Sporting and recreational camps Trailering parks and camp sites for transients	# #	#######################################	#	# #	13 22	1 797 4 598	345 845	48 187	19 84		
702, 4 702 704	Rooming, boarding, and membership lodging Rooming and boarding houses Organization hotels and lodging houses, on membership	#	H	#	H	29 28	1 770 (D)	440 (D)	102 (D)	75 (D)		
704	basis	#	Ħ	tt	Ħ	1	(D)	(D)	(D)	(D)		
72	Personal services	#	Ħ	Ħ	Ħ	2 989	446 918	163 5 35	38 157	20 712		
721 7215 7215 pt.	Laundry, cleaning, and garment services Coin-operated laundries and dry-cleaning Coin-operated laundries and dry-cleaning stores	#	#	#	#	800 206 189	180 084 35 491 14 023	59 851 6 214 2 744	14 157 1 487 634	6 606 785 547		
7215 pt. 721 ex.	Coin-operated laundry machine routesOther laundry, cleaning, and garment services	#	#	#	 H	17 594	21 468 144 593	3 470 53 637	853 12 670	238 5 821		
7215 7211 7216	Power laundries, family and commercial*	**	**	**	::	38 370	13 002 62 003	5 698 23 474	1 403 5 534	649 2 897		
Other 721 7212	Dry-cleaning plants, except rug cleaning* Laundry and cleaning services, n.e.c.* Garment pressing and agents for laundries and dry cleaners	**		**	**	186 54	69 588 4 226	24 465 1 345	5 733 288	2 275		
7213 7217	Linen supply*Carpet and upholstery cleaning	**	**	**	**	12 63	11 774 10 803	4 076 3 660	978 852	378 424		
7218 7214, 9	Industrial launderers	**	**	**	**	19 38	37 771 5 014	13 190 2 194	3 166 449	1 091 212		
7214 7219	Other laundry, garment services, including diaper* Diaper service* Laundry and garment services, n.e.c.	**	::	**	::	2 36	(D) (D)	(D) (D)	(D) (D)	(D) (D)		
722	Photographic studios, portrait	#	Ħ	Ħ	Ħ	114	20 311	5 380	1 191	945		
723, 4 723 724	Beauty and barber shops	# # #	# # #	# # #	# # #	1 535 1 435 100	121 312 116 452 4 860	61 687 59 263 2 424	13 913 13 352 561	8 414 8 115 299		
725 726	Shoe repair, shoe shine, and hat-cleaning shops Funeral service and crematories	#	#	#	# #	51 178	4 938 62 948	1 896 15 6 36	437 3 517	204 1 322		
729	Miscellaneous personal services	#	#	#	#	311	57 325	19 085	4 942	3 221		
729 729 pt. 729 pt. 729 pt.	Reducing salons and health clubs, except resorts Tax preparation services Cther personal services, n.e.c.	::	::	**	**	53 72 186	13 247 11 383 32 695	4 893 4 477 9 715	1 140 1 561 2 241	818 1 057 1 346		
73	Business services	#	Ħ	Ħ	Ħ	4 25 5	3 107 154	1 232 544	290 417	84 132		
731 7311	Advertising	#	#	#	#	207 151	108 173 64 463	42 181 28 743	10 301 7 052	2 183 1 347		
7312 7313	Advertising agencies Outdoor advertising services Radio, TV, publishers' advertising representatives	**	::	**	**	17 14	14 701 22 313	3 045 8 436	770 1 990	184 387		
7319	Advertising, n.e.c.		••	**	**	25	6 696	1 957	489	265		
734 7341 7342	Services to dwellings and other buildings Window cleaning Disinfecting and exterminating services	#	# !	#	#	620 7 113	171 396 528 32 264	94 834 331 13 202	22 118 88 3 023	14 637 30 1 019		
7349	Disinfecting and exterminating services	**	**	**	**	500	138 604	81 301	19 007	13 588		
737 7372 7374	Computer and data processing services Computer programming and other software services	#	#	#	#	565 267	1 318 598 704 106	461 596 258 890	108 149 60 989	19 511 9 940		
7374 pt. 7374 pt.	Data processing services Data processing services, except facilities management Computer facilities management	::	::	::	::	173 154 19	457 161 387 496 69 665	152 936 111 575 41 361	35 845 26 409 9 436	7 524 5 312 2 212		
7379	Computer related services, n.e.c.	**	••	**	**	125	157 331	49 770	11 315	2 047		
7392 7392 pt. 7392 pt.	Management, consulting, and public relations services Management and administrative services	#	#	#	#	975 145	487 806 78 573	210 186 37 342	49 128 9 118	10 080 1 973		
7392 pt. 7392 pt.	Public relations services Management consulting services Economic and sociological research	**	**	**	::	76 401 149	9 495 242 921 44 799	3 513 108 824 19 000	25 302 3 916	262 4 817 1 039		
7392 pt.	Consulting services, n.e.c.	**	**	**	**	204	112 018	41 507	9 955	1 989		
7394 7394 pt. 7394 pt.	Equipment rental and leasing services	#	#	#	#	300 194	157 050 98 234	36 684 20 564	8 683 4 840	2 424 1 483		
7394 pt.	Leasing and rental of heavy construction equipment without operators		**		**	47 21	32 383 7 273	7 761 1 879	1 911	518 109		
7394 pt.	Rental of heavy construction equipment with operators	** \	**	••	**	38	19 160	6 480		314		

Table 1a. Summary Statistics for Firms Subject to Federal Income Tax for the State: 1982—Con.

tr or meaning	g of appreviations and symbols, see introductory text. To explanation of		All establi		1002 001	Establishments with payroll						
SIC code	Kind of business or operation			Unincor busines opera	ses or					Paid employees		
		Number	Receipts (\$1,000)	Individual proprie- torships (number)	Partner- ships (number)	Number	Receipts (\$1,000)	Annual payroll (\$1,000)	First quarter payroll (\$1,000)	for pay period including March 12 (number)		
73	Business services—Con.											
Other 73 732 732 pt. 732 pt. 732 pt.	Other business services Credit reporting, collection agencies Adjustment and collection agencies Mercantile reporting agencies Consumer credit reporting agencies	##	## **	**	**	1 588 86 65 6 15	864 131 44 615 25 092 (D) (D)	387 063 17 326 9 810 (D) (D)	92 038 4 202 2 381 (D) (D)	35 297 1 366 782 (D) (D)		
7331	Direct mail advertising services	**	**	**	**	64	50 449	19 601	4 654	1 870		
7332	Blueprinting and photocopying services	**	**	**	**	46	14 811	5 056	1 138	395		
7333 7333 pt. 7333 pt. 7333 pt.	Commercial photography, art, and graphics	**	**	**	::	211 44 50	55 483 7 136 8 349 39 998	20 248 2 212 2 810 15 226	4 980 521 728 3 731	1 244 156 202 886		
7339	Stenographic services; and reproduction services, n.e.c.	**	**		::	68	9 566	4 240	1 090	351		
736 7361 7362	Personnel supply services Employment agencies Help supply services	**	**			293 166 113	156 903 34 048 84 120	96 385 18 354 59 305	23 021 4 283 14 849	10 181 1 407 7 976		
7362 pt. 7362 pt.	Office help supply services	**	**	**	**	59 54	43 263 40 857	31 216 28 089	8 250 6 599	5 042 2 934		
7369	Facilities management services	**	**	**	**	14	38 735	18 726	3 889	798		
7391 7397	Research and development laboratories	**	**	**	**	81 30	153 959 15 379	69 015 6 803	16 132 1 570	4 252 380		
7393 7393 pt. 7393 pt.	Testing laboratories and facilities Detective agencies and protective services Detective agencies and guard services Armored car services Burglar and fire alarm systems	**	**		**	173 134 9	134 510 86 828 (D)	77 225 60 114	19 283 15 131	9 247 8 118		
7393 pt.	Burglar and fire alarm systems		**	**	**	30	(D)	(D) (D)	(D) (D)	(D) (D)		
7395 7399 pt. 7399 pt. 7399 pt.	Photofinishing laboratories*	**	**	::	**	47 31 60 45	90 470 4 250 11 989 9 104	20 350 1 463 2 644 3 893	4 500 316 633 960	1 633 133 217 620		
735, 7396, 7399 pt.	Other business services, n.e.c.	**	**	••	**	353	112 643	42 814	9 559	3 408		
735 7396 7399 pt. 7399 pt.	News syndicates Trading stamp services (sales offices) Water softening services Packaging and labeling services	**	**	::	**	8 1 15	(D) (D) 2 717 (D)	(D) (D) 866 (D)	(D) (D) 188 (D)	(D) (D) 66 (D)		
7399 pt.	Miscellaneous business services, n.e.c.	**	**	2+	**	327	104 913	40 660	9 071	3 272		
75 751	Automotive repair, services, and garages Automotive rental and leasing, without drivers	#	#	#	#	1 7 98	537 681 162 524	133 541 25 065	30 617 5 902	9 99 7 1 663		
7512 pt. 7512 pt. 7513 pt. 7513 pt. 7519	Passenger car rental, without drivers Passenger car leasing, except finance leasing Truck rental, without drivers Truck leasing, except finance leasing Utility trailer and recreational vehicle rental	##	**	**	**	51 29 24 44 2	34 670 34 714 (D) 76 511	4 920 3 314 (D) 13 719	1 130 960 (D) 3 127	447 264 (D) 736		
7519 752 7523 7525	Automobile parking Parking lots Parking structures	##	<u>!!</u>	#	<u> </u>	108 70 38	(D) 21 213 13 213 8 000	(D) 3 793 2 004 1 789	(D) 882 449 433	(D) 478 281 197		
753	Automotive repair shops	++	††	††	++	1 381	326 053	95 460	21 964	6 803		
7538 7538 pt. 7538 pt. 7531	General automotive repair shops General automotive repair shops, except diesel Diesel repair shops Top and body repair shops	# ** #	<u>;;</u>	#	#	676 650 26 360	134 575 126 070 8 505 85 358	38 570 36 476 2 094 26 808	9 044 8 541 503 6 204	2 896 2 753 143 1 845		
7534, 5, 9 7534	Other automotive repair shops Tire retreading and repair shops	11	! !	11	11	345 21	106 120 14 167	30 082 3 060	6 716 690	2 062 197		
7535 7539 pt.	Paint shopsAuto electrical and fuel system services	::	**	**	**	47 24	14 005 5 480	4 664 1 712	990 392	397 115		
7539 pt. 7539 pt.	Radiator repairGlass replacement and repair	**	**	::	**	41 58	6 333 17 809	1 7 74 4 074	385 930	127 279		
7539 pt. 7539 pt.	Brake, front end, and wheel alignment Exhaust system services (muffler shops)	**	**		**	34 28	7 425 12 456	2 522 2 932	542 555	162 182		
7539 pt. 7539 pt.	Transmission repair shops	::	**	**	**	79 13	23 244 5 201	7 875 1 469	1 877 355	493 110		
754 7542 7549	Automotive services, except repair Car washes Other automotive services	#	##	!!	#	159 76 83	27 891 14 289 13 602	9 223 5 103 4 120	1 869 1 075 794	1 053 722 331		
76	Miscellaneous repair services	#	Ħ	#	#	964	280 851	91 194	22 171	5 978		
762 7622 7623, 9 7623 7629	Electrical and electronic repair shops	## ## ## **	## ## **	##	##	334 152 182 58 124	85 179 27 568 57 611 23 752 33 859	30 280 8 489 21 791 8 256 13 535	7 277 2 046 5 231 2 070 3 161	1 934 681 1 253 436 817		
764	Reupholstery and furniture repair	††	††	††	tt	135	16 358	5 329	1 217	536		
763, 9	Other repair shops and related services	11	#	!!	#	495	179 314	55 585	13 677	3 508		
763 769 7692	Watch, clock, and jewelry repair	**	**			33 462 53	2 977 176 337 15 734	914 54 671 5 7 63	216 13 461 1 335	3 396 366		
7694 7699	Armature rewinding shops	**	**	**	**	25 384	22 560 138 043	7 966 40 942	2 092 10 034	475 2 555		
7699 pt. 7699 pt. 7699 pt.	Farm machinery and equipment repair shops Lawnmower, saw, knife, tool sharpening and repair Sewer and septic tank cleaning services	**	**	••	**	3 22 33	323 2 737 7 146	90 826 2 279	20 172 523	10 73 162		
7699 pt.	Other repair and related services, n.e.c					326	127 837	37 747	9 319	2 310		

Table 1a. Summary Statistics for Firms Subject to Federal Income Tax for the State: 1982.—Con.

(i or incumi	g of abbreviations and symbols, see introductory text. For explanation of		All establis		1002 0011	Establishments with payroll						
SIC code	Kind of business or operation			Unincor busines opera	ses or					Paid employees		
		Number	Receipts (\$1,000)	Individual proprie- torships (number)	Partner- ships (number)	Number	Receipts (\$1,000)	Annual payroll (\$1,000)	First quarter payroll (\$1,000)	for pay period including March 12 (number)		
78, 79	Amusement and recreation services, including motion pictures	Ħ	#	Ħ	Ħ	1 096	424 338	116 221	2 5 3 0 5	12 161		
781, 2 7813	Motion picture production, distribution, and services	#	# .	#	#	71 21	41 926 6 075	6 741 1 991	1 519 443	371 93		
7814 7819	Motion picture production, except for TV	**	**	**	**	14 21 10	3 654 5 717 25 609	1 002 1 558	219 338 440	63 73		
7823 7824 7829	Motion picture film exchanges Film or tape distribution for TV Services allied to motion picture distribution	**	**	**	**	2	(D) (D)	1 853 (D) (D)	(D) (D)	117 (D) (D)		
783 7832 7833	Motion picture theaters	#	##	##	#	143 119 24	59 905 56 858 3 047	9 510 8 633 8 7 7	2 150 2 034 116	1 966 1 829 137		
792 7922	Producers, orchestras, and entertainers Theatrical producers (except motion picture) and miscellaneous	#	#	Ħ	##	57	14 921	3 580	845	384		
7922 pt. 7922 pt.	theatrical services Producers of live theatrical productions Producers of radio and TV shows, except tape	**	**	**	**	23 7	7 001 2 997	1 923 1 107	587 405	184 121		
7922 pt. 7922 pt.	Artists' and entertainers' managers or agents, concert bureaus, booking agents Other theatrical services	**	**	**	**	10	2 280 1 724	616 200	138	40 23		
7929	Bands, orchestras, actors, and other entertainers and entertainment groups	**	**	**	**	34	7 920	1 657	258	200		
7929 pt. 7929 pt.	Dance groups and artists Symphony orchestras, opera companies, and chamber music organizations	**	**	**	**	2 4	(D) (D)	(D) (D)	(D) (D)	(D) (D)		
7929 pt.	Other music and entertainment presentations			**	**	28 127	7 346	1 375	219	127		
793 7932 7933	Bowling alleys and billiards and pool establishments Billiard and pool establishments Bowling alleys	# #	# # #	#	##	20 107	47 221 1 735 45 486	13 137 454 12 683	3 490 117 3 373	2 392 84 2 308		
79 ex. 792,	Commercial sports and other amusement and recreation services _	#	Ħ	Ħ	#	698	260 365	83 253	17 301	7 048		
794 7941 7941 pt.	Comnercial sports Professional sports clubs, managers, promoters Baseball clubs	#	#	#	##	66 8 2	110 394 36 496 (D)	41 091 23 892 (D)	9 027 5 350 (D)	2 325 886 (D)		
7941 pt. 7941 pt.	Football clubsOther professional sports clubs	**	**	**	**	1 4	(D) (D)	(D) (D)	(D) (D)	(D) (D) (D)		
7941 pt. 7948 7948 pt.	Managers and promoters Racing, including track operation Auto race track operation	##	##	11	Ħ	58 7	(D) 73 898 1 858	(D) 17 1 99 267	(D) 3 677 43	1 439 27		
7948 pt. 7948 pt. 7948 pt.	Horse race track operation	::	**	**	**	7 - 44	60 118 - 11 922	13 884 - 3 048	2 955 679	1 107 305		
79 ex. 792, 3, 4	Other amusement and recreation services	#	Ħ	##	tt	632	149 971	42 162	8 274	4 723		
791 791 pt. 791 pt.	Dance halls, studios, and schools Public dance halls or ballrooms Dance schools, including children's and professionals'	::	••	**	**	55 4 51	3 116 202 2 914	882 44 838	223 11 212	214 14 200		
7992	Public golf courses	**	**	**	**	16	3 269	815	136	88		
7993 7996 7997	Coin-operated amusement device operators Amusement parks Membership sports and recreation clubs	**	**	**	**	124 12 160	30 889 7 364 53 075	6 203 3 570 1 7 533	1 627 308 3 308	608 136 1 946		
7999 7999 pt.	Amusement and recreation services, n.e.c	**	::	**	**	265 15	52 258 3 317	13 159 788	2 672 91	1 731 59		
7999 pt. 7999 pt. 7999 pt.	Carnivals, circuses, and fairs Carnivals and circuses Fairs	**	**	**	**	6 1 5	1 039 (D)	133 (D) (D)	13 (D) (D)	7 (D) (D)		
7999 pt. 7999 pt.	Other commercial recreation and amusements Commercial museums, art gallenes, and botanical and	**	**	**	**	244	47 902	12 238	2 568	1 665		
7999 pt. 7999 pt. 7999 pt.	zoological gardens	**	**	**	::	2 29 2	(D) 5 302 (D) 42 076	(D) 1 719 (D) 10 377	(D) 456 (D)	(D) 409 (D) 1 230		
80, ex. 806	Health services, except hospitals	Ħ	Ħ	Ħ	Ħ	211 6 81 3	1 681 466	769 8 30	2 086 1 84 916	43 965		
801 802	Offices of physicians	#	#	##	#	3 909 1 829	960 472 285 785	471 601 105 7 97	116 139 25 144	16 827 7 684		
803 8041 8042	Offices of osteopathic physicians. Offices of chiropractors Offices of optometrists	# # #	# #	# #	# # #	9 65 186	806 6 203 31 044	2 7 9 1 910 9 140	55 385 2 169	20 158 677		
805 8051 8059	Nursing and personal care facilities	##	#	##	##	148 84 64	223 822 146 351 77 471	111 186 70 229 40 957	25 793 15 988 9 805	13 915 8 925 4 990		
8049, 807, 8, 9	Other health services	#	##	##	#	667	173 334	69 917	15 231	4 684		
807 8071 8072	Medical and dental laboratories Medical laboratories Dental laboratories Other health engines and a	# #	# #	# #	# #	227 98 129	83 249 56 401 26 848	32 895 21 638 11 257	6 810 4 064 2 746	2 007 1 195 812		
8049, 808, 9 8049 808	Other health services, n.e.c. Offices of health practitioners, n.e.c. Outpatient care facilities	**	**	::	::	285 71	90 085	37 022 19 022	8 421 4 179 2 025	2 677 993		
809	Health and allied services, n.e.c.	**	••	**	**	71 84	23 204 22 414	8 449 9 551	2 025 2 217	572 1 112		
81	Legal services	π!	# 1	Ħ	π	1 964	481 480	180 247	42 398	9 311		

Table 1a. Summary Statistics for Firms Subject to Federal Income Tax for the State: 1982—Con.

[For meaning of abbreviations and symbols, see introductory text. For explanation of terms and comparability of 1977 and 1982 censuses, see appendix A]

			All establi	shments			Establ	ishments with	payroll	
SIC code	Kind of business or operation			Unincor busines opera	sses or					Paid employees
		Number	Receipts (\$1,000)	Individual proprie- torships (number)	Partner- ships (number)	Number	Receipts (\$1,000)	Annual payroll (\$1,000)	First quarter payroll (\$1,000)	for pay period including March 12 (number)
823, 4, 9	Selected educational services	#	Ħ	Ħ	Ħ	136	66 313	27 436	6 697	1 672
823 824 8241 8243 8244 8249 829	Libraries and information centers	**	**	**	**	36 1 1 10 24 96	586 17 346 (D) (D) (D) 9 686 48 381	5 983 (D) (D) (D) 3 296 21 006	117 1 579 (D) (D) (D) 891 5 001	22 544 (D) (D) (D) 286 1 106
891	Engineering, architectural, and surveying services	Ħ	Ħ	#	#	840	897 779	465 987	111 573	18 791
891 pt. 891 pt. 891 pt.	Architectural services Engineering services Surveying services	**	**	**	**	186 534 120	102 280 777 2 37 18 262	41 5 3 7 414 77 2 9 6 7 8	9 939 99 415 2 219	1 868 16 286 6 3 7
893	Accounting, auditing, and bookkeeping services	Ħ	Ħ	Ħ	#	860	223 052	99 239	23 929	5 246
83, 892, 9	Social and other services	Ħ	Ħ	#	#	474	74 369	31 5 0 8	7 524	3 630
83 835 832, 3, 6, 9 832 833 836 839	Social services Child day care services Other social services Individual and family social services Job training and vocational rehabilitation services Residential care Social services, n.e.c.	**	**	**	**	352 250 102 39 18 24	52 627 23 153 29 474 3 658 11 934 10 626 3 256	22 866 11 218 11 648 1 541 4 967 4 068 1 072	5 162 2 598 2 564 356 1 125 854 229	3 175 1 957 1 218 192 421 515 90
892, 9 892	Other servicesNoncommercial educational, scientific, and research	**	**	**	**	122	21 742	8 642	2 3 62	455
899	organizationsServices, n.e.c	**	**	**	**	13 109	9 48 3 12 259	4 26 3 4 37 9	1 300 1 062	191 264

Table 1b. Summary Statistics for Firms Exempt From Federal Income Tax for the State: 1982

[Includes only establishments with payroll. For meaning of abbreviations and symbols, see introductory text. For explanation of terms and comparability of 1977 and 1982 censuses, see appendix A]

арреник и						
SIC code	Kind of business or operation	Establishments (number)	Revenue (\$1,000)	Annual payroll (\$1,000)	First quarter payroll (\$1,000)	Paid employees for pay period including March 12 (number)
	Total	2 580	1 410 906	502 835	116 986	42 959
7011 pt., 7032, 704	Hotels, camps, and membership lodging	58	12 509	3 466	680	496
7011 pt. 7032 704	Hotels Sporting and recreational camps Organization hotels and lodging houses, on membership basis	4 18 3 6	2 682 4 091 5 736	695 1 138 1 633	159 15 7 364	92 111 293
7391, 2, 7	Research, testing, and consulting services	27	261 339	112 462	26 638	4 0 88
7391 7392 7397	Research and development laboratories Management, consulting, and public relations services Testing laboratories and facilities	8 17 2	(D) (D) (D)	(D) (D) (D)	(D) (D) (D)	(D) (D) (D)
792, 7997, 7999 pt., 84	Selected amusement, recreation, and related services	189	78 078	32 126	6 638	3 0 52
7 92 7922	Producers, orchestras, and entertainers Theatrical producers (except motion picture) and miscellaneous	23	12 288	5 596	1 560	500
7929	theatrical services	12 11	5 537 6 751	2 33 4 3 262	5 7 1 989	274 226
7999 pt., 84	Museums, art galleries, and botanical and zoological gardens	40	12 358	3 904	857	452
7999 pt.	Commercial museums, art galleries, and botanical and zoological gardens	9	2 401	1 077	206	124
84 8411 8421	Noncommercial museums, art galleries, and botanical and zoological gardens	31 30 1	9 957 (D) (D)	2 827 (D) (D)	651 (D) (D)	328 (D) (D)
7997 7999 pt.	Membership sports and recreation clubs	122 4	51 901 1 5 3 1	22 428 198	4 191 30	2 086 14
805, 8, 9	Selected health services	137	231 660	96 577	22 30 5	8 70 6
805 8051 8059 808 809	Nursing and personal care facilities	46 18 28 69 22	104 803 71 937 32 866 91 491 35 366	53 740 37 107 16 633 22 386 20 451	12 896 8 896 4 000 5 164 4 245	5 925 3 959 1 966 1 658 1 123
81	Legal aid societies and similar legal services	22	6 036	3 984	1 051	27 2

Table 1b. Summary Statistics for Firms Exempt From Federal Income Tax for the State: 1982—Con.

[Includes only establishments with payroll. For meaning of abbreviations and symbols, see introductory text. For explanation of terms and comparability of 1977 and 1982 censuses, see appendix A]

SIC code	Kind of business or operation	Establishments (number)	Revenue (\$1,000)	Annual payroll (\$1,000)	First quarter payroll (\$1,000)	Paid employees for pay period including March 12 (number)
823, 4, 9	Selected educational services	77	37 379	15 480	3 575	1 146
823 824 8241, 9	Libraries and information centers Correspondence schools and vocational schools Correspondence and vocational schools, except vocational high	7 29	1 975 16 120	847 7 789	181 1 687	82 500
8243, 4 829	schools, n.e.c. Data processing, business, and secretarial schools Schools and educational services, n.e.c.	27 2 41	(D) (D) 19 284	(D) (D) 6 844	(D) (D) 1 707	(D) (D) 564
83	Social services	970	343 472	123 462	28 950	14 347
835 832, 3, 6, 9 832 833 836 839	Child day care services Other social services Individual and family social services Job training and vocational rehabilitation services Residential care Social services, n.e.c.	281 689 261 65 161 202	28 139 315 333 77 919 39 126 51 366 146 922	17 070 106 392 35 184 18 898 24 192 28 118	4 281 24 669 8 363 3 953 5 611 6 742	2 839 11 508 3 261 2 887 2 988 2 372
861, 2, 4, 9	Selected membership organizations	1 057	396 691	103 699	24 274	10 204
861 864 862, 9 862 869	Business associations Civic, social, and fraternal associations Other membership organizations Professional membership organizations Membership organizations, n.e.c.	186 620 251 125 126	81 011 192 625 123 055 73 681 49 374	25 514 41 620 36 565 22 446 14 119	6 230 9 320 8 724 5 418 3 306	1 418 6 352 2 434 1 335 1 099
892	Noncommercial educational, scientific, and research organizations	43	43 742	11 579	2 875	648

Table 2a. Comparative Statistics for Firms Subject to Federal Income Tax for the State: 1982 and 1977

			A	II establishme	nts			Establishments with payroll						
					Receipts			Receipts		Ar	nual payroll			
SIC code	Kind of business or operation	1982 (number)	1977 (number)	1982 (\$1,000)	1977 (\$1,000)	Percent change 1977 to 1982	1982 (\$1,000)	1977 (\$1,000)	Percent change 1977 to 1982	1982 (\$1,000)	1977 (\$1,000)	Percent change 1977 to 1982		
	Total	Ħ	49 482	Ħ	4 561 186	(NA)	8 583 343	(D)	(D)	3 404 469	(D)	(D)		
70	Hotels, motels, and other lodging places	Ħ	799	Ħ	210 920	(NA)	361 942	205 597	76.0	93 187	57 439	62.2		
7011 7011 pt. 7011 pt. 7011 pt. 7011 pt. 7011 pt. 7011 pt.	Hotels, motor hotels, and motels	##	472 123 •• 349	# # # # # # # # # # # # # # # # # # # #	200 671 88 562 112 109	(NA) (NA) (NA)	353 777 192 819 190 721 2 098 160 958 124 714 36 244	198 377 88 110 86 238 1 872 110 267 88 541 21 726	78.3 118.8 121.2 12.1 46.0 40.9 66.8	91 557 52 669 52 359 310 38 888 29 288 9 600	55 597 26 595 26 200 395 29 002 22 408 6 594	64.7 98.0 99.8 -21.5 34.1 30.7 45.6		
702, 3, 4 703 702, 4	Other lodging places Trailering parks and camps Rooming, boarding, and membership lodging	# #	(NC) 143 (NC)	# #	(NC) '5 797 (NC)	(X) (NA) (X)	8 165 6 395 1 770	(NC) 3 918 (NC)	(X) 63.2 (X)	1 630 1 190 440	(NC) '890 (NC)	(X) 33.7 (X)		
72	Personal services	Ħ	8 845	Ħ	350 682	(NA)	446 918	298 962	49.5	163 535	113 582	44.0		
721 7215	Laundry, cleaning, and garment services Coin-operated laundries and dry	#	1 277	Ħ	128 584	(NA)	180 084	122 388	47.1	59 851	42 816	39.8		
7213 721 ex.	cleaningOther laundry, cleaning, and garment	#	365	Ħ	27 919	(NA)	35 491	25 039	41.7	6 214	4 898	26.9		
7215 7211	servicesPower laundries, family and	#	912	Ħ	100 665	(NA)	144 593	97 349	48.5	53 637	37 918	41.5		
7216	commercial* Dry-cleaning plants, except rug	**	**	**	**	**	13 002	10 322	26.0	5 698	4 894	16.4		
Other 721	cleaning* Laundry and cleaning services, n.e.c.*_	**	**	••	**	**	62 003 69 588	42 006 45 021	47.6 54.6	23 474 24 465	16 856 16 168	39.3 51.3		
7212 7213 7217 7218 7214, 9	Garment pressing and agents for laundries and dry cleaners	**	**	**	**	**	4 226 11 774 10 803 37 771 5 014	(D) 10 097 7 713 20 272 (D)	(D) 16.6 40.1 86.3	1 345 4 076 3 660 13 190 2 194	(D) 3 802 2 598 7 279 (D)	(D) 7.2 40.9 81.2		
722	Photographic studios, portrait	111	688	++	18 532	(NA)	20 311	13 202	53.8	5 380	3 683	46.1		
723, 4 723 724	Beauty and barber shops Beauty shops Barber shops	##	3 736 2 585 1 151	##	104 457 89 116 15 341	(NA) (NA) (NA)	121 312 116 452 4 860	84 871 79 560 5 311	42.9 46.4 -8.5	61 687 59 263 2 424	45 188 42 650 2 538	36.5 39.0 -4.5		
725 726 729	Shoe repair, shoe shine, and hat-cleaning shops Funeral service and crematories Miscellaneous personal services	 # #	168 244 2 732	##	5 126 44 443 49 540	(NA) (NA) (NA)	4 938 62 948 57 325	3 602 42 002 32 897	37.1 49.9 74.3	1 896 15 636 19 085	1 296 10 426 10 173	46.3 50.0 87.6		

Table 2a. Comparative Statistics for Firms Subject to Federal Income Tax for the State: 1982 and 1977—Con.

			A	II establishme	nts		Establishments with payroll							
					Receipts			Receipts		Ar	nual payroll			
SIC code	Kind of business or operation	1982 (number)	1977 (number)	1982 (\$1,000)	1977 (\$1,000)	Percent change 1977 to 1982	1982 (\$1,000)	1977 (\$1,000)	Percent change 1977 to 1982	1982 (\$1,000)	1977 (\$1,000)	Percent change 1977 to 1982		
73	Business services	Ħ	9 441	#	1 253 281	(NA)	3 107 154	1 161 377	167.5	1 232 544	545 828	125.8		
731 7311 7312	Advertising Advertising agencies Outdoor advertising services	#	499	#	51 278	(NA)	108 173 64 463 14 701	45 043 29 529 6 7 10	140.2 118.3 119.1	42 181 28 743 3 045	19 636 13 970 1 629	114.8 105.7 86.9		
7 313 7 319	Radio, TV, publishers' advertising representativesAdvertising, n.e.c.	**	**	**	**	::	22 313 6 696	(D) (D)	(D) (D)	8 436 1 957	(D) (D)	(D) (D)		
734 7341 7342 7349	Services to dwellings and other buildings Window cleaning Disinfecting and exterminating services Cleaning and maintenance services,	#	895	##	91 508	(NA)	171 396 528 32 264	87 738 425 18 316	95.3 24.2 76.2	94 834 331 13 202	51 479 283 8 035	84.2 17.0 64.3		
	n.e.c.	**	**	**	**	••	138 604	68 997	100.9	81 301	43 161	88.4		
7 37 7372	Computer and data processing services Computer programming and other	††	420	##	339 642	(NA)	1 318 598	336 902	291.4	461 596	161 861	185.2		
7374 7379	software services Data processing services Computer related services, n.e.c	**	**	::	**	**	704 106 457 161 15 7 331	166 036 137 947 32 919	324.1 231.4 377.9	258 890 152 936 49 7 70	103 434 48 279 10 148	150.3 216.8 390.4		
7392 7394	Management, consulting, and public relations services Equipment rental and leasing services	#	3 830 555	#	242 632 '87 602	(NA) (NA)	487 806 157 050	200 212 '78 711	143.6 99.5	210 186 36 684	90 174 '21 103	133.1 73.8		
Other 73 732	Other business servicesCredit reporting, collection agencies	#	3 242	#	428 662	(NA)	864 131 44 615	400 814 (D)	115.6 (D)	387 063 17 326	198 402 (D)	95.1 (D)		
7331 7332 7333	Direct mail advertising services Blueprinting and photocopying services	::	**	**	**	**	50 449 14 811	26 472 5 639	90.6 162.7	19 601 5 056	11 890 1 9 7 5	64.9 156.0		
7333	Commercial photography, art, and graphicsStenographic services; and reproduction	**	**	**	**	**	55 483	28 569	94.2	20 248	10 790	87.7		
	servičes, n.e.c.	**	**	**	**	••	9 566	6 410	49.2	4 240	1 789	137.0		
736 7361 7362	Personnel supply services Employment agencies Help supply services	**	**	**	**	**	156 903 34 048 84 120	51 653 15 283 31 217	203.8 122.8 169.5	96 385 18 354 59 305	34 112 7 447 23 294	182.6 146.5 154.6		
7369	Facilities management services	**	**	**	**	**	38 735	5 153	651.7	18 726	3 371	455.5		
7391 7397 7393	Research and development laboratories _ Testing laboratories and facilities Detective agencies and protective services	**	**	•••	::	**	153 959 15 379 134 510	90 146 11 412 62 396	70.8 34.8 115.6	69 015 6 803 77 225	41 594 4 329 42 709	65.9 57.1 80.8		
7395 7399 pt.	Photofinishing laboratories*	::	**	**	**	::	90 470 4 250	22 478 3 083	302.5 37.9	20 350 1 463	11 304 1 115	80.0 31.2		
7399 pt. 7399 pt. 7 35, 7396, 7 399 pt.	Interior designing Telephone answering services Other business services, n.e.c.	**	**	**	**	**	11 989 9 104 112 643	6 502 4 729 (D)	84.4 92.5 (D)	2 644 3 893 42 814	1 434 2 199 (D)	84.4 77.0 (D)		
75	Automotive repair, services, and garages _	#	2 778	#	346 142	(NA)	537 681	322 870	66.5	133 541	82 784	61.3		
751	Automotive rental and leasing, without drivers	tt	219	tt	99 274	(NA)	162 524	96 571	68.3	25 065	14 667	70.9		
752 7523 7 525	Automobile parking Parking lots Parking structures	#	121	##	10 650	(NA)	21 213 13 213 8 000	10 528 (D) (D)	101.5 (D) (D)	3 793 2 004 1 789	2 196 (D) (D)	72.7 (D) (D)		
7 53 7538 7538 pt.	Automotive repair shops	#	2 042 1 197	#	209 460 97 618	(NA) (NA)	326 053 134 5 7 5	193 121 86 514	68.8 55.6	95 460 38 5 7 0	58 646 25 712	62.8 50.0		
7538 pt. 7531	except diesel	#	479	** ††	45 002	(NA)	126 070 8 505 85 358	80 530 5 984 40 995	56.6 42.1 108.2	36 476 2 094 26 808	23 789 1 923 13 504	53.3 8.9 98.5		
7534, 5, 9 7534 7535 7539 pt.	Other automotive repair shops Tire retreading and repair shops Paint shops Auto electrical and fuel system	##	366	#	66 840	(NA)	106 120 14 167 14 005	65 612 11 539 6 612	61.7 22.8 111.8	30 082 3 060 4 664	19 430 2 413 2 476	54.8 26.8 88.4		
7539 pt.	services Radiator repair		**	**	**	**	5 480 6 333	3 393 3 399	61.5 86.3	1 712 1 774	1 151 1 102	48.7 61.0		
7539 pt. 7539 pt. 7539 pt.	Glass replacement and repair Brake, front end, and wheel alignment_ Exhaust system services (muffler	**	**	**	**	**	17 809 7 425	11 298 7 233	57.6 2.7	4 074 2 522	3 109 2 114	31.0 19.3		
7 539 pt. 7539 pt.	shops) Transmission repair shops Other automotive repair shops, n.e.c	**	**	**	**	**	12 456 23 244 5 201	4 764 15 179 2 195	161.5 53.1 136.9	2 932 7 875 1 469	1 249 5 023 793	134.7 56.8 85.2		
754 7542 7 549	Automotive services, except repair Car washes Other automotive services	<u>!!</u>	396	##	26 758	(NA)	27 891 14 289 13 602	22 650 '11 874 10 036	23.1 20.3 35.5	9 223 5 103 4 120	7 275 '3 653 3 495	26.8 39.7 17.9		
76	Miscellaneous repair services	Ħ	2 456	#	198 821	(NA)	280 851	17 9 3 2 8	5 6.6	91 194	′60 1 82	51.5		
762 7622 7623, 9	Electrical and electronic repair shops Radio and TV repair shops Other electrical and electronic repair	#	803 506 297	##	73 879 30 125 43 7 54	(NA) (NA)	85 179 27 568 57 611	'68 004 26 076 '41 928	25.3 5.7 37.4	30 280 8 489 21 791	'25 881 8 536 '17 345	17.0 6 25.6		
7623	shops Refrigeration and air-conditioning repair shops	**	297	**	**	(NA)	23 752	'41 928 '10 891	118.1	8 256	'3 695	123.4		
7629	Electrical and electronic repair shops,	**	**	**	**	••	33 859	31 037	9.1	13 535	13 650	9		
764	Reupholstery and furniture repair	tt	435	††	14 845	(NA)	16 358	11 696	39.9	5 329	3 782	40.9		

Table 2a. Comparative Statistics for Firms Subject to Federal Income Tax for the State: 1982 and 1977—Con.

		All establishments						Establishments with payroll					
					Receipts			Receipts		Ar	nnual payroll		
SIC code	Kind of business or operation	1982 (number)	1977 (number)	1982 (\$1,000)	1977 (\$1,000)	Percent change 1977 to 1982	1982 (\$1,000)	19 7 7 (\$1,000)	Percent change 1977 to 1982	1982 (\$1,000)	1977 (\$1,000)	Percent change 1977 to 1982	
76	Miscellaneous repair services—Con.												
763, 9 763 769	Other repair shops and related services Watch, clock, and jewelry repair Miscellaneous repair and related	##	1 218	##	105 246	(NA)	179 314 2 977	94 7 77 2 4 33	89.2 22.4	55 585 914	′30 519 852	82.1 7.3	
7692	services Welding repair	**	**	**	••	**	176 337 15 734	92 344 '9 389	91.0 67.6	54 671 5 763	'29 667 '2 501	84.3 130.4	
7694 7699	Armature rewinding shops	••					22 560 138 043	14 733 65 905	109.5	7 966 40 942	5 582 21 584	42.7 89.7	
78, 79	Amusement and recreation services, including motion pictures	п	3 909	Ħ	305 955	(NA)	424 338	2 7 5 586	54.0	116 221	73 953	57.2	
781, 2	Motion picture production, distribution, and services	++	121	tt	32 625	(NA)	41 926	31 626	32.6	6 741	3 576	88.5	
783 7832 7833	Motion picture theaters Motion picture theaters, except drive-in Drive-in motion picture theaters	#	167	<u>!!</u>	44 149	(NA)	59 905 56 858 3 047	43 964 (D) (D)	36.3 (D) (D)	9 510 8 633 877	8 086 (D) (D)	17.6 (D) (D)	
792 7922	Producers, orchestras, and entertainers Theatrical producers (except motion	##	1 446	##	26 813	(NA)	14 921	14 839	.6	3 580	3 246	10.3	
7929	picture) and miscellaneous theatrical services	••	••	••	••	**	7 001 7 920	(D) (D)	(D)	1 923 1 657	(D)	(D) (D)	
793	Bowling alleys and billiards and pool				40.2=	4							
7932 7933	establishments Billiard and pool establishments Bowling alleys	#	195 59 136	# #	40 271 2 261 38 010	(NA) (NA) (NA)	47 221 1 735 45 486	39 301 1 899 37 402	20.2 -8.6 21.6	13 137 454 12 683	10 387 505 9 882	26.5 -10.1 28.3	
79 ex. 792, 3 794	Commercial sports and other amusement and recreation servicesCommercial sports	#	1 980	##	162 097	(NA) (NA)	260 365 110 394	145 856 69 651	78.5 58.5	83 253 41 091	48 658 24 115	71.1 70.4	
7941 7948	Professional sports clubs, managers, promotersRacing, including track operation	#	**	#	**	(NA) (NA)	36 496 73 898	28 355 41 296	28.7 78.9	23 892 17 199	14 309 9 806	67.0 75.4	
79 ex. 792, 3, 4	Other amusement and recreation services	<u>!!</u>	**	#	••	(NA)	149 971	76 205	96.8	42 162	24 543	71.8	
791 7992 7993	Public golf courses Coin-operated amusement device	••	**			**	3 116 3 269	2 507 2 578	24.3 26.8	882 815	820 827	7.6 -1.5	
7996 7997	operators Amusement parks Membership sports and recreation	::			::	**	30 889 7 364 53 075	8 213 3 865 29 681	276.1 90.5 78.8	6 203 3 570 17 533	1 929 960 11 708	221.6 271.9 49.8	
7999	Amusement and recreation services,												
7999 pt.	n.e.c. Concession operators of amusement	**	**	•• :	••		52 258	29 361	78.0	13 159	8 299	58.6	
7999 pt. 7999 pt.	devices, rides Carnivals, circuses, and fairs Other commercial recreation and	**	**	**	**	**	3 317 1 039	2 458 '1 007	34.9	788 133	503 '244	56.7 -45.5	
	amusements	••	**	**	**	••	47 902	25 478	88.0	12 238	7 463	64.0	
80, ex. 806 801	Health services, except hospitals	#	9 566 4 752	#	989 610 562 482	(NA) (NA)	1 681 466 960 472	905 431 515 933	85.7 86.2	769 830 471 601	382 065 224 967	101.5 109.6	
802 803	Offices of physicians Offices of dentists Offices of osteopathic physicians	#	1 935	# # #	190 320 303	(NA) (NA)	285 785 806	179 622 250	59.1 222.4	105 797 279	60 735 93	74.2	
8041 8042	Offices of chiropractors	# # # #	103 199	#	3 759 19 465	(NA) (NA)	6 203 31 044	2 545 18 105	143.7 71.5	1 910 9 140	376 5 064	408.0 80.5	
805	Nursing and personal care facilities	tt	516	tt	119 363	(NA)	223 822	116 861	91.5	111 186	59 054	88.3	
8049, 807, 8, 9	Other health services	##	2 052	tt	93 918	(NA)	173 334	72 115	140.4	69 917	31 776	120.0	
807 8071	Medical and dental laboratories	# #	253 92	#	40 351 22 908	(NA) (NA)	83 249 56 401	38 575 22 664	115.8 148.9	32 895 21 638	17 744 9 840	85.4 119.9	
8072 8049, 808,	Other health services, n.e.c.	#	161 1 799	#	17 443 53 567	(NA) (NA)	26 848 90 085	15 911 33 540	68.7 168.6	11 257 37 022	7 904 14 032	42.4 163.8	
9 81	Legal services	#	3 378	#	302 295	(NA)	481 480	270 190	78.2	180 247	82 160	119.4	
823, 4, 9	Selected educational services	#	1 834	#	42 549	(NA)	66 313	(D)	(D)	27 436	(D)	(D)	
823	Libraries and information centers	**	••	••	••	**	586	(D)	(D)	447	(D)	(D)	
824 829	Correspondence schools and vocational schoolsSchools and educational services, n.e.c	**	::	**	::	**	17 346 48 381	17 348 15 218	217.9	5 983 21 006	6 111 5 348	-2.1 292.8	
891	Engineering, architectural, and surveying services	п	1 314	ш	375 688	(NA)	897 779	364 970	146.0	465 987	187 338	148.7	
891 pt. 891 pt. 891 pt.	Architectural services Engineering services Surveying services	**	**	**	••	**	102 280 777 237 18 262	49 740 293 428 21 802	105.6 164.9 -16.2	41 537 41 4 7 72 9 678	20 658 154 294 12 386	101.1 168.8 -21.9	
893	Accounting, auditing, and bookkeeping services	Ħ	2 470	Ħ	124 215	(NA)	2 2 3 052	110 551	101.8	99 239	46 638	112.8	
83, 892, 9	Social and other services	#	2 692	п	61 028	(NA)	74 369	36 205	105.4	31 508	16 200	94.5	
83 835 832, 3, 6, 9 892, 9	Social services Child day care services Other social services	**	**	••	••		52 627 23 153 29 474	21 890 13 281 8 609	140.4 74.3 242.4 51.9	22 866 11 218 11 648 8 642	10 162 6 582 3 580 6 038	125.0 70.4 225.4	
032, 9	Other services						21 742	14 315	51.9	0 042	0 038	43.1	

Table 2b. Comparative Statistics for Firms Exempt From Federal Income Tax for the State: 1982 and 1977

[Includes only establishments with payroll. For meaning of abbreviations and symbols, see introductory text. For explanation of terms and comparability of 1977 and 1982 censuses, see appendix A]

		Establis	hments		Expenses		Annual payroll			
SIC code	Kind of business or operation	1982 (number)	1977 (number)	1982 (\$1,000)	1977 (\$1,000)	Percent change 1977 to 1982	1982 (\$1,000)	1977 (\$1,000)	Percent change 1977 to 1982	
	Total	2 580	(NC)	1 189 809	(NC)	(X)	502 835	(NC)	(X)	
7011 pt., 7032, 704	Hotels, camps, and membership lodging	58	(NC)	10 389	(NC)	(X)	3 466	(NC)	(X)	
7391, 2, 7	Research, testing, and consulting services	27	(NC)	255 227	(NC)	(X)	112 462	(NC)	(X)	
792, 7997, 7999 pt., 84	Selected amusement, recreation, and related services	189	(NC)	70 418	(NC)	(X)	32 126	(NC)	(X)	
805, 8, 9	Selected health services	137	128	197 787	77 798	154.2	96 577	39 542	144.2	
805 808 809	Nursing and personal care facilities Outpatient care facilities Health and allied services, n.e.c	46 69 22	41 52 35	99 973 61 371 36 443	43 885 26 190 14 973	127.8 134.3 143.4	53 740 22 386 20 451	24 027 11 183 '8 925	123.7 100.2 129.1	
81	Legal aid societies and similar legal services	22	13	6 066	(D)	(D)	3 984	(D)	(D)	
823, 4, 9	Selected educational services	77	70	43 701	18 212	140.0	15 480	6 403	141.8	
83	Social services	970	718	255 443	125 718	103.2	123 462	63 9 8 0	93.0	
835 832, 3, 6, 9	Child day care servicesOther social services	281 689	236 482	27 554 227 889	14 558 111 160	89.3 105.0	17 070 106 392	9 126 54 854	87.0 94.0	
861, 2, 4, 9	Selected membership organizations	1 057	918	312 462	178 543	75.0	103 699	59 251	75.0	
861 864 862, 9	Business associations Civic, social, and fraternal associations Other membership organizations	186 620 251	152 550 216	77 030 128 786 106 646	38 956 63 617 75 970	97.7 102.4 40.4	25 514 41 620 36 565	14 076 20 639 24 536	81.3 101.7 49.0	
892	Noncommercial educational, scientific, and research organizations	43	49	38 316	13 584	182.1	11 579	′5 670	104.2	

Table 3a. Selected Ratios for Firms Subject to Federal Income Tax for the State: 1982

[For meaning of abbreviations and symbols, see introductory text. For explanation of terms and comparability of 1977 and 1982 censuses, see appendix A]

				Establishmen	ts with payroll		
SIC code	Kind of business or operation	All	Rec	eipts			Establishments
	Tand of Backless of Specialist	establishments— Receipts per establishment (dollars)	Per establishment (dollars)	Per employee ¹ (dollars)	Annual payroll per employee ¹ (dollars)	Employees per establishment ¹ (number)	without payroll— Receipts per establishment (dollars)
	Total	Ħ	379 324	37 630	14 926	10	Ħ
70	Hotels, motels, and other lodging places	#	824 469	28 953	7 454	28	Ħ
7011 7011 pt. 7011 pt. 7011 pt. 7011 pt. 7011 pt. 7011 pt.	Hotels, motor hotels, and motels Hotels Hotels, 25 guestrooms or more Hotels, less than 25 guestrooms Motels, motor hotels, and tourist courts Motels, tourist courts Motor hotels	**	943 405 1 721 598 2 007 589 123 412 612 008 530 698 1 294 429	28 709 27 184 27 106 36 807 30 776 32 393 26 264	7 430 7 425 7 442 5 439 7 436 7 607 6 957	33 63 74 3 20 16 49	## ## ## **
702, 3, 4 703 702, 4	Other lodging places Trailering parks and camps Rooming, boarding, and membership lodging	## ## ##	127 578 182 714 61 034	45 871 62 087 23 600	9 157 11 553 5 867	3 3 3	†† †† ††
72	Personal services	## 1	149 521	21 578	7 896	7	Ħ
721 7215 721 ex. 7215	Laundry, cleaning, and garment services	†† †† ††	225 105 172 286 243 423	27 261 45 211 24 840	9 060 7 916 9 214	8 4 10	†† †† ††
7211 7216 Other 721 7212 7213 7217 7218 7214, 9	Power laundries, family and commercial*		342 158 167 576 374 129 78 259 981 167 171 476 1 987 947 131 947	20 034 21 402 30 588 24 859 31 148 25 479 34 621 23 651	8 780 8 103 10 754 7 912 10 783 8 632 12 090 10 349	17 8 12 3 32 7 57 6	0.0 0.0 0.0 0.0 0.0
722	Photographic studios, portrait	++	178 167	21 493	5 693	8	tt
723, 4 723 724	Beauty and barber shops Beauty shops Barber shops	## ## ##	79 031 81 151 48 600	14 418 14 350 16 254	7 331 7 303 8 107	5 6 3	## ##
725 726 729	Shoe repair, shoe shine, and hat-cleaning shops	++	96 824 353 640 184 325	24 206 47 616 17 797	9 294 11 828 5 925	4 7 10	†† ††

See footnotes at end of table.

Table 3a. Selected Ratios for Firms Subject to Federal Income Tax for the State: 1982-Con.

[For meening of abbreviations and symbols, see introductory text. For explenation of terms and comperability of 1977 and 1982 censuses, see appendix A]

[For meening	g of abbrevietions and symbols, see Introductory text. For explenetion of	terms end compere	ebility of 1977 and				
				Establishment	s with peyroll		
SIC code	Kind of business or operation	All establishments—	Rec	eipts			Esteblishments without payroll—
)		Receipts per esteblishment (dollars)	Per establishment (dollars)	Per employee ¹ (dollars)	Annual payroll per employee¹ (dollars)	Employees per esteblishment ¹ (number)	Receipts per establishment (dollars)
73	Business services	11	730 236	36 932	14 650	20	Ħ
731 7311	Advertising agencies	<u>!!</u>	522 575 426 907	49 552 47 857	19 322 21 339	11 9	<u>†</u> †
7312 7313	Advertising agencies Outdoor edvertising services Radio, TV, publishers' advertising representatives	::	864 765 1 593 786	79 897 57 656	16 549 21 798	11 28	**
7319	Advertising, n.e.c	**	267 840	25 268	7 385	11	**
734 7341	Services to dwellings and other buildings Window cleaning	#	276 445 75 429	11 710 17 600	6 479 11 033	24	!!
7342 7349	Disinfecting and exterminating servicesCleaning and maintenance services, n.e.c	**	285 522 277 208	31 662 10 200	12 956 5 983	9 27	**
737 7372 7374	Computer and date processing services Computer programming and other software services	!! :	2 333 802 2 637 101	67 582 70 836	23 658 26 045	35 37	!!
7374 7379	Data processing servicesComputer related services, n.e.c	**	2 642 549 1 258 648	60 760 76 859	20 326 24 314	43 16	**
7392	Management, consulting, and public relations services	tt	500 314	48 393	20 852	10	†† ††
7394 Other 73	Equipment rental and leasing services Other business services	## ##	523 500 544 163	64 790 24 482	15 134 10 966	8	
732 7331	Credit reporting collection agencies		518 779 788 266	32 661 26 978	12 684 10 482	16 29	†† **
7332 7333	Direct mail advertising services Blueprinting and photocopying services Commercial photography, art, and graphics. Stenographic services; and reproduction services, n.e.c.	**	321 978 262 953	37 496 44 600	12 800 16 277	9	**
7339		**	140 676	27 254	12 080	5	**
736 7361	Personnel supply services	**	535 505 205 108	15 411 24 199	9 467 13 045	35 _8	**
7362 7369	Help supply servicesFacilities management services	**	744 425 2 766 786	10 547 48 540	7 435 23 466	71 57	**
7391 7397	Research and development laboratories Testing laboratories and facilities	**	1 900 728 512 633	36 209 40 471	16 231 17 903	52 13	**
7393 7395	Detective agencies and protective servicesPhotofinishing laboratories*	**	777 514 1 924 894	14 546 55 401	8 351 12 462	53 35	**
7399 pt. 7399 pt.	Sign painting shops	**	137 097 199 817	31 955 55 249	11 000 12 184	4 4	**
7399 pt. 735, 7396,	Testing laboratories and facilities Detective agencies and protective services Photofinishing laboratories* Sign painting shops Interior designing Telephone answering services Other business services, n.e.c.	**	202 311 319 102	14 684 33 053	6 279 12 563	14 10	**
7399 pt. 75	Automotive repair, services, and garages	#	299 044	53 784	13 358	6	#
751	Automotive rental and leasing, without drivers	11	1 083 493	97 729	15 072	11	 tt
752	Automobile parking	<u>;</u> ;	196 417	44 379	7 935	4	<u>::</u>
752 7523 7525	Automobile parking Parking lots Parking lots Parking structures	**	188 757 210 526	47 021 40 609	7 132 9 081	4 5	**
753 7538	Automotive repair shops General automotive repair shops	## ##	236 099 199 075	47 928 46 469	14 032 13 318	5 4	## !!
7538 pt. 7538 pt.	General automotive repair shops, except diesel	**	193 954 327 115	45 794 59 476	13 250 14 643	4 6	**
7531		#	237 106	46 264	14 530	5	††
7534, 5, 9 7534 7535	Other automotive repair shops	<u>††</u> :	307 594 674 619	51 465 71 914	14 589 15 533 11 748	6	!!
7539 pt. 7539 pt.	Paint shops	**	297 979 228 333	35 277 47 652 49 866	14 887 13 969	8 5	**
7539 pt. 7539 pt. 7539 pt.	Glass replacement and repair	**	154 463 307 052 218 382	63 832 45 833	14 602 15 568	3 5 5	**
7539 pt. 7539 pt.	Exhaust system services (mulfiler shops) Transmission repair shops	**	444 857 294 228	68 440 47 148	16 110 15 974	7	**
7539 pt.	Other automotive repair shops, n.e.c.	**	400 077	47 282	13 355	8	**
754 7542	Automotive services, except repairCar washes	<u> </u>	175 415 188 013	26 487 19 791	8 759 7 068	7 10	<u> </u>
7549	Other automotive services	**	163 880	41 094	12 447	4	**
76 762	Miscellaneous repair services	#	291 339 255 027	46 981 44 043	1 5 255	6	#
7622 7623, 9	Radio and TV repair shops	# # #	181 368 316 544	40 482 45 978	12 465 17 391	4 7	†† ††
7623 7629	Refrigeration and air-conditioning repair shops Electrical and electronic repair shops, n.e.c.	##	409 517 273 056	54 477 41 443	18 936 16 567	8 7	11
764	Reupholstery and furniture repair	tt	121 170	30 519	9 942	4	tt
763, 9	Other repair shops and related services	<u>#</u>	362 251	51 116	15 845	7	<u>†</u> †
763 769	Watch, clock, and jewelry repair Miscellaneous repair and related services	**	90 212 381 682	26 580 51 925	8 161 16 099	3 7	**
7692 7694 7699	Welding repair	**	296 863 902 400	42 989 47 495	15 746 16 771	7 19	**
78, 79	Repair shops and related services, n.e.c. Amusement and recreation services, including motion pictures	#	359 487 38 7 1 70	54 029 34 893	16 024 9 557	7	#
781, 2	Motion picture production, distribution, and services		590 507	113 008	18 170	5	#
783	Motion picture theaters	<u>''</u>	418 916	30 470	4 837	14	<u> </u>
7832 7833	Motion picture theaters, except drive-in	**	477 798 126 958	31 087 22 241	4 720 6 401	15 6	**
792 7922	Producers, orchestras, and entertainers	tt	261 772	38 857	9 323	7	tt
7922	Theatrical producers (except motion picture) and miscellaneous theatrical services Bands, orchestras, actors, and other entertainers and	**	304 391	38 049	10 451	8	**
	entertainment groups	**	232 941	39 600	8 285	6	**

See footnotes at end of table.

Table 3a. Selected Ratios for Firms Subject to Federal Income Tax for the State: 1982-Con.

			Establishments with payroll				
SIC code	Kind of business or operation	All	Rec	eipts			Establishments
SIC CODE	Kind of business of operation	establishments – Receipts per establishment (dollars)	Per establishment (dollars)	Per employee ¹ (dollars)	Annual payroll per employee ¹ (dollars)	Employees per establishment ¹ (number)	without payroll— Receipts per establishment (dollars)
78, 79	Amusement and recreation services, including motion pictures— Con.						
793 7932 7933	Bowling alleys and billiards and pool establishments Billiard and pool establishments Bowling alleys	†† ††	371 819 86 750 425 103	19 741 20 655 19 708	5 492 5 405 5 495	19 4 22	†† †† ††
79 ex. 792,	Commercial sports and other amusement and recreation services	##	373 016	36 942	11 812	10	#
794 7941 7948	Commercial sports Professional sports clubs, managers, promoters Racing, including track operation	##	1 672 636 4 562 000 1 274 103	47 481 41 192 51 354	17 674 26 966 11 952	35 111 25	## ##
79 ex. 792,	Other amusement and recreation services	##	237 296	31 753	8 927	7	##
3, 4 791 7992 7993 7996 7997	Dance halls, studios, and schools Public golf courses Coin-operated amusement device operators Amusement parks Membership sports and recreation clubs	**	56 655 204 313 249 105 613 667 331 719	14 561 37 148 50 804 54 147 27 274	4 121 9 261 10 202 26 250 9 010	4 6 5 11 12	**
7999 7999 pt. 7999 pt. 7999 pt.	Amusement and recreation services, n.e.c. Concession operators of amusement devices, rides Carnivals, circuses, and fairs Other commercial recreation and amusements	**	197 200 221 133 173 167 196 320	30 189 56 220 148 429 28 770	7 602 13 356 19 000 7 350	7 4 1 7	**
80, ex. 806	Health services, except hospitals	Ħ	246 803	38 246	17 510	6	#
801 802 803 8041 8042	Offices of physicians Offices of dentists Offices of osteopathic physicians Offices of chiropractors Offices of optometrists	## ## ## ##	245 708 156 252 89 556 95 431 166 903	57 079 37 192 40 300 39 259 45 855	28 026 13 768 13 950 12 089 13 501	4 4 2 2 2	## ## ## ##
805	Nursing and personal care facilities	tt	1 512 311	16 085	7 990	94	#
8049, 807, 8, 9	Other health services	##	259 871	37 006	14 927	7	11
807 8071 8072 8049, 808,	Medical and dental laboratories	†† †† ††	366 736 575 520 208 124 204 739	41 479 47 197 33 064 33 651	16 390 18 107 13 863 13 830	9 12 6 6	## ## ##
81	Legal services	Ħ	245 153	51 711	19 359	5	Ħ
823, 4, 9	Selected educational services	#	487 596	39 661	16 409	12	Ħ
823 824 829	Libraries and information centers Correspondence schools and vocational schools Schools and educational services, n.e.c.	**	146 500 481 833 503 969	26 636 31 886 43 744	20 318 10 998 18 993	6 15 12	**
891	Engineering, architectural, and surveying services	#	1 068 785	47 777	24 798	22	Ħ
891 pt. 891 pt. 891 pt.	Architectural services Engineering services Surveying services	**	549 892 1 455 500 152 183	54 754 47 724 28 669	22 236 25 468 15 193	10 30 5	**
893	Accounting, auditing, and bookkeeping services	#	25 9 363	42 518	18 917	6	#
83, 892, 9	Social and other services	#	156 8 97	20 487	8 680	8	#
83 835 832, 3, 6, 9 892. 9	Social services Child day care services Child social services Cher social services Other services	**	149 509 92 612 288 961 178 213	16 575 11 831 24 199 47 785	7 202 5 732 9 563 18 993	9 8 12 4	**

¹Based on number of employees for pay period including March 12.

Table 3b. Selected Ratios for Firms Exempt From Federal Income Tax for the State: 1982

[Includes only establishments with payroll. For meaning of abbreviations and symbols, see introductory text. For explanation of terms and comparability of 1977 and 1982 censuses, see appendix A]

		Reve	enue	Expe	nses		
SIC code	Kind of business or operation	Per establishment (dollars)	Per employee ¹ (dollars)	Per establishment (dollars)	Per employee ¹ (dollars)	Annual payroll per employee ¹ (dollars)	Employees per establishment¹ (number)
	Total	546 863	32 843	461 166	27 696	11 705	17
7011 pt., 7032, 704	Hotels, camps, and membership lodging	215 672	25 220	179 121	20 946	6 988	9
7391, 2, 7	Research, testing, and consulting services	9 679 222	63 928	9 452 852	62 433	27 510	151
792, 7997, 7999 pt., 84	Selected amusement, recreation, and related services	413 111	25 583	372 582	23 073	10 5 26	16
805, 8, 9	Selected health services	1 690 949	26 60 9	1 443 701	22 718	11 093	64
80 5 808 809	Nursing and personal care facilities Outpatient care facilities Health and allied services, n.e.c	2 278 326 1 325 957 1 607 545	17 688 55 182 31 492	2 173 326 889 435 1 656 500	16 873 37 015 32 451	9 070 1 3 5 02 18 211	129 24 51
81	Legal ald societies and similar legal services	274 364	22 191	27 5 7 27	22 301	14 647	12
823, 4, 9	Selected educational services	485 442	32 617	5 67 54 5	38 134	13 508	15
83	Social services	354 09 5	23 940	263 343	17 805	8 605	15
8 35 8 3 2, 3 , 6, 9	Child day care services	100 139 457 668	9 912 27 401	98 057 33 0 75 3	9 70 6 19 80 3	6 01 3 9 245	10 17
861, 2, 4, 9	Selected membership organizations	375 29 9	3 8 8 7 6	295 612	30 622	10 163	10
861 864 862, 9	Business associations	435 543 310 685 490 259	57 130 30 325 50 557	414 140 207 719 424 884	54 323 20 27 5 4 3 815	17 993 6 552 15 023	8 10 10
892	Noncommercial educational, scientific, and research organizations	1 017 256	67 5 03	891 070	59 130	17 869	15

¹Based on number of employees for pay period including March 12.

Table 4a. Summary Statistics for Firms Subject to Federal Income Tax for Standard Metropolitan Statistical Areas: 1982

			All establis	shments		Establishments with payroll						
SIC code	Geographic area and kind of business or operation				porated sses or ations					Paid employees		
		Number	Receipts (\$1,000)	Individual proprie- torships (number)	Partner- ships (number)	Number	Receipts (\$1,000)	Annual payroll (\$1,000)	First quarter payroll (\$1,000)	for pay period including March 12 (number)		
	PHILADELPHIA-WILMINGTON-TRENTON, PADELN.JMD., SCSA											
	Total	Ħ	#	Ħ	#	30 026	11 243 945	4 350 671	1 031 558	290 128		
70	Hotels, motels, and other lodging places	Ħ	#	Ħ	#	430	455 278	133 951	31 064	16 201		
7011 7011 pt. 7011 pt.	Hotels, motor hotels, and motels Hotels Hotels, 25 guestrooms or more	##	##	##	#	330 106 87	440 728 3 24 8 6 7 3 22 978	129 801 99 984 99 6 17	30 286 23 239 23 159	15 740 11 702 11 6 44		
7011 pt. 7011 pt. 7011 pt. 7011 pt. 7011 pt.	Hotels.— Hotels, 25 guestrooms or more Hotels, less than 25 guestrooms Motels, motor hotels, and tourist courts Motels, tourist courts Motor hotels	!!	##	#	#	19 224 200 24	1 889 115 861 (D) (D)	367 29 817 (D) (D)	80 7 047 (D) (D)	58 4 038 (D) (D)		
702, 3 , 4 703 7032 7033 702, 4	Other lodging places Trailering parks and camps Sporting and recreational camps Trailering parks and camp sites for transients Rooming, boarding, and membership lodging Rooming and boarding houses	##	# # # # #	## ## ##	# # # # # #	100 50 25 25 50	14 550 (D) (D) 3 185 (D)	4 150 (D) (D) 574 (D)	778 (D) (D) 89 (D)	461 (D) (D) 47 (D) (D)		
702 704	Rooming and bŏarding houses Organization hotels and lodging houses, on membership basis	#	#	#	#	45 5	(D) (D) 285	(D) (D) 78	(D) (D)	(D) 17		

аррених в			All establishments			Establishments with payroll				
SIC code	Geographic area and kind of business or operation			Unincor busines opera	ses or					Paid employees
		Number	Receipts (\$1,000)	Individual proprie- torships (number)	Partner- ships (number)	Number	Receipts (\$1,000)	Annual payroll (\$1,000)	First quarter payroll (\$1,000)	for pay period including March 12 (number)
	PHILADELPHIA-WILMINGTON-TRENTON, PADELN.JMD., SCSA—Con.									
72	Personal services	11	Ħ	Ħ	Ħ	4 034	542 732	185 615	43 149	22 212
721 7215	Laundry, cleaning, and garment services Coin-operated laundries and dry cleaning	# #	#	#	#	982 180	214 817 29 502	74 077 5 617	17 259 1 334	7 590 645
7215 pt. 7215 pt.	Coin-operated laundries and dry cleaning Stores Coin-operated laundries and dry-cleaning stores Coin-operated laundry machine routes Other laundry, cleaning, and garment services	**	**	**	**	165 15	(D) (D)	(D) (D)	(D) (D)	(D) (D)
721 ex. 7215 7211			**	**	**	802 34	185 315 11 624	68 460 5 921	15 925 1 392	6 945 489
7216 Other 721	Power laundries, family and commercial* Dry-cleaning plants, except rug cleaning* Laundry and cleaning services, n.e.c.*	::	**	**	**	524 244	70 121 103 570	25 104 37 435	5 851 8 682	3 268 3 188
7212 7213	Garment pressing and agents for laundries and dry cleaners Linen supply*	**	**	**	**	64 30	4 826 (D)	1 210 (D)	261 (D)	175 (D)
7217 7218	Carpet and upholstery cleaningIndustrial launderers*	**	••	::	**	70 27 53	(D) (D)	(D) (D)	(D) (D) (D)	(D) (D) (D)
7214, 9 7214 7219	clariest plessing and agents for faultiles and dry cleaners	**	••	::	**	53 2 51	9 122 (D) (D)	3 484 (D) (D)	766 (D) (D)	344 (D) (D)
722	Photographic studios, portrait	#	Ħ	#	Ħ	133	26 174	7 147	1 579	863
723, 4 723	Beauty and barber shops	#	#	#	#	2 060 1 786	138 077 126 592	60 002 55 295 4 7 07	13 921 12 836	8 244 7 633
724 725	Shoe repair, shoe shine, and hat-cleaning shops		#	#	#	274 91	11 485 4 916	4 707 1 348	1 085	61 1 187
726 729	Funeral service and crematories	# #	Ħ	#	Ħ	312 456	77 402 81 346	17 290 25 751	4 048 6 031	1 138 4 190
729 pt. 729 pt.	Miscellaneous personal services Reducing salons and health clubs, except resorts Tax preparation services Other personal services, n.e.c.	# #	#	# #	#	109 87	33 936 9 295	11 050 3 418	2 391 1 373	1 399 1 225
729 pt. 73	Other personal services, n.e.c Business services	1	**	**		260 5 858	38 115 3 3 7 6 9 02	11 283 1 357 649	2 267 3 23 1 04	1 566 103 181
731		1	#	#	#	366	200 221	83 420	20 523	3 874
7311 7312 7313 7319	Advertising	::	::	::	::	277 22 42 25	(D) (D) 43 573 12 376	(D) (D) 15 279 4 521	(D) (D) 3 553 1 165	(D) (D) 669 461
734 7341	Services to dwellings and other buildings Window cleaning	#	#	#	#	857 38	(D) (D)	(D) (D)	(D) (D)	(D) (D)
7342 7349	Disinfecting and exterminating services	::	••	**	::	160 659	36 168 266 040	15 210 115 974	3 317 27 220	1 102 17 244
737 7372	Computer and data processing servicesComputer programming and other software services	##	#	#	#	622 276	790 643 281 966	284 917 118 093	66 538 27 250	13 224 4 721
7374 7374 pt. 7374 pt.	Data processing services Data processing services, except facilities management	**	••	::	::	211 1 99 12	342 018 299 062 42 956	113 049 91 245 21 804	26 532 21 820 4 712	6 277 5 431 846
7379	Computer facilities management Computer related services, n.e.c.		**	**	**	135	166 659	53 775	12 756	2 226
7392 7392 pt. 7392 pt.	Management, consulting, and public relations services Management and administrative services Public relations services	**	#	#	#	1 364 200 120	647 171 139 471 28 116	273 933 66 847 10 895	67 802 16 617 2 244	15 120 3 066 830
7392 pt. 7392 pt.	Management consulting services Economic and sociological research		**	**	**	564 206	237 320 155 326	96 504 62 857	24 829 15 234	4 645 4 541
7392 pt. 7394	Consulting services, n.e.c	#	#	<u>††</u>	#	274 350	86 938 195 683	36 830 49 363	8 878 11 216	2 038 2 792 1 642
7394 pt. 7394 pt. 7394 pt.	Equipment rental	**	**	**	**	213 68	105 947 42 964	26 765 9 211	6 216 2 087	1 642 572
7394 pt. 7394 pt.	operators — Rental of heavy construction equipment with the heavy construction equipment with the heavy construction equipment with the heavy	**	**	**	**	37 32	17 302 29 470	4 479 8 908	929 1 984	170 408
Other 73 732	Other business services Credit reporting, collection agencies	11	#	#	!!	2 299 123	(D) 54 313	(D) 19 133	(D) 4 363	(D) 1 362
732 pt. 732 pt.	Adjustment and collection agencies Mercantile reporting agencies Consumer credit reporting agencies	**	**	**	**	100 4	31 274 (D)	12 260 (D)	2 772 (D)	927 (D)
732 pt. 7331		**	** ;	**	**	19 85	(D) 107 790	(D) 30 262	(D) 7 289	(D) 2 443
7332	Direct mail advertising services Blueprinting and photocopying services		**	**	**	52	14 458	4 287	1 017	385
7333 7333 pt.	Commercial photography, art, and graphics	**	••	**	**	266 73	84 568 18 869	27 726 5 973	6 727 1 539	1 593 378
7333 pt. 7333 pt. 7333 pt.	Commercial photography	**	**	**	**	53	12 512	4 204	1 061	205
	n.e.c	**	••	**	**	140 105	53 187 23 978	17 549 6 928	4 127 1 601	1 010 537
7339 736 7361	Stenographic services; and reproduction services, n.e.c. Personnel supply services Employment agencies	**	**	**	**	460 275	278 164 (D)	158 883 (D)	36 800 (D)	16 865 (D) 14 280
7362 7362 pt.	Help supply services Office help supply services	**	••	**	**	168 100	173 134 81 029	119 768 58 493 61 275	26 572 14 310 12 262	14 280 8 094 6 186
7362 pt. 7369	Help supply, except office workers Facilities management services	**	**	**	**	68 17	92 105 (D)	(D)	(D)	(D)
7391 7397	Research and development laboratories Testing laboratories and facilities	**	**	**	**	65 52	62 784 28 577	25 825 13 828	6 112 3 192	1 123 911

appendix D			All establi	shments		Establishments with payroll						
				Unincor	porated							
SIC code	Geographic area and kind of business or operation			busines opera				- Control of the Cont		Paid employees for pay		
			D	Individual proprie-	Partner-			Annual	First quarter	period including		
		Number	Receipts (\$1,000)	torships (number)	ships (number)	Number	Receipts (\$1,000)	payroll (\$1,000)	payroll (\$1,000)	March 12 (number)		
	PHILADELPHIA-WILMINGTON-TRENTON, PADELN.JMD., SCSA—Con.											
73	Business services—Con.											
Other 73	Other business services—Con.						470 700	20.740	04.074	40.440		
7393 7393 pt. 7393 pt.	Detective agencies and protective services Detective agencies and guard services Armored car services	**	**	**	**	224 156 10	176 782 105 011 18 556	99 748 72 504 9 013	24 671 18 053 2 274	12 140 10 267 835		
7393 pt.	Armored car services	**	**	**	**	58	53 215	18 231	4 344	1 038		
7395 7399 pt. 7399 pt.	Photofinishing laboratories* Sign painting shops Interior designing		**	**	**	61 30 76	65 916 2 675 (D)	14 965 751 (D)	3 539 162 (D)	1 564 69 (D)		
7399 pt.	Telephone answering services	**	**	**	**	80	22 185	10 675	2 468	1 593		
735, 7396, 7399 pt. 735	Other business services, n.e.c	**	**	**	**	620	297 646 5 045	114 040	26 799 524	8 739 102		
7396 7399 pt.	Trading stamp services (sales offices)	::	**	**	**	1 22	(D) (D)	(D)	(D) (D)	(D) (D)		
7399 pt. 7399 pt.	Packaging and labeling services Miscellaneous business services, n.e.c		••	**	**	40 544	44 031 241 608	16 029 93 426	3 652 21 918	1 531 6 976		
75	Automotive repair, services, and garages	#	#	Ħ	Ħ	3 004	842 617	186 547	43 173	14 648		
751 7512 pt. 7512 pt.	Automotive rental and leasing, without drivers	!!	#	#	#	249 65 63	294 208 56 264 90 969	41 678 8 587 7 105	9 887 2 111 1 715	2 651 697 461		
7513 pt. 7513 pt. 7513 pt.	Passenger car leasing except finance leasing Truck rental, without drivers Truck leasing, except finance leasing Utility trailer and recreational vehicle rental	**	**	**	**	54 64	40 634 105 946	6 097 19 797	1 481 4 561	473 1 012		
7519		**	**	**	**	249	395	92	19	8		
752 7523 7525	Automobile parking	!!	#	##	**	201 48	(D) (D) (D)	(D) (D) (D)	(D) (D) (D)	(D) (D) (D)		
753 7538	Automotive repair shops General automotive repair shops	#	#	#	##	2 304 1 064	449 871 170 785	120 192 42 094	27 430 9 529	9 041 3 420		
7538 pt. 7538 pt.	General automotive repair shops, except diesel	#	#	#	**	1 013 51	(D) (D)	(D) (D)	(D) (D)	(D) (D)		
7531 7534, 5, 9		#	#	#	##	724 516	158 581 120 505	44 957 33 141	10 317 7 584	3 275 2 346		
7534 7535	Other automotive repair shops Tire retreading and repair shops Paint shops	!!	#	#	#	22 71	14 782 (D)	3 242 (D)	799 (D)	246 (D)		
7539 pt. 7539 pt. 7539 pt.	Auto electrical and fuel system services Radiator repair Glass replacement and repair	**	**	**	**	37 47 57	(D) (D) (D)	(D) (D) (D)	(D) (D) (D)	(D) (D) (D) 205		
7539 pt. 7539 pt.	Brake, front end, and wheel alignment Exhaust system services (muffler shops)	**	**	**	**	48 66	10 007 18 810	3 082 4 337	686 958	260		
7539 pt. 7539 pt.	Transmission repair shopsOther automotive repair shops, n.e.c	**	**	**	**	144 24	24 481 3 187	7 045 862	1 638 202	533 69		
754 7542	Automotive services, except repair	#	#	<u>!!</u>	<u>!!</u>	202 120	(D) 20 257	(D) 5 820	(D) 1 293	(D) 888		
7549 76	Other automotive services Miscellaneous repair services	#	#	#	#	1 197	(D) 341 406	(D) 106 139	(D) 24 878	(D) 6 611		
762	Electrical and electronic repair shops					398	111 595	35 227	8 245	2 188		
7622 7623, 9 7623	Radio and TV repair shops	# #	# #	# # #	##	168 230 85	40 764 70 831 (D)	12 029 23 198 (D)	2 901 5 344 (D)	901 1 287 (D)		
7629	Electrical and electronic repair shops, n.e.c.	**	**	**	**	145	(D)	(D)	(D)	(D) (D)		
764 763, 9	Reupholstery and furniture repair	#	#	#	#	150 649	12 186 217 625	3 629 67 283	805 15 828	371 4 052		
763 769	Other repair shops and related services	!!	#	<u>!!</u>	#	55 594	6 573 211 052	1 846 65 437	424 15 404	169 3 883		
7692 7694 7699	Welding repair	**	**	**	**	73 53 468	(D) (D) (D)	(D) (D) (D)	(D) (D) (D)	(D) (D) (D)		
7699 pt. 7699 pt.	Farm machinery and equipment repair shops	**	**	**	**	13 33	(D) 5 912	(D) 1 453	(D) 312	(D) 104		
7699 pt. 7699 pt.	Sewer and septic tank cleaning services		::			39 383	11 044 123 188	4 239 39 254	966 9 374	270 2 402		
78, 79	Amusement and recreation services, including motion pictures	#	#	#	#	1 244	570 875	139 335	33 938	14 013		
781, 2 7813 7814	Motion picture production, distribution, and services Motion picture production, except for TV Motion picture, tape production for TV	##	#	#	##	81 27 22	(D) 7 914 (D)	(D) 2 111 (D)	(D) 466 (D)	(D) 103 (D)		
7819 7823	Motion picture film exchanges	**	**	**	**	10 14	5 012 64 369	1 319 2 137	237 539	49 130		
7824 7829	Film or tape distribution for TV		::	**		6	(D) (D)	(D) (D)	(D) (D)	(D) (D)		
783 7832 7833	Motion picture theaters, except drive-in	##	#	#	#	193 171 22	78 876 74 355 4 521	12 346 11 625 721	2 656 2 583 73	2 174 2 082 92		

appendix D			All establis	shments		Establishments with payroll					
SIC code	Geographic area and kind of business or operation			Unincor busines opera	ses or					Paid employees	
		Number	Receipts (\$1,000)	Individual proprie- torships (number)	Partner- ships (number)	Number	Receipts (\$1,000)	Annual payroll (\$1,000)	First quarter payroll (\$1,000)	for pay period including March 12 (number)	
	PHILADELPHIA-WILMINGTON-TRENTON, PADELN.JMD., SCSA—Con.										
7 8, 7 9	Amusement and recreation services, including motion pictures—										
792 7922	Producers, orchestras, and entertainers	**	†† **	## **	## **	92 44	46 854 (D)	11 577 (D)	2 733 (D)	1 285 (D)	
7922 pt. 7922 pt. 7922 pt.	Producers of live theatrical productions	**	**	**	**	12 2	(D) (D)	(D) (D)	(D) (D)	(O) (O) (O)	
7922 pt. 7929	bureaus, booking agents Other theatrical services Bands, orchestras, actors, and other entertainers and entertainment groups	**	**	**	**	15 15 48	4 158 (D)	978 (D) (D)	218 (D)	69 (D)	
7929 pt. 7929 pt.	Dance groups and artists Symphony orchestras, opera companies, and chamber music organizations	**	**	**	**	3	304 (D)	81 (D)	(D) 28 (D)	(D) 20	
7929 pt. 793	Other music and entertainment presentations Bowling allevs and billiards and pool establishments	++	**	**	**	44 114	11 779 35 385	3 962 10 685	998 2 870	(D) 526 1 764	
7932 7933	Billiard and pool establishments Bowling alleys	#	#	#	#	12 102	(0)	(D) (D)	(D)	(D) (D)	
79 ex. 792, 3 794 7941	Commercial sports and other amusement and recreation services Commercial sports Professional sports clubs, managers, promoters	# #	†† ††	#	†† ††	764 64 11	(D) (D) 59 959	(D) (D) 33 421	(D) (D) 11 083	(D) (D) 1 002	
7941 7941 pt. 7941 pt. 7941 pt.	Baseball clubs Football clubs Other professional sports clubs	**	##	#	##	1 2 2	(D) (D)	(D) (D) (D) (D) (D)	(D) (D) (D)	(D) (D)	
7941 pt. 7948 7948 pt.	Managers and promoters Racing, including track operation Auto race track operation	<u> </u>	** !!	<u>::</u>	#	6 53 5	(D) (D) 2 081	194	(D) (D) 31	(D) (D) (D) (D) 34	
7948 pt. 7948 pt. 7948 pt.	Horse race track operation Dog race track operation Racing stables and racing, n.e.c.	**	**	**	**	4 44	(D) 9 164	(D) - 2 759	(D) 602	(D) - 257	
79 ex. 792, 3, 4 791	Other amusement and recreation services Dance halls, studios, and schools	†† **	†† **	†† ••	## ••	700 71	169 942 5 038	43 286 1 448	9 030	5 938 308	
791 pt. 791 pt.	Public dance halls or ballrooms Dance schools, including children's and professionals'	**	**	**	::	4 67	354 4 684	1 348	25 352	18 290	
7992 7993 7996 7997	Public golf courses Coin-operated amusement device operators Amusement parks Membership sports and recreation clubs	**	**	**	••	30 97 5 206	9 607 39 820 8 309 55 208	2 184 8 049 2 106 16 364	314 1 819 147 3 374	201 681 516 2 136	
7999 7999 pt.	Amusement and recreation services, n.e.c. Concession operators of amusement devices, rides	**	**	**	**	291 15	51 960 2 032	13 135 503	2 999	2 096	
7999 pt. 7999 pt. 7999 pt.	Carnivals, circuses, and fairs	**	**	**	**	3 2 1	920 (D) (D)	188 (D) (D)	95 (D) (D)	44 (D) (D)	
7999 pt. 7999 pt.	Other commercial recreation and amusements Commercial museums, art galleries, and botanical and zoological gardens Roller skating rinks		**	**	**	273	49 008 (D)	12 444 (D)	2 836 (D)	2 001 (D) 509	
7999 pt. 7999 pt. 7999 pt.	Roller skating rinks	::	::	**	::	28 6 237	7 629 1 270 (D)	2 017 389 (D)	630 102 (D)	76 (D)	
8 0, ex. 8 0 6 801	Health services, except hospitalsOffices of physicians	#	## ##	## ##	## ##	8 7 89 4 465	2 332 665 1 163 258	1 031 269 568 099	246 271 140 243	57 444 19 556	
802 803 8041	Offices of dentists	†† †† †† ††	# # #	# # #	†† †† ††	2 160 540 165	383 627 108 647 16 859	140 387 53 287 4 733	32 822 12 878 1 061	9 543 2 434 441	
8042 805 8051	Offices of optometrists		# #	†† ††	†† !!	292 175 131	31 756 289 424 250 990	7 947 131 264 112 933	1 835 29 702 25 927	767 15 711 13 652	
8059 8049, 807,	Skilled nursing care facilities		**	**	++	992	38 434 339 094	18 331 125 552	3 775 27 730	2 059 8 992	
8, 9 807 8071	Medical and dental laboratories	#	** **	## ## ##	#	290 135	164 746 129 191	64 580 49 090	14 190 10 704	4 002 2 946	
8072 8049, 808, 9	Dental laboratories	##	##	# #	†† ††	155 702	35 555 174 348	15 490 60 972	3 486 13 540	1 056 4 990	
8049 808 809	Offices of health practitioners, n.e.c. Outpatient care facilities Health and allied services, n.e.c.	::	::	**	::	432 129 141	52 183 68 380 53 785	19 772 22 611 18 589	4 256 5 239 4 045	1 361 1 530 2 099	
81 823, 4, 9	Legal services Selected educational services	#	#	11	#	2 588 207	1 057 760 (D)	422 017 (D)	97 7 0 2 (D)	18 065 (D)	
823 824	Libraries and information centersCorrespondence schools and vocational schools	**	**	**	**	4 90	141 56 110	43 20 608	13 5 092	7 1 587	
8241 8243 8244	Correspondence schools	**	**	**	**	6 5 24 55	(D) (D) 9 278 40 278	(D) (D) 3 626 14 696	(D) (D) 860 3 670	(D) (D) 307 1 112	
8249 829	Vocational schools, except vocational high schools, n.e.c Schools and educational services, n.e.c	**	**	**	**	113	40 278 (D)	(D)	(D)	(D)	

			All establis	shments		Establishments with payroll				
SIC code	Geographic area and kind of business or operation			Unincor busines opera	sses or					Paid employees
		Number	Receipts (\$1,000)	Individual proprie- torships (number)	Partner- ships (number)	Number	Receipts (\$1,000)	Annual payroll (\$1,000)	First quarter payroll (\$1,000)	for pay period including March 12 (number)
	PHILADELPHIA-WILMINGTON-TRENTON, PADELN.JMD., SCSA—Con.									
891	Engineering, architectural, and surveying services	Ħ	#	Ħ	Ħ	998	1 116 490	555 961	132 367	21 511
891 pt. 891 pt. 891 pt.	Architectural services Engineering services Surveying services	::	**	••	**	301 608 89	152 015 946 590 17 885	61 623 484 820 9 518	13 764 116 329 2 274	2 780 18 163 568
893	Accounting, auditing, and bookkeeping services	Ħ	Ħ	#	Ħ	1 032	367 314	142 708	34 497	7 642
83, 892, 9	Social and other services	Ħ	Ħ	Ħ	Ħ	645	(D)	(D)	(D)	(D)
83 835 832, 3, 6, 9	Social services	**	••	••	••	526 329 197	123 381 (D) (D)	50 355 (D) (D)	11 538 (D) (D)	5 671 (D) (D) 187
835 832, 3, 6, 9 832 833 836 839	Other social services Individual and family social services Job training and vocational rehabilitation services Residential care	**	••	**	**	45 26 98	7 349 (D) 54 775	2 265 (D) 21 046	543 (D) 4 680	187 (D) 2 153
839 892, 9	Social services, n.e.c	••	••	• •	**	28 119	(D) (D)	(D)	(D)	(D) (D)
892 899	Noncommercial educational, scientific, and research organizations	••	**	**	**	3 116	514 (D)	(D) 168 (D)	36 (D)	18 (D)
000	Control, N.C.C.					110	(0)	(0)	(0)	(0)
	BALTIMORE SMSA									
	Total	Ħ	Ħ	Ħ	Ħ	11 175	3 565 818	1 433 544	337 720	104 992
70	Hotels, motels, and other lodging places	Ħ	#	Ħ	Ħ	144	157 775	41 563	9 328	5 573
7011 7011 pt. 7011 pt.	Hotels, motor hotels, and motels Hotels Hotels Hotels, 25 guestrooms or more	#	#	##	# #	116 35 29	153 994 88 904 87 971	40 781 24 576 24 429	9 164 5 667 5 635	5 492 3 265 3 230
7011 pt. 7011 pt. 7011 pt.	Hotels, 25 guestrooms or more Hotels, less than 25 guestrooms Motels, motor hotels, and tourist courts Motels, tourist courts	#	!!	:: ::	#	6 81 72	933 65 090 51 189	147 16 205 12 666	32 3 497 2 707	35 2 227 1 647
7011 pt. 702, 3, 4	Motor hotels Other lodging places		##	##	##	9	13 901 3 781	3 539 782	790 164	580 81
703 7032 7033	Other lodging places Trailering parks and camps Sporting and recreational camps Trailering parks and camp sites for transients	#######################################	# # #	# # #	#	14 7 7	2 842 792 2 050	537 143 394	102 10 92	36 5 31
702, 4 702 704	Rooming, boarding, and membership lodging Rooming and boarding houses Organization hotels and lodging houses, on membership	#	#	#	# #	14 13	939 (D)	245 (D)	62 (D)	45 (D)
72	bāsis	#	##	#	#	1 570	(D) 224 907	(D) 83 056	(D) 19 229	(D) 10 637
721	laundry cleaning and garment services	#	#	#	#	427	88 294	30 964	7 328	3 345
7215 7215 pt. 7215 pt.	Coin-operated laundries and dry cleaning Coin-operated laundries and dry-cleaning stores Coin-operated laundry machine routes Other laundry, cleaning, and garment services	# #	#	#	##	124 113 11	13 009 (D) (D)	2 451 (D) (D)	562 (D) (D)	398 (D) (D) 2 947
721 ex. 7215 7211	Power laundries, family and commercial*	#	**	**	#	303 21	75 285 8 553	28 513 3 894	6 766 1 004	357
7216 Other 721 7212	Dry-cleaning plants, except rug cleaning* Laundry and cleaning services, n.e.c.* Garment pressing and agents for laundries and dry	**		**	**	180 102	29 218 37 514	11 171 13 448	2 661 3 101	1 456 1 134
7213 7217	cleaners Linen supply* Carpet and uphoistery cleaning Industrial launderers*	::	••	**	**	29 7 32 8	1 484 8 727 5 650	355 2 857 1 937	87 690 433	64 240 200
7218 7214, 9 7214 7219	Other laundry, garment services, including diaper* Diaper service* Laundry and garment services, n.e.c.	**	**	**	**	26 1 25	17 357 4 296 (D) (D)	6 411 1 888 (D) (D)	1 515 376 (D) (D)	459 171 (D) (D)
722	Photographic studios, portrait	++	#	##	##	63	12 342	3 541	757	592
723, 4 723 724	Beauty and barber shops	##	##	## ## ##	## ## ##	803 744 59	58 295 55 322 2 973	29 164 27 686 1 478	6 584 6 226 358	4 119 3 935 184
725 726	Shoe repair, shoe shine, and hat-cleaning shops Funeral service and crematories	#	#	##	# #	29 94	2 283 36 182	872 9 059	193 1 999	100 805
729 729 pt.	Miscellaneous personal services	#	!!	#	#	154 25	27 511 6 578	9 456 2 731	2 368 626	1 676 462
729 pt. 729 pt. 729 pt.	Tax preparation services Other personal services, n.e.c.	::	**	**	::	32 97	3 818 17 115	1 416 5 309	582 1 160	524 690

appendix D		All establishments				Establishments with payroll					
SIC code	Geographic area and kind of business or operation			Unincor busines opera	ses or					Paid employees	
		Number	Receipts (\$1,000)	Individual proprie- torships (number)	Partner- ships (number)	Number	Receipts (\$1,000)	Annual payroll (\$1,000)	First quarter payroll (\$1,000)	for pay period including March 12 (number)	
	BALTIMORE SMSA—Con.										
7 3	Business services	Ħ	#	Ħ	Ħ	2 019	908 713	401 218	96 687	34 657	
731 7311 7312 7313 7319	Advertising	##	## **	##	##	120 93 7 7 13	62 786 41 334 (D) (D) 2 397	24 036 18 056 (D) (D) 756	6 186 4 679 (D) (D) 199	1 324 840 (D) (D) 198	
734 7341 7342 7349	Services to dwellings and other buildings	##	<u>††</u>	##	## ::	313 4 52 257	101 651 (D) 12 829 (D)	56 664 (D) 5 429 (D)	13 644 (D) 1 229 (D)	9 009 (D) 456 (D)	
737 7372 7374 7374 pt. 7374 pt. 7379	Computer and data processing services Computer programming and other software services Data processing services Data processing services, except facilities management Computer facilities management Computer related services, n.e.c.	##	#	##	## ## ##	213 100 76 71 5 37	181 149 76 704 81 692 (D) (D) 22 753	71 087 29 084 34 310 (D) (D) 7 693	16 539 6 760 8 092 (D) (D) 1 687	3 651 1 163 2 158 (D) (D) 330	
7392 7392 pt. 7392 pt. 7392 pt. 7392 pt. 7392 pt.	Management, consulting, and public relations services	## ** **	##	##	##	391 62 41 145 60 83	141 250 34 484 4 713 49 797 13 264 38 992	60 192 14 834 1 844 22 511 5 549 15 454	14 298 3 578 436 5 286 1 400 3 598	3 154 695 116 1 092 484 767	
7394 7394 pt. 7394 pt. 7394 pt.	Equipment rental and leasing services Equipment rental Equipment leasing, except finance leasing Leasing and rental of heavy construction equipment without	##	##	!!	#	147 93 21	60 453 35 052 9 068	15 895 8 121 2 206	3 913 1 936 554	1 039 625 132	
7394 pt.	operators Rental of heavy construction equipment with operators	**	**	**	**	11 22	3 441 12 892	943 4 625	180 1 243	66 216	
Other 73 732 732 pt. 732 pt. 732 pt.	Other business services	##	## ::	##	##	835 49 37 4 8	361 424 26 516 15 351 (D) (D)	173 344 9 613 5 566 (D) (D)	42 107 2 426 1 460 (D) (D)	16 480 756 450 (D) (D)	
7331	Direct mail advertising services	**	**	**	**	26	16 420	6 763	1 554	634	
7332	Blueprinting and photocopying services	**	**	**	**	26	4 199	1 234	275	107	
7333 7333 pt. 7333 pt. 7333 pt.	Commercial photography, art, and graphics	**	**		••	105 24 29 52	28 006 3 262 5 952 18 792	9 233 948 2 005 6 280	2 101 223 522 1 356	570 71 137 362	
7339 736 7361 7362 7362 pt. 7362 pt. 7369	Stenographic services; and reproduction services, n.e.c. Personnel supply services Employment agencies Help supply services Office help supply services Help supply, except office workers Facilities management services	**	**	**	**	27 160 90 65 30 35	5 838 78 320 19 236 57 051 25 994 31 057 2 033	2 725 52 991 10 499 41 030 19 171 21 859 1 462	729 12 999 2 305 10 359 5 264 5 095 335	205 4 962 846 3 962 2 288 1 674 154	
7391 7397 7393 7393 pt. 7393 pt. 7393 pt.	Research and development laboratories Testing laboratories and facilities Detective agencies and protective services Detective agencies and guard services Armored car services Burglar and fire alarm systems	**	**	**	**	24 20 100 78 5 17	13 253 11 683 86 391 51 435 (D) (D)	5 896 5 461 48 680 36 214 (D) (D)	1 264 1 254 12 556 9 490 (D)	392 298 5 785 4 980 (D) (D)	
7395 7399 pt. 7399 pt. 7399 pt.	Photofinishing laboratories*	**	**	**	••	24 17 34 21	14 063 1 879 7 141 4 418	4 096 580 1 514 1 894	832 117 349 440	541 67 113 327	
735, 7396, 7399 pt.	Other business services, n.e.c	**	**	**	**	202	63 297	22 664	5 211	1 723	
735 7396 7399 pt. 7399 pt. 7399 pt.	News syndicates Trading stamp services (sales offices) Water softening services Packaging and labeling services Miscellaneous business services, n.e.c.	**	**	**	**	4 5 193	(D) 122 (D)	(D) - 54 - (D)	(D) 15 (D)	(D) - 17 - (D)	
75	Automotive repair, services, and garages	Ħ	Ħ	Ħ	Ħ	948	318 786	74 960	17 301	5 569	
751 7512 pt. 7512 pt. 7513 pt. 7513 pt. 7519	Automotive rental and leasing, without drivers Passenger car rental, without drivers Passenger car leasing, except finance leasing Truck rental, without drivers Truck leasing, except finance leasing Utility trailer and recreational vehicle rental	##	##	##	## ## ##	90 27 16 12 34 1	120 281 27 854 (D) (D) 62 839 (D)	18 069 3 648 (D) (D) 11 701 (D)	4 244 841 (D) (D) 2 813 (D)	1 184 321 (D) (D) 660 (D)	
752 7523 7525	Automobile parking	##	##	#	##	88 57 31	18 176 10 888 7 288	3 038 1 571 1 467	695 337 358	365 197 168	

аррених Б			All establi	shments			Establishments with payroll						
SIC code	Geographic area and kind of business or operation	,		Unincor busines opera	porated sses or ations					Paid employees			
		Number	Receipts (\$1,000)	Individual proprie- torships (number)	Partner- ships (number)	Number	Receipts (\$1,000)	Annual payroll (\$1,000)	First quarter payroll (\$1,000)	for pay period including March 12 (number)			
	BALTIMORE SMSA—Con.												
75	Automotive repair, services, and garages—Con.												
753 7538 7538 pt. 7538 pt. 7531	Automotive repair shops	#	# # #	##	#	680 326 314 12 181	164 162 64 527 61 441 3 086 42 457	48 394 19 559 18 689 870 13 304	11 328 4 727 4 524 203 3 155	3 487 1 459 1 395 64 927			
7534, 5, 9 7534	Other automotive repair shops Tire retreading and repair shops	#	#	#	#	173 11	57 178 9 133	15 531 1 733	3 446 377	1 101 107			
7535 7539 pt. 7539 pt.	Paint shops	**	**	**	••	28 13 14 27	8 012 3 713 2 061	2 828 1 134 658	601 262 134	237 72 43			
7539 pt. 7539 pt. 7539 pt.	Glass replacement and repair	::	::	::	**	15 19	9 154 2 342 7 395	1 824 808 1 766	418 172 335	135 56 116			
7539 pt. 7539 pt.	Transmission repair shops Other automotive repair shops, n.e.c.	::	**	**	••	40 6	12 437 2 931	4 071 709	978 169	288 47			
754 7542 7549	Automotive services, except repair	#	##	#	#	90 37 53	16 167 8 421 7 746	5 459 2 954 2 505	1 034 590 444	533 340 193			
76	Miscellaneous repair services	# #	#	#	#	476	161 640	51 655	13 026	3 277			
762 7622 7623, 9 7623 7629	Electrical and electronic repair shops Radio and TV repair shops Other electrical and electronic repair shops Refrigeration and air-conditioning repair shops Electrical and electronic repair shops, n.e.c.	##	##	##	# #	145 66 79 28 51	34 767 12 158 22 609 9 420 13 189	13 048 3 822 9 226 3 468 5 758	3 200 941 2 259 946 1 313	817 327 490 170 320			
764	Reupholstery and furniture repair	Ħ	#	##	tt	58	5 938	2 194	507	223			
763, 9 763 769	Other repair shops and related services	##	#	#	!!	273 23 250	120 935 2 306 118 629	36 413 664 35 749	9 319 160 9 159	2 237 73 2 164			
7692 7694 7699	Welding repair		**		**	26 15 209	5 616 18 287 94 726	1 947 6 815 26 987	495 1 770 6 894	156 400 1 608			
7699 pt. 7699 pt. 7699 pt.	Farm machinery and equipment repair shops Lawnmower, saw, knife, tool sharpening and repair	::	**	••	**	1 13 15	(D) 2 119 1 928	(D) 686 528	(D) 143 102	(D) 60 41			
7699 pt.	Sewer and septic tank cleaning services	••	**	••	••	180	(D)	(D)	(D)	(D)			
78, 7 9 781, 2	Amusement and recreation services, including motion pictures_ Motion picture production, distribution, and services	# #	# #	# #	# #	507 25	191 3 7 6	56 120 2 903	11 921 637	5 304			
7813 7814 7819	Motion picture tape production for TV		::	::	::	6 8 8	2 081 (D) 1 091	506 (D) 317	85 (D) 65	32 (D) 18			
7823 7824 7829	Services allied to motion picture production Motion picture film exchanges Film or tape distribution for TV Services allied to motion picture distribution	**	**	**	**	3	(D)	(D) -	(D) - -	(D) -			
783 7832 7833	Motion picture theaters	#	##	#	#	67 58 9	28 060 26 778 1 282	4 780 4 339 441	1 087 1 031 56	1 017 940 77			
792 7922	Producers, orchestras, and entertainers	#	#	#	##	30	7 649	1 429	215	118			
7922 pt. 7922 pt.	theatrical services Producers of live theatrical productions Producers of radio and TV shows, except tape	::	**	**	::	14 4 -	1 768 (D)	518 (D)	117 (D)	47 (D)			
7922 pt. 7922 pt.	Artists' and entertainers' managers or agents, concert bureaus, booking agents	::	::	**	**	5 5	749 (D)	253 (D)	61 (D)	19 (D)			
7929 7929 pt.	Bands, orchestras, actors, and other entertainers and entertainment groups	**	::	**	**	16	5 881	911	98	71 -			
7929 pt. 7929 pt.	Symphony orchestras, opera companies, and chamber music organizations	**	**	**	**	1 15	(D) (D)	(D) (D)	(D) (D)	(D) (D)			
793 7932 7933	Bowling alleys and billiards and pool establishments Billiard and pool establishments Bowling alleys	#	##	#	#	66 10 56	27 123 1 095 26 028	7 384 293 7 091	1 965 71 1 894	1 415 45 1 370			
79 ex. 792,	Commercial sports and other amusement and recreation services	#	#	##	##	319	116 836	39 624	8 017	2 585			
794 7941 7941 pt. 7941 pt. 7941 pt.	Commercial sports Professional sports clubs, managers, promoters Baseball clubs Football clubs Other professional sports clubs	# #	# #	# #	# #	33 4 1 1 2	45 727 12 845 (D) (D)	21 873 15 316 (D) (D)	4 304 3 433 (D) (D) (D)	580 345 (D) (D) (D)			
7941 pt. 7948	Managers and promoters	#	#	#	#	29	32 882 784	6 557	871	235			
7948 pt. 7948 pt. 7948 pt.	Auto race track operation Horse race track operation Dog race track operation	::	::	::		3 -	25 416	5 289	615	89			
7948 pt.	Racing stables and racing, n.e.c.	•			.,	l 23 l	6 682	1 184	252	134			

пропак в			All establis	shments		Establishments with payroll						
SIC code	Geographic area and kind of business or operation			Unincor busines opera	ses or					Paid employees		
		Number	Receipts (\$1,000)	Individual proprie- torships (number)	Partner- ships (number)	Number	Receipts (\$1,000)	Annual payroll (\$1,000)	First quarter payroll (\$1,000)	for pay period including March 12 (number)		
	BALTIMORE SMSA—Con.											
78, 79	Amusement and recreation services, including motion pictures—Con.											
79 ex. 792, 3 79 ex. 792,	Commercial sports and other amusement and recreation services —Con. Other amusement and recreation services	++	tt	##	11	286	71 109	17 751	3 713	2 005		
3, 4 791 791 pt. 791 pt.	Dance halls, studios, and schools Public dance halls or ballrooms Dance schools, including children's and professionals'	**	**	**	**	28 2 26	1 453 (D) (D)	396 (D) (D)	95 (D) (D)	110 (D) (D)		
7992 7993	Public golf courses Coin-operated amusement device operators Amusement parks	**	**	**	**	8 59 5	1 547 15 854 1 971	326 3 574 691	55 866 146	33 317		
7996 7997	Membership sports and recreation clubs	**	**	**	**	68	21 061	5 869	1 119	73 704		
7999 7999 pt. 7999 pt. 7999 pt. 7999 pt.	Amusement and recreation services, n.e.c. Concession operators of amusement devices, rides Carnivals, circuses, and fairs Carnivals and circuses Fairs	**	**	**	**	118 4 3 1 2	29 223 (D) (D) (D) (D)	6 895 (D) (D) (D) (D)	1 432 (D) (D) (D)	768 (D) (D) (D) (D) 736		
7999 pt. 7999 pt.	Other commercial recreation and amusements	**	**	**	**	111	26 184 (D)	6 212 (D)	1 368 (D)	(D)		
7999 pt. 7999 pt. 7999 pt.	zoological gardens	**	**	**	**	16 2 92	3 022 (D) 22 745	897 (D) 5 207	219 (D) 1 123	198 (D) 512		
80, ex. 806	Health services, except hospitals	Ħ	Ħ	#	Ħ	3 450	836 128	384 367	90 194	23 469		
801 802 803 8041 8042	Offices of physicians Offices of dentists Offices of osteopathic physicians Offices of chiropractors Offices of optometrists	#######################################	## ## ## ##	# # # #	# # # # # #	2 010 862 4 35 105	453 778 135 219 275 4 017 15 373	222 123 49 421 80 1 347 4 786	53 463 11 536 15 250 1 156	8 175 3 770 6 98 366		
805 8051 8059	Nursing and personal care facilities Skilled nursing care facilities Nursing and personal care facilities. n.e.c	<u>!!</u>	!!	<u>::</u>	##	91 48 43	129 137 72 865 56 272	65 381 34 856 30 525	15 465 8 025 7 440	8 460 4 791 3 669		
8049, 807, 8, 9	Other health services	#	tt	#	#	343	98 329	41 229	8 309	2 594		
807 8071 8072	Medical and dental laboratories Medical laboratories Dental laboratories	# #	# # # #	# # #	# # # #	118 58 60	55 280 40 276 15 004	22 910 16 180 6 730 18 319	4 338 2 686 1 652	1 246 759 487 1 348		
8049, 808, 9 8049 806 809	Other health services, n.e.c. Offices of health practitioners, n.e.c. Outpatient care facilities Health and allied services, n.e.c.	**	**	π **	**	225 143 37 45	43 049 21 007 8 260 13 782	9 205 3 006 6 108	3 971 1 885 670 1 416	490 229 629		
81	Legal services	Ħ	Ħ	#	#	1 013	303 376	112 386	25 831	5 737		
823, 4, 9	Selected educational services	Ħ	Ħ	#	#	69	44 750	19 3 86	4 689	981		
823 824 8241	Libraries and information centers Correspondence schools and vocational schools Correspondence schools	**	**	**	**	2 15	(D) (D)	(D) (D)	(D) (D)	(D) (D)		
8243 8244 8249 829	Data processing schools Business and secretarial schools Vocational schools, except vocational high schools, n.e.c. Schools and educational services, n.e.c.	**	**	**	**	1 3 11 52	(D) (D) 2 516 39 907	(D) (D) 930 17 756	(D) (D) 210 4 299	(D) (D) 91 826		
891	Engineering, architectural, and surveying services	#	Ħ	#	#	380	281 805	149 178	35 143	5 866		
891 pt. 891 pt. 891 pt.	Architectural services Engineering services Surveying services	**	**	**	**	98 230 52	58 379 217 534 5 892	23 098 123 104 2 976	5 367 29 112 664	965 4 681 220		
893	Accounting, auditing, and bookkeeping services	#	Ħ	#	#	395	111 721	49 484	12 088	2 600		
83, 892, 9	Social and other services	#	Ħ	#	#	204	24 841	10 171	2 283	1 322		
83 835 832, 3, 6, 9 832 833	Social services	**	**	**	**	151 105 46 17 10	17 840 8 960 8 880 1 358 (D)	7 577 4 128 3 449 447 (D)	1 666 928 738 108 (D)	1 199 794 405 50 (D) 301		
836 839	Residential care	**	**	**	**	11 8	5 211 (D)	2 122 (D)	449 (D)	301 (D)		
892, 9 892 899	Other services Noncommercial educational, scientific, and research organizations. Services, n.e.c.	**	**	**	**	53 4 49	7 001 2 533 4 468	2 594 1 057 1 537	617 255 362	123 40 83		

appendix D			All establis	shments		Establishments with payroll					
SIC code	Geographic area and kind of business or operation			Unincor busines opera	ses or					Paid employees	
		Number	Receipts (\$1,000)	Individual proprie- torships (number)	Partner- ships (number)	Number	Receipts (\$1,000)	Annual payroll (\$1,000)	First quarter payroll (\$1,000)	for pay period including March 12 (number)	
	CUMBERLAND, MDW. VA., SMSA										
	Total	#	#	Ħ	Ħ	436	68 417	23 687	5 507	2 075	
70	Hotels, motels, and other lodging places	#	Ħ	Ħ	Ħ	13	6 088	1 614	386	267	
7011 7011 pt. 7011 pt. 702, 3, 4	Hotels, motor hotels, and motels Hotels Motels, motor hotels, and tourist courts Other lodging places	# # #	## ## ##	##	##	11 2 9 2	(D) (D) (D) (D)	(D) (D) (D) (D)	(D) (D) (D)	(D) (D) (D) (D)	
72	Personal services	#	#	Ħ	Ħ	90	8 188	2 320	510	364	
721 7215 721 ex. 7215	Laundry, cleaning, and garment services Coin-operated laundries and dry cleaning Other laundry, cleaning, and garment services	##	##	##	## ##	14 2 12	2 468 (D) (D)	771 (D) (D)	163 (D) (D)	89 (D) (D)	
7211 7216 Other 721	Power laundries, family and commercial* Dry-cleaning plants, except rug cleaning* Laundry and cleaning services, n.e.c.*	••	::	••	**	7 5	469 (D)	164 (D)	34 (D)	31 (D)	
722	Photographic studios, portrait	#	#	#	†† 	5	522	96	20	12	
723, 4 723 724	Beauty and barber shops	#	##	##	# # #	56 56	2 281 2 281 -	940 940 -	204 204	170 170	
725 726 729	Shoe repair, shoe shine, and hat-cleaning shops Funeral service and crematories Miscellaneous personal services	#	#	###	#	1 11 3	(D) 2 647 (D)	(D) 435 (D)	(D) 86 (D)	(D) 56 (D)	
73	Business services	#	#	Ħ	Ħ	27	4 315	1 379	317	160	
731 734 737 7392 7394 Other 73	Advertising	# # # # #	# # # # #	#######################################	# # # # #	5 4 2 2 14	488 644 (D) (D) 2 786	186 242 (D) (D) 889	36 66 (D) (D) 202	28 26 (D) (D) 98	
7 5	Automotive repair, services, and garages	#	Ħ	Ħ	Ħ	41	4 632	1 170	273	114	
751 752 753 7538 7531 7534, 5, 9 754	Automotive rental and leasing, without drivers Automobile parking Automotive repair shops. General automotive repair shops Top and body repair shops Other automotive repair shops Automotive services, except repair	# # # # #	## ## ## ## ##	# # # # # # # # # # # # # # # # # # #	# # # # # #	2 1 35 12 9 14 3	(D) (D) 4 172 1 895 1 107 1 170 (D)	(D) (D) 1 068 480 330 258 (D)	(D) (D) 252 112 68 72 (D)	(D) (D) 98 40 25 33 (D)	
76	Miscellaneous repair services	Ħ	Ħ	Ħ	Ħ	13	2 045	579	149	47	
762 7622 7623, 9 764 763, 9	Electrical and electronic repair shops Radio and TV repair shops Other electrical and electronic repair shops Reupholstery and furniture repair Other repair shops and related services	# # # #	# # # #	# # # #	##	7 3 4 2 4	1 031 (D) (D) (D) (D)	355 (D) (D) (D) (D)	94 (D) (D) (D) (D)	28 (D) (D) (D) (D)	
78, 79	Amusement and recreation services, including motion pictures	#	Ħ	Ħ	· #	29	4 079	922	218	160	
781, 2 783 792 793 79 ex. 792, 3	Motion picture production, distribution, and services Motion picture theaters Producers, orchestras, and entertainers Bowling alleys and billiards and pool establishments Commercial sports and other amusement and recreation services _	# # # #	##	#######################################	#######################################	1 5 1 4 18	(D) (D) (D) (D) 1 519	(D) (D) (D) (D) 321	(D) (D) (D) (D) 70	(D) (D) (D) (D) 51	
80, ex. 806	Health services, except hospitals	#	Ħ	Ħ	Ħ	168	31 178	13 411	3 159	761	
801 802 803 8041 8042 805 8049, 807,	Offices of physicians Offices of dentists Offices of osteopathic physicians Offices of chiropractors Offices of optometrists Nursing and personal care facilities Other health services	# # # # # # # # # # # # # # # # # # # #	# # # # # #	#######################################	# # # # # # # # # # # # # # # # # # # #	103 36 8 10 3	20 317 4 884 566 1 412 3 445 554	9 879 1 443 - 136 314 1 493 146	2 330 331 - 34 79 359 26	365 127 20 28 208 13	
8, 9	Legal services	#	#	#	#	27	2 903	865	182	72	
82 3, 4 , 9	Selected educational services	#	Ħ	Ħ	Ħ	-	-		-		
891	Engineering, architectural, and surveying services	#	#	#	#	7	597	362	50	27	
893 83, 892, 9	Accounting, auditing, and bookkeeping services Social and other services	#	#	#	#	16	1 710 682	762 303	196 67	62 41	
83 892, 9	Social services	::	**	••	::	5	682	303	67	41	
, _							3				

appendix D										
			All establis	shments			Establ	ishments with	payroll	
SIC code	Geographic area and kind of business or operation			Unincor busines opera	ses or					Paid employees
		Number	Receipts (\$1,000)	Individual proprie- torships (number)	Partner- ships (number)	Number	Receipts (\$1,000)	Annual payroll (\$1,000)	First quarter payroll (\$1,000)	for pay period including March 12 (number)
	HAGERSTOWN SMSA									•
	Total	#	Ħ	Ħ	Ħ	485	99 838	38 674	9 090	3 195
70	Hotels, motels, and other lodging places	#	#	#	11	17	11 638	3 052	693	459
7011	Hotels, motor hotels, and motels	++	++		11	14	11 273	2 995	685	455
7011 pt. 7011 pt. 702, 3 , 4	Hotels Motels, motor hotels, and tourist courts Other lodging places	#	†† †† ††	## ## ##	#	12 12 3	(D) (D) 365	(D) (D) 57	(D) (D) 8	(D) (D) 4
72	Personal services	#	Ħ	Ħ	Ħ	98	8 895	2 533	611	419
721 7215 721 ex. 7215	Laundry, cleaning, and garment services	†† †† ††	†† ††	#	##	29 13 16	(D) (D) 2 277	(D) (D) 677	(D) (D) 170	(D) (D) 132
7211 7216 Other 721	Power laundries, family and commercial* Dry-cleaning plants, except rug cleaning* Laundry and cleaning services, n.e.c.*	**	**	**	**	2 6 8	(D) 599 (D)	(D) 205 (D)	(D) 46 (D)	(D) 38 (D)
722	Photographic studios, portrait	††	††	tt '	tt	4	(D)	(D)	(D)	(D)
723, 4 723 724	Beauty and barber shops Beauty shops Barber shops	†† †† ††	## ##	##	##	47 47 -	(D) (D)	(D) (D)	(D) (D)	(D) (D)
725 726 729	Shoe repair, shoe shine, and hat-cleaning shops	## ##	†† †† ††	#	##	1 8 9	(D) (D) 983	(D) (D) 197	(D) 60	(D) (D) 56
73	Business services	#	#	Ħ	Ħ	48	10 47 9	3 580	817	346
731 734 737 7392 7394 Other 73	Advertising	## ## ## ## ##	†† †† †† ††	## ## ## ## ##	†† †† †† †† ††	4 7 3 6 7 21	(D) 2 400 (D) 382 (D) 3 856	(D) 787 (D) 158 (D) 1 502	(D) 193 (D) 28 (D) 323	(D) 84 (D) 11 (D) 178
75	Automotive repair, services, and garages	''	#	''	#	50	7 636	1 990	432	188
751 752 753 7538 7531 7534, 5, 9	Automotive rental and leasing, without drivers Automobile parking Automotive repair shops General automotive repair shops Top and body repair shops Other automotive repair shops	## ## ## ## ##	†† †† †† †† ††	†† †† †† ††	†† †† †† †† ††	5 3 38 17 11 10	(D) (D) 5 890 1 583 1 303 3 004	(D) (D) 1 771 400 358 1 013	(D) (D) 383 91 88 204	(D) (D) 147 49 41 57
754 7 6	Automotive services, except repair	# #	#	†† † †	†† † †	20	790 1 432	85 380	21 85	21
762 7622 762 3 , 9 764 76 3 , 9	Electrical and electronic repair shops Radio and TV repair shops Other electrical and electronic repair shops Reupholstery and furniture repair Other repair shops and related services	†† †† †† ††	†† †† †† ††	## ## ## ##	†† †† †† ††	7 4 3 4 9	601 370 231 305 526	142 94 48 74 164	29 20 9 18 38	13 9 4 10
78, 7 9	Amusement and recreation services, including motion pictures	#	Ħ	Ħ	Ħ	29	5 497	1 110	250	163
781, 2 783 792 793 79 ex. 792, 3	Motion picture production, distribution, and services	†† † †† †† ††	†† †† †† ††	†† †† †† ††	†† †† †† ††	5 1 5 18	(D) (D) (D) 1 916	(D) (D) (D) 506	(D) (D) (D) 92	(D) (D) (D) 59
80, ex. 806	Health services, except hospitals	#	Ħ	Ħ	Ħ	143	3 9 665	19 678	4 753	1 169
801 802 803 8041 8042 805 8049, 807, 8, 9	Offices of physicians	## ## ## ## ##	†† †† †† †† ††	†† †† †† †† ††	†† †† †† †† †† ††	81 36 2 2 3 4 15	23 633 5 522 (D) (D) (D) 6 392 2 334	12 618 2 643 (D) (D) (D) 3 204 867	3 092 666 (D) (D) (D) 718 206	407 169 (D) (D) (D) 467 100
81	Legal services	#	#	Ħ	Ħ	36	5 088	2 135	482	140
823, 4, 9	Selected educational services	#	#	Ħ	Ħ	3	(D)	(D)	(D)	(D)
891	Engineering, architectural, and surveying services	#	Ħ	Ħ	Ħ	16	4 932	2 469	58 2	133
893	Accounting, auditing, and bookkeeping services	#	Ħ	Ħ	Ħ	20	3 754	1 315	282	94
83, 8 9 2, 9	Social and other services	#	#	Ħ	Ħ	5	(D)	(D)	(D)	(D)
83 892, 9	Social servicesOther services	**	**	**	**	4 1	214 (D)	106 (D)	24 (D)	17 (D)

appendix D	Ĭ	T					=			
			All establi			Establishments with payroll				
SIC code	Geographic area and kind of business or operation			Unincor busines opera	ses or					Paid employees for pay
		Number	Receipts (\$1,000)	Individual proprie- torships (number)	Partner- ships (number)	Number	Receipts (\$1,000)	Annual payroll (\$1,000)	First quarter payroll (\$1,000)	period including March 12 (number)
	WASHINGTON, D.CMDVA., SMSA									
	Total	H #	#	Ħ	Ħ	22 389	12 738 797	5 067 757	1 207 418	287 627
70	Hotels, motels, and other lodging places	 H	#	#	#	323	704 741	209 118	48 270	21 754
7011	Hotels, motor hotels, and motels	tt	++	11	++	284	700 533	207 931	48 040	21 635
7011 pt. 7011 pt. 7011 pt.	Hotels. Hotels, 25 guestrooms or more Hotels, less than 25 guestrooms	#	#	#	#	125 117 8	548 674 547 901 773	169 401 169 248 153	39 474 39 440 34	16 860 16 829 31
7011 pt. 7011 pt.	Motels, motor hotels, and tourist courts Motels, tourist courts	#	#	#	#	159 125	151 859 101 670	38 530 25 601	8 566 5 657	4 775 3 208
7011 pt. 702, 3, 4	Motor hotels Other lodging places	11	#	11	#	34 39	50 189 4 208	12 929 1 187	2 909	1 567
703 7032	Trailering parks and camps Sporting and recreational camps	#	#	#	#	16 8	1 840 1 474	505 447	67 52	34 24
7033 702, 4 702	Trailering parks and camp sites for transients Rooming, boarding, and membership lodging Rooming and boarding houses	#	#	# # # # # # # # # # # # # # # # # # # #	# #	8 23 23	366 2 368 2 368	58 682 682	15 163 163	10 85 85
704	Organization hotels and lodging houses, on membership basis	#	#	#	#	-			-	-
72	Personal services	Ħ	#	Ħ	Ħ	2 277	426 337	164 039	38 947	18 888
721 7215	Laundry, cleaning, and garment services Coin-operated laundries and dry cleaning	#	#	##	#	684 106	178 938 26 645	61 377 5 069	14 717 1 216	6 351 494
7215 pt. 7215 pt. 721 ex.	Coin-operated laundries and dry-cleaning stores	#	::	#	:: ##	99 7 578	8 595 18 050 152 293	1 934 3 135 56 308	449 767 13 501	309 185 5 857
7215 7211	Power laundries, family and commercial*	**	**	**	**	27	13 674	6 339	1 571	702
7216 Other 721 7212	Dry-cleaning plants, except rug cleaning*		**	**	••	373 178	73 386 65 233	28 618 21 351	6 671 5 259	3 201 1 954
7213 7217	cleanersLinen supply*	**	**	**	**	74 13	7 469 19 873 16 156	2 261 5 791 5 774	474 1 374 1 562	256 567 423
7218 7214, 9	Carpet and upholstery cleaning	**	**	::	**	54 7 30	18 138 3 597	6 081 1 444	1 520 329	577 131
7214 7219	Diaper service*	**	::	**	**	3 2 7	(D) (D)	(D) (D)	(D) (D)	(D) (D)
722	Photographic studios, portrait	††	#	#	Ħ	77	25 064	5 842	1 448	889
723, 4 723 724	Beauty and barber shops Beauty shops Barber shops	# # #	# #	# #	# # #	1 134 1 031 103	125 884 119 484 6 400	65 820 62 477 3 343	14 711 13 978 733	7 792 7 438 354
725 726	Shoe repair, shoe shine, and hat-cleaning shopsFuneral service and crematories	#	#	#	#	46 75	4 744 39 980	1 702 11 200	404 2 857	177 795
729 729 pt. 729 pt.	Miscellaneous personal services Reducing salons and health clubs, except resorts Tax preparation services	#	#	#	#	261 60 47	51 727 17 109 11 689	18 098 5 829 5 041	4 810 1 336 1 767	2 884 808 1 118
729 pt.	Other personal services, n.e.c.		**	**	**	154	22 929	7 228	1 707	958
73	Business services	#	Ħ	Ħ	Ħ	5 792	5 182 025	2 110 013	494 994	122 426
731 7311 7312	Advertising	##	##	#	!!	185 147 9	92 047 62 829 5 034	39 617 29 914 1 098	9 156 6 799 249	1 666 1 243 63
7313 7319	Radio, TV, publishers' advertising representativesAdvertising, n.e.c	**	::	**	**	14 15	17 832 6 352	6 887 1 718	1 655 453	277 83
734 7341	Services to dwellings and other buildingsWindow cleaning	11	#	!!	! !	585 9	194 519 780	115 138 426	26 447 79	19 501 56
7342 7349	Disinfecting and exterminating services	::	**	**	**	70 506	24 510 169 229	10 066 104 646	2 348 24 020	664 18 781
737 7372	Computer and data processing services Computer programming and other software services	!!	#	!!	!!	837 439	2 229 843 1 215 623	840 827 509 748	194 283 118 450	33 268 19 345
7374 7374 pt. 7374 pt.	Data processing services except facilities management		**	**	**	222 197	765 243 685 533	252 166 212 873	59 151 49 953	11 203 8 800
7379	Computer facilities management		**	**	**	25 176	79 710 248 977	39 293 78 913	9 198 16 682	2 403 2 720
7392 7392 pt. 7392 pt.	Management, consulting, and public relations services Management and administrative services	# 1	ii.	#	#	2 126 239	1 354 209 208 904	592 726 91 820	142 496 22 335	25 712 4 607
7392 pt. 7392 pt.	Public relations services Management consulting services Economic and sociological research	**	**	**	**	218 985 291	61 324 738 867 166 419	25 506 329 908 73 237	6 303 78 079 17 591	1 155 13 809 3 165
7392 pt. 7394	Consulting services, n.e.c.			**		393	178 695	72 255	18 188	2 976
7394 pt. 7394 pt.	Equipment rental and leasing services Equipment rental Equipment leasing, except finance leasing	#	#	#	#	245 148 39	162 958 91 391 33 894	38 557 20 688 6 355	8 788 4 850 1 547	2 514 1 458 427
7394 pt. 7394 pt.	Leasing and rental of heavy construction equipment without operatorsRental of heavy construction equipment with operators	::	::	**	**	17 41	10 636 27 037	2 101 9 413	412 1 979	104 525
								_	-	

			All establis	shments		Establishments with payroll						
SIC code	Geographic area and kind of business or operation			Unincor busines opera	ses or					Paid employees for pay		
		Number	Receipts (\$1,000)	Individual proprie- torships (number)	Partner- ships (number)	Number	Receipts (\$1,000)	Annual payroll (\$1,000)	First quarter payroll (\$1,000)	period including March 12 (number)		
	WASHINGTON, D.CMDVA., SMSA—Con.											
73	Business services—Con.											
Other 73 732	Other business services	!!	!!	<u>#</u>	! !	1 814 59	1 148 449 27 320	483 148 12 475	113 824 2 827	39 765 959		
732 pt. 732 pt.	Adjustment and collection agencies Mercantile reporting agencies Consumer credit reporting agencies	::	**	**	**	47 3	18 017 (D) (D)	8 595 (D)	1 883 (D) (D)	652 (D)		
732 pt.		**	••	**	**	9		(D)				
7331	Direct mail advertising services	**			**	81	61 660	23 472	5 765	1 775		
7332 7333	Blueprinting and photocopying services Commercial photography, art, and graphics	**	**	**	**	263	17 429 81 280	6 348	1 465 7 452	463 1 727		
7333 pt. 7333 pt.	Commercial photographyCommercial art	**	**	**	**	57 45	14 577 9 443	5 092 3 155	1 184 646	311 179		
7333 pt.	Graphic arts and related design and commercial photography, n.e.c	**	**	**	**	161	57 260	22 160	5 622	1 237		
7339 736	Stenographic services; and reproduction services, n.e.c Personnel supply services		**	**	**	129 351	39 676 169 122	17 394 106 859	4 367 26 817	1 107 13 289		
7361 7362	Employment agenciesHelp supply services	**	**	**	**	202 138	43 242 91 549	23 390 64 649	6 134 16 094	1 793 10 647		
7362 pt. 7362 pt. 7369	Office help supply services Help supply, except office workers Facilities management services	**	**	**	**	93 45 11	61 167 30 382 34 331	43 443 21 206 18 820	10 649 5 445 4 589	7 513 3 134 849		
7391	Research and development laboratories	**	**	**		127	301 500	108 560	24 441	5 414		
7397 7393	Testing laboratories and facilities Detective agencies and protective services	**	**	::	**	20 154	14 935 117 111	7 057 69 452	1 740 16 017	424 7 153		
7393 pt. 7393 pt.	Detective agencies and guard services Armored car services Burglar and fire alarm systems	**	**	**	**	120 7 27	79 416 9 454 28 241	55 620 4 209 9 623	12 689 1 006 2 322	6 348 269 536		
7393 pt. 7395	,	**	**			43	95 253	20 486	4 655	1 593		
7399 pt. 7399 pt.	Photofinishing laboratories* Sign painting shops Interior designing Telephone answering services	**	**	**	**	14 70	3 830 12 956	1 581 3 534	338 981	97 255		
7399 pt.				**	**	39	12 633 193 744	5 429 70 094	1 344 15 615	578 4 931		
735, 7396, 7399 pt. 735	Other business services, n.e.c News syndicates	**	**	**	**	423 42	32 566	14 327	3 299	537		
7396 7399 pt.	Trading stamp services (sales offices) Water softening services	**	20	**	**	1 9	(D) (D)	(D) (D)	(D) (D)	(D) (D) (D)		
7399 pt. 7399 pt.	Packaging and labeling services Miscellaneous business services, n.e.c.	**	**	**	**	369	(D) 155 370	(D) 54 683	(D) 12 097	4 338		
75	Automotive repair, services, and garages	Ħ	Ħ	Ħ	Ħ	1 459	491 611	120 865	27 707	9 240		
751 7512 pt.	Automotive rental and leasing, without drivers	!!	!!	!!	!!	100 57	150 989 85 246	22 472 13 107	5 193 2 920	1 547 954		
7512 pt. 7513 pt. 7513 pt.	Passenger car leasing, except finance leasing Truck rental, without drivers Truck leasing, except finance leasing		**	::	::	15 15 9	22 457 (D) 26 166	2 074 (D) 3 979	703 (D) 807	168 (D) 197		
7519	Utility trailer and recreational vehicle rental	**	**	**	**	4	(D)	(D)	(D)	(D)		
752 7523 7525	Automobile parking — — — — — — — — — — — — — — — — — — —	<u>!!</u>	<u>::</u>	<u>!!</u>	!!	347 138 209	75 098 21 448 53 650	14 873 4 316 10 557	3 621 1 133 2 488	1 857 604 1 253		
753	Automotive repair shops	++	††	tt	tt	911	244 274	76 688	17 253	4 919		
7538 7538 pt. 7538 pt.	General automotive repair shops	#	#	<u> </u>	<u> </u>	442 431 11	98 978 95 412 3 566	29 916 28 972 944	6 662 6 446 216	2 046 1 987 59		
7531	Diesel repair shops Top and body repair shops	tt	tt	tt	tt	224	72 226	24 613	5 629	1 453		
7534, 5, 9 7534 7535	Other automotive repair shops Tire retreading and repair shops	#	!!	!!	!!	245 6 25	73 070 2 242 7 783	22 159 675 2 393	4 962 162 482	1 420 34 223		
7539 pt. 7539 pt.	Paint shops	**	**	**	**	18 32	3 395 6 922	1 347 2 091	288 491	90 144		
7539 pt. 7539 pt.	Glass replacement and repair	**	**	**	**	44 24	13 771 8 157	3 535 2 600	835 569	228 144		
7539 pt. 7539 pt. 7539 pt.	Exhaust system services (muffler shops) Transmission repair shops Other automotive repair shops, n.e.c.	**	**	**	**	21 65 10	10 109 18 076 2 615	2 438 6 238 842	481 1 460 194	137 352 68		
754	Automotive services, except repair	!!	!!	#	11	101	21 250	6 832	1 640	917		
7542 7549	Car washesOther automotive services	**	**	**	**	56 45	9 435 11 815	3 716 3 116	892 748	654 263		
76	Miscellaneous repair services	Ħ	Ħ	Ħ	Ħ	663	183 644	61 293	14 373	3 946		
762 7622	Electrical and electronic repair shops	# #	#	#	†† ††	244 102	83 535 24 298	28 790 7 399	6 729 1 788	1 670 520		
7623, 9 7623 7629	Other electrical and electronic repair shops	!!	!!	!!	<u> </u>	142 40 102	59 237 22 213 37 024	21 391 8 180 13 211	4 941 1 914 3 027	1 150 381 769		
	The state of the s		††	++	l tt	113	15 100	4 930	1 094	446		

appendix D			All establis	shments		Establishments with payroll						
SIC code	Geographic area and kind of business or operation			Unincor busines opera	sses or					Paid employees		
		Number	Receipts (\$1,000)	Individual proprie- torships (number)	Partner- ships (number)	Number	Receipts (\$1,000)	Annual payroll (\$1,000)	First quarter payroll (\$1,000)	for pay period including March 12 (number)		
	WASHINGTON, D.CMDVA., SMSACon.											
7 6	Miscellaneous repair services—Con.											
763, 9 763 769	Other repair shops and related services	##	#	#	<u>!!</u>	306 23 283	85 009 2 023 82 986	27 573 644 26 929	6 550 147 6 403	1 830 62 1 768		
7692 7694	Welding repairArmature rewinding shops	::	::	**	**	27 9	9 791 2 681	3 759 837	809 222	205 53		
7699 7699 pt. 7699 pt.	Repair shops and related services, n.e.c	**	**	**	**	247 3 13	70 514 264 1 455	22 333 80 355	5 372 16 68	1 510 6 30		
7699 pt. 7699 pt.	Sewer and septic tank cleaning services	::	**	**	::	18 213	5 535 63 260	1 829 20 069	442 4 846	132 1 342		
78, 79	Amusement and recreation services, including motion pictures	Ħ	#	Ħ	Ħ	859	468 954	113 534	27 005	12 163		
781, 2 7813 7814	Motion picture production, distribution, and services Motion picture production, except for TV Motion picture, tape production for TV Services allied to motion picture production	#	#	#	#	137 54 22	110 982 16 574 6 410	18 321 5 431 3 253	4 624 1 292 830	1 564 261 139		
7819 7823	Services allied to motion picture production	••	**	**	::	33 20	20 099 65 965	6 484 2 343	1 723 583	956 156		
7824 7829	Motion picture film exchanges	**	**	**	**	4 4	1 043 891	442 368	106 90	22 30		
783 7832 7833	Motion picture theaters	#	#	#	#	117 106 11	62 216 60 355 1 861	9 393 8 940 453	2 291 2 226 65	1 772 1 714 58		
792 7922	Producers, orchestras, and entertainers	##	Ħ	tt	#	76	47 790	10 226	2 362	1 017		
7922 pt. 7922 pt.	Producers of live theatrical productions	**	:::	**	**	41 12 6	43 203 35 243 1 338	8 294 6 568 433	1 936 1 592 88	747 589 61		
7922 pt.	Producers of radio and TV shows, except tape Artists' and entertainers' managers or agents, concert bureaus, booking agents					11	3 627	868	166	58		
7922 pt. 7929	bureaus, booking agents Other theatrical services Bands, orchestras, actors, and other entertainers, and entertainment groups		••	••		12 35	2 995 4 587	425 1 932	90 426	39 270		
7929 pt. 7929 pt.	entertainment groups Dance groups and artists Symphony orchestras, opera companies, and chamber music		**	••		2	(D)	(D)	(D)	(D)		
7929 pt.	organizationsOther music and entertainment presentations		:::	**		4 29	(D) 4 159	(D) 1 771	(D) 400	(D) 208		
793 7932 7933	Bowling alleys and billiards and pool establishments Billiard and pool establishments Bowling alleys	##	# #	## ##	# #	67 16 51	27 092 1 173 25 919	7 514 298 7 216	2 001 81 1 920	1 289 59 1 230		
79 ex. 792,	Commercial sports and other amusement and recreation services	##	##	Ħ	#	462	220 874	68 080	15 727	6 521		
794 7941 7941 pt.	Commercial sports	#	# #	#	#	33 8 1	70 854 (D) (D)	26 974 (D) (D)	7 736 (D) (D)	1 859 (D)		
7941 pt. 7941 pt.	Cther professional enorts clubs	**	**	**	**	2 2	(D) (D)	(D) (D)	(D) (D)	(D) (D) (D) (D) (D) 49		
7941 pt. 7948 7948 pt.	Managers and promoters	#	:: !!	:: !!	#	3 25 5	(D) (D) 1 613	(D) (D) 300	(D) (D) 59	(D) (D) 49		
7948 pt. 7948 pt.	Managers and promoters Racing, including track operation Auto race track operation Horse race track operation Dog race track operation	••	**	**	**	3	33 392	8 245	2 296	1 013		
7948 pt. 79 ex. 792,	Racing stables and racing, n.e.c Other amusement and recreation services	#	##	11	11	17 429	(D) 150 020	(D) 41 106	(D) 7 991	(D) 4 662		
3, 4 791	Dance halls, studios, and schools	**		**	**	64	4 357	1 561	379	348		
791 pt. 791 pt.	Public dance halls or ballrooms Dance schools, including children's and professionals'	**	**	**	**	63	(8)	(0)	(D) (D)	(D) (D)		
7992 7993 7996	Public golf courses Coin-operated amusement device operators	**	**	**	**	10 83	(D) 16 116	(D) 2 881	(D) 582 (D)	(D) 298		
7997	Amusement parks Membership sports and recreation clubs	**	**	**	••	93	39 660	(D) 13 265	2 466	(D) 1 427		
7999 7999 pt. 7999 pt.	Amusement and recreation services, n.e.c. Concession operators of amusement devices, rides Carnivals, circuses, and fairs	**	**	**	**	178 7 2	82 763 677 (D)	19 850 195 (D)	4 298 35 (D)	2 474 31		
7999 pt. 7999 pt.	Fairs	::	**	**	::	1	(D) (D)	(D) (D)	(D) (D) (D)	(D) (D) (D)		
7999 pt. 7999 pt.	Other commercial recreation and amusements————————————————————————————————————	**	**	**	••	169	(D) (D)	(D) (D)				
7999 pt. 7999 pt. 7999 pt.	zoological gardens	**	**	**	**	12 3 153	2 779 (D) (D)	980 (D) (D)	(D) 280 (D) (D)	(D) 255 (D) (D)		
80, ex. 806	Health services, except hospitals	Ħ	Ħ	#	Ħ	5 642	1 491 792	672 442	167 360	32 257		
801 802 803	Offices of physicians Offices of dentists Offices of osteopathic physicians	#	#	# #	#	3 272 1 573	882 634 268 859	425 483 103 964 480	108 216 24 845	14 105 6 562		
8041 8042	Offices of optometrists	## ## ## ##	## ## ##	# # # #	#	8 41 148	1 148 4 468 25 777	1 534 7 753	116 367 1 778	37 106 555		
805 8051 8059	Nursing and personal care facilities Skilled nursing care facilities Nursing and personal care facilities, n.e.c	#	##	##	##	54 38 16	116 355 91 101 25 254	53 539 43 021 10 518	12 556 10 128 2 428	6 007 4 723 1 284		

арренціх Б			All establis	shments		Establishments with payroll						
SIC code	Geographic area and kind of business or operation			Unincor busines opera	ses or					Paid employees		
		Number	Receipts (\$1,000)	Individual proprie- torships (number)	Partner- ships (number)	Number	Receipts (\$1,000)	Annual payroll (\$1,000)	First quarter payroll (\$1,000)	for pay period including March 12 (number)		
	WASHINGTON, D.CMDVA., SMSA-Con.											
80, ex. 8 0 6	Health services, except hospitals—Con.											
8049, 807, 8, 9	Other health services	tt i	†† °	tt	††	546	192 551	79 689	19 482	4 885		
807 8071 8072	Medical and dental laboratories Medical laboratories Dental laboratories	†† ††	# # #	†† †	##	166 65 101	80 196 62 279 17 917	32 940 24 962 7 978	7 598 5 763 1 835	1 901 1 371 530		
8049, 808, 9	Other health services, n.e.c.		11	##	#	380	112 355	46 749	11 884	2 984		
8049 808 809	Offices of health practitioners, n.e.c. Outpatient care facilities Health and allied services, n.e.c.	**	**	**	**	258 62 60	39 048 55 941 17 366	16 502 21 900 8 347	3 867 6 069 1 948	855 1 041 1 088		
81	Legal services	Ħ	Ħ	Ħ	Ħ	2 823	1 876 806	695 270	168 726	25 473		
82 3, 4 , 9	Selected educational services	Ħ	Ħ	Ħ	Ħ	159	90 817	2 6 83 0	6 477	2 060		
823 824 8241	Libraries and information centersCorrespondence schools and vocational schools	**	**	**	**	48 3	660 63 535	437 15 543	3 901	1 065 1 005		
8243 8244	Correspondence schools Data processing schools Business and secretarial schools.	**	**	**	**	13	(D) (D) (D)	(D) (D) (D)	(D) (D) (D)	(D) (D) (D)		
8249 829	Vocational schools, except vocational high schools, n.e.c Schools and educational services, n.e.c	**	**	**	**	30 107	11 509 26 622	3 910 10 850	1 036 2 462	315 973		
891	Engineering, architectural, and surveying services	Ħ	Ħ	Ħ	Ħ	1 072	1 444 867	727 35 6	173 420	29 217		
891 pt. 891 pt. 891 pt.	Architectural services Engineering services Surveying services	**	**	**	**	275 733 64	185 819 1 242 402 16 646	76 254 642 052 9 050	18 391 152 886 2 143	3 350 25 407 460		
893	Accounting, auditing, and bookkeeping services	Ħ	Ħ	Ħ	Ħ	706	233 821	106 806	25 411	5 191		
8 3, 8 9 2 , 9	Social and other services	Ħ	Ħ	Ħ	Ħ	614	143 382	60 191	14 728	5 012		
83 835	Social servicesChild day care services	**	**	**	**	391 262	88 797 28 215 60 582	35 358 13 379	8 247 3 239 5 008	3 892 2 234		
832, 3, 6, 9 832 833	Other social services	**	**	**	**	129 47 19	5 350 9 738	21 979 2 535 4 009	5 008 555 941	1 658 205 337		
836 839	Residential careSocial services, n.e.c	**	**	**	**	29 34	13 582 31 912	4 927 10 508	1 076 2 436	598 518		
892, 9 892	Other servicesNoncommercial educational, scientific, and research	**	**	**	**	223	54 585	24 833	6 481	1 120		
899	organizationsServices, n.e.c	**	**	**	**	32 191	25 117 29 468	11 853 12 980	3 016 3 465	478 642		
	WILMINGTON, DELN.JMD., SMSA											
	Total	#	Ħ	Ħ	Ħ	2 686	746 126	293 609	70 348	23 803		
70	Hotels, motels, and other lodging places		Ħ	Ħ	Ħ	60	46 607	13 572	3 204	1 708		
7011 7011 pt.	Hotels, motor hotels, and motels Hotels	# ##	#	#	# ##	49 9	45 184 26 717	13 262 8 988	3 156 2 104	1 676 1 038		
7011 pt. 7011 pt. 7011 pt.	Hotels, 25 guestrooms or more Hotels, less than 25 guestrooms Motels, motor hotels, and tourist courts	##	** !!	<u>††</u>	** ††	7 2 40	(D) (D) 18 467	(D) (D) 4 274	(D) (D) 1 052	(D) (D) 638 (D) (D)		
7011 pt. 7011 pt.	Motels, tourist courts	**	**	**	**	39 1	(D) (D)	(D) (D)	(D) (D)	(D) (D)		
702, 3, 4 703 702, 4	Other lodging places	†† †† ††	## ##	†† †† ††	†† †	11 6 5	1 423 1 110 313	310 216 94	48 27 21	32 11 21		
72	Personal services	#	#	#	#	380	41 372	14 907	3 430	2 165		
721 7215	Laundry, cleaning, and garment services Coin-operated laundries and dry cleaning	##	†† ††	†† ††	†† ††	80 14	12 980 1 548	4 940 475	1 111 104	573 59		
721 ex. 7215	Other laundry, cleaning, and garment services	#	 	††	ii	66	11 432	4 465	1 007	514		
7211 7216 Other 721	Power laundries, family and commercial*		**	**	2+	3 42 21	5 802 (D)	(D) 2 320 (D)	(D) 529 (D)	(D) 319 (D)		
7212	Garment pressing and agents for laundries and dry cleaners	**	**	**	**	3	322	93	17	9		
7213 7217 7218	Linen supply* Carpet and upholstery cleaning Industrial launderers*	**	**	**	**	2 13 1	(D) 1 258 (D)	(D) 572 (D) (D)	(D) 137 (D)	(D) 61 (D) (D)		
7214, 9 722	Other laundry, garment services, including diaper* Photographic studios, portrait	11	**	**	**	12	· (D)	(D) 251	(D) 62	(D) 70		
723, 4	Beauty and barber shops	tt	tt	tt		206	12 496	5 935	1 344	779		
723 724	Beauty shops	#	##	#	##	189 17	11 805 691	5 638 297	1 272 72	729 50		
725 726 729	Shoe repair, shoe shine, and hat-cleaning shopsFuneral service and crematories Miscellaneous personal services	#	##	#	†† ††	6 34 42	479 7 425 6 734	146 1 809 1 826	35 372 506	15 130 598		

Table 4a. Summary Statistics for Firms Subject to Federal Income Tax for Standard Metropolitan Statistical Areas: 1982—Con.

appendix D		All establishments					Establ	ishments with	payroll	
SIC code	Geographic area and kind of business or operation			Unincor busines opera						Paid employees
		Number	Receipts (\$1,000)	Individual proprie- torships (number)	Partner- ships (number)	Number	Receipts (\$1,000)	Annual payroli (\$1,000)	First quarter payroll (\$1,000)	for pay period including March 12 (number)
	WILMINGTON, DELN.JMD., SMSA—Con.									
73	Business services	#	Ħ	#	Ħ	474	156 157	72 770	18 415	8 265
731 7311 7312 7313 7319	Advertising Advertising agencies Outdoor advertising services Radio, TV, publishers' advertising representatives Advertising, n.e.c.	# #	## **	##	## **	21 17 2 1 1	8 688 (D) (D) (D) (D)	3 045 (D) (D) (D) (D)	642 (D) (D) (D) (D)	144 (D) (D) (D) (D)
734 7341 7342 7349	Services to dwellings and other buildings Window cleaning Disinfecting and exterminating services Cleaning and maintenance services, n.e.c.	# #	<u>i</u> †	## ##	<u>#</u>	83 3 16 64	(D) (D) 4 109 16 022	(D) (D) 1 781 10 144	(D) (D) 386 2 403	(D) (D) 114 2 294
737 7372 7374 7379	Computer and data processing services	##	##	## ##	# ::	47 18 17 12	16 315 (D) 8 873 (D)	5 635 (D) 2 998 (D)	1 250 (D) 642 (D)	359 (D) 233 (D)
7392 7394	Management, consulting, and public relations services Equipment rental and leasing services	#	#	#	#	102 30	22 488 10 620	9 462 2 636	2 435 540	628 155
Other 73 732 7331 7332 7333 7339	Other business services Credit reporting, collection agencies Direct mail advertising services Blueprinting and photocopying services Commercial photography, art, and graphics Stenographic services; and reproduction services, n.e.c.	##	::	##	##	191 11 8 2 27 7	(D) 2 822 1 351 (D) 9 949 319	(D) 956 280 (D) 3 185 107	(D) 227 67 (D) 818 23	(D) 103 28 (D) 169 19
736 7361 7362 7369	Personnel supply services Employment agencies Help supply services Facilities management services	**	**	**	**	47 21 26	19 829 3 335 16 494	13 579 1 613 11 966	4 106 482 3 624	2 045 152 1 893
7391 7397 7393 7395 7399 pt. 7399 pt. 7399 pt. 735, 7396, 7399 pt.	Research and development laboratories Testing laboratories and facilities Detective agencies and protective services Photofinishing laboratories* Sign painting shops Interior designing Telephone answering services Other business services, n.e.c.	••		**	**	3 6 23 4 3 7 6 37	(D) 3 333 17 353 3 758 (D) 1 280 1 769 13 662	(D) 1 739 10 112 859 (D) 674 836 6 438	(D) 389 2 505 206 (D) 166 204 1 775	(D) 79 1 442 63 (D) 37 98 383
75	Automotive repair, services, and garages	Ħ	Ħ	#	Ħ	253	76 404	15 481	3 509	1 298
751	Automotive rental and leasing, without drivers	##	tt	tt	††	20	33 381	3 777	905	304
752 7523 7525	Automobile parking		#	##	##	17 14 3	1 761 (D) (D)	376 (D) (D)	97 (D) (D)	52 (D) (D)
753 7538 7538 pt. 7538 pt. 7531	Automotive repair shops	## ## ** ##	## ## ##	## ## ##	## ## ##	202 95 91 4 56	38 793 13 856 13 222 634 11 391	10 282 3 371 3 224 147 3 101	2 270 693 657 36 710	803 274 265 9 256
7534, 5, 9 7534 7535 7539 pt. 7539 pt. 7539 pt. 7539 pt. 7539 pt. 7539 pt. 7539 pt.	Other automotive repair shops Tire retreading and repair shops Paint shops Auto electrical and fuel system services Radiator repair Glass replacement and repair Brake, front end, and wheel alignment Exhaust system services (muffler shops) Transmission repair shops Other automotive repair shops, n.e.c.	##	## ** ** ** **	##	::	51 6 8 1 2 7 7 7 10	13 546 3 304 3 361 (D) (D) (D) 1 257 1 673 1 564 (D)	3 810 795 1 131 (D) (D) (D) 349 405 496 (D)	867 207 245 (D) (D) (D) 79 102	273 66 77 (D) (D) (D) 27 24 31 (D)
754 7542 7549	Automotive services, except repair Car washes Other automotive services	##	#	<u>#</u>	<u>!!</u>	14 9 5	2 469 1 422 1 047	1 046 641 405	237 154 83	139 111 28
76	Miscellaneous repair services	#	Ħ	Ħ	#	103	40 192	10 393	2 309	6 2 0
762 7622 7623, 9 7623 7629	Electrical and electronic repair shops	# # # # # # # # # # # # # # # # # # # #	## ## ##	##	# # # ••	26 11 15 4 11	7 459 3 334 4 125 (D) (D)	2 357 942 1 415 (D) (D)	525 197 328 (D) (D)	171 68 103 (D) (D)
764	Reupholstery and furniture repair	tt	tt	tt	#	18	1 261	304	68	41
763, 9 763 769 7692 7694 7699	Other repair shops and related services Watch, clock, and jewelry repair Miscellaneous repair and related services Welding repair Armature rewinding shops Repair shops and related services, n.e.c.	## ** ** **	## ** **	## ** ** **	!! ::	59 3 56 8 3 45	31 472 (D) (D) (D) (D) (D) 18 731	7 732 (D) (D) (D) (D) 5 547	1 716 (D) (D) (D) (D) 1 178	408 (D) (D) (D) (D) 291

Table 4a. Summary Statistics for Firms Subject to Federal Income Tax for Standard Metropolitan Statistical Areas: 1982—Con.

appendix D			All establis	hments			Establ	ishments with	payroll	
SIC code	Geographic area and kind of business or operation			Unincor busines opera	ses or					Paid employees for pay
		Number	Receipts (\$1,000)	Individual proprie- torships (number)	Partner- ships (number)	Number	Receipts (\$1,000)	Annual payroll (\$1,000)	First quarter payroll (\$1,000)	period including March 12 (number)
	WILMINGTON, DELN.JMD., SMSA-Con.									
78, 79	Amusement and recreation services, including motion pictures	#	Ħ	Ħ	Ħ	123	45 02 9	10 738	1 849	1 097
781, 2	Motion picture production, distribution, and services	##	##	† †	Ħ	5	501	173	34	15
783 7832 7833	Motion picture theaters	#	##	<u>;;</u>	::	15 13 2	4 385 (D) (D)	759 (D) (D)	168 (D) (D)	172 (D) (D)
792 7922	Producers, orchestras, and entertainers Theatrical producers (except motion picture) and miscellaneous	##	tt	tt	tt	5	(D)	(D)	(D)	(D)
7929	theatrical services	••		••	••	3 2	(D) (D)	(D) (D)	(D) (D)	(D) (D)
793 7932 7933	Bowling alleys and billiards and pool establishments Billiard and pool establishments Bowling alleys	# # #	#	# # #	# # #	11 1 10	5 659 (D) (D)	1 513 (D) (D)	408 (D) (D)	285 (D) (D)
79 ex. 792,	Commercial sports and other amusement and recreation services _	##	tt	tt	tt	87	(D)	(D)	(D)	(D)
794 7941 7948	Commercial sports clubs, managers, promoters	#	#	#	# # #	6	(D)	(D)	(D)	(D)
7946 79 ex. 792,	Racing, including track operation Other amusement and recreation services	#	#	##	##	81	(D) (D)	(D) (D)	(D)	(D) (D)
3, 4 791 7992	Dance halls, studios, and schools	::	**	**	**	7 3	(D) (D)	(D) (D)	(D) (D)	(D) (D)
7993 7996	Public golf courses Coin-operated amusement device operators Amusement parks Membership sports and recreation clubs	**	**	**	**	7	3 508	650	256	61
7997 7999	Amusement and recreation services, n.e.c.		**	**	••	26 38	4 960 4 534	1 498	302 267	192
7999 pt. 7999 pt. 7999 pt.	Concession operators of amusement devices, rides Carnivals, circuses, and fairs Other commercial recreation and amusements	**	**	**	**	36	(D) (D)	(D) (D)	(D) (D)	(D) (D)
8 0, ex. 8 0 6	Health services, except hospitals	#	Ħ	Ħ	Ħ	801	201 270	93 882	22 576	4 871
801 802 803 8041 8042	Offices of physicians Offices of dentists Offices of osteopathic physicians Offices of chiropractors Offices of optometrists	# # # # # # # # # # # # # # # # # # #	## ## ## ##	#######################################	# # # #	455 177 21 13 25	109 355 39 959 3 443 2 189 3 033	55 378 16 740 1 632 712 735	13 877 3 627 454 128 193	1 900 997 90 38 66
805	Nursing and personal care facilities	++	##	tt	tt.	14	17 892	8 130	1 843	983
8049, 807, 8, 9	Other health services	#	††	tt	tt	96	25 399	10 555	2 454	797
807 8071 8072 8049, 808,	Medical and dental laboratories Medical laboratories Dental laboratories Other health services, n.e.c.	# #	## ## ##	## ## ##	# # # #	31 22 9 65	12 730 9 494 3 236 12 669	6 225 4 564 1 661 4 330	1 385 1 013 372 1 069	348 239 109 449
81	Legal services	#	#	Ħ	#	217	67 42 6	30 182	7 340	1 374
823, 4, 9	Selected educational services	#	#	#	#	14	(D)	(D)	(D)	(D)
823 824 829	Libraries and information centers	**	**	**	**	1 4 9	(D) (D) (D)	(D) (D) (D)	(D) (D) (D)	(D) (D) (D)
891	Engineering, architectural, and surveying services	#	Ħ	#	Ħ	96	26 288	11 901	2 815	679
891 pt. 891 pt. 891 pt.	Architectural services Engineering services Surveying services	::	**	**	**	26 61 9	7 955 15 534 2 799	2 279 8 091 1 531	583 1 870 362	145 446 88
893	Accounting, auditing, and bookkeeping services	#	#	Ħ	Ħ	83	16 261	7 279	1 778	444
83, 89 2, 9	Social and other services	#	#	Ħ	Ħ	82	(D)	(D)	(D)	(D)
83 835 832, 3, 6, 9 892, 9	Social services Child day care services Other social services Other services	**	**	**	**	68 52 16 14	19 478 (D) (D) (D)	8 156 (D) (D) (D)	1 961 (D) (D) (D)	1 030 (D) (D) (D)

Table 4b. Summary Statistics for Firms Exempt From Federal Income Tax for Standard Metropolitan Statistical Areas: 1982

appendix A	. For definitions of SMSA's, see appendix Dj	1				
SIC code	Geographic area and kind of business or operation	Establishments (number)	Revenue (\$1,000)	Annual payroll (\$1,000)	First quarter payroll (\$1,000)	Paid employees for pay period including March 12 (number)
	PHILADELPHIA-WILMINGTON-TRENTON, PADELN.J MD., SCSA					
	Total	3 741	1 968 549	813 906	188 832	79 881
7011 pt., 7032, 704	Hotels, camps, and membership lodging	65	11 341	3 412	674	364
7011 pt. 7032 704	HotelsSporting and recreational campsOrganization hotels and lodging houses, on membership basis	6 24 35	1 88 1 5 392 4 0 6 8	710 1 591 1 111	174 224 276	99 106 159
7391, 2, 7	Research, testing, and consulting services	37	(D)	(D)	(D)	(D)
7391 7392 7397	Research and development laboratories	8 24 5	(D) (D) (D)	(D) (D) (D)	(D) (D) (D)	(D) (D) (D)
792, 7 997, 7 999 pt.,	Selected amusement, recreation, and related services	302	(D)	(D)	(D)	(D)
792	Producers, orchestras, and entertainers	42	28 175	11 649	2 771	711
7922	Theatrical producers (except motion picture) and miscellaneous theatrical services	22	9 447	2 719	777	287
7929	Bands, orchestras, actors, and other entertainers and entertainment groups	20	18 728	8 930	1 994	424
7999 pt., 84	Museums, art galleries, and botanical and zoological gardens	68	(D)	(D)	(D)	(D)
7999 pt.	Commercial museums, art galleries, and botanical and zoological gardens	13	(D)	(D)	(D)	(D)
84 8411	Noncommercial museums, art galleries, and botanical and zoological gardens	55 49	46 650	19 597 (D)	4 532 (D)	1 641
8421	Noncommercial arboreta, botanical and zoological gardens	6	(D) (D)	(D)	(D)	(D) (D)
7997 7999 pt.	Membership sports and recreation clubsFairs	190 2	(D)	(D) (D)	(D) (D)	(D) (D)
805, 8, 9	Selected health services	284	384 982	186 596	42 816	17 664
805 8051 8059 808 809	Nursing and personal care facilities Skilled nursing care facilities. Nursing and personal care facilities, n.e.c. Outpatient care facilities Health and allied services, n.e.c.	102 69 33 118 64	203 054 (D) (D) 113 668 68 260	104 642 (D) (D) 48 767 33 187	23 317 (D) (D) 11 813 7 686	11 287 (D) (D) 3 570 2 807
81	Legal ald societies and similar legal services.	28	18 494	12 428	3 096	645
823, 4, 9	Selected educational services	166	44 454	19 651	5 109	2 535
823	Libraries and information centers	64	11 430	5 022	1 191	607
8 24 8 241, 9	Correspondence schools and vocational schools	21	(D)	(D)	(D) (D)	(D)
8 243, 4 829	Data processing, business, and secretarial schools Schools and educational services, n.e.c	81	(D) (D)	(D) (D)	(D) (D)	(D) - (D)
83	Social services	1 439	721 831	290 204	67 713	33 645
835 832, 3, 6, 9	Child day care servicesOther social services	355 1 0 8 4	48 709 67 3 122	29 276 260 92 8	7 167 60 546	4 718 28 927
832 833 836	Individual and family social services	443 97	199 598 68 87 8 1	88 961 37 541	21 340 8 292	8 576 5 542
839	Residential careSocial services, n.e.c	27 6 268	217 025 1 87 6 21	97 795 3 6 6 31	22 070 8 8 44	11 448 3 361
861, 2, 4, 9	Selected membership organizations	1 354	360 5 30	120 945	28 036	12 726
861 864 862 0	Business associations Civic, social, and fraternal associations Other membership organizations	186 861	65 453 (D) (D)	22 618 (D) (D)	5 345 (D) (D)	1 3 8 2 (D) (D)
861 864 862, 9 862 869	Professional membership organizations Membership organizations, n.e.c.	307 139 168	79 841 (D)	21 535 (D)	5 037 (D)	1 233 (D)
892	Noncommercial educational, scientific, and research organizations	66	(D)	(D)	(D)	(D)
	BALTIMORE SMSA					
	Total	1 217	79 2 82 6	293 648	68 428	22 851
7011 pt., 7032, 704	Hotels, camps, and membership lodging	13	3 358	1 061	220	161
7011 pt. 7032	HotelsSporting and recreational camps	1 5	(D) (D)	(D) (D)	(D) (D)	(D) (D) 154
704 7391, 2, 7	Organization notels and lodging nouses, on membership basis	7	2 278	782	175	
7391	Research, testing, and consulting services	13	(D) (D)	(D)	(D)	(D)
7392 7397	Management, consulting, and public relations services Testing laboratories and facilities	8 2	(D) (D)	(D) (D)	(D) (D) (D)	(D) (D) (D)

Table 4b. Summary Statistics for Firms Exempt From Federal Income Tax for Standard Metropolitan Statistical Areas: 1982—Con.

appendix A.	For definitions of SMSA's, see appendix D]			1		
SIC code	Geographic area and kind of business or operation	Establishments (number)	Revenue (\$1,000)	Annual payroll (\$1,000)	First quarter payroll (\$1,000)	Paid employees for pay period including March 12 (number)
	BALTIMORE SMSA—Con.					
792, 7997, 7999 pt., 84	Selected amusement, recreation, and related services	102	45 449	18 152	4 087	1 855
792 7922	Producers, orchestras, and entertainersTheatrical producers (except motion picture) and miscellaneous	15	11 497	5 266	1 519	476
7929	theatrical servicesBands, orchestras, actors, and other entertainers and	8	(D)	(D)	(D)	(D)
7999 pt.,	entertainment groups Museums, art galleries, and botanical and zoological gardens	7 25	(D) (D)	(D) (D)	(D) (D)	(D)
84 7999 pt.	Commercial museums, art galleries, and botanical and zoological	6	(D)	(D)		(D)
84	gardens Noncommercial museums, art gallenes, and botanical and zoological gardens	19	(D) 8 098	(D) 2 276	(D) 529	(D) 265
8411 8421	Noncommercial museums and art galleries Noncommercial arboreta, botanical and zoological gardens	19	8 098	2 276	529	265
7997 7999 pt.	Membership sports and recreation clubs	61 1	24 230 (D)	9 872 (D)	1 908 (D)	1 024 (D)
805, 8, 9	Selected health services	64	116 471	55 464	12 649	4 448
805 8051 8059	Nursing and personal care facilities Skilled nursing care facilities Nursing and personal care facilities, n.e.c.	17 8 9	45 833 38 598 7 235	24 236 20 345 3 8 91	5 8 96 4 940 956	2 460 1 980 4 8 0
80 8 809	Outpatient care facilities	35 12	(D) (D)	(D) (D)	(D) (D)	(D) (D)
81	Legal aid societies and similar legal services	12	(D)	(D)	(D)	(D)
823, 4, 9	Selected educational services	36	(D)	(D)	(D)	(D)
823 824 8241, 9	Libraries and information centers Correspondence schools and vocational schools Correspondence and vocational schools, except vocational high	3 14	(D) (D)	(D) (D)	(D) (D)	(D) (D)
8243, 4	schools, n.e.c. Data processing, business, and secretarial schools Schools and educational services, n.e.c.	13 1	(D) (D) (D)	(D) (D)	(D) (D) (D)	(D) (D) (D)
8 29	Scriols and educational services, n.e.c.	19 478	(D) 199 999	(D) 69 943	16 440	7 714
835 832, 3, 6, 9	Child day care services	124 354	12 726 187 273	7 505 62 438	1 805 14 635	1 197 6 517
832 833 836	Job training and vocational rehabilitation services	140 33	53 025 13 360	23 606 7 273	5 610 1 647	2 008 1 331
836 839	Residential careSocial services, n.e.c	66 115	29 173 91 715	13 618 17 941	3 061 4 317	1 626 1 552
861, 2, 4, 9	Selected membership organizations	485	(D)	(D)	(D)	(D)
861 864 862, 9	Business associations Civic, social, and fraternal associations Other membership organizations	79 290 116	(D) 110 730 32 167	(D) 18 806 10 492	(D) 4 046 2 638	(D) 2 979 900
862 869	Professional membership organizations Membership organizations, n.e.c.	57 59	16 976 15 191	5 1 8 0 5 312	1 352 1 286	412 488
892	Noncommercial educational, scientific, and research organizations	14	(D)	(D)	(D)	(D)
	3		1		(=)	(-)
	CUMBERLAND, MDW. VA., SMSA					
	Total	111	19 917	8 136	1 869	1 083
7011 pt., 7032, 704	Hotels, camps, and membership lodging	4	267	46	10	9
7391, 2, 7	Research, testing, and consulting services	-		-	-	-
79 2, 79 97, 7999 pt.,	Selected amusement, recreation, and related services	1	(D)	(D)	(D)	(D)
84 805, 8, 9	Selected health services	7	6 443	3 278	773	402
805	Nursing and personal care facilities	4	(D)	(D)	(D)	
808 809	Outpatient care facilities Health and allied services, n.e.c.	2 1	(D) (D)	(D) (D)	(D) (D)	(D) (D) (D)
81	Legal aid societies and similar legal services	1	(D)	(D)	(D)	(D)
823, 4, 9	Selected educational services	42	(D) 5 7 91	(D) 2 279	(D) 547	(D) 308
835	Child day care services	8	(D)	(D)	(D) (D)	(D) (D)
832, 3, 6, 9 861, 2, 4, 9	Other social services Selected membership organizations	34 51	(D) 5 622	(D) 1 656	352	(D) 289
861	Business associations	3	(D)	(D)	(D) 309	(D) 271
86 4 86 2, 9	Civic, social, and fraternal associations Other membership organizations	41 7	4 954 (D)	1 307 (D)	(D)	(D)
892	Noncommercial educational, scientific, and research organizations	1	(D)	(D)	(D)	(D)

Table 4b. Summary Statistics for Firms Exempt From Federal Income Tax for Standard Metropolitan Statistical Areas: 1982—Con.

ирропик /	. To commone of circles of dee appearance;					
SIC code	Geographic area and kind of business or operation	Establishments (number)	Revenue (\$1,000)	Annual payroll (\$1,000)	First quarter payroll (\$1,000)	Paid employees for pay period including March 12 (number)
	HAGERSTOWN SMSA					
	Totai	93	33 380	14 310	3 198	1 769
7011 pt., 7032, 704	Hotels, camps, and membership lodging	4	(D)	(D)	(D)	(D)
7391, 2, 7	Research, testing, and consulting services					
792, 7997,	Selected amusement, recreation, and related services	8	(D)	(D)	(D)	(D)
7999 pt., 84	Colored amassiment, resteation, and related controls		(-)	(2)	(5)	(5)
805, 8, 9	Sejected health services	9	10 137	5 705	1 404	660
805	Nursing and personal care facilities	6	9 823	5 516	1 363	642
808 809	Outpatient care facilitiesHealth and allied services, n.e.c	3	314	189	41	18
81	Legal aid societies and similar legal services					
823, 4, 9	Selected educational services	1	(D)	(D)	(D)	(D)
83	Social services	33	10 709	4 714	945	609
83 5		6	439	315	72	51
832, 3, 6, 9	Child day care servicesOther social services	27	10 270	4 399	873	558
861, 2, 4, 9	Selected membership organizations	38	9 161	2 567	590	361
861 864	Business associationsCivic, social, and fraternal associations	4 26	382 7 026	144 1 629	34 376	19 266
862, 9	Other membership organizations	8	1 753	794	180	76
892	Noncommercial educational, scientific, and research organizations					_
	organizations					
	WASHINGTON, D.CMDVA., SMSA					
	Total	3 658	4 576 159	1 249 863	300 272	71 95 6
7011 pt., 7032, 704	Hotels, camps, and membership lodging	37	7 934	2 127	498	272
7011 pt. 7032 704	Hotels Sporting and recreational camps Organization hotels and lodging houses, on membership basis	3 2 32	(D) (D) 5 682	(D) (D) 1 489	(D) (D) 360	(D) (D) 1 7 6
7391, 2, 7	Research, testing, and consulting services	104	136 596	63 379	15 419	2 482
7391	Research and development laboratories Management, consulting, and public relations services	26	(D)	(D)	(D)	(D)
7392 7397	Management, consulting, and public relations services Testing laboratones and facilities	76 2	71 003 (D)	31 634 (D)	7 881 (D)	1 182 (D)
792, 7997, 7999 pt., 84	Selected amusement, recreation, and related services	164	168 812	59 358	12 914	4 398
792	Producers, orchestras, and entertainers	28	(D)	(D)	(D)	(D)
7922	Theatrical producers (except motion picture) and miscellaneous theatrical services	15	(D)	(D)	(D)	(D)
7929	Bands, orchestras, actors, and other entertainers and entertainment groups	13	14 964	6 237	1 520	390
7999 pt.,	Museums, art gallenes, and botanical and zoological gardens	46	93 114	29 338	6 796	1 865
84 7999 pt.	Commercial museums, art galleries, and botanical and zoological	40	35 114	29 330	0 730	1 003
84	gardens	8	6 994	2 463	550	181
	Noncommercial museums, art galleries, and botanical and zoological gardens	38	86 120	26 875	6 246	1 684
8411 8421	Noncommercial museums and art galleries	38	86 120	26 875	6 246	1 684
7997	Membership sports and recreation clubs	88	44 246	18 265	3 505	1 702
7999 pt.	Fairs	2	(D)	(D)	(D)	(D)
805, 8, 9 805	Selected health services	95	240 819	68 101	15 660	5 232
8051	Skilled nursing care facilities	21 9	52 463 35 067	25 658 17 982	5 809 4 062	2 804 1 887
80 5 9 808	Nursing and personal care facilities, n.e.c. Outpatient care facilities	12 50	17 396 (D) (D)	7 676 (D)	1 747 (D) (D)	917 (D)
809	Health and allied services, n.e.c.	24		(D)		(D)
81	Legal aid societies and similar legal services	47	20 778	9 247	2 285	466
823, 4, 9 823	Selected educational services	143	103 976	30 926	7 819	2 691
824 8241, 9	Libraries and information centers Correspondence schools and vocational schools	8 2 5	6 714 10 330	2 949 4 7 97	748 1 237	2 57 466
	Correspondence and vocational schools, except vocational high schools, n.e.c.	24	(D)	(D)	(D)	(D) (D)
8243, 4 829	Data processing, business, and secretarial schoolsSchools and educational services, n.e.c	1 110	(D) 86 932	(D) 23 180	(D) 5 834	(D) 1 968
83	Social services	1 045	1 117 817	214 172	51 781	18 034
835	Child day care services	301	33 172	20 747	5 299	3 266
832, 3, 6, 9 832	Other social services	744 233	1 084 64 5 427 0 5 8	193 425 61 498	46 482 1 14 664	14 768 4 248
833 836	Residential care	151	73 663 45 657	28 831 19 7 53	6 690 4 84 5	2 691 2 265
839	Social services, n.e.c.	284	538 267	83 343	20 283	5 564

Table 4b. Summary Statistics for Firms Exempt From Federal Income Tax for Standard Metropolitan Statistical Areas: 1982—Con.

SIC code Geographic area and kind of business or operation Establishments (number) Revenue (\$1,000) Annual payroll (\$1,000) (\$1,000)	Paid employees for pay period including March 12 (number) 31 952 12 992 7 571 11 389 6 273 5 116 6 429 7 131
861, 2, 4, 9 Selected membership organizations 1 806 2 344 826 647 935 156 789 861 Business associations 647 1 146 578 343 912 85 140 864 Civic, social, and fraternal associations 562 341 018 86 156 20 313 862, 9 Other membership organizations 597 857 230 217 867 51 336 869 Professional membership organizations, n.e.c. 327 552 546 130 193 30 401 892 Noncommercial educational, scientific, and research organizations 217 434 601 154 618 37 107 WILMINGTON, DELN.JMD., SMSA	12 992 7 571 11 389 6 273 5 116 6 429
Business associations	12 992 7 571 11 389 6 273 5 116 6 429
864 Civic, social, and fraternal associations 562 341 018 86 156 20 313 862, 9 Other membership organizations 597 857 230 217 867 51 336 862 Professional membership organizations 327 552 546 130 193 30 401 869 Membership organizations, n.e.c. 270 304 684 87 674 20 935 892 Noncommercial educational, scientific, and research organizations 217 434 601 154 618 37 107 WILMINGTON, DELN.JMD., SMSA	7 571 11 389 6 273 5 116 6 429 7 131
organizations 217	7 131
Total 427 143 106 61 310 14 419	40
7011 pt., 7032, 704 Hotels, camps, and membership lodging 9 2 352 656 128	40
7011 pt. Hotels	(D) (D) (D)
7391, 2, 7 Research, testing, and consulting services 1 (D) (D)	(D)
Tags	(D)
792, 7997, 7999 pt., 84 Selected amusement, recreation, and related services 39 25 612 11 720 2 582	1 125
792 Producers, orchestras, and entertainers 4 (D) (D) (D) 7922 Theatrical producers (except motion picture) and miscellaneous	(D)
theatrical services 2 (D) (D) (D) 7929 Bands, orchestras, actors, and other entertainers and entertainment groups 2 (D) (D) (D) (D)	(D) (D)
7999 pt., Museums, art galleries, and botanical and zoological gardens 12 10 364 5 440 1 251	574
7999 pt. Commercial museums, art galleries, and botanical and zoological gardens	(D)
zoological gardens	(D) (D)
7997 Membership sports and recreation clubs 22 12 677 5 736 1 178 7999 pt. Fairs 1 (D) (D) (D)	475 (D)
805, 8, 9 Selected health services 18 21 353 11 127 2 607	1 119
805 Nursing and personal care facilities 7 12 183 6 292 1 476 8051 Skilled nursing care facilities 4 8 003 4 150 952 8059 Nursing and personal care facilities, n.e.c. 3 4 180 2 142 524 808 Outpatient care facilities 8 (D) (D) (D) 809 Health and allied services, n.e.c. 3 (D) (D) (D)	753 502 251 (D) (D)
81 Legal aid societies and similar legal services	(D)
823, 4, 9 Selected educational services 23 6 431 3 109 779	330
823 Libraries and information centers 11 (D)	(D) (D)
8243, 4 Schools, n.e.c. 2 (D) (D) (D) 829 Schools and educational services, n.e.c. 10 3 470 1 618 422	(D) - 200
83 Social services	2 782
835 Child day care services 38 4 587 2 668 701 832 3, 6, 9 Other social services 123 47 332 17 925 4 341 832 Individual and family social services 59 10 478 5 664 1 365 833 Job training and vocational rehabilitation services 14 10 483 5 661 1 341 836 Residential care 17 9 400 3 971 956 839 Social services, n.e.c. 33 16 971 2 629 679	469 2 313 693 785 516 319
861, 2, 4, 9 Selected membership organizations 164 31 739 12 187 2 818	1 609
861 Business associations 17 4 439 1 452 334 864 Civic, social, and fraternal associations 111 (D) (D) (D) 862, 9 Other membership organizations 36 (D) (D) (D) 862 Professional membership organizations 17 4 950 1 985 486 869 Membership organizations, n.e.c. 19 (D) (D) (D)	80 (D) (D) 135 (D)
Noncommercial educational, scientific, and research organizations	70

Table 5a. Summary Statistics for Firms Subject to Federal Income Tax for the Area Outside Standard Metropolitan Statistical Areas: 1982

appendix D			All establi	shments			Establ	ishments with	payroll	
SIC code	Kind of business or operation			Unincor busines opera	ses or					Paid employees
		Number	Receipts (\$1,000)	Individual proprie- torships (number)	Partner- ships (number)	Number	Receipts (\$1,000)	Annual payroll (\$1,000)	First quarter payroll (\$1,000)	for pay period including March 12 (number)
	Total	Ħ	11	Ħ	Ħ	2 219	477 170	178 671	40 247	14 503
70	Hotels, motels, and other lodging places	#	#	Ħ	Ħ	173	81 8 99	18 678	3 318	2 266
7011 7011 pt.	Hotels, motor hotels, and motels	#	#	#	##	155 51 43	(D) (D) 41 114	(D) (D) 10 391	(D) (D) 1 927	(D) (D) 1 273
7011 pt. 7011 pt. 7011 pt.	Hotels, less than 25 guestrooms Motels, motor hotels, and tourist courts	11	:: !!	:: !!	:: !!	8 104	(D) 37 339	(D) 7 735	(D) 1 277	(D) 930
7011 pt. 7011 pt.	Motels, tourist courts		::	**	::	95 9	(D) (D)	(D) (D)	(D) (D)	(D) (D)
702, 3, 4 703 702, 4	Other lodging places	# # #	##	# # #	## ## ##	18 9 9	(D) 2 324 (D)	(D) 419 (D)	(D) 94 (D)	(D) 48 (D)
72	Personal services	Ħ	#	Ħ	Ħ	3 3 8	(D)	(D)	(D)	(D)
721 7215 721 ex. 7215	Laundry, cleaning, and garment services Coin-operated laundries and dry cleaning Other laundry, cleaning, and garment services	##	# # #	##	†† †† ††	62 20 42	10 132 (D) (D)	3 673 (D) (D)	846 (D) (D)	529 (D) (D)
7211 7216 Other 721 7212	Power laundries, family and commercial*	::	***	**	**	4 23 15	(D) 3 163 2 788	(D) 1 214 984	(D) 285 240	(D) 181 111
7213 7217	cleanersLinen supply*	**	**	**	**	4 - 6	(D)	(D)	(D)	(D)
7217 7218 7214, 9	Carpet and upholstery cleaning Industrial launderers* Other laundry, garment services, including diaper*	**	**	**	**	4	(D) (D) (D)	(D) (D) (D)	(D) (D) (D)	(D) (D) (D)
722	Photographic studios, portrait	##	##	tt	††	14	1 086	224	50	40
723, 4 723 724	Beauty and barber shops	## ## ##	## ## ##	# #	## ## ##	185 177 8	9 385 (D) (D)	4 434 (D) (D)	984 (D) (D)	675 (D) (D)
725 726 729	Shoe repair, shoe shine, and hat-cleaning shops Funeral service and crematories Miscellaneous personal services	## ## ##	## ## ##	# # #	# # #	4 37 36	(D) 6 688 3 140	(D) 1 279 844	(D) 276 217	(D) 126 177
73	Business services	##	#	Ħ	#	269	(D)	(D)	(D)	(D)
731 7311 7312 7313 7319	Advertising	##	## ::	##	# ::	10 6 1 3	2 613 (D) (D) (D) (D)	763 (D) (D) (D) (D)	186 (D) (D) (D) (D)	65 (D) (D) (D) (D)
734 7341 7342 7349	Services to dwellings and other buildings	##	## **	##	## **	58 1 21 36	6 918 (D) 3 035 (D)	3 106 (D) 1 160 (D)	604 (D) 226 (D)	458 (D) 110 (D)
737 7372 7374	Computer and data processing services Computer programming and other software services Data processing services	##	## ##	##	## ::	27 16 6	(D) (D) 6 171	(D) (D) 2 186	(D) (D) 489	(D) (D) 154
7379 7392 7394	Computer related services, n.e.c	##	#	##	##	5 43 26	2 160 5 895 4 340	944 2 328 1 035	215 532 227	46 132 81
Other 73	Other business services	<u> </u>	#	##	#	105	50 200	26 175 (D)	5 795	1 739
732 7331 7332 7333 7339	Direct mail advertising services	**	**	**	**	3 2	(D) (D) (D)	(D) (D)	(D) (D) (D)	(D) (D) (D) (D) 16
	Commercial photography, art, and graphics	**	**	**	**	15 10	(D) 332	(D) 177	(D) 35	
736 7361 7362 7369	Personnel supply services Employment agencies Help supply services Facilities management services	**	**	**	**	15 8 5 2	(D) (D) (D) (D)	(D) (D) (D) (D)	(D) (D) (D) (D)	(D) (D) (D) (D)
7391 7397	Research and development laboratories	**		**	**	7 2	(D) (D)	(D)	(D) (D)	
7391 7397 7393 7395 7399 pt.	Detective agencies and protective services Photofinishing laboratories Sign painting shops	**	**	**	**	9	(D) (D) (D)	(D) (D) (D) (D) (D)	(D) (D) (D)	(D) (D)
7399 pt. 7399 pt. 739, 7396, 7399 pt.	Interior designing	**	**	**	**	5 3 5 26	(D) (D) (D) 6 857	(D) (D) (D) 2 013	(D) (D) (D) 449	(D) (D) (D) (D) (D) (D) (D) 214
75	Automotive repair, services, and garages	#	Ħ	##	#	188	32 927	7 894	1 782	715
751	Automotive rental and leasing, without drivers	##	††	##	##	14	3 631	693	139	54
752 7523 7525	Automobile parking Parking lots Parking structures	#	##	<u>!!</u>	##	1	(D) (D)	(D) (D)	(D) (D)	(D) (D)

Table 5a. Summary Statistics for Firms Subject to Federal Income Tax for the Area Outside Standard Metropolitan Statistical Areas: 1982—Con.

appendix D		1	All establi	shments			Establ	ishments with	payroll	
SIC code	Kind of business or operation			Unincor busines opera	sses or					Paid employees
		Number	Receipts (\$1,000)	Individual proprie- torships (number)	Partner- ships (number)	Number	Receipts (\$1,000)	Annual payroll (\$1,000)	First quarter payroll (\$1,000)	for pay period including March 12 (number)
7 5	Automotive repair, services, and garages—Con.									
753 7538 7538 pt. 7538 pt. 7531	Automotive repair shops	#	## ## ** ##	## ## ** ##	## ## ** ##	157 85 80 5 47	27 973 13 625 11 835 1 790 8 353	6 834 2 900 2 517 383 2 544	1 549 693 586 107 549	602 284 260 24 211
7534, 5, 9 7534 7535 7539 pt. 7539 pt. 7539 pt. 7539 pt. 7539 pt.	Other automotive repair shops Tire retreading and repair shops Paint shops Auto electrical and fuel system services Radiator repair Glass replacement and repair Brake, front end, and wheel alignment	**	#	## ** ** **	**	25 4 1 1 5 5	5 995 2 391 (D) (D) 386 (D) 1 077	1 390 541 (D) (D) 144 (D) 290	307 123 (D) (D) 34 (D) 66	107 39 (D) (D) 11 (D) 25
7539 pt. 7539 pt. 7539 pt. 7539 pt.	Exhaust system services (muffler shops) Transmission repair shops Other automotive repair shops, n.e.c.	**	**	**	**	4	443 (D)	115 (D)	22 (D)	8 (D)
754 7542 7549	Automotive services, except repair	<u>‡</u> ‡	†† **	##	##	16 11 5	(D) 858 (D)	(D) 269 (D)	(D) 61 (D)	(D) 45 (D)
7 6	Miscellaneous repair services	Ħ	#	#	Ħ	100	(D)	(D)	(D)	(D)
762 7622 7623, 9 7623 7629	Electrical and electronic repair shops	##	## ## ## **	†† †† ††	†† †† **	36 17 19 8 11	(D) (D) (D) 1 742	(D) (D) (D) 563	(D) (D) (D) (D) 140	(D) (D) (D) (D) 37
764	Reupholstery and furniture repair	††	††	††	††	9	(D)	(D)	(D)	(D)
763, 9 763 769 7692 7694 7699	Other repair shops and related services	#	**	**	**	55 3 52 10 6	9 199 221 8 978 1 118 (D) (D)	2 620 67 2 553 372 (D) (D)	609 15 594 91 (D) (D)	231 23 208 29 (D) (D)
78, 79	Amusement and recreation services, including motion pictures_	#	Ħ	Ħ	#	165	26 706	6 409	1 394	908
781, 2	Motion picture production, distribution, and services	††	tt	tt	††	3	(D)	(D)	(D)	(D)
783 7832 7833	Motion picture theaters	‡‡ **	<u>††</u>	!!	##	17 13 4	4 178 4 054 124	501 480 21	102 99 3	126 122 4
792 7922 7929	Producers, orchestras, and entertainers Theatrical producers (except motion picture) and miscellaneous theatrical services Bands, orchestras, actors, and other entertainers and entertainment groups	**	†† ••	## **	**	2 1 1	(D) (D)	(D) (D) (D)	(D) (D) (D)	(D) (D) (D)
793 7932 7933	Bowling alleys and billiards and pool establishments Billiard and pool establishments Bowling alleys	## ## ##	†† †† ††	## ##	†† †† ††	15 1 14	3 074 (D) (D)	875 (D) (D)	236 (D) (D)	171 (D) (D)
79 ex. 792,	Commercial sports and other amusement and recreation services _	11	tt	##	††	128	19 245	4 968	1 051	608
794 7941 7948	Commercial sports Professional sports clubs, managers, promoters Racing, including track operation	# # #	†† †† ††	##	# # #	10	2 447 2 447	572 572	88 - 88	29 - 29
79 ex. 792, 3, 4	Other amusement and recreation services	††	†† **	tt	††	118	16 798	4 396	963	579
791 7992 7993 7996 7997	Dance halls, studios, and schools Public golf courses Coin-operated amusement device operators Amusement parks Membership sports and recreation clubs	**	**	**	**	4 5 23 6 25	(D) 1 504 4 842 (D) (D)	(D) 408 1 044 (D) (D)	(D) 64 284 (D) (D)	(D) 45 91 (D) (D)
7999 7999 pt. 7999 pt. 7999 pt.	Amusement and recreation services, n.e.c	**	**	**	**	55 7 - 48	5 610 (D) (D)	1 450 (D) (D)	361 (D) (D)	220 (D) - (D)
8 0, ex . 8 0 6	Health services, except hospitals	#	Ħ	11	Ħ	579	134 441	60 769	14 330	3 861
801 802 803 8041 8042	Offices of physicians Offices of dentists Offices of osteopathic physicians Offices of chiropractors Offices of optometrists	## ## ## ##	†† †† †† ††	## ## ## ##	†† †† †† ††	332 171 2 6 16	75 632 22 500 (D) (D) 3 659	35 827 8 220 (D) (D) 1 157	8 725 1 922 (D) (D) 251	1 407 670 (D) (D) 63
805	Nursing and personal care facilities	tt	††	tt	††	17	25 581	12 705	2 757	1 475
8049, 807, 8, 9	Other health services	††	††	††	††	35	6 303	2 600	618	225
807 8071 8072 8049, 808,	Medical and dental laboratories Medical laboratories Dental laboratories Other health services, n.e.c.	## ## ##	†† †† ††	## ## ##	†† †† †† ††	11 2 9 24	(D) (D) 1 043 (D)	(D) (D) 430 (D)	(D) (D) 141 (D)	(D) (D) 38 (D)
81	Legal services	#	#	#	#	198	2 5 0 95	9 647	2 271	6 2 6

Table 5a. Summary Statistics for Firms Subject to Federal Income Tax for the Area Outside Standard Metropolitan Statistical Areas: 1982—Con.

[For meaning of abbreviations and symbols, see introductory text. For explanation of terms and comparability of 1977 and 1982 censuses, see appendix A. For definitions of SMSA's, see appendix D]

			All establis	shments			Establ	Establishments with payroll			
SIC code	Kind of business or operation			Unincor busines opera	ses or					Paid employees	
		Number	Receipts (\$1,000)	Individual proprie- torships (number)	Partner- ships (number)	Number	Receipts (\$1,000)	Annual payroll (\$1,000)	First quarter payroll (\$1,000)	for pay period including March 12 (number)	
823, 4, 9	Selected educational services	Ħ	Ħ	#	Ħ	5	(D)	(D)	(D)	(D)	
823 824 829	Libraries and information centers Correspondence schools and vocational schools Schools and educational services, n.e.c.	**	::	::	**	1 4	(D) (D)	(D) (D)	(D) (D)	(D) (D)	
891	Engineering, architectural, and surveying services	Ħ	#	#	Ħ	77	(D)	(D)	(D)	(D)	
891 pt. 891 pt. 891 pt.	Architectural services Engineering services Surveying services	::	**	**	**	11 39 27	(D) 18 570 2 6 94	(D) 10 238 1 255	(D) 2 699 316	(D) 496 111	
893	Accounting, auditing, and bookkeeping services	Ħ	#	Ħ	Ħ	76	(D)	(D)	(D)	(D)	
83, 892, 9	Social and other services	Ħ	#	Ħ	Ħ	51	(D)	(D)	(D)	(D)	
83 835 832, 3, 6, 9 892, 9	Social services Child day care services Other social services Other services	::	**	::	::	41 28 13 10	(D) 1 655 (D) (D)	(D) 814 (D) (D)	(D) 184 (D) (D)	(D) 180 (D) (D)	

Table 5b. Summary Statistics for Firms Exempt From Federal Income Tax for the Area Outside Standard Metropolitan Statistical Areas: 1982

SIC code	Kind of business or operation	Establishments (number)	Rev e nue (\$1,000)	Annual payroll (\$1,000)	First quarter payroll (\$1,000)	Paid employees for pay period including March 12 (number)
	Total	341	62 60 5	26 159	5 759	3 186
7011 pt., 7032, 704	Hotels, camps, and membership lodging	6	1 068	315	41	65
7391, 2, 7	Research, testing, and consulting services	2	(D)	(D)	(D)	(D)
792, 7997, 7999 pt., 84	Selected amusement, recreation, and related services	24	5 5 26	1 873	364	29 5
805, 8, 9	Selected health services	17	8 869	4 749	1 164	537
805 808 80 9	Nursing and personal care facilities	7 8 2	7 440 (D) (D)	4 034 (D) (D)	993 (D) (D)	454 (D) (D)
81	Legal aid societies and similar legal services	3	(D)	(D)	(D)	(0)
823, 4, 9	Selected educational services	9	(D)	(D)	(D)	(D)
83	Social services	138	20 479	9 187	2 134	1 371
835 832, 3, 6, 9	Child day care services Other social services	31 107	2 833 17 64 6	1 640 7 547	377 1 757	236 1 135
861, 2, 4, 9	Selected membership organizations	139	14 780	4 389	893	551
861 864 862, 9	Business associations Civic, social, and fraternal associations Other membership organizations	23 88 28	2 9 9 7 10 008 1 775	1 05 9 2 83 6 494	170 600 123	84 404 63
892	Noncommercial educational, scientific, and research organizations	3	(D)	(D)	(D)	(D)

followed by	Δ, see appendix F]	т				1				
			All establi	shments			Establ	ishments with	payroll	
SIC code	Geographic area and kind of business or operation			Unincor busines opera	ses or					Paid employees for pay
		Number	Receipts (\$1,000)	Individual proprie- torships (number)	Partner- ships (number)	Number	Receipts (\$1,000)	Annual payroll (\$1,000)	First quarter payroil (\$1,000)	period including March 12 (number)
	ALLEGANY COUNTY									
	Totai	#	#	Ħ	Ħ	366	6 0 0 33	21 872	5 06 9	1 816
70	Hotels, motels, and other lodging places	Ħ	#	Ħ	Ħ	12	(D)	(D)	(D)	(D)
7011	Hotels, motor hotels, and motels	##	††	tt.	†† ††	10	5 480	1 433	353	241
7011 pt. 7011 pt. 702, 3, 4	Hotels Motels, motor hotels, and tourist courts Other lodging places		# #	†† †† ††	# # #	2 8 2	(D) (D) (D)	(D) (D) (D)	(D) (D) (D)	(D) (D)
72	Personal services	Ħ	Ħ	Ħ	#	71	7 125	2 031	440	306
721 7 215	Laundry, cleaning, and garment services	##	#	†† ††	#	12	(D) (D)	(D) (D)	(D) (D) 154	(D) (D) 70
721 ex. 7215	Coin-operated laundries and dry cleaning Other laundry, cleaning, and garment services	##	#	††	#	10	2 276	727	154	70
7211 7216 Other 721	Power laundries, family and commercial* Dry-cleaning plants, except rug cleaning* Laundry and cleaning services, n.e.c.*		**	**	**	5	(D) (D)	(D) (D)	(D) (D)	(D) (D)
722	Photographic studios, portrait	#	++	tt	††	3	(D)	(D)	(D)	(D)
723, 4 723 724	Beauty and barber shops	# #	# # #	#	##	45 45 -	1 941 1 941 -	818 818	178 178 -	144 144
725 72 6 72 9	Shoe repair, shoe shine, and hat-cleaning shopsFuneral service and crematories	# #	## ## ##	†† †† ††	# # #	1 8 2	(D) (D) (D)	(D) (D) (D)	(D) (D) (D)	(D) (D) (D)
73	Business services	Ħ	##	Ħ	#	24	(D)	(D)	(D)	(D)
731 734	AdvertisingServices to dwellings and other buildings	## ##	##	#	## ##	- 5	488	186	36	28
737 7392 7394 Other 73	Computer and data processing services	# # # #	# # # #	# #	# # # #	3 2 2 12	(D) (D) (D)	(D) (D) (D)	0000	(D) (D) (D) (D)
75	Automotive repair, services, and garages		#	#	#	34	3 969	987	234	98
7 51 752	Automotive rental and leasing, without driversAutomobile parking	#	#	#	#	2	(D) (D)	(D) (D)	(D) (D) 213	(D)
753 7 538	Automotive repair shopsGeneral automotive repair shops	# # # # #	##	#	# # #	2 8 9	3 509 1 414	885 338	78	62 27
7531 7534, 5, 9 7 54	Top and body repair shops Other automotive repair shops Automotive services, except repair	# # #	# #	# # # #	# # #	6 13 3	(D) (D) (D)	(D) (D) (D)	(D) (D) (D)	(D) (D) 62 27 (D) (D)
76	Miscellaneous repair services		#	Ħ	#	12	(D)	(D)	(D)	(D)
762 7622	Electrical and electronic repair shops	†† ††	†† ††	##	##	7 3	1 031 (D)	355 (D)	94 (D)	28 (D) (D)
7623, 9 764	Other electrical and electronic repair shops	#	#	# #	#	4 2	(D) (D)	(D) (D) (D)	(D) (D)	(D)
763, 9 78, 7 9	Other repair shops and related services	#	#	#	†† ††	3 22	(D) 3 744	(D) 869	(D) 208	(D) 151
781, 2	Motion picture production, distribution, and services	++	++		++	1	(D)	(D) (D)	(D) (D)	(D) (D)
78 3 79 2 793	Motion picture theaters Producers, orchestras, and entertainers Bowling alleys and billiards and pool establishments	†† †† +†	#	# # # #	#	5 - 4	(D) (D)	(D) (D)	(D) - (D)	
79 ex. 792, 3	Commercial sports and other amusement and recreation services	#	#	††	#	12	(D)	(D)	(D)	(D) (D)
80, ex. 806	Health services, except hospitals	Ħ	#1	Ħ	Ħ	146	28 552	12 734	2 985	664
801 802	Offices of dentists	l tt	#	#	#	94 30	19 337 4 460	9 708 1 347	2 293 309	344 108
803 8041 8042	Offices of osteopathic physicians		# # #	#	# # # #	7 6	(D) (D)	(D) (D)	(D)	(D)
805 8049, 80 7 , 8, 9	Nursing and personal care facilities	l tt	##	#	#	7	(D) (D)	(D) (D)	(D) (D) (D)	(D) (D) (D) (D)
81	Legal services	Ħ	tt	#	Ħ	21	2 313	715	151	58
823, 4, 9	Selected educational services		Ħ	Ħ	Ħ	-	-	-		-
891	Engineering, architectural, and surveying services		#	#	#	6	(D)	(D)	(D)	(D)
893 83, 892, 9	Accounting, auditing, and bookkeeping services		#	#	#	13	(D) 682	(D) 303	(D) 67	(D) 41
83	Social services	**	**	**	**	5	682	303	67	41
892, 9	Other services	**	**	**	**	- 1	-	-		-

10101104 59	a, see appoints i j		All establi	shments		Establishments with payroll				
SIC code	Geographic area and kind of business or operation			Unincor busines opera						Paid employees
		Number	Receipts (\$1,000)	Individual proprie- torships (number)	Partner- ships (number)	Number	Receipts (\$1,000)	Annual payroli (\$1,000)	First quarter payroll (\$1,000)	for pay period including March 12 (number)
	ANNE ARUNDEL COUNTY									
	Total	#	#	#	Ħ	1 745	490 110	179 650	41 821	14 266
70	Hotels, motels, and other lodging places	#	#	#	Ħ	25	32 422	7 381	1 622	1 000
7011 7011 pt. 7011 pt. 702, 3, 4	Hotels, motor hotels, and motels Hotels Motels, motor hotels, and tourist courts Other lodging places	# #	##	# # #	# # #	21 9 12 4	30 914 19 8 53 11 061 1 508	7 126 4 951 2 175 255	1 569 1 119 450 53	97 8 724 254 22
72	Personal services	#	#	Ħ	Ħ	228	27 187	10 610	2 428	1 428
721 7215 721 ex. 7215	Laundry, cleaning, and garment services Coin-operated laundnes and dry cleaning Other laundry, cleaning, and garment services	# # #	##	#	##	48 13 35	9 201 1 133 8 068	3 229 238 2 991	734 48 686	404 45 359
7211 7216 Other 721	Power laundries, family and commercial*	**	**	**	••	1 23 11	(D) 5 627 (D)	(D) 2 124 (D)	(D) 492 (D)	(D) 270 (D)
722	Photographic studios, portrait	#	##	tt	tt	13	1 078	244	67	79
723, 4 723 724	Beauty and barber shops Beauty shops Barber shops	# #	##	#	# #	122 110 12	9 693 9 20 8 4 8 5	5 175 4 902 273	1 152 1 0 8 2 70	700 65 8 42
725 726 729	Shoe repair, shoe shine, and hat-cleaning shops	## ## ##	##	#	##	4 11 30	3 992 (D)	(D) 941 (D)	(D) 216 (D)	(D) 81 (D)
73	Business services	#	#	Ħ	Ħ	348	126 895	55 267	12 512	4 663
731 734 737 7392 7394 Other 73	Advertising Services to dwellings and other buildings Computer and data processing services Management, consulting, and public relations services Equipment rental and leasing services Other business services	#######################################	# # # # #	# # # # # #	######	11 57 51 68 28 133	2 133 20 054 26 553 31 646 7 736 38 773	873 10 009 9 982 14 254 2 044 18 105	236 2 114 2 225 3 445 472 4 020	63 1 198 552 693 153 2 004
75	Automotive repair, services, and garages	#	#	#	Ħ	167	62 238	12 419	2 822	1 008
751 752 753 7538 7531 7534, 5, 9 754	Automotive rental and leasing, without drivers Automobile parking Automotive repair shops	# # # # # # # # # # # # # # # # # # # #	# # # # # #	###	# # # # #	20 6 122 60 32 30 19	27 230 (D) 26 864 8 685 (D) (D) (D)	3 321 (D) 7 858 2 319 (D) (D) (D)	766 (D) 1 779 521 (D) (D) (D)	251 (D) 581 207 (D) (D) (D)
76	Miscellaneous repair services	#	Ħ	Ħ	Ħ	86	15 00 5	4 859	1 152	374
762 7622 7623, 9 764 763, 9	Electrical and electronic repair shops Radio and TV repair shops Other electrical and electronic repair shops Reupholstery and furniture repair Other repair shops and related services	# #	# # # #	# # # #	#####	30 15 15 7 49	5 03 6 1 697 3 339 519 9 450	1 767 623 1 144 152 2 940	431 153 278 32 689	124 59 6 5 11 239
78, 79	Amusement and recreation services, including motion pictures	#	Ħ	Ħ	#	96	36 057	7 334	1 565	1 049
781, 2 783 792 793 79 ex. 792,	Motion picture production, distribution, and services	†† †† ††	##	# # # # #	##	2 9 4 13 68	(D) 5 189 793 (D) 22 706	(D) 798 124 (D) 4 503	(D) 167 31 (D) 913	(D) 164 9 (D) 528
80, ex. 806	Health services, except hospitals	#	Ħ	Ħ	#	473	109 486	47 768	11 574	2 842
801 302 803 8041 8042 805 8049, 807, 8, 9	Offices of physicians Offices of dentists Offices of osteopathic physicians Offices of chiropractors Offices of optometrists Nursing and personal care facilities Other health services	# # # # # #	# # # # # #	#######################################	# # # # #	260 138 1 2 12 9 51	61 596 25 780 (D) (D) 2 188 9 627 10 115	28 877 9 369 (D) (D) 476 4 834 4 181	7 097 2 273 (D) (D) 116 1 134 947	1 201 681 (D) (D) 52 628 278
81	Legal services	Ħ	Ħ	Ħ	Ħ	132	18 282	7 108	1 616	422
823, 4, 9	Selected educational services	Ħ	Ħ	#	Ħ	11	2 016	574	131	80
893	Engineering, architectural, and surveying services Accounting, auditing, and bookkeeping services	#	#	#	#	78 5 7	51 499 5 7 65	22 497 2 600	5 447 660	958 221
83, 892, 9	Social and other services	Π Ħ	#	#	#	44	3 258	1 233	292	221
83 892, 9	Social services	::	::	::	::	34 10	2 408 850	1 014 219	232 60	200 21

- Iollowed by	Δ, see appendix F)	All establishments Establishments with payroll								
SIC code	Geographic area and kind of business or operation			Unincor busines opera	ses or					Paid employees
		Number	Receipts (\$1,000)	Individual proprie- torships (number)	Partner- ships (number)	Number	Receipts (\$1,000)	Annual payroli (\$1,000)	First quarter payroli (\$1,000)	for pay period including March 12 (number)
	BALTIMORE COUNTY									
	Total	#	Ħ	#	Ħ	3 7 66	1 152 937	481 54 9	113 323	36 197
70	Hotels, motels, and other lodging places	#	Ħ	#	Ħ	48	41 489	10 985	2 529	1 391
7011 7011 pt.	Hotels, motor hotels, and motels Hotels	##	##	##	#	40 8	40 613 18 247	10 863 5 126	2 508 1 254	1 379 632
7011 pt. 7011 pt. 7011 pt.	Hotels, 25 guestrooms or more Hotels, less than 25 guestrooms Motels, motor hotels, and tourist courts		#	11	#	7 1 32	(D) (D) 22 366	(D) (D) 5 737	(D) (D) 1 254	(D) (D) 747
7011 pt. 7011 pt.	Motels, tourist courts	**	**	**	**	28 4	(D) (D)	(D) (D)	(D) (D)	(D) (D)
702, 3, 4 703	Other lodging places	#	#	#	# # #	8	876 (D) (D)	122 (D) (D)	21 (D)	12 (D) (D)
702, 4		#	#	#		2			(D)	
72 721	Personal services Laundry, cleaning, and garment services	#	#	#	#	547 121	6 8 9 87	25 511 5 339	5 908 1 228	3 85 9 735
7215 721 ex. 7215	Coin-operated laundries and dry cleaningOther laundry, cleaning, and garment services	#	#	#	#	24 97	1 332 13 440	257 5 082	52 1 176	71 664
7211 7216	Power laundries, family and commercial* Dry-cleaning plants, except rug cleaning*	**	**	**	**	6 61	997 9 714	363 3 776	90 912	53 501
Other 721 7212	Laundry and cleaning services, n.e.c.* Garment pressing and agents for laundries and dry cleaners	**	**	**		30 4	2 729 (D) (D)	943 (D) (D)	174 (D) (D)	110 (D)
7213 7217 7218	Linen supply* Carpet and upholstery cleaning Industrial launderers*	**	**	**	**	15	(D) 1 516 (D)	466	86	(D) (D) 57 (D)
7214, 9	Other laundry, garment services, including diaper*	**	**	**	**	10	(D)	(0)	000	(D) (D)
722 723, 4	Photographic studios, portrait	##	††	††	††	26 300	(D) 23 408	(D) 11 999	(D) 2 729	(D) 1 676
723 724	Beauty and barber shops Beauty shops Barber shops	#	##	#	##	276 24	22 209 1 199	11 332 667	2 574 155	1 599 77
725 726	Shoe repair, shoe shine, and hat-cleaning shops	##	†† ††	#	 ††	8 28	472 (D)	161 (D)	35 (D)	17 (D)
729	Miscellaneous personal services	††	††	#	#	64	(D)	(D) (D)	(D)	(D) (D)
7 3	Business services	#	#	#	#	6 7 9	337 66 0 19 780	143 9 7 1 7 092	34 493 1 599	12 323 445
7311 7312	Advertising agencies Outdoor advertising services	!!	<u>!!</u>	!!	!! ::	26 2	7 922 (D)	3 053 (D)	627 (D)	129
7313 7319	Radio, TV, publishers' advertising representatives		**	**	**	4 5	(D) (D)	(D) (D)	(D) (D)	(D) (D) (D)
734 7341	Services to dwellings and other buildings	!!	!!	!!	!!	116	25 508 (D)	13 989 (D)	3 424 (D) 710	2 076 (D)
7342 7349	Disinfecting and exterminating services	**	**	••	**	21 94	6 909 (D)	3 018 (D)	(D)	231 (D)
737 7372 7374	Computer and data processing services	##	<u>::</u>	#	<u>!!</u>	66 32 21	83 266 51 593 29 114	28 958 17 426 10 381	6 731 4 063 2 420	1 449 616 785
7379	Computer related services, n.e.c.	**	**	**	**	13	2 559	1 151	248	48
7392 7394	Management, consulting, and public relations services Equipment rental and leasing services	#	##	#	#	137 52	39 775 24 664	15 974 6 349	3 520 1 561	908 418
Other 73 732	Other business services Credit reporting, collection agencies	11	!!	!!	<u>!</u> !	271 16	144 667 9 849	71 609 3 462	17 658 901	7 027 252
7331 7332 7333	Direct mail advertising services	::	**	**	**	7 8 19	7 388 1 025 5 977	2 968 297 1 862	635 60 433	220 24 124
7333 7339	Stenographic services; and reproduction services, n.e.c.	**	**	**	**	5	729	356	74	34
736 7361 7362	Personnel supply services Employment agencies Help supply services	**	**	**	**	69 40 29	35 527 8 405 27 122	24 735 4 657 20 078	5 891 998 4 893	2 175 319 1 856
7369	Facilities management services	**	**	**	**	-	-	-		-
7391 7397 7393	Research and development laboratories Testing laboratories and facilities Detective agencies and protective services	**	**	**	**	5 7 35	2 595 3 320 44 499	1 030 1 521 23 911	220 362 6 380	56 107 2 857
7395 7399 pt. 7399 pt.	Photofinishing laboratories*	**	**	**	**	5 4 17	(D) 249 4 116	(D) 116 817	(D) 25 173	(D) 12 50
7399 pt. 735, 7396,	Telephone answering services Other business services, n.e.c.	**	**	**	**	6 68	580 (D)	294 (D)	74 (D)	45 (D)
7399 pt.		,			1					

	a occupanting		All establis	shments			Establ	ishments with	payroll	
SIC code	Geographic area and kind of business or operation			Unincor busines opera	ses or					Paid employees
		Number	Receipts (\$1,000)	Individual proprie- torships (number)	Partner- ships (number)	Number	Receipts (\$1,000)	Annual payroll (\$1,000)	First quarter payroll (\$1,000)	for pay period including March 12 (number)
	BALTIMORE COUNTY—Con.									
75	Automotive repair, services, and garages	Ħ	. #	Ħ	Ħ	272	87 272	19 669	4 525	1 481
751	Automotive rental and leasing, without drivers	##	††	tt	tt	25	(D)	(D)	(D)	(D)
752 7523 7525	Automobile parking	#	##	<u>!!</u>	##	3 1 2	(D) (D) (D)	(D) (D) (D)	(D) (D) (D)	(D) (D) (D)
753 7538 7538 pt. 7538 pt. 7531	Automotive repair shops	##	##	## ##	## ## ##	207 101 97 4 50	51 456 19 328 18 845 483 14 871	14 275 5 669 5 526 143 4 307	3 405 1 391 1 363 28 1 070	1 042 457 444 13 263
7534, 5, 9 7534 7535 7539 pt 7539 pt 7539 pt 7539 pt 7539 pt 7539 pt 7539 pt	Other automotive repair shops Tire retreading and repair shops Paint shops Auto electrical and fuel system services Radiator repair Glass replacement and repair Brake, front end, and wheel alignment Exhaust system services (muffler shops) Transmission repair shops Other automotive repair shops, n.e.c.	##	## ## ## ## ##	**	**	56 4 5 3 6 12 4 9 12	17 257 1 159 1 533 (D) (D) 4 334 589 3 466 4 820 (D)	4 299 257 489 (D) (D) 871 138 866 1 195 (D)	944 55 98 (D) (D) 206 28 168 291 (D)	322 18 46 (D) (D) 69 9 51 98 (D)
754 7542 7549	Automotive services, except repair	##	##	!! **	<u>!</u> !	37 13 24	6 626 2 100 4 526	2 208 797 1 411	386 199 187	205 114 91
76	Miscellaneous repair services	Ħ	Ħ	Ħ	Ħ	164	72 7 59	21 236	5 354	1 336
762 7622 7623, 9 7623 7629	Electrical and electronic repair shops	##	## ## **	## ## ## **	##	56 24 32 10 22	15 630 5 503 10 127 3 972 6 155	6 676 1 684 4 992 1 673 3 319	1 666 410 1 256 533 723	371 129 242 63 179
764	Reupholstery and furniture repair	##	##	tt	tt	11	1 031	410	98	52
763, 9 763 769 7692 7694 7699	Other repair shops and related services	##	## •• ••	##	##	97 7 90 8 4 78	56 098 836 55 262 1 783 (D)	14 150 231 13 919 579 (D) (D)	3 590 52 3 538 146 (D) (D)	913 22 891 41 (D) (D)
78, 7 9	Amusement and recreation services, including motion pictures	11	Ħ	Ħ	Ħ	216	69 415	22 018	5 105	2 515
781, 2	Motion picture production, distribution, and services	††	tt	##	##	9	(D)	(D)	(D)	(D)
783 7832 7833	Motion picture theaters. Motion picture theaters, except drive-in Drive-in motion picture theaters	## **	#	<u>;;</u>	## **	30 28 2	14 511 (D) (D)	2 208 (D) (D)	499 (D) (D)	494 (D) (D)
792 7922	Producers, orchestras, and entertainers Theatrical producers (except motion picture) and miscellaneous	##	## **	†† **	†† **	14	(D)	(D)	(D)	(D)
7929	theatrical services Bands, orchestras, actors, and other entertainers and entertainment groups	**	**	**	**	5 9	(D) 716	(D) 288	(D) 48	(D) 54
793 7932 7933	Bowling alleys and billiards and pool establishments Billiard and pool establishments Bowling alleys	# # #	†† †† ††	†† †† ††	†† †† ††	31 6 25	14 159 703 13 456	3 812 200 3 612	1 080 49 1 031	736 29 707
79 ex. 792,	Commercial sports and other amusement and recreation services _	††	Ħ	††	11	132	36 630	14 793	3 291	1 178
794 7941 7948	Commercial sports Professional sports clubs, managers, promoters Racing, including track operation	# # #	## ##	## ## ##	## ## ##	14 1 13	10 083 (D) (D)	7 127 (D) (D)	1 608 (D) (D)	316 (D) (D)
79 ex. 792, 3, 4 791	Other amusement and recreation services	#	##	#	#	118	26 547	7 666	1 683	862
791 7992 7993 7996 7997	Dance halls, studios, and schools Public golf courses Coin-operated amusement device operators Amusement parks Membership sports and recreation clubs	**	**	**	**	13 3 17 1 34	774 (D) 5 154 (D) 10 964	217 (D) 1 161 (D) 3 249	47 (D) 252 (D) 641	51 (D) 97 (D) 345
7999 7999 pt. 7999 pt. 7999 pt.	Amusement and recreation services, n.e.c	**	**	**	**	50	8 886 8 886	2 825 2 825	698 - 698	339 - 339

- Ionowed By	A, See appendix F1		All establi	shments			Establ	shments with	payroll	
SIC code	Geographic area and kind of business or operation			Unincor busines opera						Paid employees
		Number	Receipts (\$1,000)	Individual proprie- torships (number)	Partner- ships (number)	Number	Receipts (\$1,000)	Annual payroll (\$1,000)	First quarter payroll (\$1,000)	for pay period including March 12 (number)
	BALTIMORE COUNTY—Con.									
80, ex. 806	Health services, except hospitals	Ħ	#	#	Ħ	1 242	306 443	140 916	32 808	8 930
801 802 803 8041 8042	Offices of physicians Offices of dentists Offices of osteopathic physicians Offices of chiropractors Offices of optometrists	## ## ## ##	## ## ## ##	## ## ## ##	# # # # #	673 348 3 16 42	147 102 55 577 (D) 1 472 4 935	72 544 20 985 (D) 350 1 248	18 088 4 940 (D) 82 283	2 643 1 569 (D) 37 134
805	Nursing and personal care facilities	††	††	tt ,	##	35	(D)	(D)	(D)	(D)
8049, 807, 8, 9	Other health services	tt	tt	tt	tt	125	45 157	20 062	3 372	1 023
807 8071 8072 8049, 808, 9	Medical and dental laboratories Medical laboratories Dental laboratories Other health services, n.e.c.	## ## ##	†† †† ††	## ## ##	# # # #	39 19 20 8 6	31 134 26 984 4 150 14 023	13 775 11 695 2 080 6 287	2 075 1 61 6 459 1 297	632 496 136 391
81	Legai services	Ħ	#	Ħ	Ħ	238	3 2 3 79	10 985	2 620	760
823 , 4 , 9 823	Selected educational services	#	#	#	#	20	2 287	633	139	115
824 829	Correspondence schools and vocational schools Schools and educational services, n.e.c.	**	**	**	**	5 15	868 1 419	187 44 6	44 95	17 98
891	Engineering, architectural, and surveying services	Ħ	Ħ	Ħ	#	120	93 551	6 6 50 8	15 053	2 343
891 pt. 891 pt. 891 pt.	Architectural services Engineering services Surveying services	**	**	**	**	26 75 19	7 172 84 209 2 170	2 754 62 765 989	698 14 125 230	153 2 100 90
893	Accounting, auditing, and bookkeeping services	Ħ	#	Ħ	H	172	35 2 96	16 784	4 242	889
8 3, 892 , 9	Social and other services	Ħ	#	#	Ħ	48	5 399	2 333	547	255
83 835 832, 3, 6 , 9 892, 9	Social services Child day care services Other social services. Other services	**	**	**	**	38 30 8 10	3 379 2 225 1 154 2 020	1 536 1 038 498 797	357 234 123 190	219 191 28 36
	CARROLL COUNTY									
	Total	Ħ	Ħ	Ħ	Ħ	391	63 286	21 410	4 982	2 084
70 7011	Hotels, motels, and other lodging places	†† ††	††	††	# #	3 2	(D)	(D) (D)	(D)	(D)
7011 pt. 7011 pt. 702, 3, 4	Hotels	†† †† ††	## ## ##	†† †† ††	 	1 1	(D) (D) (D)	(D) (D) (D)	(D) (D) (D)	(D) (D) (D) (D)
72	Personal services	#	#	#	#	71	6 327	2 123	527	334
721 7215	Laundry, cleaning, and garment services Coin-operated laundries and dry cleaning	†† †† ††	## ##	#	##	10 5	1 734 413	5 6 4 87	155 11	57 8
721 ex. 7215 7211	Other laundry, cleaning, and garment services Power laundries, family and commercial*	**	**	**	**	5	1 321 (D)	477 (D)	144 (D)	49 (D)
7216 Other 721	Dry-cleaning plants, except rug cleaning* Laundry and cleaning services, n.e.c.*	**	**	**	**	2 2	(D) (D)	(D) (D)	(D) (D)	(D) (D) (D)
722 723, 4	Photographic studios, portrait	†† ††	†† ++	##	†† ††	39	(D) 2 588	(D) 1 144	(D) 2 6 4	(D) 203
723 724	Beauty shops	## ##	†† †† ††	#	#	36	(D) (D)	(D) (D)	(D) (D)	(D) (D)
725 72 6 729	Shoe repair, shoe shine, and hat-cleaning shops	†† †† ††	†† ††	# # #	†† †† ††	2 9 9	(D) 1 244 645	(D) 171 218	(D) 33 67	(D) 24 45
73	Business services	#	#	#	#	50	6 642	2 277	529	240
731 734 737 7392 7394 Other 73	Advertising Services to dwellings and other buildings Computer and data processing services Management, consulting, and public relations services Equipment rental and leasing services Other business services	# # # # # #	## ## ## ## ##	##	## ## ## ## ## ## ## ## ## ## ## ## ##	3 10 8 7 3 19	(D) 509 1 042 392 (D) 3 053	(D) 205 385 197 (D) 1 205	(D) 42 61 45 (D) 254	(D) 38 13 12 (D) 148
75	Automotive repair, services, and garages	Ħ	Ħ	Ħ	Ħ	45	8 613	2 344	519	170
751 752 753 7538 7531 7534, 5, 9 754	Automotive rental and leasing, without orivers Automobile parking Automotive repair shops. General automotive repair shops Top and body repair shops Other automotive repair shops Automotive services, except repair	## ## ## ## ## ##	## ## ## ## ##	## ## ## ## ##	## ## ## ## ## ##	1 40 22 13 5 4	(D) 7 662 2 834 (D) (D) (D)	(D) 2 126 991 (D) (D)	(D) 463 222 (D) (D) (D)	(D) 150 69 (D) (D) (D)

,			All establi	shments			Estab	ishments with	payroll	
SIC code	Geographic area and kind of business or operation			Unincor busines opera						Paid employees
		Number	Receipts (\$1,000)	Individual proprie- torships (number)	Partner- ships (number)	Number	Receipts (\$1,000)	Annual payroli (\$1,000)	First quarter payroll (\$1,000)	for pay period including March 12 (number)
,	CARROLL COUNTY—Con.									
76	Miscellaneous repair services	Ħ	#	Ħ	Ħ	18	4 290	770	165	68
762 7622 7623, 9 764 763, 9	Electrical and electronic repair shops	# #	# # # #	# # # #	# # # #	4 3 1 4 10	(D) (D) (D) (D) 3 285	(D) (D) (D) (D) 516	(D) (D) (D) (D) 109	(D) (D) (D) (D) 44
78, 79	Amusement and recreation services, including motion pictures	Ħ	#	#	#	20	6 460	1 067	237	169
781, 2 783 792 793 79 ex. 7 92,	Motion picture production, distribution, and services	##	# # # # #	##	# # # # # #	1 2 2 4 11	(D) (D) (D) (D) 1 701	(D) (D) (D) (D) 361	(D) (D) (D) (D) 75	(D) (D) (D) (D) 44
80, ex. 806	Health services, except hospitals	#	#	#	Ħ	115	22 455	9 435	2 127	771
801 802 803 8041 8042 805 8049, 807, 8, 9	Offices of physicians Offices of dentists Offices of osteopathic physicians Offices of chiropractors Offices of optometrists Nursing and personal care facilities Other health services	#######################################	#######################################	###	#######################################	60 36 1 5 6 7	10 369 5 243 (D) 582 (D) 1 193	4 849 1 514 (D) 138 (D) 444	1 104 327 - (D) 25 (D) 97	233 149 - (D) 11 (D) 62
81	Legal services	Ħ	#	#	Ħ	27	3 794	1 502	429	116
823, 4, 9	Selected educational services	Ħ	#	Ħ	Ħ	1	(D)	(D)	(D)	(D)
891	Engineering, architectural, and surveying services Accounting, auditing, and bookkeeping services	# #	#	#	#	13	1 571 1 702	715 718	153	50 5 7
83, 892, 9	Social and other services	#	#	#	#	14	810	338	70	90
83 892, 9	Social services	**	**	**	**	11 3	706 104	310 28	65 5	86 4
	FREDERICK COUNTY									
	Total	Ħ	#	#	Ħ	489	113 251	48 020	10 880	3 555
70	Hotels, motels, and other lodging places	##	#	Ħ	Ħ	13	7 478	1 690	445	300
7011 7011 pt. 7011 pt. 702, 3, 4	Hotels, motor hotels, and motels Hotels, Motels, motor hotels, and tourist courts Other lodging places	# # #	#######################################	##	##	12 3 9 1	(D) (D) (D)	(D) (D) (D)	(D) (D) (D)	(D) (D) (D) (D)
72	Personal services	Ħ	Ħ	Ħ	Ħ	83	6 495	2 379	568	362
721 7215 721 ex. 7215 7211	Laundry, cleaning, and garment services	# #	###	#	# #	15 4 11	1 927 270 1 65 7	670 41 629	163 10 153	90 7 83
7216 Other 721	Power laundries, family and commercial*	::	**	::	::	6	(D) (D)	(D) (D)	(D) (D)	(D) (D)
722 723, 4	Photographic studios, portrait	#	#	#	#	4 45	382 2 486	81 1 184	22 275	26 186
723 724	Beauty shopsBarber shops	# #	##	#	##	42 3	(D) (D)	(D) (D)	(D) (D)	(D) (D)
725 726 729	Shoe repair, shoe shine, and hat-cleaning shops Funeral service and crematories Miscellaneous personal services	# #	##	#	#	1 9 9	(D) 1 259 (D)	(D) 307 (D)	(D) 75 (D)	(D) 28 (D)
73	Business services	#	#	#	#	70	40 483	22 932	4 983	1 189
731 734 737 7392 7394 Other 73	Advertising	# # # # # # # # # # # # # # # # # # # #	# # # # #	# # # # # #	# # # # # #	10 8 9 9 33	(D) 606 1 766 717 1 959 (D)	(D) 244 804 243 442 (D)	(D) 53 156 50 90 (D)	(D) 34 50 23 28 (D)
7 5	Automotive repair, services, and garages	Ħ	#	Ħ	Ħ	54	11 412	2 683	643	232
751 752 753 7538 7531 7534, 5, 9	Automotive rental and leasing, without drivers Automobile parking Automotive repair shops General automotive repair shops Top and body repair shops Other automotive repair shops Automotive services, except repair	##	###	##	###	3 44 30 8 6 7	9 028 6 265 1 491 1 272 500	378 - 2 184 1 482 459 243 121	78 - 531 367 114 50 34	23 192 134 40 18

	д, see аррених гј		All establis	shments			Establi	shments with	payroll	-
SIC code	Geographic area and kind of business or operation			Unincor busines opera	ses or					Paid employees
		Number	Receipts (\$1,000)	Individual proprie- torships (number)	Partner- ships (number)	Number	Receipts (\$1,000)	Annual payroll (\$1,000)	First quarter payroll (\$1,000)	for pay period including March 12 (number)
	FREDERICK COUNTY—Con.									
76	Miscellaneous repair services	Ħ	#	Ħ	#	23	1 945	469	10 8	45
762 7622	Electrical and electronic repair shops	##	#	#	†† ††	12 7	1 092 480	229 104	53 23	22 11
7623, 9 764 763, 9	Other electrical and electronic repair shops	†† †† ††	†† ††	†† ††	†† ††	5 3 8	612 (D) (D)	125 (D) (D)	30 (D) (D)	11 (D) (D)
78, 79	Amusement and recreation services, including motion pictures	#	#	Ħ	Ħ	30	(D)	(D)	(D)	(D)
781, 2 783	Motion picture production, distribution, and services Motion picture theaters	†† ††	#	##	#	2 4	(D) (D)	(D) (D)	(D) (D)	(D) (D)
792 793 79 ex. 792,	Producers, orchestras, and entertainers Bowling alleys and billiards and pool establishments Commercial sports and other amusement and recreation services	#	## ##	†† †† ††	#	6 18	(D) (D)	(D) (D)	(D) (D)	(D) (D)
80, ex. 806	Health services, except hospitals	#	Ħ	#	#	141	27 883	11 973	2 748	824
801 802	Offices of physicians Offices of dentists	##	#	#	#	75 49	15 262 6 331	6 623 2 292	1 572 513	313 180
803 8041 8042	Offices of osteopathic physicians Offices of chiropractors Offices of optometrists	†† 	# # #	†† ††	# # #	1 1 2	(D) (D) (D)	(D) (D) (D)	(D) (D) (D)	(D) (D) (D) 227
805 8049, 807, 8, 9	Offices of optometrists Nursing and personal care facilities Other health services	# #	#	†† ††	#	9	4 121 1 435	2 065 720	443 167	227 92
81	Legal services	Ħ	#	Ħ	Ħ	42	4 751	1 546	385	118
823, 4, 9	Selected educational services	#	11	#	#	1	(D)	(D)	(D)	(D)
891 893	Engineering, architectural, and surveying services Accounting, auditing, and bookkeeping services	#	#	#	#	14	1 733 3 898	869 1 656	199 3 78	56 95
83, 892, 9	Social and other services	#	#	#	#	6	1 127	42 3	101	100
83 892, 9	Social services Other services	**	**	**	**	3 3	682 445	359 64	92	94 6
	HARFORD COUNTY									
	Total	#	#1	Ħ	Ħ	597	108 079	47 299	10 539	3 416
70	Hotels, motels, and other lodging places	#	#	Ħ	Ħ	10	(D)	(D)	(D)	(D)
7011 7011 pt. 7011 pt. 702, 3, 4	Hotels, motor hotels, and motels Hotels Motels, motor hotels, and tourist courts Other lodging places	# # # #	## ## ##	†† †† ††	# # # #	9 1 8 1	(D) (D) (D) (D)	(D) (D) (D) (D)	(D) (D) (D)	(D) (D) (D) (D)
72	Personal services	#	#	Ħ	Ħ	101	7 961	2 655	5 77	418
721 7215	Laundry, cleaning, and garment services	#	#	†† ††	#	21 10	2 316 846	587 121	124 27	88 22
721 ex. 7215 7211	Other laundry, cleaning, and garment services Power laundries, family and commercial*	**	**	**	**	11	1 470 (D)	466 (D)	97 (D)	66 (D) 55
7216 Other 721	Dry-cleaning plants, except rug cleaning*	**	**	**	**	8 3	1 259 (D)	413 (D)	82 (D)	55 (D)
722	Photographic studios, portrait	††	##	††	tt	3	305	70	19	28
723, 4 723 7 24	Beauty and barber shops	# #	## ##	## ## ##	##	68 65 3	3 635 (D) (D)	1 650 (D) (D)	361 (D) (D)	264 (D) (D)
725 7 26 729	Shoe repair, shoe shine, and hat-cleaning shops	# #	## ##	†† †† ††	## ## ##	- 4 5	1 277 428	225 123	42 31	20 18
73	Business services	Ħ	#	Ħ	Ħ	77	21 199	13 357	3 03 5	691
731 734	AdvertisingServices to dwellings and other buildings	#	#	#	##	2 19	(D) 775	(D) 252	(D) 55	(D) 66
737 7392 7394 Othor 73	Computer and data processing services Management, consulting, and public relations services Equipment ental and leasing services	## ## ##	# # #	# # # # #	# # # # #	6 17 8 25	(D) 1 654 970	(D) 578 232	(D) 163 53	(D) 48 21 (D)
Other 73 75	Other business services	††	#	#	††	63	(D) 11 973	(D) 3 146	(D) 70 5	(D) 2 79
751 752	Automotive rental and leasing, without driversAutomobile parking	tt	#	†† ††	#	5	(D)	(D)	(D)	(D)
753 7538	Automotive repair shopsGeneral automotive repair shops	#######################################	†† ††	†† ††	#	51 23	10 392 2 6 01	2 890 636	636 142	239 64
7531 7534, 5, 9 754	Top and body repair shops	#	†† †† ††	†† †† ††	#	14 14 7	3 579 4 212 (D)	1 004 1 250 (D)	228 266 (D)	75 100 (D)

followed by	/ A, see appendix F]	All establishments					Establishments with payroll					
				Unincor	porated sses or ations				F=9.5**	Paid		
SIC code	Geographic area and kind of business or operation	Marshara	Receipts	Individual proprie- torships	Partner- ships	North	Receipts	Annual payroll	First quarter payroll	employees for pay period including March 12		
	HARFORD COUNTY—Con.	Number	(\$1,000)	(number)	(number)	Number	(\$1,000)	(\$1,000)	(\$1,000)	(number)		
76	Miscellaneous repair services	#	#	#	- #	28	3 04 8	804	206	112		
762	Electrical and electronic repair shops	11	#	††	11	6	653	152	38	18		
7622 7623, 9 764 763, 9	Radio and TV repair shops Other electrical and electronic repair shops Reupholstery and furniture repair Other repair shops and related services	# # # #	## ## ## ##	# # # #	# # # #	1 5 9 13	(D) (D) 418 1 9 77	(D) (D) 93 559	(D) (D) 21 149	(D) (D) 16 78		
78, 79	Amusement and recreation services, including motion pictures	#	#	#	Ħ	27	7 314	2 123	421	291		
781, 2 783 792	Motion picture production, distribution, and services	#	## ## ##	##	## ## ##	5	1 032	159	32	39		
793 79 ex. 7 9 2, 3	Bowling alleys and billiards and pool establishments Commercial sports and other amusement and recreation services	#	#	#	#	3 19	1 563 4 719	560 1 404	144 245	92 160		
80, ex. 806	Health services, except hospitals	#	#	#	Ħ	200	36 720	17 874	3 995	852		
801 802 803	Offices of physicians Offices of dentists Offices of osteopathic physicians	#	†† †† ††	# # #	# # # #	110 61	23 174 9 497	11 949 4 166	2 650 945	404 312		
8041 8042 805	Offices of chiropractors Offices of optometrists Nursing and personal care facilities Other health services	# # # #	## ## ## ##	#	†† ††	4 6 1	(D) 753 (D)	(D) 273 (D)	(D) 68 (D)	(D) 18 (D)		
804 9 , 807, 8, 9	Other health services	#	Ħ	#	#	18	2 037	877	193	(D) 62		
81	Legal services	#	#	#	#	38	4 539	1 560	378	129		
823, 4, 9 891	Selected educational services Engineering, architectural, and surveying services	#	#	#	#	3 20	(D) 4 749	(D) 2 364	(D) 462	(D) 118		
893	Accounting, auditing, and bookkeeping services	Ħ	Ħ	Ħ	Ħ	19	1 980	953	250	63		
83, 892, 9	Social and other services	#	#	#	#	11	2 626	926	223	86		
83 8 9 2, 9	Social servicesOther services	**	**	**	**	6 5	2 413 213	824 102	201 22	78 8		
	HOWARD COUNTY											
7.0	Total	#	#	#	#	722	298 177	116 972	27 314	7 463		
70 7011	Hotels, motels, and other lodging places Hotels, motor hotels, and motels	#	#	#	#	23 21	(D)	(D)	(D)	(D)		
7011 pt. 7011 pt. 702, 3, 4	Hotels	# # #	†† †† ††	†† †† ††	 	4 17 2	(D) (D) (D)	(D) (D) (D)	(D) (D) (D)	(D) (D) (D)		
72	Personal services	#	Ħ	Ħ	Ħ	60	10 946	4 172	878	459		
721 7215 721 ex. 7215	Laundry, cleaning, and garment services Coin-operated laundries and dry cleaning Other laundry, cleaning, and garment services	†† †† ††	## ##	†† †† ††	# #	18 6 12	3 3 9 0 47 9 2 911	967 113 854	248 26 222	112 18 94		
7211 7216 Other 721	Power laundries, family and commercial* Dry-cleaning plants, except rug cleaning* Laundry and cleaning services, n.e.c.*	**	**	**	**	1 8 3	(D) (D) (D)	(D) (D)	(D) (D) (D)	(D) (D)		
722 723, 4	Photographic studios, portrait	11	†† **	#	##	5 31	(D) 3 438	(D) 1 877	(D) 402	(D) 215		
723 724	Barber shops	†† †† ††	## ## ##	## ## ##	##	27 4	3 251 187	1 806 71	389 13	208 7		
725 726 72 9	Shoe repair, shoe shine, and hat-cleaning shops	†† †† ††	## ## ##	# #	##	1 5	(D) (D) 202	(D) (D) 61	(D) (D) 13	(D) (D) 7		
73 731	Business services	11	†† ††	#	#	195 5	85 532 284	35 397 117	8 427 28	2 401		
734 737 7392 7394 Other 73	Advertising	#######################################	## ## ## ##	#######################################	# # # # # #	30 24 52 12	5 281 (D) 25 822 (D)	2 432 (D) 10 624 (D)	549 (D) 2 6 9 7 (D)	669 (D) 478 (D) (D)		
75	Other business services	H	##	†† ††	†† ††	72 54	(D) 11 711	(D) 3 396	(D) 815	(D) 238		
751 752	Automotive rental and leasing, without driversAutomobile parking		tt		##	8	2 136 (D)	519 (D)	147 (D)	44 (D)		
752 753 7538 7531	Automotive repair shops	# # # # # # # # # # # # # # # # # # #	## ## ## ## ##	## ## ## ## ##	†† 	40 17	8 573 3 748	2 589 1 207	5 9 5 274	(D) 175 82 45 48 (D)		
7531 7534, 5, 9 754	Other automotive repair shops	#	†† ††	# #	##	11 12 6	1 941 2 884 (D)	601 781 (D)	135 186 (D)	45 48 (D)		

followed by	Δ, see appendix F]		All establis	shments			Establ	ishments with	payroll	
SIC code	Geographic area and kind of business or operation			Unincor busines opera	ses or					Paid employees
		Number	Receipts (\$1,000)	Individual proprie- torships (number)	Partner- ships (number)	Number	Receipts (\$1,000)	Annual payroll (\$1,000)	First quarter payroll (\$1,000)	for pay period including March 12 (number)
	HOWARD COUNTY—Con.									
76	Miscellaneous repair services	#	Ħ	Ħ	Ħ	20	6 3 09	1 439	386	118
762 7622	Electrical and electronic repair shops	#	#	#	#	5	(D) (D)	(D) (D) (D)	(D) (D)	(D) (D)
7623, 9 764 763, 9	Other electrical and electronic repair shops	# # # #	# # #	# # #	†† †† ††	2 2 13	(D) (D) 3 858	(D) (D) 902	(D) (D) 244	(D) (D) (D) (D) 75
78, 7 9	Amusement and recreation services, including motion pictures	#	Ħ	Ħ	Ħ	38	19 683	4 210	518	347
78 1, 2 7 8 3	Motion picture production, distribution, and services Motion picture theaters	†† ††	##	†† ††	##	2	(D)	(D)	(D) (D)	(D)
7 92 793 7 9 ex. 79 2 ,	Producers, orchestras, and entertainers	†† †† †† ††	## ## ##	##	#	2 2 32	(D) (D) 13 642	(D) (D) 3 400	(D) (D) 417	(D) (D) (D) 269
3 80, ex. 806	Health services, except hospitals	#	Ħ	#	#	189	61 797	27 497	6 471	1 604
801	Offices of physicians		††		++	105	35 671	17 795	4 186	712
802 803 8041	Offices of dentists Offices of osteopathic physicians Offices of chiropractors	 	# # #	## ## ## ## ##	†† †† ††	45 - 2	7 210 - (D)	2 420 (D)	631 (D)	198 (D) 16
8042 805 8049, 807,	Offices of optometrists Nursing and personal care facilities	# # # # # # #	#	# # #	# #	7 3 27	786 (D) 9 312	209 (D) 2 281	56 (D) 506	16 (D) 160
8 , 9 81	Legal services		Ħ	#	#	42	5 559	1 807	355	124
823, 4, 9	Selected educational services		#	#	#	8	(D)	(D)	(D)	(D)
891	Engineering, architectural, and surveying services	#	#	Ħ	Ħ	36	37 2 55	14 313	3 744	5 3 9
893	Accounting, auditing, and bookkeeping services	#	#	#	#	31	3 712	1 696	374	112
8 3, 892, 9	Social and other services		#	Ħ	Ħ	26	5 337	2 27 5	533	246
83 8 92, 9	Social servicesOther services	**	**	**	::	17	2 997 2 340	1 320 955	299 234	219 27
	MONTGOMERY COUNTY									
	Total	#	Ħ	#	#	5 066	3 033 917	1 213 986	290 413	66 872
70	Hotels, motels, and other lodging places		#	"	#	32	65 901	18 361	4 745	2 634
7011 7011 pt.	Hotels, motor hotels, and motels		#	##	11	28	65 572 38 618	18 302 11 207	4 736 3 169	2 626 1 666
7011 pt. 7011 pt.	Hotels, 25 guestrooms or moreHotels, less than 25 guestrooms	**	# #	**	##	7 1	(D) (D)	(D) (D)	(D) (D)	(D) (D)
7011 pt. 7011 pt. 7011 pt.	Motels, motor hotels, and tourist courts	##	#	#	#	20 12 8	26 954 (D) (D)	7 095 (D) (D)	1 567 (D) (D)	960 (D) (D)
702, 3, 4 703	Other lodging places Trailering parks and camps	##	#	†† ††	#	4 2	329 (D)	59 (D) (D)	9 (D)	8 (D) (D)
702, 4 72	Rooming, boarding, and membership lodging	# #	#	#	#	446	(D) 88 181	(D) 35 282	(D) 8 341	(D) 3 967
721	Laundry, cleaning, and garment services	++	††	tt	11	120	29 587	10 252	2 393	1 081
7215 721 ex. 7215	Coin-operated laundries and dry cleaning Other laundry, cleaning, and garment services	#	#	#	##	15 105	7 415 22 172	1 526 8 726	2 020	126 955
7211 7216 Other 721	Power laundries, family and commercial*	**	**	**	**	5 67 33	900 (D) (D)	308 (D) (D)	69 (D) (D)	52 (D) (D)
7212 7213	Garment pressing and agents for laundries and dry cleaners Linen supply*	**	**	**	**	13	2 120 (D)	827 (D)	173	84
7217 7218 7214, 9	Carpet and upholstery cleaning	**	**	**	**	10	2 033	701 - 154	(D) 174 - 35	(D) 90 15
7214, 9	Photographic studios, portrait	++	††	++	++	16	(D)	(D)	(D)	(D)
723, 4 723	Beauty and barber shops	##	#	## ##	#	230 215	29 510 28 692	15 723 15 367	3 573 3 494	1 867 1 821
724 725	Barber shopsShoe repair, shoe shine, and hat-cleaning shops	††	†† ††	tt	††	15	81 8 93 8	356 377	79 86	46 35
726 729	Funeral service and crematories	++	#	#	#	13 5 8	(D) (D)	(D) (D)	(D) (D)	(D) (D)

1011011	by A, see appendix ()		All establi	shments			Establ	ishments with	payroll	
SIC cod	e Geographic area and kind of business or operation			busines	porated sses or ations					Paid employees
		Number	Receipts (\$1,000)	Individual proprie- torships (number)	Partner- ships (number)	Number	Receipts (\$1,000)	Annual payroll (\$1,000)	First quarter payroll (\$1,000)	for pay period including March 12 (number)
	MONTGOMERY COUNTY—Con.									
73	Business services	Ħ	#	Ħ	Ħ	1 295	1 566 316	571 7 55	132 578	31 248
731 7311 7312 7313 7319	Advertising	##	##	##	#	62 42 5 7 8	36 278 20 159 905 (D) (D)	15 743 9 788 281 (D) (D)	3 462 2 073 59 (D) (D)	667 410 21 (D) (D)
734 7341 7342 7349	Services to dwellings and other buildings	##	##	## ##	# #	133 2 19 112	39 033 (D) (D) 31 275	23 160 (D) (D) 19 657	5 254 (D) (D) 4 421	3 494 (D) (D) 3 278
737 7372 7374 7379	Computer and data processing services	##	##	##	# #	213 95 56 62	916 758 (D) 290 244 (D)	297 086 (D) 84 933 (D)	67 937 (D) 20 139 (D)	11 287 (D) 3 951 (D)
7392 7394	Management, consulting, and public relations services Equipment rental and leasing services	#	#	#	#	433 54	292 659 51 376	126 515 8 808	29 567 2 058	5 778 572
Other 73 732 7331 7332 7333 7339	Other business services Credit reporting, collection agencies Direct mail advertising services Blueprinting and photocopying services Commercial photography, art, and graphics. Stenographic services; and reproduction services, n.e.c.	##	#	##	##	400 13 14 11 64 20	230 212 (D) (D) (D) 16 398 2 593	100 443 (D) (D) (D) 6 652 1 058	24 300 (D) (D) (D) 1 764 259	9 450 (D) (D) (D) 413 87
736 7361 7362 7369	Personnel supply services	**	:: ::	**	**	83 55 27 1	27 149 11 729 (D) (D)	17 690 6 552 (D) (D)	4 532 1 671 (D) (D)	2 516 446 (D) (D)
7391 7397 7393 7395 7399 pt. 7399 pt. 739, 7396 7399 pt.	Research and development laboratories Testing laboratories and facilities Detective agencies and protective services Photofinishing laboratories Sign painting shops Interior designing Telephone answering services Other business services, n.e.c.	**	 	**	**	40 4 33 13 3 20 7 75	104 169 (D) 23 071 (D) 308 2 707 2 249 (D)	40 789 (D) 14 788 (D) 62 612 942 (D)	9 446 (D) 3 493 (D) 9 160 244 (D)	2 806 (D) 2 090 (D) 3 53 146 (D)
7 5	Automotive repair, services, and garages	Ħ	#	Ħ	Ħ	262	74 983	22 856	4 835	1 528
751	Automotive rental and leasing, without drivers	Ħ	#	Ħ	#	15	(D)	(D)	(D)	(D)
752 7523 7525	Automobile parking	# #	#	#	##	11 4 7	(D) (D) 712	(D) (D) 322	(D) (D) 75	(D) (D) 29
753 7538 7538 pt. 7538 pt. 7531	Automotive repair shops	# #	##	## ## **	##	218 111 110 1 50	60 046 24 953 (D) (D) (D)	19 467 7 968 (D) (D) (D)	4 277 1 768 (D) (D) (D)	1 205 519 (D) (D) (D)
7534, 5, 9 7534 7535	Tire retreading and repair shops	#	#	#	#	57 1 7	(D) (D) 2 761	(D) (D) 753	(D) (D) 170	(D) (D) 88
7539 pt. 7539 pt. 7539 pt.	Paint shops Auto electrical and fuel system services Radiator repair Glass replacement and repair	**	**	**	**	9 13	1 729 3 718	451 1 136	97 277	-
7539 pt. 7539 pt. 7539 pt. 7539 pt. 7539 pt.	Brake, front end, and wheel alignment	**	**	::	**	6 4 14 3	2 150 2 913 4 984 (D)	787 789 1 756 (D)	156 144 416 (D)	31 72 39 34 95 (D)
754 7542 7549	Automotive services, except repair	#	#	#	#	18 9 9	3 988 1 792 2 196	1 407 775 632	285 174 111	223 172 51
7 6	Miscellaneous repair services	Ħ	#	Ħ	Ħ	168	52 297	16 891	3 926	1 086
762 7622 7623, 9 7623 7629	Electrical and electronic repair shops Radio and TV repair shops Other electrical and electronic repair shops Refrigeration and air-conditioning repair shops Electrical and electronic repair shops, n.e.c.	##	##	##	##	68 31 37 8 29	25 255 (D) (D) (D) (D)	7 906 (D) (D) (D) (D)	1 868 (D) (D) (D) (D)	455 (D) (D) (D) (D)
764	Reupholstery and furniture repair	#	#	#	#	32	(D)	(D)	(D)	(D)
763, 9 763 769 7652 7694 7699	Other repair shops and related services	##	# #	##	# ##	68 4 64 9 2 53	(D) 374 (D) (D) (D) 12 493	(D) 164 (D) (D) (D) 4 025	(D) 34 (D) (D) (D) 945	(D) 13 (D) (D) (D) 273

		All establishments Establishments with payroll Unincorporated								
SIC code	Geographic area and kind of business or operation			Unincor busines opera	ses or					Paid employees
		Number	Receipts (\$1,000)	Individual proprie- torships (number)	Partner- ships (number)	Number	Receipts (\$1,000)	Annual payroll (\$1,000)	First quarter payroll (\$1,000)	for pay period including March 12 (number)
	MONTGOMERY COUNTY—Con.									
78, 7 9	Amusement and recreation services, including motion pictures_	Ħ	#	Ħ	Ħ	207	64 032	20 162	4 345	2 419
781, 2	Motion picture production, distribution, and services	tt	#	##	† †	33	(D)	(D)	(D)	(D)
78 3 7832 78 33	Motion picture theaters	##	##	#	##	23 23	(D) (D)	(D) (D)	(D) (D)	(D) (D)
792 7922	Producers, orchestras, and entertainersTheatrical producers (except motion picture) and miscellaneous	#	##	Ħ	Ħ	18	4 988	1 744	544	232
7929	theatrical services	**		**	**	6 12	(D) (D)	(D) (D)	(D) (D)	(D) (D)
79 3 79 3 2 7933	Bowling alleys and billiards and pool establishments Billiard and pool establishments Bowling alleys	# # #	##	#	# # #	14 4 10	(D) (D) (D)	(D) (D)	(D) (D) (D)	(D) (D) (D)
79 ex. 792,	Commercial sports and other amusement and recreation services _	#	##	Ħ	Ħ	119	(D)	(D)	(D)	(D)
794 7941 7948	Commercial sports Professional sports clubs, managers, promoters Racing, including track operation	# # #	#####	#	#	3	(D) (D)	(D) (D)	(D) (D)	(D) (D)
79 ex. 792, 3, 4	Other amusement and recreation services	#	tt	Ħ	Ħ	116	33 195	12 105	2 285	1 387
791 7992 799 3	Dance halls, studios, and schools Public golf courses Coincoperated amusement device operators	**	**	**	**	13 1 20	806 (D) (D)	270 (D) (D)	70 (D) (D)	47 (D) (D)
7996 7997	Coin-operated amusement device operators Amusement parks Membership sports and recreation clubs	**	**	**	**	34.	21 452	8 031	1 505	761
7999 7999 pt. 7999 pt. 7999 pt.	Amusement and recreation services, n.e.c. Concession operators of amusement devices, rides Carnivals, circuses, and fairs Other commercial recreation and amusements	**	**	::	**	48 1 - 47	9 029 (D) - (D)	3 275 (D) - (D)	588 (D)	506 (D) (D)
80, ex. 806	Health services, except hospitals	#	#	Ħ	Ħ	1 533	400 828	182 475	45 793	9 106
801 802	Offices of physicians	#	# #	#	## ##	841 442	2 3 7 012 69 545	117 272 26 496	30 241 6 358	3 779 1 724
80 3 8041 8042	Offices of osteopathic physicians Offices of chiropractors Offices of optometrists	# # # #	##	##	#	1 8 26	(D) (D) (D)	(D) (D)	000	(D) (D) (D)
805	Nursing and personal care facilities	##	##	#	#	21	(D)	(D)	(D)	(D)
8049, 807, 8, 9	Other health services	##	#	tt	tt	194	(D)	(D)	(D)	(D)
807 8071 8072 8049, 808, 9	Medical and dental laboratories Medical laboratories Dental laboratories Other health services, n.e.c.	# # #	#######################################	## ##	# # # #	72 28 44 122	(D) 13 376 (D) 27 126	(D) 4 421 (D) 10 717	(D) 1 066 (D) 2 616	(D) 353 (D) 743
81	Legal services	#	#	Ħ	Ħ	446	98 274	37 627	9 058	1 783
823, 4, 9	Selected educational services	Ħ	Ħ	Ħ	Ħ	3 5	14 478	5 0 61	1 281	424
82 3 824 829	Libraries and information centers Correspondence schools and vocational schools Schools and educational services, n.e.c	**	**	**	**	1 8 26	(D) 7 267 (D)	2 137 (D)	(D) 633 (D)	(D) 197 (D)
891	Engineering, architectural, and surveying services	Ħ	#	Ħ	Ħ	278	514 218	260 581	64 776	10 298
891 pt. 891 pt. 891 pt.	Architectural services Engineering services Surveying services	**	**	**	**	55 205 18	33 689 477 391 3 138	14 515 244 483 1 583	3 612 60 758 406	701 9 490 107
893	Accounting, auditing, and bookkeeping services	#	#	#	Ħ	254	71 084	32 799	8 042	1 548
83 , 89 2 , 9	Social and other services	#	Ħ	#	Ħ	110	23 325	10 136	2 693	831
83 835 832, 3, 6, 9 892, 9	Social services Child day care services Other social services. Other services	**	**	**	**	58 38 20 52	10 287 5 243 5 044 13 038	4 606 2 735 1 871 5 530	1 039 640 399 1 654	535 367 168 296

			All establi	shments	nincorporated					
SIC code	Geographic area and kind of business or operation			Unincor busines opera	sses or					Paid employees
		Number	Receipts (\$1,000)	Individual proprie- torships (number)	Partner- ships (number)	Number	Receipts (\$1,000)	Annual payroll (\$1,000)	First quarter payroll (\$1,000)	for pay period including March 12 (number)
	PRINCE GEORGE'S COUNTY									
	Total	Ħ	#	Ħ	#	2 908	1 27 8 589	493 0 78	115 992	34 426
70	Hotels, motels, and other lodging places	Ħ	Ħ	Ħ	Ħ	38	34 861	9 207	2 066	1 188
7011 7011 pt.	Hotels, motor hotels, and motels Hotels Hotels, 25 guestrooms or more	#	#	#	#	33 12 11	34 265 (D) (D)	9 052 (D) (D)	2 032 (D) (D)	1 170 (D)
7011 pt. 7011 pt. 7011 pt.	Hotels, less than 25 guestrooms Motels, motor hotels, and tourist courts Motels, tourist courts	:: !!	#	:: !!	#	1 21	(D) (D)	(D) (D)	(D) (D)	(D) (D) (D) (D) 262 (D)
7011 pt. 7011 pt.	Motor hotels	••	**	**	**	19 2	9 292 (D)	2 352 (D)	540 (D)	(D)
702, 3, 4 703 702, 4	Other lodging places Trailering parks and camps Rooming, boarding, and membership lodging	#	# # #	#	#	5 3 2	596 (D) (D)	155 (D) (D)	34 (D) (D)	18 (D) (D)
72	Personal services	Ħ	#	Ħ	Ħ	392	80 119	2 7 836	6 578	3 475
721 7215 721 ex. 7215	Laundry, cleaning, and garment services	# # #	##	#	#	134 24 110	44 734 11 914 32 820	13 059 1 616 11 443	3 131 405 2 726	1 359 144 1 215
7211 7216 Other 721	Power laundries, family and commercial*	**	**	**	**	6 83 21	511 13 877 18 432	174 5 006 6 263	38 1 176 1 512	22 595 598
7212 7213	Garment pressing and agents for laundries and dry cleaners	**	1	**	**	7	401	110	16	14
7217 7218 7214, 9	Carpet and uphoistery cleaning	**	**	**	**	9 4 1	(D) 16 509 (D)	(D) 5 664 (D)	(D) 1 390 (D)	(D) 535 (D)
722	Photographic studios, portrait	††	††	tt	#	12	1 906	479	124	144
723, 4 723 724	Beauty and barber shops	## ##	##	# #	# #	184 167 17	17 030 16 252 778	9 168 8 700 468	2 041 1 942 99	1 264 1 212 52
725 726 729	Shoe repair, shoe shine, and hat-cleaning shops Funeral service and crematories Miscellaneous personal services	## ## ##	†† †† ††	# # #	## ## ##	7 10 45	1 397 4 244 10 808	573 1 233 3 324	141 239 902	57 94 557
73	Business services	#	#	#	#	563	522 958	210 745	50 390	14 628
731 7311	Advertising	##	#	##	! !	9	(D) (D)	(D) (D)	(D) (D)	(D) (D)
7312 7313 7319	Outdoor advertising services Radio, TV, publishers' advertising representatives Advertising, n.e.c.	**	**	**	**	1	(D) (D)	(D) (D)	(D) (D) (D)	(D) (D) (D)
734 7341	Services to dwellings and other buildings	#	#	!!	##	95	19 238	10 166	2 151	1 477
7342 7349	Disinfecting and exterminating services Cleaning and maintenance services, n.e.c.	**	**	**	**	15 80	5 822 13 416	2 198 7 968	526 1 625	170 1 307
737 7372 7374 7379	Computer and data processing services	## ##	## ##	#	#	104 51 34	(D) 95 361 (D)	(D) 43 701 (D)	(D) 12 548 (D)	(D) 2 526 (D) (D)
7399 7392 7394	Computer related services, n.e.c. Management, consulting, and public relations services Equipment rental and leasing services	#	##	#	##	19 92 60	(D) 46 604 (D)	(D) 20 622 (D)	(D) 4 612 (D)	971 (D)
Other 73 732	Other business services	##	##	#	#	203	214 455	84 241	19 205	7 284
7331 7332	Credit reporting, collection agencies Direct mail advertising services Blueprinting and photocopying services	**	**	**	**	17 21 6	10 164 22 059 (D)	4 335 9 491 (D)	993 2 140 (D)	329 810 (D) 211
7333 7339	Commercial photography, art, and graphics		**	**	**	22 7	8 798 (D)	3 867 (D)	1 006 (D)	211 (D)
736 7361 7362 7369	Personnel supply services Employment agencies Help supply services Facilities management services	**	**	**	**	27 10 13 4	39 644 1 729 11 102 26 813	21 422 671 6 710 14 041	5 072 180 1 511 3 381	2 453 54 1 812 587
7391 7397	Research and development laboratories	**	**	**	**	10	(D) (D)	(D) (D)	(D) (D)	(D)
7393 7395 7399 pt.	Detective agencies and protective services	**	**	**	**	27 8 3	(D) (D) 1 271	(D) (D) 610	(D) (D) 143	(D) (D) (D) (D) 40
7399 pt. 7399 pt. 735, 7396,	Interior designing Telephone answering services Other business services, n.e.c.	**	**	**	**	3 8 41	1 028 1 610 22 308	263 724 11 722	64 193 2 383	17 86 883
7399 pt.	5 20011033 30111033, 11.0.0.					41	22 308	11 /22	2 303	003

			All establis	shments			Establ	ishments with	payroll	
SIC code	Geographic area and kind of business or operation			Unincor busines opera	ses or					Paid employees
		Number	Receipts (\$1,000)	Individual proprie- torships (number)	Partner- ships (number)	Number	Receipts (\$1,000)	Annual payroll (\$1,000)	First quarter payroll (\$1,000)	for pay period including March 12 (number)
	PRINCE GEORGE'S COUNTY—Con.									
75	Automotive repair, services, and garages	Ħ	Ħ	Ħ	Ħ	272	92 382	23 129	5 646	1 761
751	Automotive rental and leasing, without drivers	tt	##	††	##	23	(D)	(D)	(D)	(D)
752 7523 7525	Automobile parking Parking lots Parking structures	<u>††</u>	##	##	##	4 4 -	(D) (D)	(D) (D)	(D) (D)	(D) (D)
753 7538	Automotive repair shopsGeneral automotive repair shops	##	<u>#</u>	#	#	222 111	(D) 26 287	(D) 7 049	(D) 1 597	(D) 519
7538 pt. 7538 pt. 7531	General automotive repair shops, except diesel Diesel repair shops Top and body repair shops	**	:: tt	** ††	** ††	108 3 55	(D) (D) 14 590	(D) (D) 4 301	(D) (D) 1 091	(D) (D) 311
7534, 5, 9	Other automotive repair shops	11	!!	<u>;;</u>	#	56	(D)	(D)	(D)	
7534 7535 7539 pt.	Tire retreading and repair shops Paint shops Auto electrical and fuel system services	**	**	**	**	1 9 7	(D) (D) (D)	0000	000	000
7539 pt. 7539 pt. 7539 pt.	Radiator repair Glass replacement and repair Brake, front end, and wheel alignment	**	**	**	**	7 7 5	(D) 2 742	677	(D) (D) 137 (D)	(D) 38
7539 pt. 7539 pt.	Exhaust system services (muffler shops) Transmission repair shops	**	**	**	**	5 12	(D) 2 148 (D)	(D) 377 (D)	76 (D)	(D) (D) (D) (D) 38 (D) 32 (D) 24
7539 pt.	Other automotive repair shops, n.e.c					23	1 137 (D)	296 (D)	78 (D)	
754 7542 7549	Car washesOther automotive services	**	<u>!!</u>	#	##	11 12	(D) 2 732	(D) 813	(D) 198	(D) (D) 69
76	Miscelianeous repair services	#	Ħ	Ħ	Ħ	167	47 421	17 032	3 895	1 114
762 7622	Electrical and electronic repair shops	# #	#	# #	## !!	64 28	18 642 6 653	7 394 2 307	1 746 542	505 169
7623, 9 7623 7629	Other electrical and electronic repair shops	##	#	##	##	36 12 24	11 989 3 864 8 125	5 087 1 406 3 681	1 204 358 846	336 92 244
764	Reupholstery and furniture repair	++	##	tt	++	25	2 830	996	197	77
763, 9 763	Other repair shops and related services Watch, clock, and jewelry repair Miscellaneous repair and related services	##	<u>!!</u>	<u>::</u>	<u>::</u>	78 3	25 949 76	8 642 19	1 952	532 3
769 7692 7694	Welding repairArmature rewinding shops	::	**	**	**	75 4 1	25 873 1 049 (D)	8 623 433 (D)	1 945 105 (D)	529 30 (D) (D)
7699	Repair shops and related services, n.e.c.	**	**	**	**	70	(D)	(D)	(D)	
78, 7 9 781, 2	Amusement and recreation services, including motion pictures. Motion picture production, distribution, and services	#	#	#	#	142 9	128 447 20 919	3 0 3 4 6	6 799	3 012 52
783	Motion picture theaters	"	#	±± ,	#	22	12 136	1 872	414	335
7832 7833	Motion picture theaters, except drive-in	**	**	**	**	15 7	10 843 1 293	1 536 336	363 51	297 38
792 7922	Producers, orchestras, and entertainers Theatrical producers (except motion picture) and miscellaneous	†† **	## **	†† **	††	6	2 220	378	82	32
7929	theatrical services Bands, orchestras, actors, and other entertainers and entertainment groups			**		2	(D) (D)	(D) (D)	(D) (D)	(D) (D)
793 7932 7933	Bowling alleys and billiards and pool establishments Billiard and pool establishments Bowling alleys	# # #	# # #	†† †† ††	†† †† ††	20 5 15	8 056 374 7 682	2 208 112 2 096	588 31 557	348 19 329
79 ex. 792,	Commercial sports and other amusement and recreation services _	##	++	††	††	85	85 116	24 971	5 509	2 245
794 7941 7948	Commercial sports Professional sports clubs, managers, promoters Racing, including track operation	# #	##	## ## ##	†† †† ††	18 3 15	61 250 (D) (D)	18 341 (D) (D)	4 586 (D) (D)	1 692 (D) (D)
79 ex. 792, 3, 4	Other amusement and recreation services	#	††	##	††	67	23 866	6 630	923	553
791 7992	Dance halls, studios, and schools Public golf courses	**	**	**	**	8 2	(D) (D)	(D) (D)	(D) (D)	(D) (D) 80
7993 7996 7997	Coin-operated amusement device operators Amusement parks Membership sports and recreation clubs	**	**	**	**	16 1 16	6 839 (D) (D)	726 (D) (D)	158 (D) (D)	(D) (D)
7999 7999 pt.	Amusement and recreation services, n.e.c Concession operators of amusement devices, rides	**	**	**	**	24 2	6 753 (D)	1 124 (D)	224 (D)	172 (D)
7999 pt. 7999 pt.	Carnivals, circuses, and fairsOther commercial recreation and amusements	**	**	**	**	22	(D)	(D)	(D)	(D)

			All establi	shments			Establ	ishments with	payroll	
SIC code	Geographic area and kind of business or operation			busine	porated sses or ations					Paid employees
		Number	Receipts (\$1,000)	Individual proprie- torships (number)	Partner- ships (number)	Number	Receipts (\$1,000)	Annual payroll (\$1,000)	First quarter payroll (\$1,000)	for pay period including March 12 (number)
	PRINCE GEORGE'S COUNTY—Con.									
80, ex. 806	Health services, except hospitals	Ħ	#	#	Ħ	861	223 0 56	101 790	25 044	5 192
801 802	Offices of dentists	#	#	#	#	492 258	140 578 44 133	69 172 16 146	17 251 3 998	2 498 1 127
803 8041 8042	Offices of osteopathic physicians	## ## ## ##	## ## ## ##	# # # # #	##	7 26	691 4 252	215 1 271	55 284	14 92
805	Nursing and personal care facilities	Ħ	++	##	††	10	16 403	8 517	1 872	1 034
8049, 807, 8, 9 807	Other health services Medical and dental laboratories	#	#	#	†† ++	68 18	16 999 4 2 3 1	6 469 1 3 59	1 584 389	427
8071 8072	Medical laboratories	# # #	##	#	# #	8 10	2 163 2 068	861 498	269 120	113 61 52
8049, 808, 9	Other health services, n.e.c.	11	#	#	++	50	12 768	5 110	1 195	314
81	Legal services	Ħ	#	#	#	203	41 644	15 404	4 050	816
823, 4, 9 823	Selected educational services	**	**	#	#	23	(D) (D)	(D)	(D)	(D)
823 824 829	Correspondence schools and vocational schools Schools and educational services, n.e.c	**	**	::	**	11 11	4 805 (D)	1 915 (D)	477 (D)	168 (D)
891	Engineering, architectural, and surveying services	#	#	#	#	74	72 495	40 806	7 745	1 796
891 pt. 891 pt. 891 pt.	Architectural services	**	**	**	**	16 46 12	7 255 (D) (D)	2 628 (D) (D)	648 (D) (D)	125 (D) (D)
893	Accounting, auditing, and bookkeeping services	Ħ	Ħ	#	Ħ	87	20 130	9 826	2 118	555
83, 892, 9	Social and other services	Ħ	Ħ	#	Ħ	86	(D)	(D)	(D)	(D)
83 835 832, 3, 6, 9	Social services Child day care services Other social services	**	**	**	**	80 64 16	(D) (D) (D)	(D) (D)	(D) (D) (D)	(D) (D) (D) 16
892, 9	Other services	**	••	**	**	6	711	283	`5Ó	`16
	WASHINGTON COUNTY (Coextensive with Hagerstown, Md., SMSA; see table 4a.)									
	WICOMICO COUNTY									
	Total	#	Ħ	#	#	397	94 686	38 357	9 444	2 789
70 7011	Hotels, motels, and other lodging places	#	#	# #	#	13 12	6 382 (D) (D)	1 555 (D) (D)	(D) (D)	(D)
7011 pt. 7011 pt. 702, 3, 4	Hotels	#	## ##	#	#	1 11 1	(D) (D) (D)	(D) (D) (D)	(D) (D) (D)	(D) (D) (D)
72	Personal services	#	#	Ħ	#	53	7 428	2 793	632	388
721 7215 721 ev	Laundry, cleaning, and garment services Coin-operated laundres and dry cleaning Other laundry, cleaning, and garment services	# #	#	#	#	7 1 6	3 607 (D)	1 466 (D) (D)	343 (D) (D)	199 (D) (D)
721 ex. 7215 7211	Power laundries, family and commercial*	**	**	**	**	2	(D) (D)	(D) (D)		
7216 Other 721	Dry-cleaning plants, except rug cleaning*	**	**	**	**	1	985	3 57	(D) (D) 104	(D) (D) 31
722 723, 4	Photographic studios, portrait	#	#	#	†† ††	5 2 5	390 1 515	67 740	13 168	109
72 3 724	Beauty and barber shops Beauty shops Beauty shops Barber shops	# #	#	#	#	23 2	(D) (D)	(D) (D)	(D) (D)	(D) (D)
725 726 729	Shoe repair, shoe shine, and hat-cleaning shops	##	##	# # #	##	1 3 12	(D) 1 100 (D)	(D) 267 (D)	(D) 57 (D)	(D) 19 (D)
73 731	Business services	#	#	#	#	59	12 133	4 159	996	384
731 734 737 7392 7394 Other 73	Advertising	#	# # # # # #	##	# # # # # # #	4 14 5 7 4	(D) 2 062 2 741 1 236 601	(D) 797 1 044 478 133	(D) 158 265 142 28	(D) 96 68 24 14
Ou 101 /3	Other business services	1 #	11	11	Π	25	(D) i	(D)	(D)	(D)

WICOMICO COUNTY—Con. WICOMICO COUNTY—Con. WICOMICO COUNTY—Con. WICOMICO COUNTY—Con. WICOMICO COUNTY—Con. The payoli (\$1,000) William Receipts (\$1,000) William William Receipts (\$1,000) William Receipts (\$1,000) William Receipts (\$1,000) William Receipts (\$1,000) William William		A, see appendix ()		All establis	shments			Establ	ishments with	payroll	
WICOMICO COUNTY Con. WICOMICO COUNTY	SIC code	Geographic area and kind of business or operation			busines	sses or					Paid employees
Automotive repair, services, and garages			Number		proprie- torships	ships	Number		payroll	quarter payroll	for pay period including March 12 (number)
Automotive rental and leasing, without drivers		WICOMICO COUNTY—Con.									
Automobile parking	75	Automotive repair, services, and garages	#	Ħ	#	Ħ	32	6 757	1 869	411	169
Automotive repair shops	752	Automobile parking		#	#	i tt	-	-	-	-	19
Automotive services, except repair	753 7538	Automotive repair shopsGeneral automotive repair shops		†† ††	#	#	7	1 368	340	72	124 31 56
Fee	7534, 5, 9	Other automotive repair shopsAutomotive services, except repair	 	#	#	††	8	1 557	446	103	56 37 26
Facility											113
78, 79	7622	Radio and TV repair shops	tt	# # #	11	t†	3	135	24	3	40 3 37
781, 2	764	Reupholstery and furniture repair	#	†† ††	#	††	2	(D)			(D) (D)
Bowling alleys and billiards and pool establishments							17	(D)	(D)	(D)	(D)
Bowling alleys and billiards and pool establishments	783 792	Motion picture theaters	#	# # #	#	††	-	(D)	-	(D)	(D)
801 Offices of physicians	793 79 ex. 792,	Bowling alleys and billiards and pool establishments	##	††	#	††		(D) (D)	(D) (D)	(D) (D)	(D) (D)
802 Offices of dentists	80, ex. 806	Health services, except hospitals	#	#	#	Ħ	126	39 649	19 967	5 028	1 016
8041 8042 Offices of chiropractors Offices of potentrists Nursing and personal care facilities 805 806 807 Nursing and personal care facilities 11 11 11 11 11 11 11 11 11 11 11 11 11	802	Offices of dentists	#	#	#	l tt					385 135
8, 9 81 Legal services	8041 8042	Offices of chiropractors	#	†† ††	††	l tt	5	2 087	742	168	38
81 Legal services	8049, 807,	Nursing and personal care facilities		†† ††	1 11	††	2 9	(D) (D)	(D) (D)	(D) (D)	(D) (D)
891 Engineering, architectural, and surveying services †† †† †† †† †† †† †† †† †† †† †† †† †† †† †† †† †† †† †† †† †† †† †† †† †† †† †† †† †† †† †† †† †† †† †† †† †† †† †† †† †† †† †† †† †† †† †† †† †† †† †† †† †† †† †† †† †† †† †† †† †† †† †† †† †† †† †† †† †† †† †† †† †† †† †† †† †† †† †† †† †† †† †† †† †† †† †† †† †† †† †† †† †† †† †† †† †† †† †† †† †† †† †† †† †† † † †		Legal services	#	#	#	#	32	6 233	2 765	765	153
893 Accounting, auditing, and bookkeeping services											(D)
83, 892, 9 Social and other services											67 104
83 892, 9 Social services						1					44
	83 892, 9		**		1			(D) (D)	(D) (D)	(D) (D)	(D) (D)
WORCESTER COUNTY		WORCESTER COUNTY									
Total		Total	#	Ħ	#	#	319	80 514	21 633	3 525	2 099
							1				1 206
7011 pt. Hotels	7011 pt. 7011 pt.	Hotels	#	## ##	††		41 59	33 006 15 419	8 151 3 381	1 286 329	1 164 908 261
702, 3, 4 Other lodging places				††							42 116
721 Laundry, cleaning, and garment services		Laundry, cleaning, and garment services	11	tt	l tt	11	5	306		35 (D)	22
7215 Coin-operated laundries and dry cleaning	7215	Other laundry, cleaning, and garment services	#	Ħ		††	3	(D)	(D)	(D)	(D) (D)
7216 Dry-cleaning plants, except rug cleaning* ** ** ** ** 3 (D)	7216	Dry-cleaning plants, except rug cleaning*	**	**	**	**	3	(D)	(D)	(D)	(D)
722 Photographic studios, portrait											(D)
723, 4 Beauty and barber shops	723, 4 723 724	Beauty shops	tt	## ## ##	l tt	## ##	14	(D)	(D)	76 (D) (D)	55 (D) (D)
725 Shoe repair, shoe shine, and hat-cleaning shops	725 726 729	Funeral service and crematories		## ##	l tt	††		(D) 993	(D) 287	(D) 62	(D) 29
73 Business services				#	#	Ħ		3 824			96
731 Advertising	734 737	Services to dwellings and other buildings Computer and data processing services	†† ††	# # #	l tt	l tt	7	(D) 559	(D) 217	(D) 24	(D) 17
7392 Management, consulting, and public relations services	7392 7394	Management, consulting, and public relations services Equipment rental and leasing services		## ## ##	l tt	†† ††	4	657	101	15	5 5 (D)

Tollowed by	A, see appendix rj		All establi	shments			Estab	lishments with	payroll	
SIC code	Geographic area and kind of business or operation		7 til Cotabil	Unincor	porated sses or ations		2500		payron	Paid employees
		Number	Receipts (\$1,000)	Individual proprie- torships (number)	Partner- ships (number)	Number	Receipts (\$1,000)	Annual payroll (\$1,000)	First quarter payroll (\$1,000)	for pay period including March 12 (number)
	WORCESTER COUNTY—Con.									
75	Automotive repair, services, and garages	#	#	#	#	10	863	202	42	23
751 752 753 7538 7531 7534, 5, 9 754	Automotive rental and leasing, without drivers Automobile parking Automotive repair shops General automotive repair shops Top and body repair shops Other automotive repair shops Automotive services, except repair	# # # # #	# # # # #	# # # # # #	#######################################	1 1 8 5 2 1	(D) (D) (D) 570 (D) (D)	(D) (D) (D) 132 (D) (D)	(D) (D) (D) 29 (D) (D)	(D) (D) (D) 16 (D) (D)
76	Miscellaneous repair services	Ħ	Ħ	#	#	11	1 832	328	70	36
762 7622 7623, 9 764 763, 9	Electrical and electronic repair shops Radio and TV repair shops Other electrical and electronic repair shops Reupholstery and furniture repair Other repair shops and related services	# # # #	# # # #	# # # # #	# # # # #	4 2 2 7	218 (D) (D) 1 614	35 (D) (D) - 293	8 (D) (D) - 62	6 (D) (D)
78, 79	Amusement and recreation services, including motion pictures	Ħ	#	#	#	55	9 574	2 311	442	202
781, 2 783 792 793 79 ex. 792, 3	Motion picture production, distribution, and services	## ##	# # # #	## ## ## ##	# # # # #	2 - 2 51	(D) (D) (D)	(D) (D)	(D) (D) (D)	(D) (D) (D)
80, ex. 806	Health services, except hospitals	#	#	#	#	31	7 069	3 129	544	299
801 802 803	Offices of physicians Offices of dentists Offices of osteopathic physicians	#	#	#	#	13 13	2 383 1 322	1 155 427	1 9 3 118	68 41
8041 8042 805 8049, 807, 8, 9	Offices of chiropractors Offices of optometrists Nursing and personal care facilities Other health services	#######################################	# # # #	# # # # # #	# # # # #	1 2 2	(D) (D) (D)	(D) (D) (D)	(D) (D) (D)	(D) (D) (D)
81	Legal services	Ħ	Ħ	#	#	20	2 900	1 275	257	61
823, 4, 9	Selected educational services	Ħ	#	#	#	-		-		-
891	Engineering, architectural, and surveying services	#	Ħ	#	#	7	366	122	26	15
893	Accounting, auditing, and bookkeeping services	Ħ	Ħ	#	#	9	967	275	71	25
83, 892, 9	Social and other services	Ħ	#	#	#	6	260	95	16	20
83 8 9 2, 9	Social servicesOther services	**	**	**	**	4 2	(D) (D)	(D) (D)	(D) (D)	(D) (D)

followed by	Δ, see appendix F]		All establis	shments			Establ	ishments with	pavroll	
			7 III 00ta0	Unincor					pay. 0	
SIC code	Geographic area and kind of business or operation			opera						employees for pay
		Number	Receipts (\$1,000)	Individual proprie- torships (number)	Partner- ships (number)	Number	Receipts (\$1,000)	Annual payroll (\$1,000)	First quarter payroll (\$1,000)	period including March 12 (number)
	ANNAPOLIS	Number	(\$1,000)	(Humber)	(Hamber)	rumber	(ψ1,000)	(ψ1,000)	(\$1,000)	(Hamber)
	Total	Ħ	#	#	#	456	129 204	50 9 5 3	12 197	3 403
70	Hotels, motels, and other lodging places	#	Ħ	Ħ	Ħ	7	10 213	2 479	552	344
7011 7011 pt. 7011 pt.	Hotels, motor hotels, and motels Hotels Motels, motor hotels, and tourist courts	##	## ##	# # #	# # #	7 4 3	10 213 (D) (D)	2 479 (D) (D)	552 (D) (D)	344 (D) (D)
702, 3, 4 72	Other lodging places Personal services	#	#	#	#	55	6 82 6	2 488	573	310
721 7215	Laundry, cleaning, and garment services	##	†† ††	##	#	18 6	3 416 56 8	1 172 123	272 23	143 22
721 ex. 7215	Other laundry, cleaning, and garment services	 	#	 	 	12	2 848	1 049	249	121
7211 7216 Other 721	Power laundries, family and commercial* Dry-cleaning plants, except rug cleaning* Laundry and cleaning services, n.e.c.*	**	**	**	**	1 7 4	(D) (D) 103	(D) (D) 43	(D) (D) 9	(D) (D) 8
722	Photographic studios, portrait	††	##	tt	tt	3	(D)	(D)	(D)	(D)
723, 4 723 724	Beauty and barber shops Beauty shops Barber shops	##	# # #	†† †† ††	#	25 20 5	1 710 1 541 169	919 8 34 8 5	221 191 30	127 109 18
725 726 729	Shoe repair, shoe shine, and hat-cleaning shopsFuneral service and crematoriesMiscellaneous personal services	†† †† ††	## ##	# #	#	3 6	940 (D)	149 (D)	36 (D)	15 (D)
73	Business services	#	Ħ	Ħ	Ħ	91	26 872	11 907	2 707	863
731 734 737 7392 7394	Advertising	# #	## ## ## ##	## ## ## ##	†† †† †† ††	6 11 10 20 3	1 652 3 3 8 4 2 576 8 427 1 251	640 1 606 948 4 287 307	185 330 208 954 74	46 170 29 166 21
Other 73 75	Other business services	†† ††	#	#	#	41 28	9 5 8 2 6 188	4 119 1 55 3	956 360	431 142
751 752	Automotive rental and leasing, without drivers	tt	tt	11	tt	2	(D)	(D)	(D)	(D)
753 753 8	Automotive repair shopsGeneral automotive repair shops	## ##	# # #	#	#	23 11	5 421 2 269	1 328 505	316 114	10 8 48
7531 7534, 5, 9 754	Top and body repair shops	##	†† †† ††	## ## ## ##	#	5 7 3	(D) (D) (D)	(D) (D) (D)	(D) (D)	(D) (D) (D)
76	Miscellaneous repair services	#	Ħ	Ħ	Ħ	9	1 179	42 6	92	41
762 7622 7623, 9 764 763, 9	Electrical and electronic repair shops	†† †† †† ††	†† †† †† ††	# # # # #	# # # # #	3 2 1 1 5	296 (D) (D) (D) (D)	104 (D) (D) (D) (D)	28 (D) (D) (D) (D)	12 (D) (D) (D) (D)
78, 79	Amusement and recreation services, including motion pictures	#	Ħ	Ħ	Ħ	15	4 641	1 200	289	152
781, 2 783 792 793 79 ex. 792,	Motion picture production, distribution, and services Motion picture theaters Producers, orchestras, and entertainers Bowling alleys and billiards and pool establishments Commercial sports and other amusement and recreation services _	#######################################	†† †† †† ††	†† †† †† ††	## ## ## ##	2 2 1 10	(D) (D) (D) 3 397	(D) (D) (D) 894	(D) (D) (D) 203	(D) (D) (D) 91
80, ex. 806	Health services, except hospitals	Ħ	Ħ	#	#	135	3 1 65 3	13 955	3 476	737
801 802 803	Offices of physiciansOffices of dentistsOffices of osteopathic physicians	# # #	##	# # #	#	79 39	20 571 7 399	9 714 2 6 8 4	2 510 624	365 194
8041 8042 805 8049, 8 07, 8, 9	Offices of chiropractors Offices of optometrists Nursing and personal care facilities Other health services	#	†† †† †† ††	## ## ## ## ##	## ## ## ## ##	1 2 1 13	(D) (D) (D) 2 384	(D) (D) (D) 902	(D) (D) (D) 179	(D) (D) (D) 64
81	Legal services	#	Ħ	#	#	64	10 844	4 616	1 029	234
8 23 , 4, 9	Selected educational services	н	π	Ħ	#	3	(D)	(D)	(D)	(D)
891	Engineering, architectural, and surveying services	π ↔	#	π	#	26	(D)	(D)	(D)	(D)
8 93 8 3, 8 9 2 , 9	Accounting, auditing, and bookkeeping services Social and other services	#	#	#	#	15	1 8 27	83 5 219	2 0 9 56	62 2 5
83 8 92, 9	Social servicesOther services	**	**	**	**	5 3	(D) (D)	(D) (D)	(D) (D)	(D) (D)

tollowed by	΄ Δ, see appendix F]		All establi	shments			Establ	ishments with	payroll	
				Unincor busines opera						Paid
SIC code	Geographic area and kind of business or operation			Individual				A1	First	employees for pay period
		Number	Receipts (\$1,000)	proprie- torships (number)	Partner- ships (number)	Number	Receipts (\$1,000)	Annual payroll (\$1,000)	quarter payroll (\$1,000)	including March 12 (number)
	BALTIMORE (IC)									
	Total	#	#	#	#	3 954	1 453 229	586 664	139 741	41 566
70	Hotels, motels, and other lodging places	#	Ħ	Ħ	#	35	(D)	(D)	(D)	(D)
7011 7011 pt. 7011 pt.	Hotels, motor hotels, and motels Hotels Hotels, 25 ouestrooms or more	#	#	#	#	23 12 10	(D) 45 552 (D) (D)	(D) 12 435 (D)	3 009 (D)	(D) 1 588 (D)
7011 pt. 7011 pt. 7011 pt.	Hotels, less than 25 guestrooms Motels, motor hotels, and tourist courts Motels, tourist courts		::	#	#	2 11 9	(D) (D) 12 580	(D) (D) 3 460	(D) (D) 736	(D) (D) (D) 423 (D)
7011 pt.	Motor hotels	**	**	**	**	12	(D) 1 050	(D) 290	(D) 55	(D) 40
702, 3, 4 703 702, 4	Other lodging places Trallening parks and camps Rooming, boarding, and membership lodging	#	##	#	#	1 11	(D) (D)	(D) (D)	(D) (D)	(D) (D)
72	Personal services	#	Ħ	Ħ	#	563	103 499	37 985	8 911	4 139
721 7215 721 ex.	Laundry, cleaning, and garment services	#	# #	#	#	209 66 143	56 881 8 806 48 075	20 278 1 635 18 643	4 839 398 4 441	1 949 234 1 715
7215 7211 7216	Power laundries, family and commercial*	•	**	**	**	12 78	6 397 10 760	3 038 4 237	799 992	271 542
Other 721 7212	Dry-cleaning plants, except rug cleaning* Laundry and cleaning services, n.e.c. Garment pressing and agents for laundnes and dry cleaners	**	**	**	**	53 20	30 918 964	11 368 239	2 650 58	902
7213 7217 7218	Linen supply* Carpet and upholstery cleaning Industrial launderers* Other laundry, garment services, including diaper*	::	**	**	**	6 7 7	(D) 2 028 (D)	(D) 730 (D)	(D) 181	42 (D) 65
7214, 9			**	**	**	13	3 730	1 634	(D) 315	(D) 136
722	Photographic studios, portrait	#	#	#	†† ††	14 243	1 675 15 533	7 319	1 676	103
723 724	Beauty and barber shops Beauty shops Barber shops	#	#	#	#	230 13	14 676 857	6 985 334	1 599 . 77	1 018
725 726 729	Shoe repair, shoe shine, and hat-cleaning shops Funeral service and crematories Miscellaneous personal services	# #	#	# # #	#	15 41 41	1 370 16 617 11 423	551 4 553 4 796	117 996 1 163	63 381 582
73	Business services	#	#	#	#	670	330 785	150 949	37 691	14 339
731 7311	Advertising	#	#	#	<u>;;</u>	62 51	39 284 (D)	15 747 (D)	4 217 (D)	780 (D)
7312 7313 7319	Outdoor advertising services Radio, TV, publishers' advertising representatives Advertising, n.e.c.	::	**	**	**	2 3 6	(D) (D) 464	(D) (D) 186	(D) (D) 47	(D) (D) (D) 36
734 7341	Services to dwellings and other buildings	#	! !	#	#	81	49 524	29 777	7 460	4 962
7342 7349	Window cleaning	::	••	**	::	2 13 66	(D) 3 159 (D)	(D) 1 322 (D)	(D) 301 (D)	(D) 122 (D)
737 7372 7374	Computer and data processing services	#	#	#	#	58 20 31	39 806 (D) 30 250	13 709 (D) 9 692	3 394 (D) 2 483	950 (D) 688
7379	Computer related services, n.e.c.	**	**	**	**	7	(D)	(D)	(D)	(D)
7392 7394	Management, consulting, and public relations services Equipment rental and leasing services	#	#	#	#	110 44	41 961 16 577	18 565 4 684	4 428 1 239	1 015 305
Other 73 732 7331	Other business services	#	#	#	##	315 17 12	143 633 9 692 4 583	68 467 4 113 2 174	16 953 1 006 576	6 327 337 269
7332 7333 7339	Direct mail advertising services Blueprinting and photocopying services Commercial photography, art, and graphics Stenographic services; and reproduction services, n.e.c.	::	**	**	::	9 57 15	2 072 17 841 4 431	638 5 990 1 875	153 1 372 442	57 362 131
736 7361	Personnel supply services Employment agencies	::	**	**	::	48 26	29 225 5 041	19 522 2 416	5 120 622	1 937 223
7362 7369	Help supply services	**	**	**	**	22	24 184	17 106	4 498	1 714
7391 7397 7393	Research and development laboratories Testing laboratories and facilities Detective agencies and protective services Photofinishing laboratories*	::	••	::	::	5 10 36	4 201 6 883 28 863	2 071 3 328 16 539	412 812 4 212	211 170 1 824
7395 7399 pt. 7399 pt.	Sign painting snops		**	**	**	15 6 7	7 043 538 1 777	2 141 108 357	4 212 495 9 89	153 153 22 34
7399 pt. 735, 7396, 7399 pt.	Interior designing	:	**	**	**	7 71	2 705 23 779	1 055 8 556	244 2 011	189 631
							,			

			All establis	shments			Establ	ishments with	payroll	
SIC code	Geographic area and kind of business or operation			Unincor busines opera	sses or					Paid employees
		Number	Receipts (\$1,000)	Individual proprie- torships (number)	Partner- ships (number)	Number	Receipts (\$1,000)	Annual payroll (\$1,000)	First quarter payroll (\$1,000)	for pay period including March 12 (number)
	BALTIMORE (IC)—Con.									
7 5	Automotive repair, services, and garages	#	#	Ħ	Ħ	347	136 979	33 986	7 915	2 393
7 51	Automotive rental and leasing, without drivers	#	##	††	tt	32	61 138	11 073	2 594	646
752 7523 7 525	Automobile parking Parking lots Parking structures	<u>††</u> **	#	##	#	78 49 29	(D) (D) 6 891	(D) (D) 1 351	(D) 339	(D) (D) 162
753 7538	Automotive repair shops General automotive repair shops	#	#	# #	#	220 103	59 215 27 331	18 656 8 7 37	4 450 2 177	1 300 580
7538 pt. 7538 pt. 7531	General automotive repair shops, except diesel Diesel repair shops Top and body repair shops	#	:: #	#	#	99 4 61	25 571 1 760 12 753	8 266 471 4 432	2 065 112 1 083	550 30 337
7534, 5, 9	Other automotive repair shops	#	#	##	#	56	19 131	5 487	1 190	383
7534 7535 7539 pt.	Tire retreading and repair shops Paint shops Auto electrical and fuel system services	**	**	**	**	3 12 5	4 552 3 030 1 320	812 1 127 497	178 229 111	48 88 30
7539 pt. 7539 pt. 7539 pt.	Radiator repair	**	**	**	::	5 3 7	1 013 (D) 1 106	284 (D) 495	66 (D) 103	21 (D) 34 (D) 91
7539 pt. 7539 pt. 7539 pt.	Brake, front end, and wheel alignment	**	**	**	**	5 15 1	(D) 3 674 (D)	(D) 1 321 (D)	(D) 313 (D)	(D) 91 (D)
754 7 542 7549	Automotive services, except repair	<u>#</u>	##	!!	##	17 7 10	(D) 4 845 (D)	(D) 1 701 (D)	(D) 282 (D)	(D) 147 (D)
76	Miscellaneous repair services	Ħ	Ħ	Ħ	#	160	60 229	22 547	5 761	1 269
762 7622 7623, 9 7623 7629	Electrical and electronic repair shops	# # # # # # # # # # # # # # # # # # # #	##	## ## ##	## ## ## ##	44 20 24 8	10 348 2 354 7 994 3 875	3 743 902 2 841 1 335	884 220 664 302 362	243 83 160 78 82
7629	Electrical and electronic repair shops, n.e.c Reupholstery and furniture repair	++	#	††	++	16 25	4 119 3 614	1 506 1 458	339	138
763, 9 763	Other repair shops and related services.	11	#	!!	#	91	46 267 781	17 346 216	4 538	888 24
769 7692	Watch, clock, and jewelry repair	**	**	**	**	10 81 7	45 486 1 847	17 130 832	58 4 480 204	864 57
7694 7699	Armature rewinding shops			::	**	8 66	12 841 30 798	4 736 11 562	1 231 3 045	249 558
78, 7 9	Amusement and recreation services, including motion pictures	Ħ	Ħ	Ħ	#	110	52 447	19 368	4 075	933
781, 2	Motion picture production, distribution, and services	##	##	††	#	13	4 994	1 769	406	97
783 7832 7 833	Motion picture theaters	##	##	#	##	19 16 3	6 144 5 734 410	1 401 1 303 98	338 326 12	260 244 16
792 7 922	Producers, orchestras, and entertainers Theatrical producers (except motion picture) and miscellaneous theatrical services	#	##	#	#	8	1 336 (D)	273 (D)	60 (D)	27 (D)
7929	Bands, orchestras, actors, and other entertainers and entertainment groups	**	**	**	**	1	(D)	(D)	(D)	(D)
793 7932 7933	Bowling alleys and billiards and pool establishments Billiard and pool establishments Bowling alleys	# # #	# # #	†† †† ††	†† ††	13 2 11	2 535 (D) (D)	762 (D) (D)	195 (D) (D)	143 (D) (D)
7 9 ex. 792,	Commercial sports and other amusement and recreation services _	##	##	tt i	##	57	37 438	15 163	3 076	406
794 7941 7948	Commercial sports Professional sports clubs, managers, promoters Racing, including track operation	# #	# # #	# #	##	6 3 3	25 209 (D) (D)	12 609 (D) (D)	2 496 (D) (D)	176 (D) (D)
79 ex. 792, _3, 4	Other amusement and recreation services	#	#	tt i	tt	51	12 229	2 554	580	230
791 7992 7993	Dance halls, studios, and schools Public golf courses Coin-operated amusement device operators	**	**	**	**	4 - 24	104 7 515	1 618	7 - 421	11 144
7996 7997	Amusement parks Membership sports and recreation clubs	::	**	**	**	1 5	(D) (D)	(D) (D)	(D) (D)	(D) (D)
7999 7999 pt. 7999 pt. 7999 pt.	Amusement and recreation services, n.e.c. Concession operators of amusement devices, rides Carnivals, circuses, and fairs Other commercial recreation and amusements	**		**	**	17 1 - 16	2 245 (D) (D)	597 (D) (D)	104 (D) (D)	52 (D) (D)

	a, see appendix ()		All establis	shments			Establ	ishments with	payroll	
SIC code	Geographic area and kind of business or operation			busine	porated sses or ations			***		Paid employees
		Number	Receipts (\$1,000)	Individual proprie- torships (number)	Partner- ships (number)	Number	Receipts (\$1,000)	Annual payroll (\$1,000)	First quarter payroll (\$1,000)	for pay period including March 12 (number)
	BALTIMORE (IC)—Con.									
80, ex. 806	Health services, except hospitals	#	#	#	Ħ	1 231	299 227	140 877	33 219	8 470
801 802	Offices of physicians Offices of dentists	#	#	#	#	802 234	175 866 31 912	86 109 10 967	20 338 2 420	2 982 861
803	Offices of osteopathic physicians	# #	#	†† †† ††	#	10	1 334	583	78	28
8042	Offices of optometrists	#	†† ††	#	††	33 37	6 129 53 471	2 442 27 392	608 6 581	135 3 455
8049, 80 7 , 8, 9	Other health services	##	##	tt	11	115	30 515	13 384	3 194	1 009
807 8071	Medical and dental laboratories	#	#	##	#	47 22	13 754 5 510	6 190 2 650	1 538 623	384 114
8072 8049, 808, 9	Dental laboratoriesOther health services, n.e.c.	#	#	#	#	25 68	8 244 16 761	3 540 7 194	915 1 656	270 625
81	Legal services	Ħ	Ħ	#	#	536	238 823	89 424	20 433	4 186
823, 4, 9	Selected educational services	#	#	#	#	26	(D)	(D)	(D)	(D)
823 824 829	Libraries and information centers Correspondence schools and vocational schools Schools and educational services, n.e.c.	**	::	::		1 8 17	(D) 3 165 (D)	(D) 1 145 (D)	(D) 274 (D)	(D) 103 (D)
891	Engineering, architectural, and surveying services	Ħ	Ħ	Ħ	#	113	93 180	42 781	10 284	1 858
891 pt. 891 pt.	Architectural services	::	••		**	44 63	40 637 52 115	15 943 26 625	3 470 6 7 67	614 1 233
891 pt. 893	Surveying services Accounting, auditing, and bookkeeping services	#	#	Ħ	Ħ	102	428 63 2 66	213 26 733	47 6 366	11 1 258
83, 892, 9	Social and other services	Ħ	Ħ	Ħ	#	61	7 411	3 066	61 8	424
83 835	Social servicesChild day care services	••	::	••	••	45 27	5 937 2 700	2 573 1 204	512 248	397 18 7
832, 3, 6, 9 892, 9	Other social servicesOther services		**	**		18 16	3 237 1 474	1 369 493	264 106	210 27
į.	FREDERICK									
						044	05.400	40.040	0.000	2.050
70	Total Hotels, motels, and other lodging places	#	#	#	11	344 8	95 123 (D)	42 246 (D)	9 609 (D)	2 959 (D)
7011 7011 pt.	Hotels, motor hotels, and motels	#	#	#	#	8	(D)	(D) (D)	(D) (D)	(D) (D)
7011 pt. 702, 3, 4	Motels, motor hotels, and tourist courtsOther lodging places	#	#	#	#	5	2 777 (D)	6 7 7 (D)	137 (D)	94 (D)
72	Personal services	#	Ħ	Ħ	#	56	5 2 57	1 996	482	296
721 7215 721 ex.	Laundry, cleaning, and garment services	# #	# # #	# # #	#	10 3 7	1 638 (D) (D)	583 (D) (D)	143 (D) (D)	74 (D) (D)
7215 7211 7216	Power laundries, family and commercial*	**	**	**	•••			-		
Other 721	Dry-cleaning plants, except rug cleaning*		**	**	•••	5 2	639 (D)	251 (D)	64 (D)	38 (D)
722 723, 4	Photographic studios, portrait	#	†† ††	†† ††	# #	4	382 1 976	81 972	22 224	26 150
723 724	Beauty shopsBarber shops	 	#	#	#	29 26 3	(D) (D)	(D) (D)	(D) (D)	(D) (D)
725 726 729	Shoe repair, shoe shine, and hat-cleaning shops Funeral service and crematories Miscellaneous personal services	# #	†† †† ††	# # #	#	1 4 8	(D) (D) 375	(D) (D) 117	(D) (D) 28	(D) (D) 25
73	Business services	#	#	#	#	47	37 024	21 633	4 708	1 090
731 734 737	AdvertisingServices to dwellings and other buildings	†† ††	#	# #	#	- 5	465	196	42	20
7392 7394	Computer and data processing services	# # # #	# # # # # # # # # # # # # # # # # # # #	†† †† ††	†† †† †† ††	5 7 6	592 (D) (D)	346 (D) (D) (D)	68 (D) (D) (D)	20 18 (D) (D) (D)
Other 73	Other business services	#		#		24	(D)			
751	Automotive repair, services, and garages Automotive rental and leasing, without drivers	# #	11	#	#	35 2	8 079 (D)	1 942 (D)	462 (D)	159 (D)
752 753 7538	Automobile parking Automotive repair shops. General automotive repair shops	#	#	#	# # #	27 16	(D) 3 695	(D) 897	(D) 227	-
7531 7534, 5, 9 754	Top and body repair shops Other automotive repair shops	# # # # #	# # # # # #	# # # # # # # # # # # # # # # # # # # #	# # # # # # # # # # # # # # # # # # #	6	(D) (D) (D)	(D) (D) (D)	(D) (D) (D)	(D) 76 (D) (D) (D)
7.54	Automotive services, except repair	111	#1		1 11 1	6	(D) I	(D)	(D)	(D)

Tollowed by	Δ, see appendix r _j		All establis	shments			Establi	shments with	payroll	
SIC code	Geographic area and kind of business or operation			Unincor busines opera	ses or					Pai employee
		Number	Receipts (\$1,000)	Individual proprie- torships (number)	Partner- ships (number)	Number	Receipts (\$1,000)	Annual payroll (\$1,000)	First quarter payroll (\$1,000)	for pa perio includin March 1: (number
	FREDERICK—Con.									
76	Miscellaneous repair services	Ħ	Ħ	Ħ	Ħ	11	1 249	307	70	2
762 7622 7623, 9 764 763, 9	Electrical and electronic repair shops	†† †† †† ††	## ## ## ## ##	†† †† †† ††	## ## ## ##	6 4 2 - 5	(D) (D) (D) (D)	(D) (D) (D) (D)	(D) (D) (D)	000 0
78, 79	Amusement and recreation services, including motion pictures	Ħ	Ħ	#	#	15	(D)	(D)	(D)	(D
781, 2 783 792 793 79 ex. 792, 3	Motion picture production, distribution, and services	## ## ## ## ##	†† †† †† ††	†† †† †† †† ††	## ## ## ## ##	1 2 3 9	(D) (D) - (D) 1 401	(D) (D) (D) 386	(D) (D) - (D) 118	(D (D 81
80, ex. 806	Health services, except hospitals	Ħ	Ħ	Ħ	Ħ	112	23 387	9 995	2 309	64€
801 802 803 8041 8042 805 8049, 807, 8, 9	Offices of physicians Offices of dentists Offices of osteopathic physicians Offices of chiropractors Offices of optometrists Nursing and personal care facilities Other health services	## ## ## ## ## ##	## ## ## ## ##	## ## ## ## ## ##	## ## ## ## ##	63 37 1 1 2 2 6	13 549 (D) (D) (D) (D) (D) (D) 1 266	5 790 (D) (D) (D) (D) (E) (D)	1 387 (D) (D) (D) (D) (D) 154	260 (D) (D) (D) (D) 85
81	Legal services	Ħ	#	#	Ħ	39	4 617	1 499	376	112
823, 4, 9	Selected educational services	#	#	#	#	1	(D)	(D)	(D)	(D)
891 893	Engineering, architectural, and surveying services Accounting, auditing, and bookkeeping services	#	#	# #	# #	7 10	1 293 (D)	660 (D)	150 (D)	37) (D)
83, 892, 9	Social and other services	Ħ	11	#		3	711	365	95	95
83 892, 9	Social servicesOther services	**	**	**	**	2	(D) (D)	(D) (D)	(D) (D)	(D) (D)
	GAITHERSBURG									
	Total	Ħ	#	#	Ħ	319	315 717	154 105	35 602	6 449
70	Hotels, motels, and other lodging places	Ħ	Ħ	#	Ħ	4	14 168	4 210	1 107	573
7011 7011 pt. 7011 pt. 702, 3, 4	Hotels, motor hotels, and motels Hotels Motels, motor hotels, and tourist courts Other lodging places	# # # #	## ## ## ##	†† †† ††	# # # # #	4 1 3 -	14 168 (D) (D)	4 210 (D) (D)	1 107 (D) (D)	573 (D) (D)
72	Personal services	1	##	#	Ħ	32	5 241	1 891	465	293
721 7215 721 ex. 7215	Laundry, cleaning, and garment services Coin-operated laundries and dry cleaning Other laundry, cleaning, and garment services	## ## **	## ## ##	## ## ##	# # # # # # # # # # # # # # # # # # # #	4	(D) (D)	(D) (D)	(D) (D)	(D) (D)
7211 7216 Other 721	Power laundries, family and commercial* Dry-cleaning plants, except rug cleaning* Laundry and cleaning services, n.e.c.*	**	**	**	**	1 3 -	(D) 391	(D) 157 -	(D) 38 -	(D) 17
722 723, 4 723 724	Photographic studios, portrait Beauty and barber shops Beauty shops Barber shops	#	†† †† ††	## ## ##	# # # #	20 20 20	(D) 2 223 2 223	(D) 890 890	(D) 212 212	(D) 122 122
725 726 729	Shoe repair, shoe shine, and hat-cleaning shops Funeral service and crematories Miscellaneous personal services	## ##	†† †† †† ††	'' ##	'' # #	7	- - 2 170	711	161	112
729 7 3	Business services	11	#	#	#	84	187 508	95 185	21 132	3 468
731 734 737 7392 7394 Other 73	Advertising	## ## ## ## ##	## ## ## ##	†† †† †† †† ††	†† †† †† †† ††	2 12 19 26 5 20	(D) (D) 138 257, 28 028 2 702 14 899	(D) (D) 74 201 10 659 825 7 040	(D) (D) 16 084 2 475 172 1 817	(D) (D) 2 001 433 45 564
75	Automotive repair, services, and garages	#	Ħ	#	#	20	9 614	2 361	382	98
751 752 753 7538 7531 7534, 5, 9 754	Automotive rental and leasing, without drivers Automobile parking Automotive repair shops. General automotive repair shops Top and body repair shops Other automotive repair shops Automotive services, except repair	†† ††	†† †† †† †† †† ††	## ## ## ## ##	†† †† †† †† ††	1 19 9 5	(D) 1 819 (D) (D)	(D) - (D) 715 (D) (D)	(D) - (D) 180 (D) (D)	(D) 43 (D) (D)

Tollowed by	A, see appendix FJ		All establi	shments			Establ	ishments with	payroli	
SIC code	Geographic area and kind of business or operation			Unincor busines opera	porated sses or ations					Paid employees
		Number	Receipts (\$1,000)	Individual proprie- torships (number)	Partner- ships (number)	Number	Receipts (\$1,000)	Annual payroll (\$1,000)	First quarter payroll (\$1,000)	for pay period including March 12 (number)
7	GAITHERSBURG—Con.									
76	Miscellaneous repair aervicea	Ħ	#	Ħ	Ħ	14	9 150	2 956	666	203
762 7622	Electrical and electronic repair shops	##	##	#	#	5 3	(D) 30 6	(D) 127	(D) 31	(D) 16
762 3 , 9 764 763, 9	Other electrical and electronic repair shops	# #	# #	#	#######################################	2 2 7	(D) (D) (D)	(D) (D) (D)	(D) (D) (D)	(D) (D) (D)
78, 79	Amuaement and recreation services, including motion pictures	Ħ	Ħ	Ħ	Ħ	10	3 814	1 252	247	147
781, 2 783 792	Motion picture production, distribution, and services Motion picture theaters	# #	#	#	# #	2	(<u>p)</u>	(D)	(O)	(D) (D)
793 79 ex. 792,	Producers, orchestras, and entertainers Bowling alleys and billiards and pool establishments Commercial sports and other amusement and recreation services	#####	####	#######################################	##	1 7	(D) 2 530	(D) 944	182	109
80, ex. 806	Health services, except hospitals	Ħ	Ħ.	Ħ	#	96	22 460	10 441	2 166	445
801 802 803	Offices of physicians Offices of dentists Offices of osteopathic physicians	#	#	#	#	38 34	(D) (D)	(D) (D)	(D) (D)	(D) (D)
8041 8042	Offices of chiropractors	#######################################	#####	####	# #	2 4	(D) 585	(D) 119	(D) 28	(D) 15
805 8049, 807, 8, 9	Offices of optometrists Nursing and personal care facilities Other health services	#	#	#	#	18	(D)	(D)	(D)	(D)
81	Legal aervices	#	Ħ	Ħ	Ħ	21	3 226	1 387	31 9	73
823, 4, 9	Selected educational services	#	#	Ħ	#	2	(D)	(D)	(D)	(D)
891 893	Engineering, architectural, and surveying services Accounting, auditing, and bookkeeping aervices	#	#	#	#	21 11	58 888 1 115	33 794 442	8 976 101	1 099
83, 892, 9	Social and other aervices	#	Ħ	Ħ	#	4	(D)	(D)	(D)	(D)
83 892, 9	Social servicesOther services	**	**	••	**	2 2	(D) (D)	(D) (D)	(D) (D)	(D) (D)
4	HAGERSTOWN									
	Total		**			352	76 6 57	31 133	7 259	2 230
70	Hotels, motela, and other lodging placea	#	#	#	#	8	6 965	1 936	425	284
7011 7011 pt.	Hotels, motor hotels, and motels	#	#	#	#	8 2	6 9 6 5 (D)	1 9 36 (D)	425 (D)	284 (D)
7011 pt. 702, 3, 4	Motels, motor hotels, and tourist courts Other lodging places	#	#	#	# #	6	(D)	(D) -	(D)	(D) (D)
72	Personal services	#	#	#	#	71	6 645 2 529	1 959 663	463 158	308 118
7215 721 ex. 7215	Laundry, cleaning, and garment services Coin-operated laundries and dry cleaning Other laundry, cleaning, and garment services	#	#	#	#	10 14	(D) (D)	(D) (D)	(D) (D)	(D) (D)
7211 7216 Other 721	Power laundries, family and commercial*	**	**	**	::	2 5 7	(D) (D) 971	(D)	(D) (D)	(D) (D) 30
722	Laundry and cleaning services, n.e.c.* Photographic studios, portrait	#	##	#	#	3	431	2 ² 25	53 17	10
723, 4 723 724	Beauty and barber shops Beauty shops	# #	## ##	#	#	33 33	1 685 1 685	823 823	187 187	107 107
725 726 729	Barber shopsShoe repair, shoe shine, and hat-cleaning shops	11	#		1	1	(D)	(D)	(D) (D)	(D)
729	Funeral service and crematories Miscellaneous personal services	#	#	# # #	# #	7	000	(D) (D)	(D)	(D) (D)
10	AdvertisingServices to dwellings and other buildings	#	#	#	#	36 4	9 5 02 (D)	3 295 (D)	756 (D)	304 (D)
731 734 737 7392	Computer and data processing services Management, consulting, and public relations services	#######################################	# # # # # # # # # # # # # # # # # # # #	#######################################	# # #	5 3 2	(D) (D) (D) 871	(D) (D) (D) 202	() () () () () () () () () () () () () ((D) (D) (D) (D)
7394 Other 73	Equipment rental and leasing services Other business services	#	#	Ħ	#	18	871 (D)	202 (D)	63 (D)	18 (D)
75 751	Automotive repair, servicea, and garagea Automotive rental and leasing, without drivers	#	#	#	#	2 9	4 975	1 361	29 3	109
752 753 7539	Automobile parkingAutomotive repair shops	# # #	#	#	#	3 22	(D) (D) 3 867	(D) (D) 1 218	(D) (D) 260	(D) (D) 85
751 752 753 7538 7531 7534, 5, 9	General automotive repair shops Top and body repair shops Cther automotive repair shops	#	#	# # # # # # # # # # # # # # # # # # # #	# # # # #	6 8 8	449 (D) (D) (D)	116 (D) (D) (D)	26 (D) (D) (D)	(D) (D) (D)
/54	Automotive services, except repair	l 	#	tt l	#	1	(D)	(D)	(D)	(D)

HAGERSTOWN-Con. HAGERSTOWN-Con. HAGERSTOWN-Con. HAGERSTOWN-Con. HAGERSTOWN-Con. HAGERSTOWN-Con. HAGERSTOWN-Con. HAGERSTOWN-Con. Hagerstown in the part of th				All establi	shments			Establ	ishments with	payroll	
Number Receipts Production Receipts Receipts	SIC code	Geographic area and kind of business or operation			busines	ses or					Paid employees
Miscellaneous repair services			Number		proprie- torships	ships	Number	Receipts (\$1,000)	payroll	quarter payroll	for pay period including March 12 (number)
Electrical and electronic repole shope		HAGERSTOWN—Con.									
Radio and TV regar shops	76	Miscellaneous repair services	Ħ	Ħ	Ħ	Ħ	12	712	169	38	20
78, 79	7622	Radio and TV repair shops	i ++	#	#	#	2	311 (D)	79 (D)	16 (D)	7 (D)
78, 79	764	Reupholstery and furniture repair		 	H H	II	1	(D) I	000	996	0000
Producers, orchestras, and entertainers Producers, orchestras, and e	78, 79	Amusement and recreation services, including motion pictures	Ħ	##	Ħ	#	13	2 936	750		85
99 ex. 806 Health services, except hospitals	783	Motion picture theaters	# #		#	#		(g)	(2)	(D)	(D)
Offices of physicians	793	Bowling alleys and billiards and pool establishments	#	#	#	#	3	1 223	285	83	46 (D)
202	·						i				740
2049, 807, Other health services	302	Offices of dentistsOffices of osteopathic physicians	#	#	#	#	26	3 760	1 748	443	361 116 (D)
10 1 1 1 1 1 1 1 1 1	3041 3042	Offices of chiropractorsOffices of optometrists	# #	#	#	# #	2	(0)	(D) (D) (D)	000	00000
823, 4, 9 Selected educational services	3049, 807,	Other health services	i ii	 	#	††		(D)	Ö	(D)	(Ö)
Engineering, architectural, and surveying services											135
\$93 Accounting, auditing, and bookkeeping services											(D) 126
83 Social services											87
ROCKVILLE Total	3, 892, 9	Social and other services	Ħ	Ħ	#	#	2	(D)	(D)	(D)	(D)
Total	33 392, 9	Social servicesOther services					1 1	(D) (D)	(D) (D)	(D)	(D) (D)
70 Hotels, motels, and other lodging places		ROCKVILLE									
7011 Hotels, motor hotels, and motels				Ħ		Ħ	704				8 557
7011 pt.											(D)
721 Laundry, cleaning, and garment services	7011 pt. 7011 pt.	Hotels	#	#	#	#	1	(D)	(D)	(D)	(D) (D)
7215 Coin-operated laundries and dry cleaning	72	Personal services	Ħ	Ħ	#	Ħ			6 549		707
7211 Power laundries, family and commercial* **	721 5 721 ex.	Coin-operated laundnes and dry cleaning	#	++	i it	#	2	(D)	(D)	(D)	137 (D) (D)
216	7216	Power laundries, family and commercial*	**	**	**	**	10	1 440 (D)	730 (D)	164 (D)	66 (D)
722 Photographic studios, portrait			#	++	#	tt				, .	(D)
723, 4 Beauty and barber shops	723, 4 723 724	Beauty shops	#	#	l ††	i tt		(D)	(D)		194 (D) (D)
725 Shoe repair, shoe shine, and hat-cleaning shops	726	Funeral service and crematories	#	#	! #	++	5	(D)		(D) (D) 658	(D) (D) 296
73 Business services			Ħ	Ħ		Ħ					3 499
731 Advertising	734 737	Computer and data processing services	#	#	#	#	18 31	3 7 9 0 1 5 7 5 34	1 903 29 77 5	488 6 870	86 346 1 011 951
7394 Equipment rental and leasing services	7394	Equipment rental and leasing services		#	#	#	10	6 370	1 318	310	129 976
75 Automotive repair, services, and garages			Ħ								347
751 Automotive rental and leasing, without drivers	751 752 753	Automobile parking	#	#	#	††	55	(D)	(D)	(D)	24 - (D)
751 Automotive rental and leasing, without drivers	7531 7534, 5 , 9	General automotive repair shops	#	 	#	#	29 15 11	5 481 4 3 5 2	1 637 1 747	374 355	(D) 125 81 (D) (D)

TOHOWOU DY	A, See appendix F)		All establis	shments			Establ	ishments with	payroll	
SIC code	Geographic area and kind of business or operation			busine	porated sses or ations					Paid employees
		Number	Receipts (\$1,000)	Individual proprie- torships (number)	Partner- ships (number)	Number	Receipts (\$1,000)	Annual payroll (\$1,000)	First quarter payroll (\$1,000)	for pay period including March 12 (number)
	ROCKVILLE—Con.									
76	Miscellaneous repair services	#	#	#	#	26	8 602	2 259	536	197
762 7622 7623, 9	Electrical and electronic repair shops	##	# # # #	#	##	10 6 4	4 182 3 101 1 081	1 035 647 388	247 148 99	82 43 39 33 82
764 763, 9	Reupholstery and furniture repairOther repair shops and related services	H	₩	#	#	8	1 741 2 679	338 886	74 215	82 82
78, 79	Amusement and recreation services, including motion pictures_	Ħ	#	Ħ	Ħ	23	9 730	2 819	844	577
781, 2 783 792	Motion picture production, distribution, and services	#	##	##	†† †† ††	3 1	500 (D) (D)	97 (D) (D)	20 (D) (D)	7 (D) (D) 83
793 79 ex. 792 , 3	Bowling alleys and billiards and pool establishments Commercial sports and other amusement and recreation services _	#	#	#	#	14	1 656 3 404	417 1 149	113 2 8 9	83 354
80, ex. 806	Health services, except hospitals	#	#	#	Ħ	120	35 426	17 038	4 321	1 058
801 802 803	Offices of physicians Offices of dentists Offices of osteopathic physicians	# # # # # # # #	#	#	#	66 36	21 536 (D)	11 273 (D)	2 964 (D)	374 (D)
8041 8042	Offices of chiropractors	#	# # # # #	#	## ## ## ## ## ##	i	(D) (D)	(D) (D)	(D) (D) (D)	(0)
805 8049, 807, 8, 9	Offices of optometrists Nursing and personal care facilities Other health services	#	Ħ	Ħ	Ħ	2 14	(D) 2 943	(D) 1 335	(D) 328	(D) 226
81	Legal services	#	#	#	Ħ	146	28 853	9 996	2 333	512
823, 4, 9	Selected educational services	#	Ħ	#	#	3	(D)	(D)	(D)	(D)
891 893	Engineering, architectural, and surveying services	#	#	#	#	46 22	84 413 3 268	1 253	6 818 297	1 184
83, 892, 9	Social and other services	"	#	#	#	9	1 684	747	187	72
83 892, 9	Social servicesOther services	::	**	**		5	797 88 7	407 340	99 88	50 22
30L, 3							007	340	00	- 22
	SALISBURY									
	Total	#	Ħ	Ħ	Ħ	330	74 779	30 548	7 576	2 138
70	Hotels, motels, and other lodging places		#	Ħ	#	7	2 999	667	157	105
7011 7011 pt. 7011 pt.	Hotels, motor hotels, and motels Hotels Motels, motor hotels, and tourist courts	#	####	#	###	6 1 5	(D) (D) (D)	(D) (D) (D)	(D) (D) (D)	(D) (D) (D)
702, 3, 4	Motels, motor hotels, and tourist courts Other lodging places	#		#		1	(D)	(D)		
72 721	Personal services Laundry, cleaning, and garment services	#	#	#	#	43	7 051 (D)	2 694 (D)	602 (D)	368 (D)
7215 721 ex.	Coin-operated laundries and dry cleaning Other laundry, cleaning, and garment services	#	H H	#	#	1 5	(D) 3 289	(D) 1 367	(D) 314	(D) (D) 179
72 15 7211 7216	Power laundries, family and commercial*	**	**	**	**	2	(D) (D)	(D) (D)	(D) (D) (D)	(D) (D) (D)
Other 721 722		**	**	**	**	Ź	(D)	(D)		
	Photographic studios, portrait	11	#	#	#	4 20	(D) 1 426	(D) 718	(D) 163	(D) 104
723, 4 723 724	Beauty shops Barber shops	#	Ħ	##	#	20	1 426	718	163	104
725 726 729	Shoe repair, shoe shine, and hat-cleaning shops Funeral service and crematories Miscellaneous personal services	#	## ##	##	#	1 2 10	(D) (D) 72 8	(D) (D) 228	(D) (D) 46	(D) (D) 51
73	Business services	Ħ	#	Ħ	Ħ	45	10 291	3 544	854	332
731 734	AdvertisingServices to dwellings and other buildings	#	#	#	#	4 9	(D) 1 739	(D) 667	(D) 139	(D) 78
737 7392 7394	Computer and data processing services. Management, consulting, and public relations services Equipment rental and leasing services	#	##	#	##	4 5 3	(D) (D) (D)	(D)	(D) (D) (D) (D)	(D) 78 (D) (D) (D) (D)
Other 73	Other business services	#	#	#		20	(D)	(D) (D)		
75 751	Automotive repair, services, and garages Automotive rental and leasing, without drivers	#	#	#	# ,	25	5 795	1 618	366	150
7 5 2 7 5 3	Automobile parking	#	#	#	# #	3 - 18	(D) (D)	(D) - (D)	(D) (D)	(D) (D)
7538 7531 7534, 5, 9	General automotive repair shops	#	# #	++	# #	6 6 6	(D) (D) 1 738	(D) 5 89	(D) (D) 133	(D) (D) 44 (D) 26
753 4, 5, 9 754	Other automotive repair shopsAutomotive services, except repair	#	#	 	#	6 4	(D) 37 5	(D) 139	(D) 32	(D) 26

			All establis	shments			Establ	ishments with	payroll	
SIC code	Geographic area and kind of business or operation			busines	porated sses or ations					Paid employees
		Number	Receipts (\$1,000)	Individual proprie- torships (number)	Partner- ships (number)	Number	Receipts (\$1,000)	Annual payroll (\$1,000)	First quarter payroll (\$1,000)	for pay period including March 12 (number)
	SALISBURY—Con.									
76	Miscellaneous repair services	Ħ	Ħ	#	Ħ	19	2 919	873	236	79
762 7622 7623, 9 764 763, 9	Electrical and electronic repair shops	##	## ## ##	## ## ##	## ## ## ##	9 3 6 2 8	1 602 135 1 467 (D) (D)	561 24 537 (D) (D)	138 3 135 (D) (D)	40 3 37 (D) (D)
78 , 79	Amusement and recreation services, including motion pictures	Ħ	#	#	Ħ	11	1 870	447	105	101
781, 2 783 792 793 79 ex. 792, 3	Motion picture production, distribution, and services Motion picture theaters Producers, orchestras, and entertainers Bowling alleys and billiards and pool establishments Commercial sports and other amusement and recreation services _	##	†† †† ††	## ## ## ##	##	2 2 7	(D) (D) 875	(D) (D) 223	(D) (D) 49	(D) (D) 53
80, ex. 806	Health services, except hospitals	Ħ	Ħ	Ħ	Ħ	112	29 666	14 999	3 801	642
801 802 803	Offices of physiciansOffices of dentistsOffices of osteopathic physicians	#	## ## ## ##	##	# # #	72 26	(D) (D)	(D) (D)	(D) (D)	(D) (D)
8041 8042 805 8049, 807, 8, 9	Offices of chiropractors Offices of optometrists Nursing and personal care facilities Other health services	#######################################	π # #	# # #	# #	4 1 9	(D) (D)	(0,00)	(0)(0)	(D) (D) (D)
81	Legal services	Ħ	Ħ	Ħ	Ħ	31	(D)	(D)	(D)	(D)
823, 4, 9	Selected educational services	Ħ	Ħ	Ħ	Ħ	2	(D)	(D)	(D)	(D)
891	Engineering, architectural, and surveying services	Ħ	Ħ	Ħ	Ħ	11	(D)	(D)	(D)	(D)
893	Accounting, auditing, and bookkeeping services	Ħ	#	#	Ħ	16	(D)	(D)	(D)	(D)
83, 892, 9	Social and other services	#	Ħ	Ħ	Ħ	8	(D)	(D)	(D)	(D)
83 8 92 , 9	Social services Other services	**	**	**	**	7	(D) (D)	(D) (D)	(D) (D)	(D) (D)

Summary Statistics for Firms Subject to Federal Income Tax for Counties and for Places With 2,500 Inhabitants or More: 1982 Table 8.

		All establishments	hments				Total				Establishments with payroll	ints with pe	Salacted kin	d of the single	moli	or or			
Geographic area		±1°04.	Unincorporated businesses or operations	orated ses or ions					Paid employees	Hotels, and lodging (Sil	Hotels, motels, and other lodging places (SIC 70)	Automotive repair, services, and garages (SIC 75)	e repair, s, and ges 75)	Amusement and recreation services, including motion pictures (SIC 78, 79)	ent and services, motion rres 3, 79)	Health sexcept to (SIC 80,	Health services, except hospitals (SIC 80, ex. 806)	Legal services (SIC 81)	Brvices 81)
	Num-	Receipts (\$1,000)	Individual proprie- torships (no.)	Partner- ships (no.)	Num- ber	Receipts (\$1,000)	Annual payroll (\$1,000)	First quarter payroll (\$1,000)	for pay period including March 12 (no.)	Num- ber	Receipts (\$1,000)	N Pa	Receipts (\$1,000)	-mag	Receipts (\$1,000)	N Pag	Receipts (\$1,000)	F F	Receipts (\$1,000)
Maryland	=	ŧ	=	±	22 628	8 583 343	3 404 489	804 392	228 096	439	361 942	1 798	537 681	1 096	424 338	8 813	1 681 466	1 964	481 480
Allegany County	#####	#####	=====	#####	386 234 32 98 92	60 033 39 028 4 012 781 16 212	21 872 15 499 968 171 5 234	5 069 3 650 239 39 1 141	1 816 1 162 120 131 503	57.2.0	2 684 (D) 2 878	81 2 113 13	3 969 1 825 1 798 1 798	800-0	6 45.000 45.000	146 107 22 25 25	28 22 31 12 31 00 00 00	18 . 21	2 5.6 . 66
Anne Arundel County Annapolis Balance of county	###	===	###	###	1 745 456 1 289	490 110 129 204 360 906	179 650 50 953 128 697	41 821 12 197 29 624	14 266 3 403 10 863	25 7 18	32 422 10 213 22 209	167 139	82 238 6 188 56 050	96 12 81	36 057 4 641 31 416	473 135 338	109 486 31 853 77 833	£1288	18 282 10 844 7 438
Baltimore County	=	‡	=	=	3 766	1 152 937	481 549	113 323	36 197	48	41 489	272	87 272	216	69 415	1 242	306 443	238	32 379
Baltimore (IC)	=	‡	=	=	3 954	1 453 229	586 664	139 741	41 566	35	Q	347	136 979	110	52 447	1 231	299 227	536	238 823
Calvert County	=	±	‡	±	120	23 259	7 921	1 705	848	7	<u>Q</u>	7	1 429	80	2 112	38	9 431	5	1 180
Caroline County	=	±	=	‡	77	10 288	2 977	684	37.1	2	<u>©</u>	12	1 816	-	<u>Q</u>	12	1 276	00	742
Carroll County Taneytown Westminster Balance of county	====	====	####	====	391 12 132 247	63 286 2 201 25 290 35 795	21 410 714 10 242 10 454	4 982 166 2 497 2 319	2 084 60 876 1 148	ოო	6, .6	£ 6.00 €	8 6 6 6 6 6 6 6 6 6	8-24	6 460 1 665 (D)	115 50 62	22 455 409 12 209 9 837	27 18 18 8	3 13 (D) 4 (
Cecil County	===	###	## #	===	185 112 73	35 525 18 006 17 519	13 016 6 627 6 389	3 260 1 584 1 676	1 255 606 649	540	66 9	7 4	4 645 2 331 2 314	<u>4</u> & 0	2 380 909	123	9 439 7 996 1 443	27.	3 130 3 130
Charles County	=	#	#	=	224	32 453	11 628	2 601	1 037	5	3 449	83	2 353	9	2 156	26	9 357	20	2 560
Dorchester County Cambridge Balance of county	# ##	###	# # #	###	250 8	24 560 20 709 3 851	7 404 6 217 1 187	1 693 1 423 270	62 8 533 95	0	<u>0</u> 00	96	3 804 3 057 747	040	- 000	24 4	8 042 7 666 376	<u>4</u> 4 ,	827 827
Frederick County Burnswick Frederick Trederick Thurmort Balance of county	## # ##	#####	#####	#####	489 344 344 111	113 251 1 249 95 123 1 4111 15 468	48 020 42 246 42 246 444 4 861	10 880 107 9 609 112 1 052	3 555 2 55 2 959 4 82	€.8-4	7 478	35 10 10	11 8 079 (O)	8-205	2 590000	145 112 42 42	27 883 527 23 387 666 3 303	39 - 1	4 751 (D) 4 617 (D)
Garrett County	#	=	=	#	92	21 340	7 714	1 829	819	თ	4 960	5	591	12	1 475	53	2 865	9	481
Harford County	=====	#####	= ====	#####	597 54 181 70 292	108 079 20 664 25 312 14 637 47 466	47 299 12 517 10 421 7 456 16 905	10 539 2 759 2 378 1 650 3 752	3 416 711 827 391 1 487	044	00000	63 7 4 4 4 4 4 8	11 973 1 649 1 295 616 8 413	27 3 6 6 1 7	7 314 631 2 029 (D)	200 8 51 44 97	36 720 1 024 7 562 11 772 16 362	3.5.38	4 4 4 639 0 0 0 0 0 0 0 0 0 0 0 0 0 0 0 0 0 0 0
Howard County	=	#	#	=	722	298 177	116 972	27 314	7 463	23	<u>Q</u>	54	11 711	88	19 683	189	61 797	42	5 559
Kent CountyChestertownBalance of county	###	###	###	‡ ‡‡	264 90	10 390 7 234 3 156	3 223 2 110 1 113	783 514 269	320 215 105	υ −4	84 00 00 00	040	000	ოო [']	345	2024	4 055 3 486 569	EE.	996
Montgomery County	#	#	=	=	5 066	3 033 917	1 213 986	290 413	66 872	32	65 901	262	74 983	207	64 032	1 533	400 828	446	98 274
Four Gathersbug Poolesville Rockville Takon's Dark (part) & Balance of county	****	======	######	*****	13 319 704 36 3 989	4 336 315 717 590 461 531 12 110 2 239 633	2 588 154 105 256 143 437 4 767 908 833	35 602 97 34 702 1 166 218 231	0 110 6 449 23 8 557 286 51 447	. 4 . 9 . 8	14 168 (D) (D)	20 62 2 178	9 614 17 549 (D) (D)	23 - 174	3 814 (D) 9 730	96 120 1300	(D) 22 460 (D) 35 426 7 072 335 334	21 146 275	3 226 (D) 28 853 (D) 65 717

Summary Statistics for Firms Subject to Federal Income Tax for Counties and for Places With 2,500 Inhabitants or More: Table 8.

Establishments with payroll	Selected kind-of-business or operation groups	Legal services (SIC 81)	Receipts (\$1,000)		41 644 (D)	(D) 1 702	2 149 2 534 1 875 288 (D)	1 386 (D) (D) 28 527	965	1 915	475 (0) (0)	3 660	5 088 4 842 246	6 233 (D) .	2 - 1 - 2 - 2 - 2 - 2 - 2 - 2 - 2 - 2 -
		Health services, Legal s except hospitals (SIC 80, ex. 806)	Num-		203	+ 2	£ \$5000	10	10	18	0014	17	988	31, 32	8 200
			Receipts (\$1,000)		223 056 9 909 3 639 14 885 (D)	11 303 4 360 (D) (D)	7 929 11 571 10 258 1 571 935	2 848 (D) 589 (D) 141 794	3 012	8 882	1 549 273 1 276	15 728 14 665 1 063	39 665 31 036 8 629	39 649 29 666 9 983	7 069 1 233 613 5 223
		Hotels, motels, and other lodging places (SiC 70) (SiC 75) (SiC 78, 79)	Num- ber		861 221 28 3	1.08	17 17 17 17 17 17 17 17 17 17 17 17 17 1	10 10 2 529	12	47	000	92 8 8	143 117 26	112	31 2 2
			Receipts (\$1,000)		128 447 (0) (0)	' <u>©</u> '''	24 911 (0) (0)	(D) (D) 71 803	813	<u>Q</u>	<u>6</u> 6 '	- \$00	5 497 2 936 2 561	(D) 1 (D) 191	9 574 4 979 299 4 296
			Num- ber		142	' ' ' ' '	ee±-4	108	6	Ξ	88'	1 8 E	13	72 = 4	35 4 9 1
			Receipts (\$1,000)		92 382 (D) 3 135 2 557 1 351 (D)	2 856 (D)	(D) 8 416 3 121 635 (D)	840 (D) - 67 499	554	1 956	\$ <u>0</u> 0	2 654 1 117 1 537	7 636 4 975 2 661	6 757 (D) 5 795 (D)	85.00
			Num- ber		272 1 10 5 4	.6.01.	1920	194	'n	17	6-2	11 11	232	32.	<u>0</u> ∞α4
			Receipts (\$1,000)		34 861 (D)	(D) 7 259	3 148 (D)	(D)	(D)	Q	327	4 219 (D)	11 638 6 965 4 673	6 382 2 999 3 383	50 153 42 646 (D)
	Total	Hotels and lodgir (S)	Num- ber		86	7	'-4'-	2	2	6	400	0,44	51 8 9	13	110 86 22 22
		Paid employees for pay period including March 12 (no.)			34 426 223 673 1 413 261 50	257 963 58 27 27 26	2 170 1 496 3 058 300 386	741 52 326 326 21 941	318	1 498	131 44 87	1 127 934 193	3 195 2 230 965	2 789 27 2 138 624	2 099 1 325 111 663
		First quarter payroll (\$1,000)			115 992 1 368 1 921 4 671 219	2 011 2 816 183 86 30	10 784 5 269 4 483 689 660	4 815 83 1 118 17 73 854	649	5 380	235 60 175	3 440 2 958 482	9 090 7 259 1 831	9 444 35 7 576 1 833	3 525 2 023 2 023 1 299
		Annual payroll (\$1,000)			493 078 5 423 7 675 15 550 3 811	7 665 11 887 818 368 122	50 369 23 014 22 579 3 313 2 775	19 120 342 3 893 87 313 228	2 849	22 966	1 050 240 810	14 557 12 665 1 892	38 674 31 133 7 541	38 357 160 30 548 7 649	21 633 13 393 816 7 424
		Receipts (\$1,000)			1 278 589 10 221 19 100 35 894 11 066 2 110	14 283 31 986 2 326 1 218 300	124 923 56 036 69 931 7 417 11 375	47 970 1 111 9 191 129 822 002	8 365	48 434	4 217 1 303 2 914	37 866 31 309 6 557	99 838 76 657 23 181	94 686 639 74 779 19 268	80 514 53 586 3 295 23 633
		Num-			2 908 45 67 133 20 7	38 7 7 4	134 172 172 24	56 21 21 4 1 923	69	198	40 17 23	196 148 48	485 352 133	397 330 62	319 180 25 114
All establishments		orated es or ons	Partner- ships (no.)		#####	#### #	=====	#####	=	#	###	###	###	====	====
		Unincorporated businesses or operations	Individual proprie- torships (no.)		######	=====	=====	=====	=	=	###	###	###	====	====
	Receipts (\$1,000)				#######	=====	#####	#####	=	#	===	###	±==	====	====
	Num-				======	#####	=====	=====	#	#	###	###	## #	====	####
Geographic area				Maryland—Con.	Prince George's County Berwyn Heights Bladensburg Bwrie Bwrie Brentwood	Cheverly College Park District Heights Forest Heights	Greenbelt Hyattsville Lariel Mount Rainier New Carrollton	Riverdale Seat Pleasant Takonna Park (parl) Δ University Park Balance of county	Queen Anne's County	St. Mary's County	Somerset CountyCrisfieldBalance of county	Talbot CountyEaston Balance of county	Washington County Hagerstown Balance of county	Wicomico County	Worcester County Coan City Pocomoke City Balance of county

Table 9. Counties Ranked by Volume of Receipts of Firms Subject to Federal Income Tax: 1982

[Includes only establishments with payroll. For meaning of abbreviations and symbols, see introductory text. For explanation of terms and comparability of 1977 and 1982 censuses, see appendix A. For information on geographic areas followed by Δ , see appendix F]

			Cumula	ative				Cumula	tive
Geographic area	Rank ¹	Receipts (\$1,000)	Receipts (\$1,000)		Geographic area	Rank ¹	Receipts (\$1,000)	Receipts (\$1,000)	Percent of State total
Maryland	(X)	8 583 343	8 583 343	100.0	Maryland—Con.				
Montgomery Baltimore (IC) Prince George's Baltimore Anne Arundel	1 2 3 4 5	3 033 917 1 453 229 1 278 589 1 152 937 490 110	3 033 917 4 487 146 5 765 735 6 918 672 7 408 782	67.2 80.6	St. Mary's Talbot Cecil	13 14 15 16 17	60 033 48 434 37 866 35 525 32 453	8 326 646 8 375 080 8 412 946 8 448 471 8 480 924	97.0 97.6 98.0 98.4 98.8
Howard	6 7 8 9 10 11 12	298 177 113 251 108 079 99 838 94 686 80 514 63 286	7 706 959 7 820 210 7 928 289 8 028 127 8 122 813 8 203 327 8 266 613	91.1 92.4 93.5 94.6 95.6	Dorchester Calvert Garrett Kent Caroline Queen Anne's Somerset	18 19 20 21 22 23 24	24 560 23 259 21 340 10 390 10 288 8 365 4 217	8 505 484 8 528 743 8 550 083 8 560 473 8 570 761 8 579 126 8 583 343	99.1 99.4 99.6 99.7 99.9 100.0 100.0


¹Counties with suppressed receipts (if applicable) are listed at end of table rather than by rank to avoid disclosing data for individual companies.

Table 10. Places With 2,500 Inhabitants or More Ranked by Volume of Receipts of Firms Subject to Federal Income Tax: 1982

[includes only establishments with payroll. For meaning of abbreviations and symbols, see introductory text. For explanation of terms and comparability of 1977 and 1982 censuses, see appendix A. For information on geographic areas followed by Δ, see appendix F]

			Cumulative					Cumula	tive
Geographic area	Rank ¹	Receipts (\$1,000)	Receipts (\$1,000)	Percent of State total	Geographic area	Rank ¹	Receipts (\$1,000)	Receipts (\$1,000)	Percent of State total
Maryland	(X)	8 583 343	8 583 343	100.0	Maryland — Con.				
Baltimore (IC)	1 2 3 4 5	1 453 229 461 531 315 717 129 204 124 923	1 453 229 1 914 760 2 230 477 2 359 681 2 484 604	16.9 22.3 26.0 27.5 28.9	Havre de Grace	24 25 26 27 28	14 637 14 283 11 375 11 066 10 221	3 261 922 3 276 205 3 287 580 3 298 646 3 308 867	38.0 38.2 38.3 38.4 38.5
Frederick Hagerstown Salisbury Lurel Hyattsville	6 7 8 9 10	95 123 76 657 74 779 69 931 56 036	2 579 727 2 656 384 2 731 163 2 801 094 2 857 130	30.1 30.9 31.8 32.6 33.3	Mount Rainier Chestertown Chevy Chase Section Four Frostburg Pocomoke City	29 30 31 32 33	7 417 7 234 4 336 4 012 3 295	3 316 284 3 323 518 3 327 854 3 331 866 3 335 161	38.6 38.7 38.8 38.8 38.9
Ocean City	11 12 13 14 15	53 586 47 970 39 028 35 894 31 986	2 910 716 2 958 686 2 997 714 3 033 608 3 065 594	33.9 34.5 34.9 35.3 35.7	District Heights Taneytown Capitol Heights Thurmont Crisfield	34 35 36 37 38	2 326 2 201 2 110 1 411 1 303	3 337 487 3 339 688 3 341 798 3 343 209 3 344 512	38.9 38.9 38.9 38.9 39.0
Easton	16 17 18 19 20	31 309 25 312 25 290 21 301 20 709	3 096 903 3 122 215 3 147 505 3 168 806 3 189 515	36.1 36.4 36.7 36.9 37.2	Brunswick	39 40 41 42 43	1 249 1 218 1 111 781 639	3 345 761 3 346 979 3 348 090 3 348 871 3 349 510	39.0 39.0 39.0 39.0 39.0
AberdeenBladensburg	21 22 23	20 664 19 100 18 006	3 210 179 3 229 279 3 247 285	37.4 37.6 37.8	Poolesville Glenarden University Park	44 45 46	590 300 129	3 350 100 3 350 400 3 350 529	39.0 39.0 39.0

¹Places with suppressed receipts (if applicable) are listed at end of table rather than by rank to avoid disclosing data for individual companies.



APPENDIX A. General Explanation

CENSUS COVERAGE AND METHODOLOGY

Structure and method of enumeration—Firms in the 1982 Census of Service Industries were divided into the nonmail universe and mail universe. The coverage and the method of obtaining census information from each follow:

1. The nonmail universe consists of selected small employers, i.e., single-establishment firms with payroll below a specified cutoff. (The term "employers" refers to firms with one or more paid employees at any time during 1982 as shown in the active administrative records of other Federal agencies, whether or not they were subject to payment of Federal Insurance Contributions Act (FICA) taxes.) Although the cutoff varied by kind of business, small employers generally were firms with one to four employees; they represented about 10 percent of total receipts of establishments covered in the census.

Data on receipts, payroll, and employment for employer firms below the cutoff were derived or estimated from administrative records of other Federal agencies, except for a 10-percent sample of small employer firms in classifications for which specialized data requirements precluded reliance solely on administrative records sources.

- The mail universe consists of firms for which information was obtained basically by means of a mail canvass and includes:
 - a. Large employers, i.e., all employer firms above the size cutoff referred to in section 1. above. Within this category, a report of company organization is conducted periodically to identify firms which operated establishments at more than one location and to obtain information on payroll and mid-March employment at each location. The 1981 Report of Company Organization was used as a coverage check in the census. In the census mailing package containing the appropriate 1982 questionnaires, multiestablishment firms also were sent a form to use in updating the list of establishments with those opened since 1981.
 - b. The 10-percent sample of small employer firms in classifications for which specialized data requirements precluded reliance solely on administrative records sources (see section 1 above). These were sent the census mailing packages containing the appropriate 1982 questionnaire.

Method of classifying kinds of business—The service industries classifications for all establishments were based on the Standard Industrial Classification (SIC) Manual.¹ However, the method of assigning these classifications, and the level of detail at which establishments were classified, differed between the non-mail and mail universes as follows:

1. The nonmail universe was classified on the basis of the most current census kind-of-business classification available from one of the Bureau's current sample surveys or the 1977 census. Otherwise, the classification was obtained from the administrative records of other Federal agencies.

If the census or administrative record classification proved inadequate (none corresponded to a 1982 census classification in the detail required for employers), the firm was sent a brief inquiry requesting information necessary to assign a 1982 census kind-of-business code.

 Establishments in the mail universe were classified on the basis of their self-designation, answers to questions on receipts by type of service provided, and other special inquiries.

COMPARABILITY OF THE 1977 AND 1982 CENSUSES

The 1977 and 1982 censuses were conducted under similar conditions and procedures except for the following:

Geographic areas—The boundaries of a number of areas for which data are shown in the 1982 census are not the same as in the 1977 census because of annexations, other boundary changes, redefinitions of SMSA's, and changes in qualifying criteria since 1977.

In 1977, separate data were published for certain census-defined, unincorporated places with 25,000 inhabitants or more. For 1982, data for census-defined, unincorporated places are no longer shown separately, but are included as part of the "remainder of county" statistics. In addition, improved methods, used in the 1982 census for determining the proper geographic areas into which businesses are tabulated within a given county, resulted in a number of businesses that were not tabulated as part of the "remainder of county" statistics in previous censuses being included within the "remainder of county" for 1982.

^{&#}x27;Standard Industrial Classification Manual: 1972. For sale by Superintendent of Documents, U.S. Government Printing Office, Washington, D.C. 20402. Stock No. 041-001-00066-6. 1977 Supplement, Stock No. 003-005-00176-0.

In 1977, special economic urban areas (see Geographic Areas Covered in introductory text) in New England qualified for separate publication if they had an urban population of at least 2,500 and a total population of at least 10,000. For 1982, the urban population requirement has been eliminated, and the area must have a population of 10,000 to qualify for separate publication.

Nonemployer firms—In 1977 and prior censuses, the combined data for all establishments (nonemployer firms plus establishments of employer firms) were presented for selected kind-of-business classifications, including all 2-digit major industry groups. For these censuses, data for nonemployer firms were obtained from administrative records of the Internal Revenue Service (IRS) based on business tax returns. For 1982, data for nonemployers and the combined data for all establishments are not available. These data could not be published as planned because many businesses were miscoded by the IRS into various miscellaneous categories rather than in the specific kinds of business. As a result, when the IRS supplied the Bureau of the Census with the kind-of-business codes derived from information reported for 1982 by businesses on IRS form 1040, Schedule C, the Bureau found that there were proportionately far more businesses classified in miscellaneous categories for 1982 than for 1977. The Bureau of the Census and the IRS are taking steps to ensure that data can be published for all establishments by kind of business in the 1987 and subsequent censuses.

Scope—In the 1977 Census of Service Industries, data were presented in the Geographic Area Series of reports in two separate segments. One segment was comprised of establishments of firms subject to Federal income tax and classified in industries covered in censuses prior to 1977.2 The second segment was comprised of two sections. One section included establishments of firms which were subject to Federal income tax but classified in industries which were not covered in the censuses prior to 1977.3 Also included in this section was arrangement of passenger transportation (SIC 4722). The other section included all firms that were exempt from Federal income tax under provisions of section 501 or 521 of the Internal Revenue Code.4 Establishments of firms subject to Federal income tax were tabulated separately from those exempt from Federal income tax. The 1982 Census of Service Industries eliminates this segmentation. However, the taxable/tax-exempt distinction is maintained.

Some industries covered in the 1977 census were not covered for 1982: SIC's 806, 821, 822, 863, and 865. SIC 4722, which was included in the 1977 Census of Service Industries, is now published as part of the 1982 report, Selected Statistics for Transportation Industries, part of the 1982 Census of Transportation.

Federal income tax status/kind-of-business combinations—In the 1977 Census of Service Industries, firms were classified based on Federal income tax filing requirements. This classification was based primarily upon the response to an inquiry on the census questionnaire. Establishments which indicated that all or part of their income was exempt from Federal income tax under provision of section 501 or 521 of the IRS code were classified as tax-exempt; establishments indicating no such exemption were classified as taxable. For establishments in the nonmail universe, the tax status classification was based upon the type of tax return filed by the firm or organization.

For the most part, in 1977, establishments were grouped for publication according to their tax status. However, a few kinds of business⁵ were assumed to be exempt from Federal income tax, and were tabulated with the tax-exempt category. Establishments of firms that were exempt from Federal income tax, but which were in a kind of business not generally expected to be exempt, were tabulated in a miscellaneous kind-of-business category.

For the 1982 census, the same kinds of business⁵ are definitionally considered exempt from Federal income tax, certain kinds of business⁶ are tabulated according to their tax status, and the remaining kinds of business are definitionally considered subject to Federal income tax. The miscellaneous kind-of-business category of firms exempt from Federal income tax has been eliminated.

Volume measure—For 1982, as in previous censuses, the basic dollar volume measure for firms subject to Federal income tax is receipts; however, for 1982 the basic dollar volume measure for the tax-exempt category is revenue. For 1977, expenses was used as the basic measure. For 1982, expenses data are shown in table 2 for comparison to 1977. (See definitions of receipts, revenue, and expenses in the Explanation of Terms section below.)

EXPLANATION OF TERMS

Establishments — An establishment is a single physical location at which business is conducted. It is not necessarily identical with a company or enterprise, which may consist of one establishment or more. Statistics for service industries represent a summary of reports for individual establishments rather than companies. For cases where a census report was received, separate information was obtained for each location where business was conducted. When administrative records of other Federal agencies were used instead of a census report, no information was available on the number of locations operated. Estimates of this number were derived from a sample and will be provided in the service industries report, Miscellaneous Subjects (SC82-I-4). Each census report was tabulated according to the physical location at which

²SIC's 701; 703; 72; 73; 75; 76; 78; 79; 8072; 81; 891.

³SIC's 702; 704; 80 ex. 8072; 82; 83; 89 ex. 891.

^{*}SIC's 4722; 84; 86 ex. 866; and other SIC's also mentioned in footnotes 2 and 3.

⁵SIC's 84; 86 ex. 866; 8111 pt...

⁶7011 pt., 7032, 7041, 7391, 7392, 7397, 7922, 7929, 7997, 7999 pt., 8051, 8059, 8081, 8091, 82, 83, and 8922.

the business was conducted. The count of establishments in this publication represents the number in business at the end of the year.

A comparison of the number of establishments in business at the end of the year versus the number active any time during the year for the United States as a whole is presented by kind-of-business group in appendix G of the United States Summary report included as part of this series.

When two activities or more were carried on at a single location under a single ownership, all activities generally were grouped together as a single establishment. The entire establishment was classified on the basis of its major activity and all data for it were included in that classification. However, when distinct and separate economic activities (for which different industry classification codes were appropriate) were conducted under the same ownership at a single location, and when conditions prescribed by the SIC manual for recognizing the existence of more than one establishment were met, separate establishment reports for each of the different activities were obtained in the census.

Leased service departments (separately owned businesses operated as departments or concessions of another service establishment or of a retail business under another ownership, such as a separately owned shoe shine parlor in a barber shop or a beauty salon in a department store) are treated as separate service establishments for census purposes. Leased retail departments located in service establishments (e.g., a gift shop located in a hotel) are considered separate retail establishments.

Firms—A firm is a business organization or entity consisting of one domestic establishment (location) or more under common ownership or control. For economic census purposes, the terms "firm" and "company" are synonymous.

Receipts (Basic dollar volume measure for service establishments of firms subject to Federal income tax)—Includes receipts from customers or clients for services rendered, from the use of facilities, and from merchandise sold during 1982 whether or not payment was received in 1982, except for health practitioners, legal services, and architectural, engineering and surveying services, which reported on a cash basis (payments received in 1982 regardless of when services were rendered). Gasoline, liquor, tobacco, and other excise taxes, which are paid by the manufacturer or wholesaler and included in the cost of goods purchased, are also included.

Receipts are net after deductions for refunds and allowances for merchandise returned by customers. Receipts do not include sales, occupancy, admissions, or other taxes collected from customers and remitted directly by the firm to a local, State, or Federal tax agency; nor do they include nonoperating income from such sources as interest, investments, or sale or rental of real estate.

Receipts in this report do not include service receipts of manufacturers, wholesalers, retail establishments, or other businesses whose primary activity is other than service. They do, however, include receipts other than

from services rendered (e.g., sale of merchandise to individuals or other businesses) by establishments primarily engaged in performing services and classified in the service industries.

Although the count of establishments in this report represents the number in business at the end of the year, the receipts figures include receipts of all establishments in business at any time during the year.

Revenue (Basic dollar volume measure for firms exempt from Federal income tax)—Includes revenue from customers or clients for services rendered and merchandise sold during 1982 whether or not payment was received in 1982. Also included are income from interest, dividends, gross contributions, gifts, and grants (whether or not restricted for use in operations), rents, royalties, dues and assessments from members and affiliates, and net receipts from fundraising activities. Receipts from taxable business activities, as well as tax-exempt activities, are included.

Revenue does not include sales, admissions, and other taxes collected by the organization from customers or clients and paid directly to a local, State, or Federal tax agency; income from the sale of real estate, investments, or other assets; receipts of separately operated departments, concessions, etc., which are leased to others; and amounts transferred to operating funds from capital or reserve funds.

Expenses—Expenses include payroll, employee benefits, interest and rent, taxes, cost of supplies used for operation, depreciation expense, fees paid for fundraising, and other expenses charged to operations during 1982.

Expenses in this report exclude outlays for purchase of real estate; construction and all other capital improvements; funds invested; assessments or dues paid to the parent or other chapters of the same organization; and, for fundraising organizations, funds transferred to charities and other organizations.

Annual payroll—Payroll includes all forms of compensation such as salaries, wages, commissions, bonuses, vacation allowances, sick-leave pay, and the value of payments in kind (e.g., free meals and lodgings), paid during the year to all employees. Tips and gratuities received by employees from patrons and reported to employers are included. For corporations, it includes amounts paid to officers and executives; for unincorporated businesses, it does not include profit or other compensation of proprietors or partners. Payroll is reported before deductions for social security, income tax, insurance, union dues, etc. This definition of payroll is the same as that used by the Internal Revenue Service on form 941.

First quarter payroll—This item consists of payroll, as defined above, paid to persons employed at any time during the quarter January to March 1982.

Paid employees for pay period including March 12—Paid employees consist of the full-time and part-time employees, including salaried officers and executives of

corporations, who were on the payroll in the pay period including March 12. Included are employees on paid sick leave, paid holidays, and paid vacations; not included are proprietors and partners of unincorporated businesses. The definition of paid employees is the same as that used on IRS form 941.

Legal form of organization—The legal form of organization for firms in the mail universe was based on the response to the organization status inquiry on the various census forms. The legal form of organization of nonmail firms was generally based on administrative records of other Federal agencies.

Limited data are published in this series of reports for individual proprietorships and partnerships. A later service industries report, Establishment and Firm Size (Including Legal Form of Organization), SC82-I-1, will present data by the following legal forms of organization for firms subject to Federal income taxes:

- 1. Corporations.
- 2. Individual proprietorships.
- 3. Partnerships.
- 4. Other.

Auxiliary establishments—Each company included in this census was asked to identify and report separately auxiliary locations whose primary functions were to manage, administer, service, or support the activities of the other establishments of the company. Data for auxiliaries which primarily support service establishments are presented for selected industrial classifications in tables included in the United States Summary report of this series. Data for auxiliaries are presented for more detailed industry breakdowns in a subsequent report issued as part of the 1982 Enterprise Statistics reports.

KIND-OF-BUSINESS CLASSIFICATIONS

Services, as defined in the 1972 SIC manual, include establishments primarily engaged in rendering a wide variety of services to individuals and business establishments.

Establishments covered by the census were assigned kind-of-business classifications according to the industry classifications defined in the 1972 SIC manual. When a more detailed classification than defined in the SIC manual was needed, additional kinds of business were identified within an SIC industry.

Some of the kind-of-business titles and/or codes used on several of the report forms are different from those in the 1972 SIC manual. The code variations do not affect the data tabulated in these publications, since all necessary adjustments are made during the data processing stage.

The basis for a kind-of-business classification is described above in Method of Classifying Kinds of Business. Descriptions for those kinds of business for which data are provided in this report follow.

Hotels, Rooming Houses, Camps, and Other Lodging Places (SIC Major Group 70)

This group includes establishments engaged in providing lodging, or lodging and meals, and camping facilities. Hotels which provide accommodations for permanent residents, tourist homes, and residential mobile home parks are classified in Major Group 65, Real Estate.

Hotels, motor hotels, and motels (SIC 7011)—The SIC manual combines hotels and motels into a single classification, Hotels, motels, and tourist courts.

For large geographic areas, however, data are presented for the following subdivisions of this classification:

- 1. Hotels, 25 guestrooms or more.
- 2. Hotels, less than 25 guestrooms.
- 3. Motels, tourist courts.
- 4. Motor hotels.

The classification of individual establishments into hotels, motor hotels, and motels and tourist courts was based primarily on the respondent's self-designation.

Rooming and boarding houses (SIC 702)—Establishments renting rooms, with or without board, on a fee basis to permanent or transient guests. Homes for the aged, for children, and for the handicapped that provide additional services, other than nursing care, are classified in Residential care (SIC 836) and homes that provide nursing care in Nursing and personal care facilities (SIC 805). Houses run by membership organizations are classified in Organization hotels and lodging houses, on membership basis (SIC 704).

Sporting and recreational camps (SIC 7032)—Sporting and recreational camps providing lodging and meals or lodging only. These include children's camps, fishing camps, hunting camps, and dude ranches.

Trailering parks and camp sites for transients (SIC 7033)—Establishments providing overnight or short-term sites for trailers, campers, or tents. Residential mobile home parks are classified in Major Group 65, Real Estate.

Organization hotels and lodging houses, on membership basis (SIC 704)—Lodging houses and hotels operated by membership organizations for the benefit of their members and guests, and not open to the general public. Commercial hotels operated by such organizations are classified in Hotels, motor hotels, and motels (group 701). Resident homes for the aged and others in need of residential, social, and personal care are classified in Residential care (SIC 836).

Personal Services (SIC Major Group 72)

This group includes establishments primarily engaged in providing services generally involving the care of one's

SERVICE INDUSTRIES-GEOGRAPHIC AREA SERIES

personal appearance or apparel, such as barber and beauty shops, dry-cleaning plants, laundries, and photographic studios.

For establishments classified in SIC 721, data for collecting and distributing units (branch outlets, pickup stations, terminals, or depots) owned and operated by a firm which does its own work are merged with those for the firm which owned them, and are not considered as separate establishments.

Power laundries, family and commercial (SIC 7211) — Establishments primarily engaged in operating mechanical laundries with steam or other power. Independently owned agencies for laundry plants are classified in SIC 7212. Laundries using small power equipment of household type are classified in SIC 7219. Excluded are establishments which have power laundry equipment, but which are primarily engaged in a specialty, such as industrial laundering, linen rental, or diaper service. These are classified in other categories within SIC 721.

Garment pressing, and agents for laundries and dry cleaners (SIC 7212)—Establishments primarily engaged in providing laundry and dry-cleaning services, but which have laundry and/or dry-cleaning work done by others. Independently owned collecting and distributing agencies serving dry-cleaning plants or power laundries are included in this classification.

Linen supply (SIC 7213)—Establishments primarily engaged in supplying, on a rental basis, such laundered linens as uniforms, aprons, table covers, bed linens, and towels. Establishments included in this classification may or may not operate their own power laundry facilities.

Diaper service (SIC 7214)—Establishments primarily engaged in supplying diapers (including disposable) and other baby linens to homes, usually on a rental basis. Such establishments may or may not operate their own power laundry facilities.

Coin-operated laundries and dry cleaning (SIC 7215) — Establishments primarily engaged in the operation of coin-operated laundry and/or dry-cleaning equipment. Included are establishments known as laundromats, launderettes, self-service dry cleaners, etc. Establishments which operate coin-operated laundering machines in apartment houses and similar locations are included. Establishments which rent coin-operated laundering machines (e.g., to apartment houses) are classified in SIC 7394.

For large geographic areas, data are presented for the following subdivisions of this classification:

- 1. Coin-operated laundries and dry-cleaning stores.
- 2. Coin-operated laundry machine routes.

Dry-cleaning plants, except rug cleaning (SIC 7216) — Plants primarily engaged in dry cleaning or dyeing apparel and household fabrics other than rugs for the general public. Establishments primarily engaged in cleaning and repairing rugs are classified in SIC 7217. Independently

owned agencies for cleaning plants are classified as SIC 7212. Establishments known as ''tailor shops'' or ''cleaners'' are included in this classification only if they do their own cleaning.

Carpet and upholstery cleaning (SIC 7217)—Plants primarily engaged in cleaning carpets and upholstered furniture. Establishments primarily engaged in rug repairing are classified in SIC 7699.

Industrial launderers (SIC 7218)—Establishments primarily engaged in supplying laundered or dry-cleaned work uniforms, wiping towels, safety equipment (gloves, flame resistant clothing, etc.), dust control items (treated mats or rugs, mops, tool dust covers, cloths, etc.), and similar items to industrial or commercial users. These items may belong to the industrial launderers and be supplied to users on a rental basis, or they may be the customer's own goods. Establishments included in this industry may or may not operate their own laundry or drycleaning facilities.

Laundry and garment services, n.e.c. (SIC 7219)—Establishments primarily engaged in furnishing other laundry services, including repairing, altering, and storing clothes for individuals, and in the operation of Chinese, French, and other hand laundries. Custom tailors and fur shops making fur apparel to custom order are classified in retail trade.

Photographic studios, portrait (SIC 722)—Establishments primarily engaged in photography for the general public. Included in this classification are portrait photographers and school, home, and transient photographers. Establishments primarily engaged in commercial photography are classified in SIC 7333. Establishments primarily engaged in film developing and/or print processing for the trade or for the general public are included in SIC 7395; those engaged in motion picture film processing are classified in SIC 7819.

Beauty shops (SIC 723)—Establishments primarily engaged in providing beauty services or both beauty and barber services. Schools for the instruction of beauticians are also included provided a clinic is operated in which a charge is made for services performed by students. Beauty shop concessions (owned and operated by concessionaires) in hotels, department stores, etc., are included. However, beauty shops owned by another business and operated as part of that other business (e.g., hotels, department stores) are not included.

Barber shops (SIC 724)—Establishments primarily engaged in providing barber services. Barber colleges are also included provided a charge is made for services performed by students. Barber shop concessions (owned and operated by concessionaires) in hotels and other places are included. However, barber shops owned by another business and operated as part of that other business (e.g., hotels) are not included.

Shoe repair, shoe shine, and hat-cleaning shops (SIC 725)—Establishments primarily engaged in repairing footwear, shining shoes, or cleaning and blocking hats. Shoe repair, shoe shine, or hat-cleaning departments operated as part of other service or retail establishments, such as valet shops, laundries; shoe stores, and department stores, are not included as separate service establishments unless independently owned and operated.

Funeral service and crematories (SIC 726)—Establishments primarily engaged in preparing the dead for burial, conducting funerals, and cremating the dead. Receipts include funeral merchandise sold and services provided directly by the establishments, such as caskets, burial clothing, and ambulance service. Also included in the receipts are reimbursements for expenditures made to other establishments for funeral-related merchandise sales and services, such as flower sales and livery service. Cemeteries, and crematories operated in conjunction with cemeteries, are classified in SIC 6553; crematories and burial services for pets, in SIC 0752.

Miscellaneous personal services (SIC 729) — Establishments primarily engaged in providing personal services, not elsewhere classified, such as Turkish baths; reducing salons; costume and formal wear rental; operation of coin-operated personal service machines, such as weighing machines, public lockers (except cold storage), pay toilets, etc.; social escort service; checkroom concessions; dressmaking service (material owned by customer); and income tax return preparation service. Establishments operating coin-operated amusement machines, such as pinball machines and juke boxes, are classified in SIC 7993. Coin-operated machine rental is classified in SIC 7394. Establishments which operate coin-operated laundering machines in apartment houses and similar locations are classified in SIC 7215.

For large geographic areas, data are presented for the following subdivisions of this classification:

- 1. Reducing salons and health clubs, except resorts.
- 2. Tax preparation services.
- 3. Other personal services, n.e.c.

Business Services (SIC Major Group 73)

This group includes establishments primarily engaged in providing services, not elsewhere classified, to business enterprises on a fee or contract basis.

Advertising agencies (SIC 7311)—Establishments primarily engaged in preparing advertising (writing copy, art work, graphics, and other creative work); providing advertising consultation; and placing advertising in periodicals, newspapers, radio, television, or other advertising media, for clients on a commission or fee basis. Establishments which place advertising with media only (media buying services) are classified in SIC 7319. Establishments which provide commercial art for advertising, but do not place the advertising with media, are

classified in SIC 7333. Establishments which write copy, but do not place advertising with media, are classified in SIC 8999. Establishments which solicit advertising for nonaffiliated radio, television, newspapers, or magazines are classified in SIC 7313.

Outdoor advertising services (SIC 7312)—Establishments primarily engaged in the preparation and presentation of poster displays and painted and electric displays (principally outdoors) on panels, bulletin boards, and frames. Such establishments may (as incidental services) construct, repair, and maintain display boards and post advertisements. Sign painting shops are classified in SIC 7399. Shops which make neon signs to order are classified in manufacturing. Establishments primarily engaged in erecting signs are classified in construction.

Radio, TV, and publishers' advertising representatives (SIC 7313)—Establishments primarily engaged in soliciting advertising on a fee basis for (nonaffiliated) newspapers, magazines, and other publications or for radio and television stations. Advertising sales offices operated by these media are classified as auxiliaries and are not included in this census.

Advertising, n.e.c. (SIC 7319)—Establishments primarily engaged in furnishing advertising services, not elsewhere classified, such as handbill distribution, distribution of samples, and transit advertising. Establishments which are primarily engaged in providing commercial art or graphics for the advertising industry are classified in SIC 7333. Establishments primarily engaged in mail advertising services, compiling and selling mailing lists, and related services are classified in SIC 7331.

Consumer credit reporting agencies, mercantile reporting agencies, and adjustment and collection agencies (SIC 732)—Establishments primarily engaged in mercantile and consumer credit reporting or the collection or adjustment of claims. Centralized charge services are classified in SIC major group 61. Insurance adjustment agencies and loan companies are also excluded from this census.

For large geographic areas, data are presented for the following subdivisions of this classification:

- 1. Adjustment and collection agencies.
- 2. Mercantile reporting agencies.
- 3. Consumer credit reporting agencies.

Direct mail advertising services (SIC 7331)—Establishments primarily engaged in furnishing services for direct mail advertising, such as creating, producing, and mailing of direct mail advertising. This industry also includes establishments primarily engaged in compiling and selling mailing lists. Establishments primarily engaged in reproducing direct mail copy to order, but which perform none of the other direct mail advertising services, are classified in SIC 7339. Establishments engaged only in printing the copy are classified in manufacturing.

Blueprinting and photocopying services (SIC 7332)—Establishments primarily engaged in reproducing drawings, plans, maps, or other copy, by blueprinting or photocopying. Printing, including "quick printing," is classified in manufacturing.

Commercial photography, art, and graphics (SIC 7333)—Establishments engaged in performing graphics, commercial art, or commercial photography services for advertising agencies, publishers, and other business and industrial users. Producers of still and slide films are included here. Establishments engaged in medical photography and art are classified in SIC 8091. Art, except commercial and medical, is classified in SIC 8999. Establishments primarily engaged in portrait photography are classified in SIC 7221.

For large geographic areas, data are presented for the following subdivisions of this classification:

- 1. Commercial photography.
- 2. Commercial art.
- 3. Graphic arts and related design and commercial photography, n.e.c.

Stenographic services; and reproduction services, n.e.c. (SIC 7339)—Establishments primarily engaged in furnishing stenographic services and establishments primarily engaged in mimeographing, rotoprinting, multilithing, and reproduction services. Not included in this industry are establishments primarily engaged in printing (included in manufacturing), blueprinting and photocopying (SIC 7332), and duplicating in connection with direct mail advertising (SIC 7331).

Window cleaning (SIC 7341)—Establishments primarily engaged in cleaning windows in structures.

Disinfecting and exterminating services (SIC 7342)— Establishments primarily engaged in providing disinfecting and deodorizing services and in exterminating insects, rodents, and other pests.

Cleaning and maintenance services, n.e.c. (SIC 7349)—Establishments primarily engaged in furnishing, to structures, cleaning and maintenance services, not elsewhere classified, such as janitorial services, floor waxing, and office cleaning. General building maintenance service is included, but general repair contractors primarily engaged in building repair and maintenance work, or in the cleaning of building exteriors by sand or steam blasting, or in cleaning up after construction, are classified in construction.

News syndicates (SIC 735)—Establishments primarily engaged in furnishing news, pictures, features, etc., and in supplying news reporting services to newspapers, periodicals, and radio and television broadcasters. Non-profit syndicates operated on a membership basis and commercial (nonmembership) news syndicates are both included in this classification. Separate establishments of newspaper and periodical publishers which are engaged in gathering news are classified as auxiliaries.

Employment agencies (SIC 7361)—Establishments primarily engaged in providing placement and employment services to employers or those seeking employment. Modeling agencies and nurses' registries are included. Theatrical, radio, and television employment agencies are classified in SIC 7922; motion picture casting bureaus, in SIC 7819; and establishments engaged in furnishing help to other businesses, in SIC 7362.

Help supply services (SIC 7362)—Establishments primarily engaged in supplying help (except agricultural) to other businesses on a contract basis. The help supplied is on the payroll of the supplying establishment. Included are establishments known as 'labor pools' and 'contract labor offices.' Establishments primarily engaged in providing placement and employment services are classified in SIC 7361.

For large geographic areas, data are presented for the following subdivisions of this classification:

- 1. Office help supply services.
- 2. Help supply, except office workers.

Facilities management services (SIC 7369) — Establishments, not elsewhere classified, primarily engaged in providing personnel to operate specified facilities or to provide services on a fee or contract basis within another business (or government) establishment or installation. Establishments primarily providing one specialized service are classified in the specialized industry, e.g., janitorial service is included in SIC 7349. Management service only is classified in SIC 7392. Computer facilities management is classified in SIC 7374. Establishments which provide both management and staff to operate a business are classified according to the type of activity of the business operated.

Computer programming and other software services (SIC 7372)—Establishments primarily engaged in providing services in computer programming, systems design and analysis, and other computer software. Establishments primarily engaged in the reproduction and sale of prepackaged computer programs and other software may be included here. When not computer related, these services are classified in SIC 7392.

Data processing services (SIC 7374)—Establishments primarily engaged in providing data processing services to others. Service may consist of complete processing and preparation of reports from data supplied by the customer or it may be specialized, such as keying or making data processing equipment available to others on an hourly or time-sharing basis. Also included are establishments primarily engaged in the management and operation of the computer and data processing facilities of others on a continuing basis.

For large geographic areas, data are presented for the following subdivisions of this classification:

- Data processing services, except facilities management.
- 2. Computer facilities management.

Computer related services, n.e.c. (SIC 7379) — Establishments primarily engaged in providing computer-related services, not elsewhere classified. Renting and leasing of computers and related data processing equipment is included here, except for finance leasing, which is classified in SIC major group 61. Direct leasing by computer manufacturers is classified in manufacturing or wholesale trade. Also included here are establishments engaged in repair and maintenance of computers, and computer consulting services.

Research and development laboratories (SIC 7391)—Establishments primarily engaged in laboratory or other physical research and development activities on a fee or contract basis. Research and development laboratories which perform supporting services for other establishments of the same company are classified as auxiliary to the establishments serviced and are not included here. Also excluded from this classification are establishments engaged in speculative research and development with the intent to manufacture the products of the research or to license others for the use of the patents or processes developed. Nonprofit research agencies funded primarily by investments, grants, or contributions are classified in SIC 8922.

Management, consulting, and public relations services (SIC 7392)—Establishments primarily engaged in furnishing a wide variety of general or specialized management, consulting, or public relations services, such as business analysis, business research, efficiency planning, industrial management, market research, personnel management, and traffic consulting, on a contract or fee basis. Establishments primarily engaged in computer related systems analysis, systems engineering, operations research, and other software services, including computer programming services, are classified in SIC 7372. Management and operation of a business, where operating staff as well as management are provided, is classified in the industry of the establishment managed, e.g., hotel management and operation.

For large geographic areas, data are presented for the following subdivisions of this classification:

- 1. Management and administrative services.
- 2. Public relations services.
- 3. Management consulting services.
- 4. Economic and sociological research.
- 5. Consulting services, n.e.c.

Detective agencies and protective services (SIC 7393)—Establishments primarily engaged in providing personnel for detective, investigative, patrolling, night watching, or personal protection services for businesses and/or individuals. Establishments primarily engaged in installation, maintenance, and monitoring of mechanical protective devices, such as burglar and fire alarm systems, are classified here, but establishments engaged only in the installation of such devices are included in construction,

and establishments engaged only in the sale and installation of such devices are classified in wholesale or retail trade. Armored car services are also included in this industry.

For large geographic areas, data are presented for the following subdivisions of this classification:

- 1. Detective agencies and guard services.
- 2. Armored car services.
- 3. Burglar and fire alarm systems.

Equipment rental and leasing services (SIC 7394) -Establishments primarily engaged in renting or leasing (except finance leasing) of machinery, tools, and other equipment, including heavy construction and earth moving equipment. Establishments primarily engaged in finance leasing are classified in SIC major group 61. Establishments renting and leasing automobiles and trucks without drivers are classified in SIC 751; those renting automobiles with drivers, in SIC major group 41. Establishments renting trucks with drivers are classified in transportation; personal items such as lockers (other than refrigerated), clothes, and pillows, in SIC 7299; amusement and recreation items such as bicycles, canoes, and beach chairs and accessories, in SIC 7999; and commercial boats, in SIC major group 44. Direct leasing of machinery or equipment by the manufacturer is classified in manufacturing or wholesale trade. Establishments primarily leasing computer time, including time-sharing services, are classified in SIC 7374; those leasing or renting computers or data processing equipment, in SIC 7379.

For large geographic areas, data are presented for the following subdivisions of this classification:

- 1. Equipment rental.
- 2. Equipment leasing, except finance leasing.
- 3. Leasing or rental of heavy construction equipment without operators.
- 4. Rental of heavy construction equipment with operators.

Photofinishing laboratories (SIC 7395)—Establishments primarily engaged in the developing of films and in photoprinting and enlarging for the trade and/or for the general public. Data for retail outlets (kiosks) for the pickup and delivery of film, which are owned and operated by photofinishing laboratories, are merged with data for the laboratory which owns them, and are not treated as separate establishments. Establishments primarily engaged in processing motion picture films for the motion picture and television industries are classified in SIC 7819.

Trading stamp services (sales offices) (SIC 7396) — Establishments primarily engaged in selling trading stamps or merchandise coupons to merchants. The redemption stores of trading stamp companies are not included here, but are classified as auxiliary to this industry.

Testing laboratories and facilities (SIC 7397)—Establishments primarily engaged in product testing on a fee or contract basis. Testing laboratories which perform supporting services for other establishments of the same company are classified as auxiliary to the establishments serviced and are not included here. Noncommercial testing laboratories are also included in this category. Testing services for education or personnel (not providing instruction or training) are classified in SIC 7392.

Business services, not elsewhere classified (SIC 7399)—Establishments primarily engaged in furnishing business services, not elsewhere classified, such as auctioneers' establishments (service only), business brokers, drafting service, independent lecture bureaus, inspection service, printing brokers, notary publics, and decorating or trimming shop windows.

For large geographic areas, data are presented for the following subdivisions of this classification:

- Sign painting shops—Establishments primarily engaged in making signs to individual order or in doing office door and window lettering. Establishments primarily engaged in making signs other than on a custom basis and neon sign manufacturers are classified in manufacturing.
- 2. Interior designing—Establishments primarily engaged in advising clients on the selection of furniture, draperies, rugs, and other interior decorations on a fee or commission basis. Establishments providing an interior designing service, but primarily engaged in the sale of merchandise, are not included. Painting and papering contractors who frequently call themselves "interior decorators" are classified in construction.
- 3. Telephone answering services—Establishments primarily engaged in transmitting telephone messages to their clients.
- 4. Water softening services—Establishments primarily engaged in softening water by chemical treatment or other method.
- 5. Packaging and labeling services—Establishments primarily engaged in packaging and labeling products, on a contract or fee basis, in packages or other containers normally intended for retail distribution. Companies primarily engaged in packing, crating, and otherwise preparing goods for shipping are classified as transportation.
- 6. Miscellaneous business services, n.e.c.—Establishments primarily engaged in furnishing business services, not elsewhere classified.

Automotive Repair, Services, and Garages (SIC Major Group 75)

This group includes establishments primarily engaged in furnishing automotive repair, parking, rental, and other services to the general public. Similar facilities owned and operated by concerns for their own use and not available

to the general public are treated as auxiliary establishments of those concerns and are not included here. Automobile repair departments maintained by establishments engaged in the sale of new automobiles are classified in retail trade, as are gasoline service stations (where sales of merchandise (including fuel) exceed repair receipts). Automobile driving instruction is classified in SIC 8299.

Automotive rental and leasing, without drivers (SIC 751)—Establishments primarily engaged in daily or extended-term rental or leasing of passenger automobiles, trucks, truck tractors and trailers, and other automotive equipment without drivers. Establishments primarily engaged in renting automobiles with drivers are out of scope; those renting or leasing trucks with drivers are classified in SIC group 421; and those renting or leasing heavy construction and earth moving equipment are classified in SIC 7394. Establishments primarily engaged in finance leasing are classified in SIC major group 61.

For large geographic areas, data are presented for the following subdivisions of this classification:

- Passenger car rental, without drivers (SIC 7512 Part) — Establishments primarily engaged in the shortterm rental of passenger cars without drivers. Data for separate automotive rental offices or concessions (e.g., airport locations) in the same metropolitan area, for which a common fleet is maintained, are merged, and are not considered separate establishments.
- 2. Passenger car leasing, except finance leasing (SIC 7512 Part)—Establishments primarily engaged in extended-term leasing of passenger cars without drivers. These establishments may or may not provide maintenance of the vehicle as part of the lease contract.
- Truck rental, without drivers (SIC 7513 Part) Establishments primarily engaged in the short-term rental of trucks, truck tractors, or semitrailers without drivers.
- 4. Truck leasing, except finance leasing (SIC 7513 Part)—Establishments primarily engaged in extended-term leasing of trucks, truck tractors, or semitrailers without drivers. These establishments may or may not provide maintenance of the vehicle as part of the lease contract.
- 5. Utility trailer and recreational vehicle rental (SIC 7519)—Establishments primarily engaged in the rental (usually short term) of utility and house trailers and recreational vehicles.

Parking lots (SIC 7523)—Establishments primarily engaged in the temporary open air parking of automobiles, usually on an hourly, daily, or monthly basis. Establishments which are a combination of parking lot and structure are classified in SIC 7525. Excluded are municipal parking lots and lots operated by establishments or institutions primarily engaged in other activities, e.g., department stores, hospitals, restaurants. Valet parking is classified in SIC 7299.

Parking structures (SIC 7525)—Establishments primarily engaged in the temporary parking or live storage of automobiles within a structure. Long-time or dead storage of automobiles is not included. Establishments which are a combination of structure and lot are included in this classification. Excluded are municipal parking structures and structures operated by establishments or institutions primarily engaged in other activities, e.g., office buildings, apartment buildings, universities. Valet parking is classified in SIC 7299.

Top and body repair shops (SIC 7531)—Establishments primarily engaged in the repair of automotive tops, bodies, and interiors.

Tire retreading and repair shops (SIC 7534)—Establishments primarily engaged in repairing and retreading automotive tires. Establishments classified here may either retread customers' tires or retread tires for sale or exchange to the user or the trade.

Paint shops (SIC 7535)—Establishments primarily engaged in automotive painting and refinishing.

General automotive repair shops (SIC 7538)—Establishments primarily engaged in the general repair of automotive vehicles. Establishments primarily engaged in the specialized repair of individual engine components, not elsewhere classified, are classified in SIC 7539. Establishments primarily engaged in repair of motorcycles are classified in SIC 7699.

For large geographic areas, data are presented for the following subdivisions of this classification:

- 1. General automotive repair shops, except diesel.
- 2. Diesel repair shops.

Automotive repair shops, n.e.c. (SIC 7539)— Establishments primarily engaged in specialized automotive repair, not elsewhere classified, such as fuel service, brake relining, and exhaust system repair.

For large geographic areas, data are presented for the following subdivisions of this classification:

- Auto electrical and fuel system services—Establishments primarily engaged in providing automotive engine tune-ups and in repairing automotive electrical systems and fuel components, including carburetors.
- 2. Radiator repair Establishments primarily engaged in the repair and cleaning of automotive radiators.
- Glass replacement and repair—Establishments primarily engaged in the repair and replacement of automotive glass.
- 4. Brake, front end, and wheel alignment—Establishments primarily engaged in relining, repairing, and adjusting automotive brakes; wheel alignment; and repairing and installing springs, axles, and shock absorbers.
- 5. Exhaust system services (muffler shops)—Establishments primarily engaged in the installation or

- repair of automotive exhaust systems (mufflers). The sale of the mufflers or tailpipes is considered to be incidental to the installation of these products.
- 6. Transmission repair shops—Establishments primarily engaged in the repair of automotive transmissions. If transmissions are sold and installed, the sale of the transmission is considered incidental to the installation. If the transmissions are repaired on a factory basis, the establishment is classified in manufacturing.
- 7. Other automotive repair shops, n.e.c.—Establishments primarily engaged in specialized automotive repairs, not elsewhere classified, such as frame repair, piston ring service and repair, speedometer repair, heater and air-conditioning repair, etc.

Car washes (SIC 7542)—Establishments primarily engaged in washing cars (custom car wash) or furnishing facilities for the self-service washing of cars and trucks. Waxing and polishing are also classified here.

Other automotive services (SIC 7549)—Establishments primarily engaged in furnishing automotive services, not elsewhere classified, such as lubricating service, towing service, diagnostic service, undercoating service, inspection service, etc.

Miscellaneous Repair Services (SIC Major Group 76)

This group includes establishments primarily engaged in miscellaneous repair services, not elsewhere classified. Repair departments of retail dealers or manufacturers are not included unless operated as separate establishments and reported as such. This group does not include some repair services of which the more important are: automotive repair services, classified in SIC major group 75; garment and shoe repair, classified in major group 72; and computer maintenance and repair services, classified in SIC 7379. Excluded are ship and boat repair, and railroad repair shops which are included in the census of manufactures.

Radio and TV repair shops (SIC 7622)—Establishments primarily engaged in repairing radio and television sets; phonographs, high fidelity (hi-fi) or stereophonic equipment, and tape recorders; in installing and repairing television, amateur and citizens' band antennas; or in installing and servicing radio transmitting and receiving equipment in homes or offices, or in small boats, automobiles, or other vehicles. Establishments primarily engaged in selling radio and television sets are classified in retail trade. Repair departments of radio and television dealers are not included here unless operated and reported as separate establishments.

Refrigeration and air-conditioning repair shops (SIC 7623)—Establishments primarily engaged in servicing and repairing household and commercial electrical refrigerators and air-conditioning and refrigeration equipment.

Establishments primarily engaged in servicing and repairing gas refrigerators are classified in SIC 7699. Establishments primarily engaged in installing refrigeration and air-conditioning systems are classified in construction.

Electrical and electronic repair shops, n.e.c. (SIC 7629)—Establishments primarily engaged in the servicing and repair of electrical and electronic equipment and electrical appliances (washing machines, vacuum cleaners, irons, toasters, etc.), not elsewhere classified. Radio and television repair shops are classified in SIC 7622. Refrigeration repair shops are classified in SIC 7623. Electrical contractors and electrical shops engaged primarily in house wiring are included in construction. Armature rewinding and the repair of electric motors are classified in SIC 7694. Repair of computers and related equipment is classified in SIC 7379.

Watch, clock, and jewelry repair (SIC 763)—Establishments primarily engaged in the repair of watches, clocks, and jewelry.

Reupholstery and furniture repair (SIC 764)—Establishments primarily engaged in furniture reupholstering and repair. Establishments primarily engaged in selling upholstery materials, making slipcovers, draperies, etc., to order, or in upholstering new frames to individual order are classified in retail trade, as are establishments making furniture and cabinet work on a custom basis to individual order.

Welding repair (SIC 7692)—Establishments primarily engaged in repair work by welding. Automotive welding is classified here. Welding in connection with the manufacture of a product is classified as manufacturing. Welding contractors doing welding work on the construction site are classified in construction, SIC 1799.

Armature rewinding shops (SIC 7694)—Establishments primarily engaged in rewinding armatures and rebuilding or repairing electric motors. Establishments classified here may either repair customers' equipment or repair or rebuild for sale or exchange to users or to the trade. Establishments primarily engaged in the repair of electrical appliances are classified in SIC 7629.

Repair shops and related services, n.e.c. (SIC 7699) — Establishments primarily engaged in specialized repair services, not elsewhere classified, such as farm machinery and equipment repair; lawnmower, saw, knife, and tool sharpening and repair; bicycle repair; lock and gun repair; musical instrument repair; and the repair of typewriters and business machines. Repair services which involve primarily electrical or electronic equipment or components are classified in SIC 7629; however, primarily mechanical repair of electrically powered equipment, for example, electric sewing machine repair, is included here.

For large geographic areas, data are presented for the following subdivisions of this classification:

 Farm machinery and equipment repair shops— Establishments primarily engaged in the repair of farm machinery and equipment.

- Lawnmower, saw, knife, tool sharpening and repair — Establishments primarily engaged in sharpening and repairing lawnmowers, saws, knives, and tools.
- 3. Sewer and septic tank cleaning services—Establishments primarily engaged in cleaning or repairing sewers and septic tanks. Establishments which install septic tanks are classified in construction.
- 4. Other repair and related services, n.e.c.—Establishments primarily engaged in specialized repair services, not elsewhere classified, such as aircraft flight instrument repair (except electrical), blacksmith shops, bicycle repair, boiler repair, camera repair, dental instrument repair, furnace and chimney cleaning, gunsmith shops, key duplicating shops, motorcycle repair, musical instrument repair, taxidermists, typewriter repair, umbrella repair, and venetian blind repair.

Motion Pictures (SIC Major Group 78)

This group includes establishments producing and distributing motion pictures, exhibiting motion pictures in commercially operated theaters, and furnishing services to the motion picture industry. The term "motion pictures" includes similar productions for television or other media using film, tape, or other means.

Motion picture production, except for TV (SIC 7813) — Establishments primarily engaged in the production of motion pictures for exhibition other than for television. Establishments engaged in both production and distribution are included here.

Motion picture, tape production for TV (SIC 7814)—Establishments primarily engaged in the production of motion pictures and of tapes, including commercials, for television exhibition. Establishments engaged in both production and distribution are included here.

Services allied to motion picture production (SIC 7819)—Establishments primarily engaged in performing services independent of motion picture production, but allied thereto, such as motion picture film processing, editing, and titling. Also included are casting bureaus, wardrobe and studio property rental, rental and repair of cameras and other motion picture equipment, stock footage film libraries, and television tape services (editing, transfers, etc.).

Motion picture film exchanges (SIC 7823) — Establishments primarily engaged in renting films to exhibitors other than in the field of television. Establishments engaged in both distribution and production are included in SIC 7813.

Film or tape distribution for TV (SIC 7824)—Establishments primarily engaged in renting film or tape to exhibitors in the field of television. Establishments engaged in both distribution and production are in SIC 7814.

Services allied to motion picture distribution (SIC 7829)—Establishments primarily engaged in performing auxiliary services to motion picture distribution, such as film delivery service, film purchasing and booking agencies, and film libraries.

Motion picture theaters, except drive-in (SIC 7832)—Commercially operated conventional "four-wall" theaters primarily engaged in the indoor exhibition of motion pictures. Establishments primarily engaged in the commercial exhibition of motion pictures on an itinerant basis with portable projection and sound equipment are included here.

Drive-in motion picture theaters (SIC 7833)— Commercially operated theaters, commonly known as open-air or drive-in, primarily engaged in the outdoor exhibition of motion pictures.

Amusement and Recreation Services, Except Motion Pictures (SIC Major Group 79)

This group includes establishments primarily engaged in providing amusement, recreation, or entertainment on payment of a fee or admission charge, except motion pictures. Gambling businesses, where legal, are also included in this major group; however, combined gambling and lodging facilities with 25 guestrooms or more are classified in SIC 7011.

Dance halls, studios, and schools (SIC 791)—Establishments primarily engaged in operating public dance halls or ballrooms and dance studios and schools. The renting of dance halls or ballrooms to operators is classified as real estate and excluded from this census.

For large geographic areas, data are presented for the following subdivisions of this classification:

- 1. Public dance halls or ballrooms.
- 2. Dance schools, including children's and professional.

Theatrical producers (except motion pictures), bands, orchestras, and entertainers (SIC 792)—This classification includes the subgroups indicated below, shown separately for large geographic areas:

- Producers of live theatrical productions (SIC 7922 Part) – Establishments primarily engaged in presenting live theatrical productions. Theaters which are normally rented to theatrical producers are classified as real estate operations and excluded from this census.
- Producers of radio and TV shows, except tape (SIC 7922 Part)—Establishments primarily engaged in producing shows for presentation on radio, television, in night clubs, etc.
- 3. Artists' and entertainers' managers or agents, concert bureaus, booking agents (SIC 7922 Part)—Establishments primarily engaged in representing performers and producers for a fee or commission.

- 4. Other theatrical services (SIC 7922 Part) Businesses engaged in theatrical services, not elsewhere classified, such as ticket agencies; theatrical, television, and radio employment agencies; theatrical equipment rental and design; lighting;
- 5. Dance groups and artists (SIC 7929 Part)—Companies, groups, and artists primarily engaged in the presentation of ballet; modern, folk, or ethnic dance; and similar dance presentations.
- 6. Symphony orchestras, opera companies, and chamber music organizations (SIC 7929 Part)—Symphony orchestras, opera companies, and chamber music organizations (including chamber orchestras) organized for the presentation of their musical specialty.
- 7. Other music and entertainment presentations (SIC 7929 Part) Dance and stage bands, orchestras (except symphony or chamber), combos, quintets, soloists, and similar musical organizations, groups, and artists, as well as other entertainers operating on a contract or fee basis for restaurants, night clubs, radio and television, etc. Also included are promoters of a variety of entertainment.

Billiard and pool establishments (SIC 7932) — Establishments primarily engaged in providing facilities for playing billiards and pool.

Bowling alleys (SIC 7933)—Establishments primarily engaged in providing facilities for bowling.

Professional sports clubs, managers, promoters (SIC 7941)—Operators and promoters of professional and semi-professional athletic clubs, promoters of athletic events, and managers of individual professional athletes. Receipts of such establishments do not include revenue from radio or television broadcasts, from sales of players, from concession operators, or from noncustomer sources. Establishments primarily engaged in renting stadiums and athletic fields to sports promoters and clubs are classified as real estate.

For large geographic areas, data are presented for the following subdivisions of this classification:

- 1. Baseball clubs.
- 2. Football clubs.
- 3. Other professional sports clubs.
- 4. Managers and promoters.

Racing, including track operation (SIC 7948) — Promoters and participants in racing activities, including race track operators, operators of racing stables, jockeys, race horse trainers, and race car owners and operators. Establishments which own race tracks, but do not engage in promotion of racing events, are classified in real estate and are not included in the censuses. Stables and kennels primarily engaged in the breeding or boarding of horses and dogs are classified in agriculture.

For large geographic areas, data are presented for the following subdivisions of this classification:

- 1. Auto race track operation.
- 2. Horse race track operation.
- 3. Dog race track operation.
- 4. Racing stables and racing, n.e.c.

Public golf courses (SIC 7992)—Establishments privately operated and primarily engaged in the operation of golf courses open to the public on a fee basis. Municipally owned and operated golf courses are not included. Membership golf and country clubs are included in SIC 7997. Miniature golf courses and golf driving ranges are classified in SIC 7999.

Coin-operated amusement device operators (SIC 7993)—Establishments primarily engaged in operating coin-operated amusement devices either in their own or in other places of business. Such amusement machines include juke boxes, pinball machines, mechanical games, slot machines (where legal), and similar types of amusement equipment. Amusement arcades or parlors are also included. Establishments primarily engaged in rental of such devices are classified in SIC 7394.

Amusement parks (SIC 7996) — Establishments known as amusement parks, theme parks, kiddie parks, etc., which group together a number of attractions such as mechanical rides, amusement devices, refreshment stands, picnic grounds, etc. Individual ride operators or concessionaires operating within the park are classified in SIC 7999. Carnivals operating without a fixed exhibition site are also classified in SIC 7999. Owners of the grounds who do not operate the amusement park are classified in real estate.

Membership sports and recreation clubs (SIC 7997) — Sports and recreation clubs which maintain facilities restricted to use by members and their guests. Country, golf, tennis, yacht, and swimming clubs are included in this industry. Such establishments are classified here regardless of the proportion of receipts derived from food or liquor sales. Health clubs are classified in SIC 7299. Membership organizations engaged in civic, social, or fraternal activities are classified in SIC 864.

Amusement and recreation services, n.e.c. (SIC 7999)—Establishments primarily engaged in the operation of sports, amusement, and recreation services, not elsewhere classified, such as bathing beaches, swimming pools, riding academies and schools, etc. Membership sports and recreation clubs not open to the general public are classified in SIC 7997.

For large geographic areas, data are presented for the following subdivisions of this classification:

 Concession operators of amusement devices and rides—Concession operators of mechanical rides or of amusement devices in amusement parks, carnivals, circuses, or fairs; or operators of independently operated rides or devices of this type.

- 2. Carnivals and circuses—Establishments operating a group of amusement, service, and/or retail units and generally known as carnivals, which do not have any fixed exhibition site; or companies engaged in the operation of circuses having acrobatic and animal shows and individual circus acts. Side shows are included here.
- 3. Fairs—Establishments primarily engaged in arranging and operating the exhibitions and related activities usually associated with county or State fairs. Carnivals and side shows which may be part of the fair, but which are independently owned and operated, are included in the subgroup, "Carnivals and circuses." Other amusement device concessions independently owned and operated are included in the subgroup "Concession operators of amusement devices and rides."
- 4. Commercial museums, art galleries, and botanical and zoological gardens—Museums, art exhibitors, and botanical and zoological gardens which are supported primarily by admission charges. Commercial art galleries or art dealers primarily selling to the general public are classified in retail trade, SIC 5999. Museums, art galleries, and botanical and zoological gardens supported primarily by contributions, grants, etc., are classified in SIC major group 84.
- 5. Roller skating rinks—Establishments primarily engaged in operating rinks for roller skating open to the general public for a fee.
- 6. Ice skating rinks—Establishments primarily engaged in operating rinks for ice skating open to the general public for a fee.
- 7. Other amusement and recreation services, n.e.c.— Establishments primarily engaged in the commercial operation of sports, amusement, and recreation services, not elsewhere classified. Included are establishments engaged in instruction for sports or recreation, such as baseball, bridge, golf, judo, karate, skiing, swimming, tennis, etc. It also includes establishments renting articles for amusement and recreation, such as beach chairs and accessories, bicycles, golf carts, small boats and canoes, saddle horses, etc.

Other establishments in this classification include commercially operated athletic clubs or gymnasiums, bathing beaches, domino parlors, gambling establishments (where legal), golf driving ranges, miniature golf, riding academies and stables, shooting galleries, slot-car tracks, ski lifts, day camps, and establishments engaged in the commercial operation of swimming pools open to the general public for a fee. Municipally operated golf courses and swimming pools are excluded from this census. Privately owned tourist attractions, such as natural wonders or manmade exhibits, are included.

Health Services, Except Hospitals (SIC Major Group 80, except 806)

This grouping includes establishments primarily engaged in furnishing medical, surgical, and other health services

to persons. Associations or groups primarily engaged in providing medical or other health services to members are included, but those which only provide insurance covering hospitalization or medical costs are classified in Insurance (major group 63).

Health care facilities were primarily coded based on self-designation. Where multiple levels of care were indicated, but were not apparently separate operations, the facility was generally classified based on the highest level of care provided. Veterinarians are classified in Veterinary services (SIC group 074) and are out of scope. Hospitals (SIC 806) are excluded from the 1982 Census of Service Industries.

Offices of physicians (SIC 801)—Establishments of licensed practitioners having the degree of M.D. or equivalent and engaged in the practice of general or specialized medicine and surgery. Establishments, such as group clinics, in which a group of physicians is associated for the purpose of practicing the profession, are included here. Clinics not owned by physicians are classified in Outpatient care facilities (SIC 808). Osteopathic physicians are classified in SIC 803.

Associations of physicians formed solely for the sharing of expenses (including payroll) and facilities, and not for the purpose of jointly practicing their profession, are also included here. Receipts are not applicable for these associations since their operations are funded by reimbursements from member firms, and not considered operating receipts for medical services provided; neither are such entities tabulated as separate operating establishments. However, their payroll and employment data are included in statistics presented for this category.

Offices of dentists (SIC 802)—Establishments of licensed practitioners having the degree of D.D.S. (or D.D. Sc.) or D.M.D. and engaged in the practice of general or specialized dentistry, including dental surgery. Associations of dentists formed for the sharing of expenses are also included (see SIC 801 for treatment of such associations).

Offices of osteopathic physicians (SIC 803)—Establishments of licensed practitioners having the degree D.O. and engaged in the practice of general or specialized osteopathic medicine.

Offices of chiropractors (SIC 8041)—Establishments of licensed practitioners engaged in the practice of chiropraxis.

Offices of optometrists (SIC 8042)—Establishments of licensed practitioners engaged in the practice of optometry. Establishments where receipts are primarily from the sale of optical goods prescribed as a result of eye examinations performed at another establishment are classified in Miscellaneous retail stores, n.e.c. (SIC 5999).

Offices of health practitioners, n.e.c. (SIC 8049)—Establishments of licensed health practitioners engaged in practice in health fields, not elsewhere classified, such as acupuncturists, chiropodists, midwives, nutritionists, occupational therapists, and psychologists.

Skilled nursing care facilities (SIC 8051)—Establishments primarily engaged in providing care and treatment for patients who require continuous health care with inpatient beds, but not hospital services. These establishments must have an organized medical staff, including physician services, and continuous nursing services. Included here are extended care facilities, as well as other types of continuous nursing care facilities.

Nursing and personal care facilities, n.e.c. (SIC 8059) — Establishments primarily engaged in providing some nursing and health-related personal care with inpatient beds, but not continuous nursing services. These establishments have at least one shift with a licensed or registered nurse to provide routine health care and observation. Included are rest homes, convalescent homes, and other institutions where health care is a major element. Residential facilities, such as homes for the retarded and aged, which provide personal care, but where health care is incidental, are classified in Residential care (SIC 836).

Medical laboratories (SIC 8071)—Establishments primarily engaged in providing professional, analytic, or diagnostic services to the medical profession or to the patient as prescribed by a physician. Laboratories engaged in the manufacture of medical or pharmaceutical products are included in the census of manufactures. Laboratories engaged in medical research are classified in Research and development laboratories (SIC 7391) or Noncommercial educational, scientific, and research organizations (SIC 892).

Dental laboratories (SIC 8072)—Establishments primarily engaged in making dentures and artificial teeth to order for the dental profession. The manufacture of teeth other than to order is classified in manufacturing.

Outpatient care facilities (SIC 808) - Establishments primarily engaged in outpatient care with permanent facilities and with medical services to provide diagnosis, treatment, or both for patients who are ambulatory and do not require inpatient care. Associations or groups formed primarily to provide medical or other health services to their members, and which themselves provide these services, are included. Health care programs which contract out the provision of services are classified in Accident and health insurance (SIC 6321) and are out of scope of the census. Included in this industry are alcoholism treatment clinics, family planning clinics, health maintenance organizations (HMO's), kidney treatment centers, medical clinics (not owned by licensed health practitioners), physical therapy clinics, and rehabilitation centers (medical treatment).

Health and allied services, n.e.c. (SIC 809)—Establishments primarily engaged in rendering health and allied services, n.e.c., such as blood banks, blood donor stations, childbirth preparation classes, medical photography and art, oxygen tent services, and visiting nurse associations. Establishments of registered or practical nurses in independent practice are classified in Offices of health practitioners, n.e.c. (SIC 8049). Ambulance services are classified in Local passenger transportation, n.e.c. (SIC 4119) and are out of scope.

Legal Services (SIC Major Group 81)

This major group includes establishments engaged in offering legal advice or legal services, the head or heads of which are members of the bar. Associations of lawyers formed solely for the sharing of expenses (including payroll) and not for the purpose of jointly practicing their profession are also included. Receipts are not applicable for these associations since their operations are funded by reimbursements from member firms, and not considered operating receipts for legal services provided. Neither are such entities considered separate operating establishments; however, their payroll and employment data are included in statistics presented for this category. Nonprofit legal services (including legal aid societies) are classified here.

Selected Educational Services (SIC's 823, 824, 829)

This grouping includes establishments furnishing formal academic or technical courses, correspondence schools, commercial and trade schools, and libraries. Elementary and secondary schools; colleges, universities, and professional schools; and junior colleges and technical institutes are out of scope of the census.

Libraries and information centers (SIC 823)—Establishments primarily engaged in lending books (free or fixed charge) and disseminating information to the general public, such as circulating libraries and centers for documentation.

Correspondence schools (SIC 8241)—Establishments primarily engaged in furnishing educational courses by mail. Offices maintained by such schools for the sale of correspondence courses are classified as auxiliary establishments and are not included here.

Data processing schools (SIC 8243)—Establishments primarily engaged in offering data processing courses in programming and in computer and peripheral equipment operation, including keypunch operation.

Business and secretarial schools (SIC 8244)— Establishments primarily engaged in offering courses in business machines operation (except data processing), office procedures, and secretarial and stenographic skills.

Vocational schools, except vocational high schools, n.e.c. (SIC 8249)—Establishments primarily engaged in offering specialized trade or commercial courses, not elsewhere classified, but not academic training. This industry includes apprentice training, aviation schools, commercial art schools, and practical nursing schools. Schools for the instruction of beauticians are classified in SIC 723; and barber schools in SIC 724.

Schools and educational services, n.e.c. (SIC 829)— Specialized nondegree granting schools, not elsewhere classified, such as music schools, drama schools, language schools, and civil service and other short-term examination preparatory schools. Vocational counseling (excluding rehabilitation) is also included here. Educational testing is included in Management, consulting, and public relations services (SIC 7392).

Social Services (SIC Major Group 83)

This major group includes establishments providing social services and rehabilitation services to those persons with social or personal problems requiring special services, and to the handicapped and the disadvantaged. Also included are organizations soliciting funds to be used directly for these and related services, as well as community development and planning agencies.

Individual and family social services (SIC 832)—Establishments primarily engaged in providing one or more of a variety of individual and family social, counseling, welfare, or referral services, including refugee, disaster, and temporary relief services. This industry also includes offices of specialists providing counseling and referral services and settlement houses, neighborhood centers, and senior citizens' centers. Organizations engaged in community improvement, neighborhood development, or social change are classified in Social services, n.e.c. (SIC 839).

Job training and vocational rehabilitation services (SIC 833)—Establishments primarily engaged in providing training and vocational rehabilitation services for the unemployed, the underemployed, the handicapped, and to persons who have a job market disadvantage because of lack of education, job skill or experience, skill obsolescence, or personal characteristics or problems. Included are upgrading and job development services, skill training, world-of-work orientation, and vocational rehabilitation counseling. Also included are establishments primarily engaged in providing work experience for rehabilitees, as well as offices of specialists providing rehabilitation and job counseling.

Child day care services (SIC 835)—Establishments primarily engaged in care of infants or children, or in providing prekindergarten education where medical care or delinquency correction is not a major element. These establishments may or may not have substantial educational programs. Establishments providing babysitting services are classified in Miscellaneous personal services (SIC 7299).

Residential care (SIC 836)—Establishments primarily engaged in the provision of residential social and personal care for children, the aged, and special categories of persons with some limits on ability for self-care, but where medical care is not a major element. Included here are group foster homes; halfway group homes; homes for the retarded, the aged, the deaf, and blind; juvenile correctional homes; and rehabilitation (residential) centers.

Social services, n.e.c. (SIC 839)—Establishments primarily engaged in providing social services, not elsewhere classified, including community improvement, social change, and neighborhood development. Also included are organizations primarily engaged in soliciting contributions on their own account and administering appropriations and allocating funds among other agencies engaged in social welfare services; establishments primarily engaged in the prevention of criminal or antisocial behavior; and regional planning agencies. Establishments which raise funds on a fee basis are classified in Business services, n.e.c. (SIC 7399). Civic, social, fraternal and political organizations are included in Major Group 86, Membership Organizations.

Philanthropic trusts and foundations are out of scope and classified in Major Group 67, Holding and Other Investment Offices, unless they are actually engaged in providing social welfare services.

Noncommercial Museums, Art Galleries, and Botanical and Zoological Gardens (SIC Major Group 84)

This major group includes museums, art galleries, and botanical and zoological gardens, which are not operated commercially. Funding of these establishments is not primarily from admission charges. These establishments are of historical, educational, or cultural interest.

Noncommercial museums and art galleries (SIC 8411)—Establishments primarily engaged in noncommercial operation of museums and art galleries. Historical, cultural, and educational societies whose functions are primarily providing attractions for the public (funded primarily through contributions and grants) are included here. Establishments primarily operating museums and art galleries commercially (funded primarily from admissions) are included in Amusement and recreation services, n.e.c. (SIC 7999). Art galleries or art dealers primarily selling to the general public are classified in retail trade.

Noncommercial arboreta, botanical and zoological gardens (SIC 8421)—Establishments primarily engaged in the noncommercial operation of arboreta and botanical and zoological gardens. Establishments primarily operating commercial exhibits (funded primarily from admissions) are included in Amusement and recreation services, n.e.c. (SIC 7999).

Selected Membership Organizations (SIC's 861, 862, 864, 869)

This grouping includes organizations operating on a membership basis for the promotion of the interests of the members. Also included are organizations which are not operated on a membership basis, but for the promotion of the interests of a constituency or group of supporters. This grouping does not include establishments operated by membership organizations which are elsewhere classified, such as hotels open to the general public, golf and country clubs, fraternity and sorority houses, and credit unions.

Establishments of religious organizations operated for worship or for promotion of religious activities, such as churches, convents, religion schools and missions, are classified in Religious organizations (SIC 866) and are out of scope of the census. Also excluded are Labor unions and similar labor organizations (SIC 863) and Political organizations (SIC 865).

Business associations (SIC 861) — Membership organizations engaged in promoting business interests of their members, such as better business bureaus, boards of trade, chambers of commerce, industrial standards committees, merchants associations, real estate boards, and trade associations. Farmers' cooperative marketing associations are classified in wholesale trade. Security and commodity exchanges are classified in SIC 623 and are out of scope. Civic and social businessmen's clubs are included in Civic, social, and fraternal organizations (SIC 864).

Professional membership organizations (SIC 862)— Membership organizations of professional persons for the advancement of the interests of their profession, such as bar associations, engineering associations, and scientific membership organizations.

Civic, social, and fraternal associations (SIC 864) — Membership organizations engaged in civic, social, or fraternal activities, such as alumni associations, citizens' associations, fraternities, scout organizations, singing societies, university clubs, veterans' organizations, youth associations, consumer education and public advocacy groups (except organizations primarily engaged in research). Bars and restaurants owned and operated by organizations, for members and guests only, are also classified here. Hotels and lodging houses operated by organizations for members and their guests, including fraternity and sorority houses, are classified in Organization hotels and lodging houses, on membership basis (SIC 704). Membership sports and recreation clubs are classified in SIC 7997.

Membership organizations, n.e.c. (SIC 869)— Membership organizations, not elsewhere classified, such as athletic regulatory associations, automobile owners' associations, farm bureaus, historical clubs, and humane societies.

Miscellaneous Services (SIC Major Group 89)

This major group includes establishments engaged in performing services, not elsewhere classified, such as those rendered by engineers, architects, surveyors, accountants, artists, lecturers, and writers, and establishments primarily engaged in noncommercial educational, scientific, and other general welfare research activities.

Engineering, architectural, and surveying services (SIC 891)—Establishments primarily performing professional services in the fields of architecture, engineering, and land

surveying. Graphic arts and related design are classified in SIC 7333; drafting services, in SIC 7399; systems engineering or design (not computer related), in SIC 7392; and computer related systems engineering or design, in SIC 7372. Establishments primarily engaged in construction contracting are classified in construction. Landscape architects are classified in agricultural services.

For large geographic areas, data are presented for the

following subdivisions of this classification:

- 1. Architectural services.
- 2. Engineering services.
- 3. Surveying services.

Noncommercial educational, scientific, and research organizations (SIC 892)—Establishments primarily engaged in noncommercial research into and dissemination of information for public health, education, or general welfare, such as archaeological expeditions, educational research, medical research, and research institutes. Establishments included here operate primarily on funds from endowments, contributions, and grants. Establishments primarily engaged in physical research on a contract or fee (commercial) basis are included in Research and development laboratories (SIC 7391), and those primarily engaged in nonphysical research on a commercial basis are included in Management, consulting, and public relations services (SIC 7392).

Accounting, auditing, and bookkeeping services (SIC 893)—Establishments primarily engaged in furnishing accounting, auditing, or bookkeeping services. Such establishments may, as part of providing such service, use

data processing and tabulation techniques, although those techniques do not qualify as primary activities. Establishments primarily providing income tax preparation services for individuals without accounting, auditing, and bookkeeping services are classified in Miscellaneous personal services (SIC 7299).

Services, n.e.c. (SIC 899) - Establishments primarily providing services, not elsewhere classified, such as artists (excluding commercial and medical artists), authors, scientific consultants (working on their own account), inventors, lecturers, music arrangers, newspaper columnists, radio commentators, song writers, weather forecasters, and writers. Establishments primarily providing commercial art services are classified in Commercial photography, art, and graphics (SIC 7333); writers of advertising copy who also place advertising with the media are classified in Advertising agencies (SIC 7311); business and management consultants are classified in Management, consulting and public relations services (SIC 7392), engineering consultants in Engineering, architectural, and surveying services (SIC 891); computer consulting in Computer related services, n.e.c. (SIC 7379); and advertising consulting in Advertising agencies (SIC 7311).

There is evidence that among small employer establishments (for which kind-of-business information is obtained from administrative records), many service establishments are classified incorrectly in this industry because there is insufficient information to determine the correct kind-of-business classification. Therefore, the published data probably overstate the number of establishments and level of activity for this category.



APPENDIX B. General Questions



U.S. DEPARTMENT OF COMMERCE BUREAU OF THE CENSUS

FORM

1982 CENSUS OF SERVICE INDUSTRIES

OT THE CO.			O.M.B. APPE	OVAL NO 060	7-0363	EXPIRE	5 11/84
NOTICE - Response to this inquiry is required by law (title 13, U.S. Code). By the same law, your report to the Census Bureau is confidential. It may be seen only by sworn Census employees and may be used only for statistical purposes. The law also provides that copies retained in your files are Immune from legal process.		pertaining to this r s Census File Num	report E	mployer Identif lumber			
Please BUREAU OF THE CENSUS 1201 East Tenth Street Jeffersonville, Indiana 47134						1	
DUE DATE: FEBRUARY 15, 1983 If you cannot file by the due date, a time extension request should be sent to the above address; please include your 11-digit Census File Number (CFN).							
Note — Please read the occompanying instructions before answering the questions.	L				-		
	Please correct erro	rs in name, address	s, and ZIP code. El	NTER street and	d number	r if not s	hown.
Item 1 - EMPLOYER IDENTIFICATION NUMBER			GANIZATIONAL ST	· · · · · · · · · · · · · · · · · · ·			
Is the Employer Identification (EI) Number shown is as that used for this establishment on its latest 19 Quarterly Federal Tax Return, Treasury Form 941?	82 Employer's		ONE box which bes	t describes this			
094 1 YES 2 NO - Enter current El No		2 🗆] Individual propriet] Partnership	9 🗆 0	orporati ther — S		
Item 2 - PHYSICAL LOCATION OF ESTABLISHM	ENT		Government - Spec	cify			
Answer items a, b, c, and d		Item 5 - TA	X STATUS tablishment operated	l on a not for or	ofit basi	e2	
NOTE: P.O. boxes or rural routes are not physical a. Same as shown in mailing label. If different		005 1				P to iten	n 6
NUMBER AND STREET	*	b. Was all or	part of the income om Federal income t	of this establish	nment or	organiza	ation
CITY TOWN VILLAGE ETC STATE	Z:P CODE	the Intern.	al Revenue Code?	2 🔲 N	0		
CALL TOWN THE AGE OF CONTRACT	0002					T L	D-1
b. Is this establishment physically located inside of the city, town, village, etc.?	the legal boundaries	HOW TO REPORT DOLLAR	Value figures may dollars or rounded Example: If a figures \$1,125,628,	to thousands.	Mil- lions (000)	Thou- sands	Dol- lars (000)
095 1 TYES 2 NO 3 No legal bounda	ries 4 Don't know	FIGURES	report either	Acceptable	1	125	628
c. Type of municipality where physically located		If the answer	LAR VOLUME to item 5b was "YE		Mil.	Thou.	Dol.
op6 1 City, village, 2 Town or or borough township	3 Other or don't know	skip to item 7 a. OPERATII	NG RECEIPTS of ta		010		
			ents in 1982 and EXPENSES of	tax-exempt	010	/	
Item 3 - OPERATIONAL STATUS a. How many months during 1982 did this firm or organization actively operate	Number of months	establishm (1) REVEN	ents IUE in 1982	·			
this establishment? b. Mark (X) the ONE box which best describes this		(2) EXPEN	NSES in 1982 (includ	ing payroll)	0 40		
establishment at the end of 1982.	Figures only	Item 7 - PAY	ROLL AND EMPLO	YMENT .	Mil.	Thou.	Dol.
Temporarry or seasonarry macrine	Month Day Year		1982, before deduct ANNUAL payroll	ions	030		
3 Ceased operation — Give date — > 4 Sold or leased to another		(2) FIRST	QUARTER payroll		031		
operator - Give date at right -> AND enter name, etc., below;		b. Employmen				Number	
NAME OF NEW OWNER OR OPERATOR		period incl	paid employees for uding March 12, 198 and part-time employ	2. (Include	032		
NUMBER AND STREET		Item 8 - KIN Mark (X) the C	D OF BUSINESS OF	ACTIVITY describes the a			
C:TY STATE	ZIF CODE	or revenue in	this establishment' 1982. s appropriate to			ei p ts	
PENALTY FOR FAILURE TO REPORT		Categories	appropriate to			N PAGE	2
LHALT FOR FAILURE TO REPORT				CONT	HACE OF	T FAUE	4

(Items 9 through 15 (where applicable) vary by form and contain questions on data such as sources of receipts, hotel rooms, laundry equipment, exported services, theater capacity, and personnel and payroll by type.)

The following items represent the last three items (although item numbers vary) used on all forms.

NO	NOTE Answer item 13 only if your Census File Number (CFN), shown in the address lobel of this report form, begins with a zero.										
It	em 13 - OWNER	SHIP, CONTR	OL, AND LOCATION	IS OF OPERATION							
a	Is this establish owned or contro another entity?		097 1 YES> 2 NO	ENTER OWNING O	R CONTROLLING ENTI	El No. (9 dig		ZIP COD	E		
b.	b. Does this establishment own or control any other entity or entities? 1 YES 2 NO										
_						El No. (9 dig	its) -				
									Num	ber	
C.	. How many estat at the end of 19		re operated under the	El Number shown i	n the address label (or as	corrected in i	tem 1)	075	•		
	If more than one Continue with s	e, provide the ame format in	physical location adition 14 (or attach a	dress and other info separate sheet) if n	rmation indicated below f ecessary.	or each establ	ishment.				
	NAME, ADDRE	SS, AND ZIP	CODE				1982	Mil.	Thou.	Dol.	
							Receipts or revenue	081	! !		
1	KIND+OF-BUSI	NESS DESCRI	PTION				Annual payroll	082	1		
							Census use	880			
1	NAME, ADDRE	SS. AND ZIP	CODE				1982	Mil.	Thou.	Dol.	
							Receipts or revenue	081	1		
2	KIND-OF-BUSI	NESS DESCRI	PTION				Annual payroll	082			
							Census use	088			
It	tem 14 – REMAR	KS – Please i	use this space for an	y explanations that	may be essential in unde	rstanding your	reported data.				
			·		has been prepared in acc						
Name	of person to con	tact regarding	this report — Print o	or type	Period covered by this report →		Year	то:	Mo.	Year	
Telep	ohone	Area code	Number	Extension	Signature of authorized	person		Date			
FORM							. US GOVERNME	NT PRINTING C	FFICE: 1982	-559-111/33	

APPENDIX C.

Kind-of-Business Titles and Reporting-Form Numbers

Listed below are service industries kind-of-business titles and their corresponding reporting-form numbers. Requests for copies of any of these forms, including the inquiries used to classify establishments by kind of business, should be directed to the Business Division, Bureau of the Census. Washington, D.C. 20233.

SIC code	Title	Reporting form CB-	SIC code	Title	Reporting form CB-
70	HOTELS, ROOMING HOUSES, CAMPS, AND OTHER LODGING PLACES		73	BUSINESS SERVICESCon.	
	FLACES		7392 pt.	Management and administrative services	7306
7011 pt.	Hotels, 25 guestrooms or more	7001		Public relations services	7306
7011 pt.	Hotels, less than 25 guestrooms	7001	7392 pt.	Management consulting services	7306
7011 pt. 7011 pt.	Motor hotels	7001 7001	7392 pt. 7392 pt.	Economic and sociological research	7306 7306
702	Rooming and boarding houses	7002		Detective agencies and guard services	7308 7308
7032 7033	Sporting and recreational camps Trailering parks and camp sites for transients	7002	7393 pt.	Burglar and fire alarm systems	7308
7033	Organization hotels and lodging houses, on	7002	7375 pc.	Burgiar and life aratm systems	7500
	membership basis	7002	7394 pt.	Equipment rental	7307
			7394 pt.	Equipment leasing, except finance leasing	7307
72	PERSONAL SERVICES		7394 pt.	Leasing and rental of heavy construction	
12	PERSONAL SERVICES			equipment without operators	7307
7211	Power laundries, family and commercial	7201	7394 pt.	Rental of heavy construction equipment with	7.00
7212	Garment pressing and agents for laundries and			operators	7307
L	dry cleaners	7 20 1			
7213	Linen supply	7201	7395 7396	Photofinishing laboratories	7303
7214 7215 pt.	Diaper service	7 20 1 7 20 1	7396	Trading stamp services (sales offices) Testing laboratories and facilities	7308 7305
7215 pt.	Coin-operated laundry machine routes	7201	7399 pt.	Sign painting shops	7302
7216	Dry-cleaning plants, except rug cleaning	7201		Interior designing	7308
7217	Carpet and upholstery cleaning	7201	7399 pt.	Telephone answering services	7308
7218	Industrial launderers	7201	7399 pt.	Water softening services	7308
7219	Laundry and garment services, n.e.c	7201	7399 pt.	Packaging and labeling services	7308
722	Photographic actualing contracts	7303	7399 pt.	Miscellaneous business services, n.e.c	7308
723	Photographic studios, portrait Beauty shops	7203			
724	Barber shops	7203	75	AUTOMOTIVE REPAIR, SERVICES, AND GARAGES	
725	Shoe repair, shoe shine, and hat-cleaning shops	7203		, , , , , , , , , , , , , , , , , , , ,	
726	Funeral service and crematories	7202	7512 pt.	Passenger car rental, without drivers	7501
729 pt.	Reducing salons and health clubs, except resorts	7203	7512 pt.	Passenger car leasing, except finance leasing	7501
729 pt.	Tax preparation services	7 203 7 203	7513 pt.	Truck rental, without drivers	7 50 1 7 50 1
729 pt.	Other personal services, n.e.c	/ 203	7513 pt. 7519	Truck leasing, except finance leasingUtility trailer and recreational vehicle rental	7501
73	BUSINESS SERVICES		7523	Parking lots	7502
			7525	Parking structures	7 50 2
7311	Advertising agencies	7301	7521	man and hadron advantage	750
7312 7313	Radio, TV, publishers' advertising representatives.	7301 7301	753 1 7534	Top and body repair shops Tire retreading and repair shops	7 503 7 503
7319	Advertising, n.e.c	7301	7535	Paint shops	7 503
	6,		7538 pt.	General automotive repair shops, except diesel	7 503
732 pt.	Adjustment and collection agencies	7302	7538 pt.	Diesel repair shops	7 503
732 pt.	Mercantile reporting agencies	7302	F	Auto electrical and fuel system services	7503
732 pt.	Consumer credit reporting agencies	7302	7539 pt. 7539 pt.	Radiator repair	7 503 7 503
1			7539 pt.	Brake, front end, and wheel alignment	7 503
7331 7332	Direct mail advertising services	7308 7308	7539 pt.	Exhaust system services (muffler shops)	7503
7333 pt.	Blueprinting and photocopying services Commercial photography	7303	7539 pt.	Transmission repair shops	7 50 3
7333 pt.	Commercial art	7303	7539 pt.	Other automotive repair shops, n.e.c	7 503
7333 pt.	Graphic arts and related design and commercial		7542	Community of the commun	7 503
	photography, n.e.c	7303	7549	Car washes Other automotive services	7503
7339	Stenographic services; and reproduction	7308	7545	Other advancerve services	, 502
	services, n.e.c	,500	76	MISCELIANEOUS REPAIR SERVICES	
7341	Window cleaning	7308		The state of the s	
7342	Disinfecting and exterminating services	7308	7622	Radio and TV repair shops	7600
7349	Cleaning and maintenance services, n.e.c	7308	7623	Refrigeration and air-conditioning repair	
735 7361	News syndicates	7308 7308	7629	shops	7600 7600
7362 pt.	Employment agencies Office help supply services	7308	7629	Electrical and electronic repair shops, n.e.c Watch, clock, and jewelry repair	7600
7362 pt.	Help supply, except office workers	7308	764	Reupholstery and furniture repair	7600
7369	Facilities management services	7308			
7272		7.00	7692	Welding repair	7600
7372 7374 pt.	Computer programming and other software services	7304	7694 7699 pt.	Armature rewinding shops	7600 7600
/3/4 pt.	Data processing services, except facilities management	-7304	7699 pt.	Lawnmower, saw, knife, tool sharpening and	/800
		7304	, o,, pc.	repair	7600
7374 pt.	Computer facilities management				
7374 pt. 7379	Computer facilities management Computer related services, n.e.c	7304	7699 pt.	Sewer and septic tank cleaning services	7600 7600

		l	1		
SIC	Title	Reporting form CB-	SIC code	Title	Reporting form CB-
78	MOTION PICTURES		80	HEALTH SERVICES, EXCEPT HOSPITALSCon.	
7813 7814	Motion picture production, except for TV	7801 7801	8051 8059	Skilled nursing care facilities	8004 8004
7819	Motion picture, tape production for TV Services allied to motion picture production	7802	8071	Nursing and personal care facilities, n.e.c Medical laboratories	8004
7823	Motion picture film exchanges	7801	8072	Dental laboratories	8003
7824	Film or tape distribution for TV	7801	808	Outpatient care facilities	8004
7829	Services allied to motion picture distribution	7802	809	Health and allied services, n.e.c	8004
7832	Motion picture theaters, except drive-in	7803			
7833	Drive-in motion picture theaters	7803	81	LEGAL SERVICES	
79	AMUSEMENT AND RECREATION SERVICES, EXCEPT		01		
	MOTION PICTURES		81 pt. 81 pt.	Offices of lawyers Legal aid societies and similar legal services	8100 8100
			or pt.	Legal and societies and similar legal services	8100
791 pt.	Public dance halls or ballrooms	7905			
791 pt.	Dance schools, including children's and		823, 4, 9	SELECTED EDUCATIONAL SERVICES	
	professionals'	7905			
7922 pt.	Producers of live theatrical productions	7901 7901	823 8241	Libraries and information centers	8200
7922 pt. 7922 pt.	Producers of radio and TV shows, except tape Artists' and entertainers' managers or	7901	8243	Correspondence schools	8200 8200
7922 pt.	agents, concert bureaus, booking agents	7901	8244	Business and secretarial schools	8200
7922 pt.	Other theatrical services	7901	8249	Vocational schools, except vocational high	0200
7929 pt.	Dance groups and artists	7901		schools, n.e.c	8200
7929 pt.	Symphony orchestras, opera companies, and	.,,,,	829	Schools and educational services, n.e.c	8200
•	chamber music organizations	7901			
7929 pt.	Other music and entertainment presentations	7901	83	SOCIAL SERVICES	
7932	Billiard and pool establishments	7902	000		
7933	Bowling alleys	7902	832	Individual and family social services	8300
7941 pt.	Baseball clubs	7902	833	Job training and vocational rehabilitation services	8300
7941 pt.	Football clubs	7902	835	Child day care services	8300
7941 pt.	Other professional sports clubs	7902	836	Residential care	8300
7941 pt.	Managers and promoters	7902	839	Social services, n.e.c	8300
7948 pt.	Auto racetrack operation	7902			
7948 pt. 7948 pt.	Horse racetrack operation	7902 7902	84	NONCOMERCIAL MICEING ART CALLED TEC AND	
7948 pt.	Dog racetrack operation	7902	04	NONCOMMERCIAL MUSEUMS, ART GALLERIES, AND BOTANICAL AND ZOOLOGIGAL GARDENS	
7992	Public golf courses	7905			
7993	Coin-operated amusement device operators	7905	8411	Noncommercial museums and art galleries	7 904
7996	Amusement parks	7902	8421	Noncommercial arboreta, botanical, and	=00/
7997	Membership sports and recreation clubs	7903		zoological gardens	7904
7999 pt.	Concession operators of amusement devices, rides	7905			
7999 pt.	Carnivals and circuses	7905	86	SELECTED MEMBERSHIP ORGANIZATIONS	
7999 pt.	Fairs	7905	061	Description of the second seco	0/02
7999 pt.	Commercial museums, art galleries, and		861 862	Business associations	8600 8600
	botanical and zoological gardens	7904	864	Professional membership organizations	8600
7999 pt.	Roller skating rinks	7905	869	Membership organizations, n.e.c	8600
7999 pt.	Ice skating rinks	7905	307	The state of Santanatana, in circumstantian and santanatana	0000
7999 pt.	Other amusement and recreation services, n.e.c	7905	00		
80	HEALTH SERVICES, EXCEPT HOSPITALS		89	MISCELLANEOUS SERVICES	
			891 pt.	Architectural services	8901
801	Offices of physicians	8001	891 pt.	Engineering services	8901
802	Offices of dentists	8002	891 pt.	Surveying services	8901
803	Offices of osteopathic physicians	8001	892	Noncommercial educational, scientific, and	
8041	Offices of chiropractors	8001	222	research organizations	7305
8042	Offices of optometrists	8001	893	Accounting, auditing, and bookkeeping services	8902
8049	Offices of health practitioners, n.e.c	8001	899	Services, n.e.c	8902

APPENDIX D. Standard Consolidated Statistical Areas and Standard Metropolitan Statistical Areas

[Titles and definitions shown for SCSA's and SMSA's are those established by the Office of Management and Budget, as of January 1982]

Standard Consolidated Statistical Areas


SCSA and definition

Philadelphia-Wilmington-Trenton, Pa.-Del.-N.J.-Md. Philadelphia, Pa.-N.J., SMSA Trenton, N.J., SMSA Wilmington, Del.-N.J.-Md., SMSA

Standard Metropolitan Statistical Areas

SMSA and definition	SMSA and definition	
Baltimore, Md. Anne Arundel County, Md. Baltimore County, Md. Carroll County, Md. Harford County, Md. Howard County, Md. Baltimore city, Md.	WashInton, D.CMdVa.—Con. Montgomery County, Md. Prince George's County, Md. Arlington County, Va. Fairfax County, Va. Loudoun County, Va. Prince William County, Va.	0
Cumberland, MdW. Va.² Allegany County, Md. Mineral County, W. Va.	Alexandria city, Va.¹ Fairfax city, Va.¹ Falls Church city, Va.¹ Manassas city, Va.¹	
Hagerstown, Md. ² Washington County, Md.	Manassas Park city, Va.¹ Wilmington, DelN.JMd.	
Washington, D.CMdVa. Washington, D.C. Charles County, Md	New Castle County, Del. Cecil County, Md. Salem County, N.J.	

Independent of any county and considered a county equivalent. New SMSA since 1977 Economic Censuses.



APPENDIX E.

Percent of Receipts/Revenue Based on Administrative Records and Estimation for the State: 1982

Table E-1. Firms Subject to Federal Income Tax

[includes only establishments with payroll. For meaning of abbreviations and symbols, and for more information on reliability of data, see introductory text]

		Percent of r	of receipts‡—			Percent of receipts:	
SIC code	Kind of business or operation	From administrative records1	Estimated ²	SIC code	Kind of business or operation	From administra-	Estimated ²
	Total	1	1	73	Business services—Con.		
70	Hotels, motels, and other lodging places	0	1	7394 7394 pt.	Equipment rental and leasing services Equipment rental Equipment leasing, except finance leasing	1	1 0
7011 7011 pt.	Hotels, motor hotels, and motels	0	1	7394 pt. 7394 pt.	Equipment leasing, except finance leasing Leasing and rental of heavy construction equipment without operators	1	3
7011 pt. 7011 pt. 7011 pt.	Hotels, 25 guestrooms or more Hotels, less than 25 guestrooms Motels, motor hotels, and tourist courts	0 2	1 3 2	7394 pt.	equipment without operators Rental of heavy construction equipment with operators		0
7011 pt. 7011 pt.	Motels, tourist courts	1	3	Other 73 732	Other business services Credit reporting, collection agencies	0	1
702, 3, 4 703	Other lodging places	1	4 5	732 pt. 732 pt.	Adjustment and collection agencies	(D)	(D) (D)
7032 7033	Other lodging places Trailering parks and camps	1	2 6	732 pt.			(D)
702, 4 702	Rooming, boarding, and membership lodging	(D)	3 (D)	7331	Direct mail advertising services		3
704	Organization hotels and lodging houses, on membership basis	(D)	(D)	7332 7333	Blueprinting and photocopying services		1
72	Personal services		1	7333 pt. 7333 pt.	Commercial photography, art, and graphics Commercial photography Commercial art	2	1
721 7215	Laundry, cleaning, and garment services Coin-operated laundries and dry cleaning	0	2 2	7333 pt.	Graphic arts and related design and commercial photography, n.e.c.		1
7215 pt.	Coin-operated laundries and dry-cleaning stores	1	2	7339	Stenographic services; and reproduction services, _n.e.c	1	1
7215 pt. 721 ex.	Coin-operated laundry machine routes Other laundry, cleaning, and garment services	0	2 1	736 7361	n.e.c. Personnel supply services Employment agencies Help supply services Office help supply services Help supply, except office workers Facilities management services	0 1	1 1
7215 7211	Power laundnes, family and commercial*	1	4	7362 7362 pt.	Help supply services Office help supply services	0	2
7216 Other 721 7212	Power laundries, family and commercial* Dry-cleaning plants, except rug cleaning* Laundry and cleaning services, n.e.c.* Garment pressing and agents for laundries	0	1	7362 pt. 7369	Help supply, except office workers Facilities management services	0	0
7213	and dry cleaners Linen supply* Carpet and upholstery cleaning	1 0	1 0	7391 7397	Research and development laboratories Testing laboratories and facilities	0	1
7217 7218	Industrial launderers*	1 0	3 1	7393 7393 pt.	Testing laboratories and facilities Detective agencies and protective services Detective agencies and guard services	0	0
7214, 9	Other laundry, garment services, including diaper*	0	6	7393 pt. 7393 pt.	Armored car services Burglar and fire alarm systems	(D) (D)	(D) (D)
7214 7219	Díaper service* Laundry and garment services, n.e.c	(D) (D)	(D) (D)	7395 7399 pt.	Photofinishing laboratories* Sign painting shops Interior designing Telephone answering services		0
722	Photographic studios, portrait		0	7399 pt. 7399 pt.	Interior designing Telephone answering services	2 1	2 1
723, 4 723 724	Beauty and barber shops	2 2 2	1	735, 7396, 7399 pt.	Other business services, n.e.c.	2	1
725 726	Shoe repair, shoe shine, and hat-cleaning shops		2	735 7396	News syndicates Trading stamp services (sales offices)	(D) I	(D)
729	Funeral service and crematories	1	0	7399 pt. 7399 pt. 7399 pt.	Water softening services	6 (D) 2	(D)
729 pt.	Miscellaneous personal services	Ö	1	75	Automotive repair, services, and garages		1
729 pt. 729 pt.	resorts Tax preparation services Other personal services, n.e.c	0	1 2	751 7512 pt.	Automotive rental and leasing, without drivers Passenger car rental, without drivers	0	1
73	Business services		1	7512 pt. 7512 pt. 7513 pt.	Passenger car leasing, except finance leasing Truck rental, without drivers	(D)	1 (D)
731	AdvertisingAdvertising agencies	0	1	7513 pt. 7519	Truck leasing, except finance leasing	(D)	(D)
7311 7312	Outdoor advertising services	0	2 0	752			1
7313 7319	Radio, TV, publishers' advertising representatives	0	0	7 523 7 525	Automobile parking	0	1
734	Advertising, n.e.c Services to dwellings and other buildings	1	4	753	Automotive repair shops General automotive repair shops	1	1
7341 7342	Window cleaning	0	1	7538 7538 pt.	I General automotive repair shops, except		1
7349	Cleaning and maintenance services, n.e.c.	i	i	7538 pt. 7531	diesel Diesel repair shops Top and body repair shops	0 2	2
737 7372	Computer and data processing services Computer programming and other software	0	1	7534, 5, 9	Other automotive repair shops	1	1 2
7374 7374 pt.	services Data processing services Data processing services, except facilities	0	1	7534 7535 7539 pt.	Tire retreading and repair shops Paint shops Auto electrical and fuel system services	0	0
73 7 4 pt. 73 7 9	management Computer facilities management Computer related services, n.e.c.	0 0	2 0	7539 pt. 7539 pt.	Radiator repairGlass replacement and repair	1	1
7392	Management, consulting, and public relations	U	0	7539 pt. 7539 pt.	Brake, front end, and wheel alignment Exhaust system services (muffler shops)	1 2	1
7392 pt.	Management and administrative services	1 0	2	7539 pt. 7539 pt. 7539 pt.	Transmission repair shops Other automotive repair shops, n.e.c.	1 3	1
7392 pt. 7392 pt.	Public relations services Management consulting services Economic and sociological research	A	3 2		Automotive services, except repair	2	1
7392 pt. 7392 pt.	Economic and sociological research Consulting services, n.e.c	1	3	7 54 7542 7549	Car washesOther automotive services	1 2	1 2

See footnotes at end of table.

Table E-1. Firms Subject to Federal Income Tax-Con.

[Includes only establishments with payroll. For meaning of abbreviations and symbols, and for more information on reliability of data, see introductory text]

-		Percent of receipts‡-				Percent of receiptst-	
SIC code	Kind of business or operation	From administrative records Estimated		SIC code	Kind of business or operation	From administrative records ¹	Estimated
7 6	Miscellaneous repair services	1	1	78, 7 9	Amusement and recreation services, including motion pictures—Con.		
762 7622 7623, 9 7623 7629	Electrical and electronic repair shops Radio and TV repair shops Other electrical and electronic repair shops Refrigeration and air-conditioning repair shops Electrical and electronic repair shops, n.e.c	1 1 1 2 1	0 1 0 0	79 ex. 792, 3 79 ex. 792, 3, 4 791 791 pt. 791 pt.	Commercial sports and other amusement and recreation services—Con. Other amusement and recreation services Dance halls, studios, and schools Public dance halls or ballrooms Dance schools, including children's and	1 3 0	1 1 1 0
764	Reupholstery and furniture repair	2	1	7992 7993 7996	Public golf courses Coin-operated amusement device operators Amusement parks	1 0 0	1 · 0 1 2
763, 9 763 769 7692 7694	Other repair shops and related services	1 2 1 1 0	1 2 1 0	7997 7999 7999 pt.	Membership sports and recreation clubs Amusement and recreation services, n.e.c Concession operators of amusement devices, rides	1 0	1 1 2 0
7699 7699 pt. 7699 pt.	Repair shops and related services, n.e.c Farm machinery and equipment repair shops_ Lawnmower, saw, knife, tool sharpening and repair	1 8 3	0	7999 pt. 7999 pt. 7999 pt. 7999 pt.	Carnivals, circuses, and fairs Carnivals and circuses Fairs Other commercial recreation and amusements	(D) (D) 2	0 (D) (D)
7699 pt. 7699 pt.	Sewer and septic tank cleaning services Other repair and related services, n.e.c.	4 1	1	7999 pt. 7999 pt. 7999 pt. 7999 pt.	Commercial museums, art galleries, and botanical and zoological gardens Roller skating rinks lce skating rinks Other amusement and recreation services,	(D) O (D)	(D) 0 (D)
78, 7 9	Amusement and recreation services, including motion pictures	0	1	80, ex. 806	n.e.c	2	1
781, 2 7813 7814 7819 7823	Motion picture production, distribution, and services_ Motion picture production, except for TV Motion picture, tape production for TV Services allied to motion picture production Motion picture film exchanges Film or tape distribution for TV	0000	0 0 0 0	801 802 803 8041 8042	Offices of physicians Offices of dentists Offices of osteopathic physicians Offices of chiropractors Offices of optometrists	1 2	1 1 1 0 0
7824 7829	Film or tape distribution for TV Services allied to motion picture distribution	(D)	(D) (D)	805 8051 8059	Nursing and personal care facilities Skilled nursing care facilities Nursing and personal care facilities, n.e.c.	0	0 0 1
783 7832 7833	Motion picture theaters	0 0 0	0 0 1	8049, 807, 8, 9 807 8071 8072 8049, 808, 9	Other health services Medical and dental laboratories Medical laboratories Dental laboratories Other health services, n.e.c.	0 0 1	2 3 5 0 1
792 7922 7922 pt.	Producers, orchestras, and entertainers Theatrical producers (except motion picture) and miscellaneous theatmical services Producers of live theatrical productions	1 1 0	1	8049 808 809	Offices of health practitioners, n.e.c. Outpatient care facilities Health and allied services, n.e.c.	1 1 1	1 2 0
7922 pt. 7922 pt.	Producers of radio and TV shows, except tape _ Artists' and entertainers' managers or agents, concert bureaus, booking agents	0	0	823, 4, 9	Legal services Selected educational services	0	0
7922 pt. 7929 pt. 7929 pt. 7929 pt.	Other theatrical services Bands, orchestras, actors, and other entertainers and entertainment groups Dance groups and artists Symphony orchestras, opera companies, and chamber music organizations Other music and entertainment presentations	6 (D) (D)	2 0 (D) (D)	823 824 8241 8243 8244 8249	Libraries and information centers Correspondence schools and vocational schools Data processing schools Business and secretarial schools Vocational schools, except vocational high schools, n.e.c. Schools and educational services, n.e.c.		0 (D) (D) (D)
793 7932	Bowling alleys and billiards and pool establishments	0	0	891 891 pt. 891 pt.	Engineering, architectural, and surveying services_ Architectural services Engineering services	0	0 1 0
7933	Bowling alleys	Ö	ó	891 pt. 893	Accounting, auditing, and bookkeeping services	1	0
79 ex. 792, 3 794 7941 7941 pt. 7941 pt.	Commercial sports and other amusement and recreation services	1 0 0 (D)	1 1 4 (D)	83, 892, 9 83 835 832, 3, 6, 9 832 833	Social and other services Social services Child day care services Other social services Individual and family social services Job training and vocational rehabilitation	1 1 1 1 1 1	2 2 2 1 4
7941 pt. 7941 pt. 7948 7948 pt. 7948 pt.	Other professional sports clubs Managers and promoters Racing, including track operation Auto race track operation Horse race track operation	00000000	(D) (D) (D) 0 6	836 839 892, 9 892	services	0 2 2 1	0 2 4 1
7948 pt. 7948 pt.	Dog race track operation Racing stables and racing, n.e.c.	0	0 2	899	research organizationsServices, n.e.c.	0	3 0

[‡] Coverage symbols: 0—Less than 10 percent; 1—10 to 19 percent; 2—20 to 29 percent; 3—30 to 39 percent; 4—40 to 49 percent; 5—50 to 59 percent; 6—60 to 69 percent; 7—70 to 79 percent; 8—80 to 89 percent; 9—90 percent or more.

¹Includes receipts information obtained from administrative records of other Federal agencies. ²Includes receipts information which was imputed based on historic company ratios or administrative records, or on industry averages.

Table E-2. Firms Exempt From Federal Income Tax

Includes only establishments with payroll. For meaning of abbreviations and symbols, and for more information on reliability of data, see introductory text]

-			Percent of revenue‡-				Percent of revenue‡-		
3- 3	SIC code	Kind of business or operation	From administrs-tive records1	Estimated ²	SIC code	Kind of business or operation	From administra- tive records ¹	Estimated ²	
		Total	0	1	805, 8, 9	Selected hesith services	0	0	
	7011 pt., 7032, 704	Hotels, camps, snd membership lodging	0	2	805 8051 8059	Nursing and personal care facilities Skilled nursing care facilities	1 0	0	
h	7011 pt. 7032	HotelsSporting and recreational camps	2 0	2 2	808 809	Skilled nursing care facilities. Nursing snd personal care facilities, n.e.c. Outpatient care facilities Health and allied services, n.e.c.	0	1 0	
	704	Organization hotels and lodging houses, on membership basis	0	2	81	Legsi sid societies and similar legal services	0	0	
	7391, 2, 7	Research, testing, and consulting services	0	0	823, 4, 9	Selected educationsi services	0	2	
	7391 7392	Research and development Isboratories Management, consulting, and public relations	(D)	, ,	823 824	Libranes and information centersCorrespondence schools and vocational schools	0	0 4	
	7397	Services	(D)	(D) (D)	8241, 9 8243, 4	Correspondence and vocational schools, except vocational high schools, n.e.c	(D)	(D)	
	792, 7997, 7999 pt.,	Selected amusement, recreation, and reisted services	1	0	829	SchoolsSchools snd educational services, n.e.c	(D) 0	(D) 0	
	84		0	0	83	Social services	0	1	
1	792 7922	Producers, orchestras, and entertainers Theatrical producers (except motion picture) and miscellaneous theatrical services Bands, orchestras, actors, and other entertainers	0	· ·	835 832, 3, 6, 9 832	Child day care services	0	2	
-	7929	and entertainment groups	0	0	833 836	Individual snd family social services Job training and vocational rehabilitation services_ Residential care	1 1	0 1	
1	7999 pt., 84 7999 pt.	Museums, art galleries, and botanical and zoological gardensCommercial museums, art galleries, and botanical	0	0	839 861, 2, 4, 9	Social services, n.e.cSelected membership organizations	0	1	
N	7999 pt. 84	and zoological gardensNoncommercial museums, art gallenes, and	0	0	861	Business associations	1	0	
,	8411 8421	botanical and zoological gardens Noncommercial museums and art galleries Noncommercial arboreta, botanical and	O (D)	(D)	864 862, 9 862	Civic, social, and fraternal associations Other membership organizations Professional membership organizations	0 1 0	1 1	
1	0.21	zoological gardens	(D)	(D)	869	Membership organizations, n.e.c.	ĭ	ó	
	799 7 7999 pt.	Membership sports and recreation clubs Fairs		0 4	892	Noncommercial educational, scientific, and research organizations	0	0	

[‡] Coverage symbols: 0—Less than 10 percent; 1—10 to 19 percent; 2—20 to 29 percent; 3—30 to 39 percent; 4—40 to 49 percent; 5—50 to 59 percent; 6—60 to 69 percent; 7—70 to 79 percent; 8—80 to 89 percent; 9—90 percent or more.

Includes revenue information obtained from administrative records of other Federal agencies.
 Includes revenue information which was imputed based on historic company ratios or administrative records, or on industry averages.



APPENDIX F. Geographic Notes


Takoma Park is in Montgomery and Prince George's Counties.



REFERENCE MATERIALS • ORDER FORMS • PUBLICATION CORRECTIONS

	Please send me the items marked	(X) below.			
	Corrections (if there are any) for	or this pub	olication —	Service Industries	, Maryland, SC82-A-21
	If you purchase several di you should complete this address shown below to r should complete the follow	form from eceive pu	each of to blication of	he reports and retu corrections. Howe	urn it to the
	Guide to the 1982 Economic C	ensuses a	and Relate	d Statistics	
	Monthly Product Announceme Census Bureau during the prev purchase publications, tapes, e	ious mont	h-useful		
	Publication announcements and or	der forms	s — Mark (X) subjects in whi	ch you are interested.
	Retail Trade			ensuses of	Governments
	☐ Wholesale Trade	Gu	Outlying Areas (Puerto Ric Guam, Virgin Islands, and Northern Mariana Islands)		☐ Foreign Trade
	Service Industries	☐ Ent	terprise S	tatistics	☐ Population
	☐ Construction Industries	☐ Mir Ow	nority- and vned Busi	d Women- nesses	Housing
	☐ Manufacturing	☐ Ag	riculture		☐ International Statistics
	☐ Mineral Industries	Со	unty Busi	ness Patterns	Geography
	☐ Transportation	☐ Qu	arterly Fir	nancial Report	☐ Guides, Catalogs, etc.
Name					
Organ	ization				Mail completed form to
	/00 B				Customer Services
Addre	ss/PO Box				DUSD Bureau of the Census Washington, D.C. 20233
City		5	State	ZIP Code	Trasiniigion, D.C. 20233

TEAR HERE --



PUBLICATION PROGRAM

1982 CFNSUS OF SERVICE INDUSTRIES

Publications of the 1982 Census of Service Industries, containing data on service industries establishments in the United States, are described below. Publications order forms for specific reports may be obtained from any Department of Commerce district office or from Data User Services Division, Customer Services (Publications), Bureau of the Census, Washington, D.C. 20233. The first results were issued in preliminary reports. Final detailed statistics are issued in separate paper-bound reports, which subsequently are assembled and reissued in cloth-bound volumes.

Final Reports

Geographic area series - 52 reports (SC82-A-1 to -52)

A separate paperbound report is being published for establishments with payroll for each State, the District of Columbia, and the United States. Each report presents general statistics for establishments of firms subject to Federal income tax, on number of establishments, receipts, payroll, and employment, by varied service classifications, for the United States, States, the District of Columbia, SMSA's, counties, and places with 300 service establishments or more, by kind of business. Greater kind-of-business detail is shown for larger areas. In addition, for places with 2,500 inhabitants or more and for all counties, statistics are provided on number of establishments and receipts for five major kind-ofbusiness groups. For establishments of firms exempt from Federal income tax, statistics are presented on number of establishments, revenue, payroll, and employment by varied service classifications, for the United States, States, the District of Columbia, and SMSA's. Greater kind-ofbusiness detail is shown for larger areas. For each State, the District of Columbia, and the United States, 1982 data are provided on receipts/revenue and employees per establishment, and on receipts/revenue and payroll per employee. Comparative statistics showing percent changes in receipts/expenses and payroll between 1977 and 1982 also are shown.

Industry series - 5 reports (SC82-I-1 to -5)

The first report (SC82-I-1) presents data based on size of establishment, size of company or firm (firm size is based on all establishments operated by a firm within the same kind of business or kind-of-business group for which data are presented), and legal form of organization. Establishment statistics are presented by receipts/revenue size and by employment size; statistics for firms, by receipts/revenue size (including concentration by largest firms), by employment size, and by number of establishments operated (single units and multiunits). Statistics are presented for establishments with payroll by kind of business on the number of establishments, receipts/revenue, payroll, and employment for the United States.

A report (SC82-I-2) on capital expenditures, depreciable assets, and operating expenses presents data for firms with payroll for the United States by major kinds of business. Operating expenses include annual payroll, supplemental labor costs, purchased services, etc. Receipts data also are provided.

Three other reports (SC82-I-3 to -5) contain data for hotels, motels, and other lodging places; the motion picture industry; and other miscellaneous subjects. Data are presented for the United States as a whole and, where feasible, for States and SMSA's.

Final Report Volumes

- Volume I. 1982 Census of Service Industries—Summary and Industry Statistics. Includes data previously issued in series SC82-I.
- Volume II. 1982 Census of Service Industries—Geographic Area Statistics. Includes data previously issued in series SC82-A.

Microfiche

Every final report in the 1982 Census of Service Industries also will be available on microfiche.

Public-Use Computer Tapes

Selected data—detailed information by geographic area—also are available on public-use computer tapes. For the selected data, these tapes will provide the same information found in the final reports. Public-use computer tapes are available for users who wish to summarize, rearrange, or process large amounts of data. These tapes, with corresponding technical documentation, are sold by Data User Services Division, Customer Services (Tapes), Bureau of the Census, Washington, D.C. 20233.

OTHER ECONOMIC CENSUS REPORTS

Data on retail trade, wholesale trade, construction industries, manufactures, mineral industries, transportation, enterprise statistics, minority-owned business enterprises, and women-owned businesses also are available from the 1982 Economic Censuses. A separate series of reports covers the censuses of outlying areas—Puerto Rico, Virgin Islands of the United States, Guam, and the Northern Marianas. Separate announcements describing these reports are available free of charge from Data User Services Division, Customer Services (Publications), Bureau of the Census, Washington, D.C. 20233.

Superintendent of Documents U.S. Government Printing Office Washington, D.C. 20402

Official Business
Penalty for Private Use, \$300





POSTAGE AND FEES PAID U.S. DEPARTMENT OF COMMERCE COM-202

Special Fourth-Clas
Rate-Book

