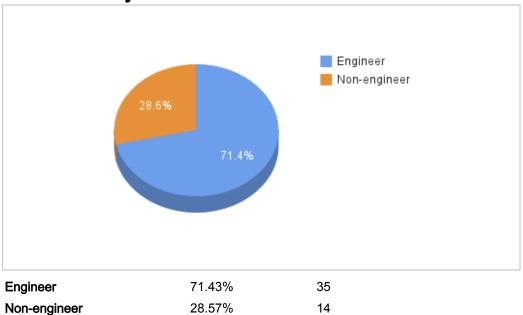
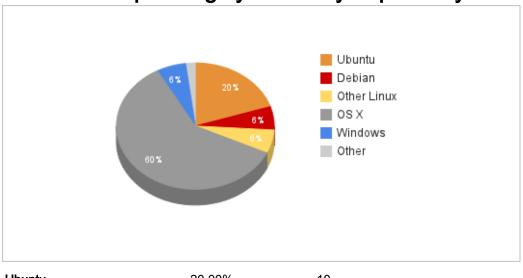
Q2: What's your role within the WMF?



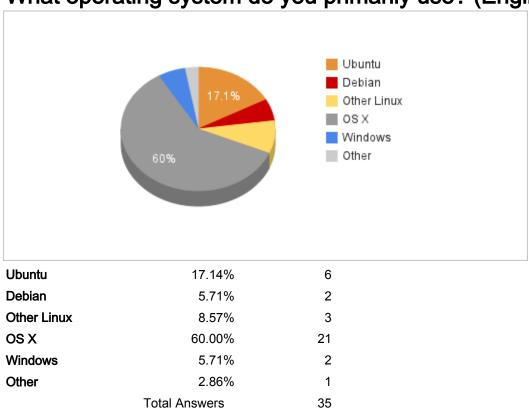
Total Answers 49

Q14: What operating system do you primarily use?

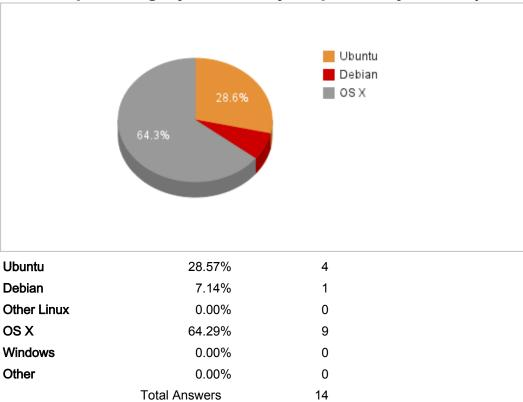


Ubuntu	20.00%	10
Debian	6.00%	3
Other Linux	6.00%	3
os x	60.00%	30
Windows	6.00%	3
Other	2.00%	1
	Total Answers	50

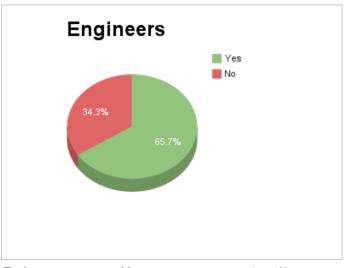
What operating system do you primarily use? (Engineers)

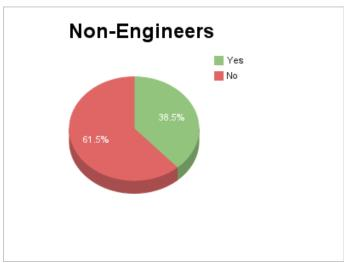


What operating system do you primarily use? (Non-Engineers)



Q5: Do you use MediaWiki-Vagrant?

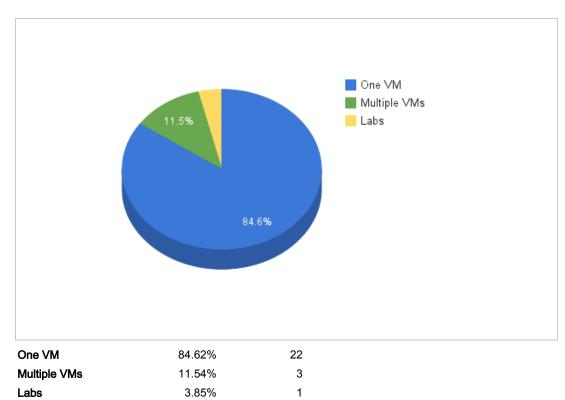




Engineers	Yes	65.71%	23
	No	34.29%	12
		Total Answers	35
Non-Engineers	Yes	38.46%	5
	No	61.54%	8
		Total Answers	13

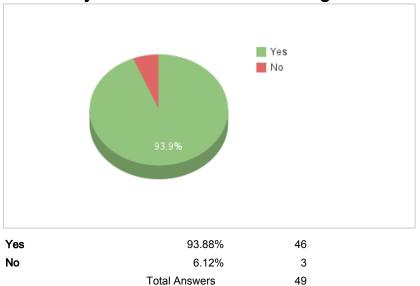
Total Answers

Q7: In which of the following environments do you most often use MWV?

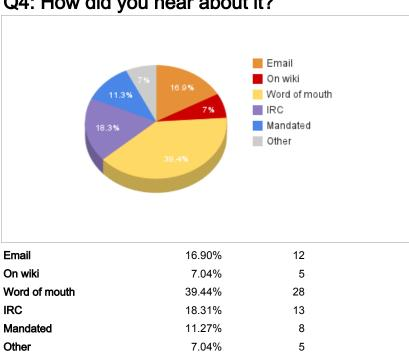


26

Q3: Had you heard of MediaWiki-Vagrant before the announcement of this survey



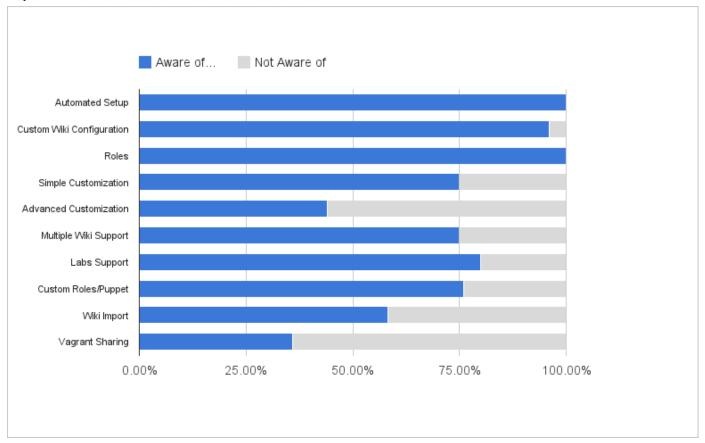
Q4: How did you hear about it?



Total

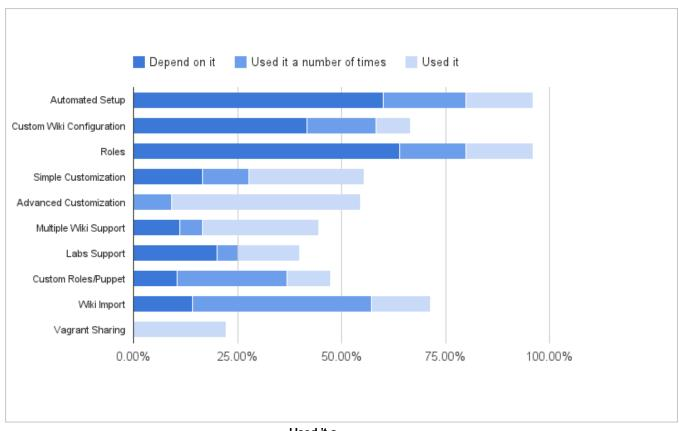
71

Q8: Awareness of Core Features



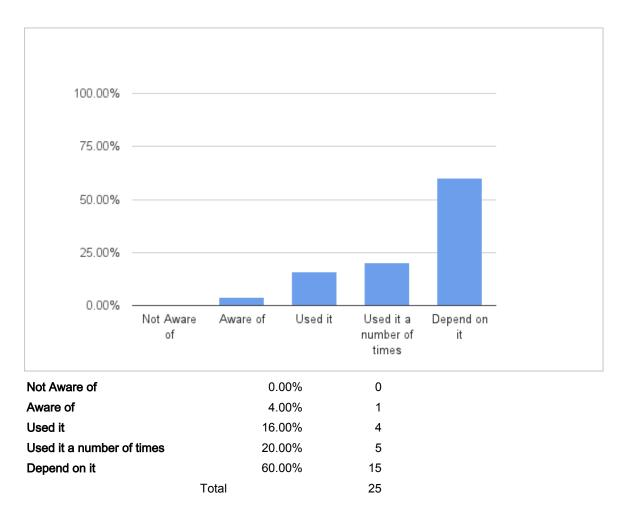
	Aware of (at least)	Not Aware of	Responses	
Automated Setu	100.00%	0.00%		25
Custom Wiki Co	96.00%	4.00%		25
Roles	100.00%	0.00%		25
Simple Customi	75.00%	25.00%		24
Advanced Cust	44.00%	56.00%		25
Multiple Wiki Su	75.00%	25.00%		24
Labs Support	80.00%	20.00%		25
Custom Roles/P	76.00%	24.00%		25
Wiki Import	58.33%	41.67%		24
Vagrant Sharing	36.00%	64.00%		25

Q8: Levels of Use (for those aware)

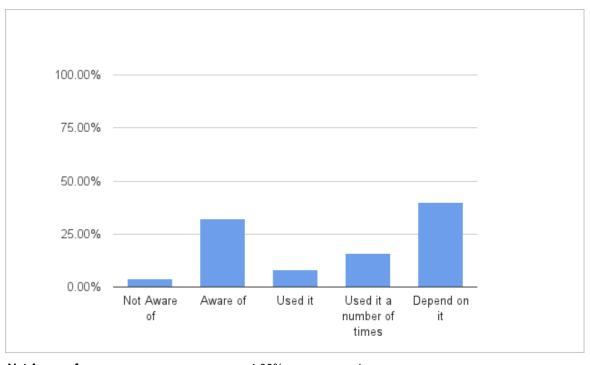


	Depend on it	Used it a number of times	Used it	Aware of (at least)	
Automated Setup	60.00%	20.00%	16.00%		25
Custom Wiki Configuration	41.67%	16.67%	8.33%		24
Roles	64.00%	16.00%	16.00%		25
Simple Customization	16.67%	11.11%	27.78%		18
Advanced Customization	0.00%	9.09%	45.45%		11
Multiple Wiki Support	11.11%	5.56%	27.78%		18
Labs Support	20.00%	5.00%	15.00%		20
Custom Roles/Puppet	10.53%	26.32%	10.53%		19
Wiki Import	14.29%	42.86%	14.29%		14
Vagrant Sharing	0.00%	0.00%	22.22%		9

Core Feature: Automated Setup



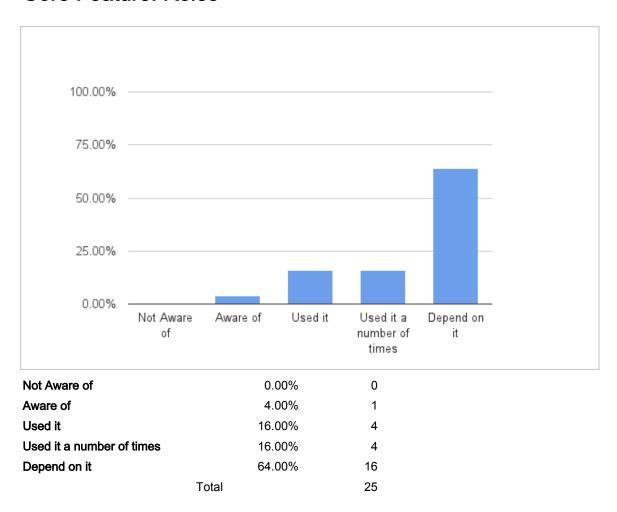
Core Feature: Custom Wiki Configuration



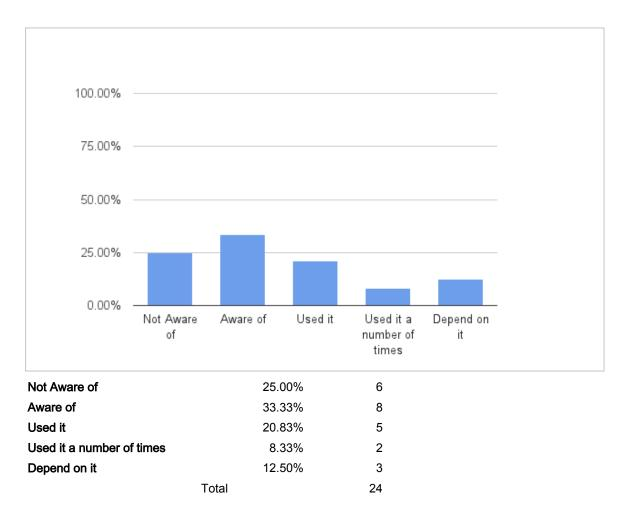
Not Aware of 4.00% 1

Aware of		32.00%	8
Used it		8.00%	2
Used it a number of times		16.00%	4
Depend on it		40.00%	10
	Total		25

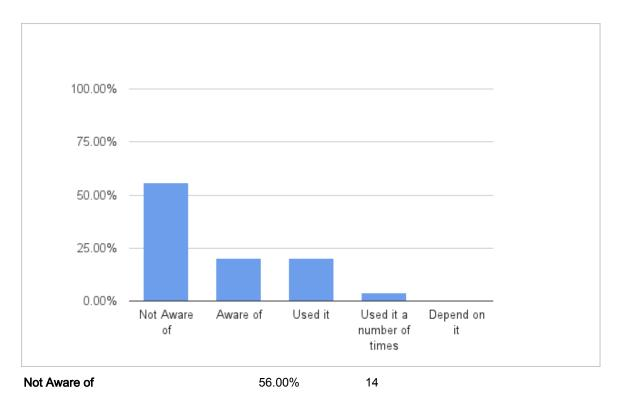
Core Feature: Roles



Core Feature: Simple Customization

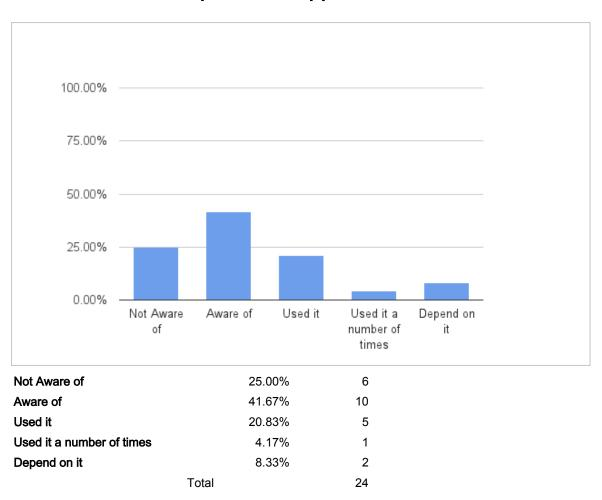


Core Feature: Advanced Customization

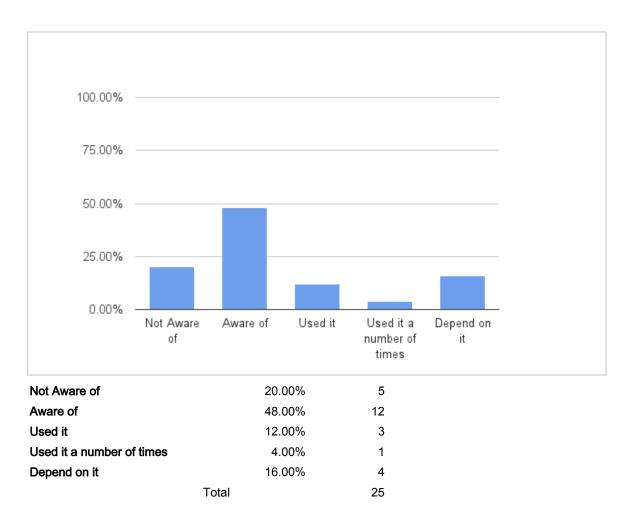


Aware of		20.00%	5
Used it		20.00%	5
Used it a number of times		4.00%	1
Depend on it		0.00%	0
	Total		25

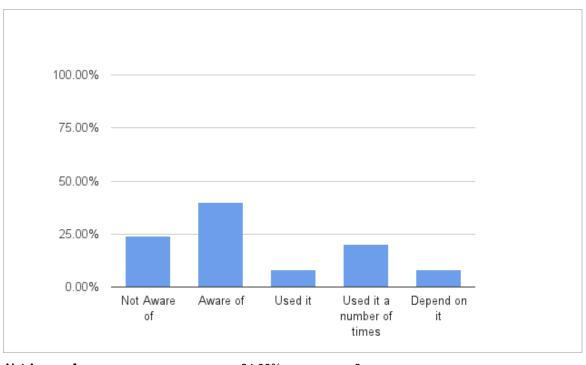
Core Feature: Multiple Wiki Support



Core Feature: Labs Support



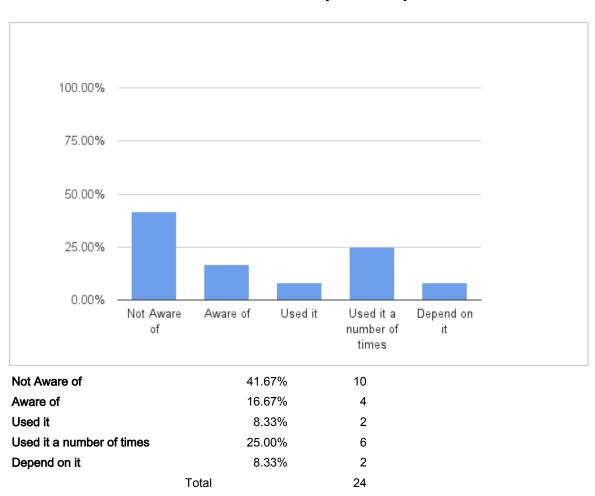
Core Feature: Custom Roles/Puppet



Not Aware of 24.00% 6

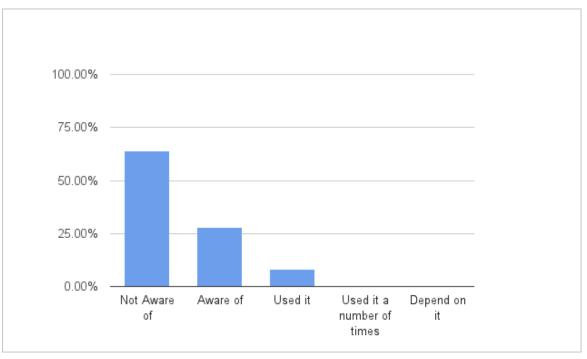
Aware of		40.00%	10
Used it		8.00%	2
Used it a number of times		20.00%	5
Depend on it		8.00%	2
	Total		25

Core Feature: Wiki Content/Template Import



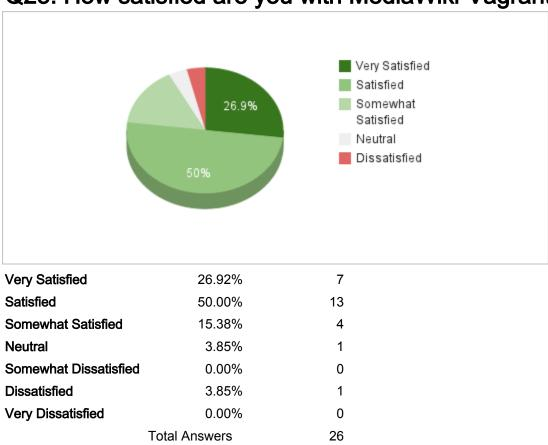
Core Feature: Vagrant Sharing

MW-Vagrant 2014Q4 Survey Results

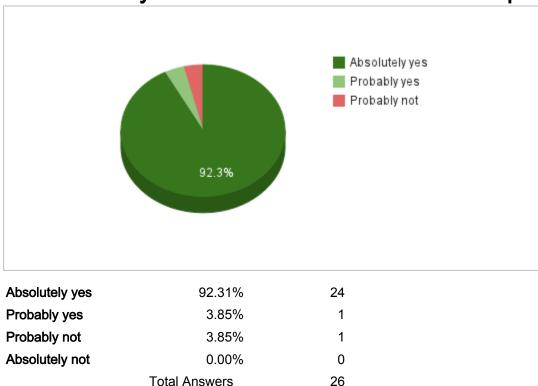


Not Aware of		64.00%	16
Aware of		28.00%	7
Used it		8.00%	2
Used it a number of times		0.00%	0
Depend on it		0.00%	0
	Total		25

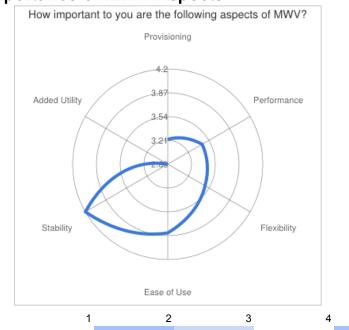
Q23: How satisfied are you with MediaWiki-Vagrant overall?



Q12: Would you recommend MWV over developing without?

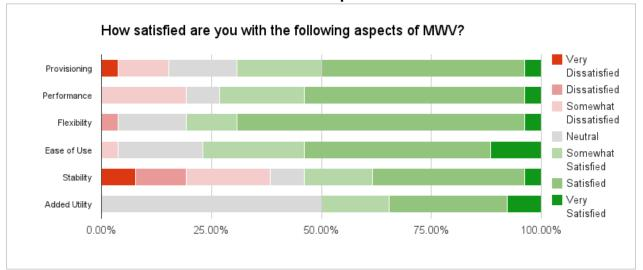


Q10: Importance of MWV Aspects



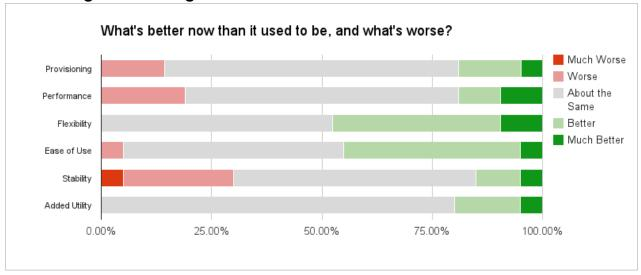
	1	2	3	4	5	6	Point Average
Provisioning	2	5	4	1	5	5	3.227272727
Performance	2	4	5	6	3	3	3.434782609
Flexibility	4	4	5	4	3	5	3.48
Ease of Use	6	3	5	4	3	3	3.833333333
Stability	6	8	3	3	3	2	4.2
Added Utility	4	1	2	6	7	6	2.884615385

Q25: Level of Satisfaction with Each Aspect



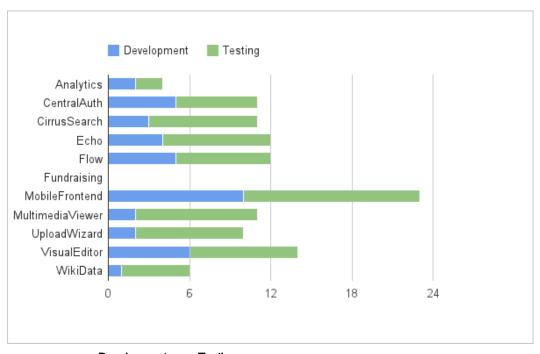
	Very Dissatisfied	Dissatisfied	Somewhat Dissatisfied	Neutral	Somewhat Satisfied	Satisfied	Very Satisfied	Responses	
Provisioning	3.85%	0.00%	11.54%	15.38%	19.23%	46.15%	3.85%		26
Performance	0.00%	0.00%	19.23%	7.69%	19.23%	50.00%	3.85%		26
Flexibility	0.00%	3.85%	0.00%	15.38%	11.54%	65.38%	3.85%		26
Ease of Use	0.00%	0.00%	3.85%	19.23%	23.08%	42.31%	11.54%		26
Stability	7.69%	11.54%	19.23%	7.69%	15.38%	34.62%	3.85%		26
Added Utility	0.00%	0.00%	0.00%	50.00%	15.38%	26.92%	7.69%		26

Q26: Progression/Regression over Time



	Much Worse	Worse	About the Same Bet	tter	Much Better	Responses
Provisioning	0.00%	14.29%	66.67%	14.29%	4.76%	21
Performance	0.00%	19.05%	61.90%	9.52%	9.52%	21
Flexibility	0.00%	0.00%	52.38%	38.10%	9.52%	21
Ease of Use	0.00%	5.00%	50.00%	40.00%	5.00%	20
Stability	5.00%	25.00%	55.00%	10.00%	5.00%	20
Added Utility	0.00%	0.00%	80.00%	15.00%	5.00%	20

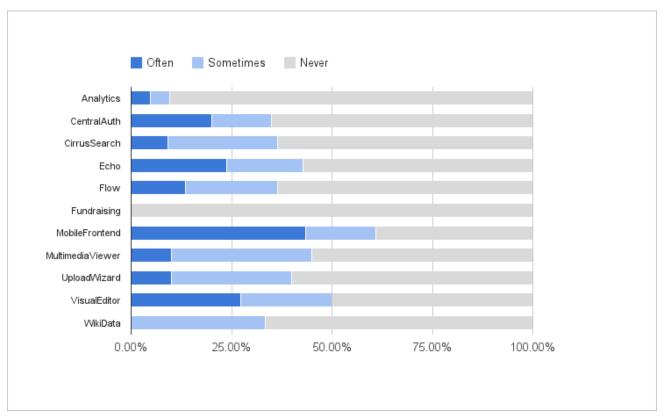
Q9b: Roles: Development vs. Testing



	Development	Testing	
Analytics		2	2
CentralAuth		5	6
CirrusSearch		3	8
Echo		4	8
Flow		5	7
Fundraising		0	0
MobileFrontend	1	0	13
MultimediaView		2	9
UploadWizard		2	8
VisualEditor		6	8
WikiData		1	5

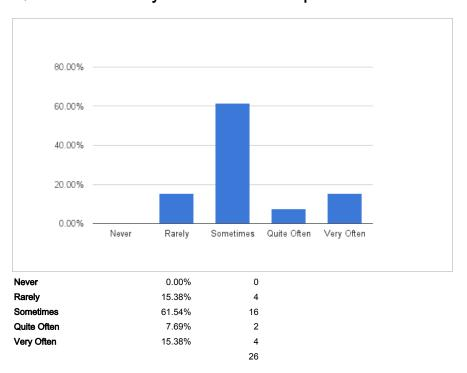
Q9a: Roles: Level of Usage

MW-Vagrant 2014Q4 Survey Results

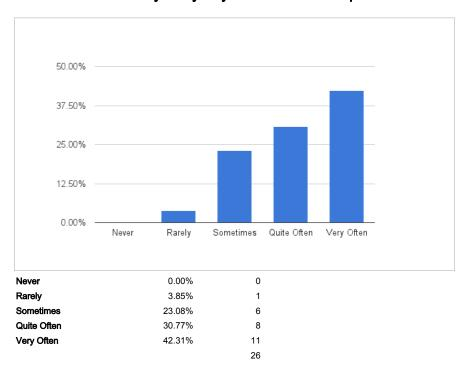


	Often	Sometimes	Never	Responses
Analytics	4.76%	4.76%	90.48%	21
CentralAuth	20.00%	15.00%	65.00%	20
CirrusSearch	9.09%	27.27%	63.64%	22
Echo	23.81%	19.05%	57.14%	21
Flow	13.64%	22.73%	63.64%	22
Fundraising	0.00%	0.00%	100.00%	19
MobileFrontend	43.48%	17.39%	39.13%	23
MultimediaView	10.00%	35.00%	55.00%	20
UploadWizard	10.00%	30.00%	60.00%	20
VisualEditor	27.27%	22.73%	50.00%	22
WikiData	0.00%	33.33%	66.67%	21

Q15: How often do you check for MWV updates?

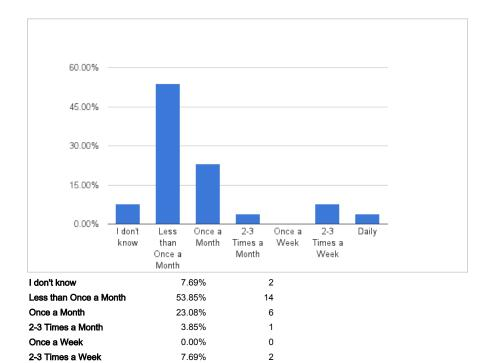


Q16: How often do you sync your MediaWiki repositories with the upstream / gerrit repositories?



Q17: How often do you destroy and recreate your MWV virtual machine?

MW-Vagrant 2014Q4 Survey Results



1

26

3.85%

Daily